

This Prospectus dated January 2023 is only valid if accompanied by the Addendum dated 7 February 2023.



ROBECO CAPITAL GROWTH FUNDS

Société d'Investissement à Capital Variable - SICAV Undertaking for Collective Investment in Transferable Securities incorporated under Luxembourg law

Prospectus

January 2023

VISA 2023/172320-2049-0-PC
L'apposition du visa ne peut en aucun cas servit
d'argument de publicité
Luxembourg, le 2023-02-07
Commission de Surveillance du Secteur Financier



THE DIRECTORS OF THE FUND, WHOSE NAMES APPEAR ON PAGE 15 ARE THE PERSONS RESPONSIBLE FOR THE INFORMATION CONTAINED IN THIS PROSPECTUS. TO THE BEST OF THE KNOWLEDGE AND BELIEF OF THE DIRECTORS (WHO HAVE TAKEN ALL REASONABLE CARE TO ENSURE THAT SUCH IS THE CASE), THE INFORMATION CONTAINED IN THIS PROSPECTUS IS IN ACCORDANCE WITH THE FACTS AND DOES NOT OMIT ANYTHING LIKELY TO AFFECT THE IMPORT OF SUCH INFORMATION. THE DIRECTORS ACCEPT RESPONSIBILITY ACCORDINGLY.

SUBSCRIPTIONS CAN ONLY BE ACCEPTED IF MADE ON THE BASIS OF THIS PROSPECTUS AND THE RELEVANT KEY INVESTOR INFORMATION DOCUMENT. THE LATEST AVAILABLE ANNUAL REPORT AND SEMI-ANNUAL REPORT, IF PUBLISHED THEREAFTER SHALL BE DEEMED TO FORM PART OF THE PROSPECTUS.

A LIST OF CLASSES OF SHARES IN ISSUE MAY BE OBTAINED AT THE REGISTERED OFFICE OF THE COMPANY ON REQUEST.

THE SHARES REFERRED TO IN THIS PROSPECTUS ARE OFFERED SOLELY ON THE BASIS OF THE INFORMATION CONTAINED HEREIN. IN CONNECTION WITH THE OFFER MADE HEREBY, NO PERSON IS AUTHORISED TO GIVE ANY INFORMATION OR TO MAKE ANY REPRESENTATIONS OTHER THAN THOSE CONTAINED IN THIS PROSPECTUS AND THE DOCUMENTS MENTIONED HEREIN AND ANY PURCHASE MADE BY ANY PERSON ON THE BASIS OF STATEMENTS OR REPRESENTATIONS NOT CONTAINED IN OR INCONSISTENT WITH THE INFORMATION CONTAINED IN THIS PROSPECTUS IS UNAUTHORISED AND SHALL BE SOLELY AT THE RISK OF THE PURCHASER.

THE OFFICIAL LANGUAGE OF THIS PROSPECTUS IS ENGLISH. IT MAY BE TRANSLATED INTO OTHER LANGUAGES. IN THE EVENT OF A DISCREPANCY BETWEEN THE ENGLISH VERSION OF THE PROSPECTUS AND VERSIONS WRITTEN IN OTHER LANGUAGES, THE ENGLISH VERSION WILL TAKE PRECEDENCE

THIS PROSPECTUS DOES NOT CONSTITUTE AND MAY NOT BE USED FOR THE PURPOSE OF AN OFFER OR SOLICITATION TO ANY PERSON IN ANY JURISDICTION IN WHICH SUCH OFFER OR SOLICITATION IS NOT LAWFUL OR IN WHICH THE PERSON MAKING SUCH OFFER OR SOLICITATION IS NOT QUALIFIED TO DO SO OR TO WHOM IT IS UNLAWFUL TO MAKE SUCH OFFER OR SOLICITATION. ANYONE HAVING IN ANY WAY ACCESS TO THIS PROSPECTUS IS REQUIRED TO INFORM HIMSELF ABOUT AND OBSERVE ANY RESTRICTIONS AS TO THE OFFER OR SALE OF SHARES AND THE DISTRIBUTION OF THIS PROSPECTUS UNDER THE LAWS AND REGULATIONS OF THE JURISDICTION OF THE COUNTRY FROM WHICH THIS ACCESS IS ACQUIRED OR OF THE COUNTRY OF RESIDENCE OF THE POTENTIAL INVESTOR.

US PERSONS ARE NOT ELIGIBLE TO INVEST IN SHARES OF THE COMPANY.

SHAREHOLDERS, AND INTERMEDIARIES ACTING FOR PROSPECTIVE SHAREHOLDERS, SHOULD TAKE PARTICULAR NOTE THAT IT IS THE EXISTING POLICY OF THE COMPANY THAT US PERSONS (AS DEFINED IN THE SECTION *GLOSSARY OF DEFINED TERMS*) MAY NOT INVEST IN THE FUND, AND THAT INVESTORS WHO BECOME US PERSONS MAY BECOME SUBJECT TO COMPULSORY REDEMPTION OF THEIR HOLDINGS.

SHAREHOLDERS, AND INTERMEDIARIES ACTING FOR PROSPECTIVE SHAREHOLDERS, SHOULD ALSO TAKE PARTICULAR NOTE THAT THE COMPANY IS REQUIRED UNDER LUXEMBOURG LAW TO REPORT CERTAIN INFORMATION OF INVESTORS WHO ARE TAX RESIDENTS IN A JURISDICTION THAT JOINED THE OECD INITIATIVE UNDER THE COMMON REPORTING STANDARDS, WHO ARE "SPECIFIED US PERSONS" (AS DEFINED IN THE SECTION GLOSSARY OF DEFINED TERMS) UNDER THE FOREIGN ACCOUNT TAX COMPLIANCE ACT OR INVESTORS OR INTERMEDIARIES WHO ARE NOT COMPLYING WITH FATCA.

SHARES IN THE COMPANY MAY NEITHER BE OFFERED NOR SOLD TO ANY US AMERICAN BENEFIT PLAN INVESTOR. FOR THIS PURPOSE, A "BENEFIT PLAN INVESTOR" MEANS ANY (I) "EMPLOYEE BENEFIT PLAN" WITHIN THE MEANING OF SECTION 3(3) OF THE US EMPLOYEE RETIREMENT INCOME SECURITY ACT OF 1974, AS AMENDED ("ERISA") THAT IS SUBJECT TO THE PROVISIONS OF PART 4 OF TITLE I OF ERISA, (II) INDIVIDUAL RETIREMENT ACCOUNT, KEOGH PLAN OR OTHER PLAN DESCRIBED IN SECTION 4975(E)(1) OF THE US INTERNAL REVENUE CODE OF 1986, AS AMENDED, (III) ENTITY WHOSE UNDERLYING ASSETS INCLUDE "PLAN ASSETS" BY REASON OF 25% OR MORE OF ANY CLASS OF EQUITY INTEREST IN THE ENTITY BEING HELD BY PLANS DESCRIBED IN (I) AND (II) ABOVE, OR (IV) OTHER ENTITY (SUCH AS SEGREGATED OR COMMON ACCOUNTS OF AN INSURANCE COMPANY, A CORPORATE GROUP OR A COMMON TRUST) WHOSE UNDERLYING ASSETS INCLUDE "PLAN ASSETS" BY REASON OF AN INVESTMENT IN THE ENTITY BY PLANS DESCRIBED IN (I) AND (II) ABOVE.

NOTICE TO RESIDENTS OF HONG KONG: THE DISTRIBUTION OF THIS PROSPECTUS, AND THE PLACEMENT OF SHARES IN HONG KONG, IS RESTRICTED. THIS PROSPECTUS HAS NOT BEEN REGISTERED IN HONG KONG AND MAY ONLY BE DISTRIBUTED, CIRCULATED OR ISSUED TO PERSONS WHO ARE PROFESSIONAL INVESTORS UNDER THE SECURITIES AND FUTURES ORDINANCE AND ANY RULES MADE UNDER THAT ORDINANCE OR AS OTHERWISE PERMITTED BY THE SECURITIES AND FUTURES ORDINANCE

IN CASE OF DOUBT ABOUT THE CONTENTS OF THIS PROSPECTUS OR THE RISKS INVOLVED IN INVESTING IN THE COMPANY, PLEASE CONSULT A STOCKBROKER, BANK MANAGER, SOLICITOR, ACCOUNTANT OR OTHER INDEPENDENT FINANCIAL ADVISER.

January 2023 2 / 1075

TABLE OF CONTENTS

\Box	Λ	\sim	г
۲	А	b	t

GLOS	SSARY OF DEFINED TERMS	7
DIRE	CTORS AND ADMINISTRATION	15
SECTI	ION 1 — THE FUND	17
1.1	Summary	17
1.2	Legal entity	18
SECTI	ION 2 – THE SHARES	19
2.1	Classes of Shares	19
2.2	Dividend policy	22
2.3	Issue of Shares	23
2.4	Switch of Shares	24
2.5	Redemption of Shares	25
2.6	Prevention of money laundering and financing of terrorism	25
2.7	Calculation of the Net Asset Value	26
2.8	Temporary Suspension of the determination of the Net Asset Value	28
2.9	Taxation	28
2.10	Tax Reporting	33
SECTI	ION 3 — GENERAL INFORMATION	36
3.1	Fees and Expenses	36
3.2	Late Trading or Market Timing	39
3.3	Management Company	39
3.4	Structure and purpose	41
3.5	Depositary	42
3.6	Administration Agent and Registrar	43
3.7	Meetings and reports	43
3.8	Liquidation and merger	44
3.9	Liquidation and merger of Classes of Shares	45
3.10	Transactions with connected persons	45
3.11	Data protection and voice recording	45
3.12	Documents available for inspection	46
3.13	Benchmark Regulation	46
3.14	Complaints	47
3.15	Shareholder notifications	47
3.16	Applicable law and jurisdiction	47
SECTI	ION 4 — RISK CONSIDERATIONS	48
a)	General investment risk	48
h)	Countarnarty risk	40

c)	Liquic	dity risk	50
d)	Susta	inability risk	50
e)	Risk r	elated to the use of specific instruments	52
f)	Risk r	elated to the use of financial derivative instruments	53
g)	Risk r	elated to the use of efficient portfolio management techniques	54
h)	Risk r	elated to specific countries, regions or sectors	55
i)	Opera	ational risk	61
j)	Other	risks	61
APP	ENDIX I	– INFORMATION PER SUB-FUND	63
1.	Globa	al Equity Sub-funds	63
	a)	Robeco BP Global Premium Equities	63
	b)	Robeco QI Global Conservative Equities	67
	c)	Robeco Sustainable Global Stars Equities	71
	d)	Robeco Emerging Stars Equities	75
	e)	Robeco Emerging Markets Equities	79
	f)	Robeco QI Emerging Markets Active Equities	83
	g)	Robeco QI Global Momentum Equities	87
	h)	Robeco QI Global Developed Sustainable Enhanced Index Equities	91
	i)	Robeco QI Emerging Markets Enhanced Index Equities	94
	j)	Robeco QI Emerging Conservative Equities	98
	k)	Robeco QI Global Value Equities	102
	I)	Robeco QI Global Developed Multi-Factor Equities	106
	m)	Robeco QI Emerging Markets Sustainable Active Equities	110
	n)	Robeco QI Global Developed Conservative Equities	114
	0)	Robeco QI Global Developed Active Equities	118
	p)	Robeco QI Customized Emerging Markets Enhanced Index Equities I	122
	q)	Robeco QI Global Quality Equities	126
	r)	RobecoSAM QI Global SDG & Climate Conservative Equities	130
	s)	Robeco QI Global Developed Enhanced Index Equities	134
	t)	Robeco Sustainable Emerging Stars Equities	138
	u)	Robeco QI Emerging Markets Sustainable Enhanced Index Equities	142
	v)	RobecoSAM Global SDG Equities	146
	w)	RobecoSAM Global SDG Engagement Equities	150
	x)	RobecoSAM QI Emerging SDG & Climate Conservative Equities	154
	y)	RobecoSAM QI Global SDG & Climate Multi-Factor Equities	158
	Z)	RobecoSAM QI Global SDG & Climate Beta Equities	162
	aa)	RobecoSAM QI Emerging SDG & Climate Beta Equities	
	bb)	Robeco Quantum Equities	
2.	Regio	onal & Country Equity Sub-funds	174
	a)	Robeco Asia-Pacific Equities	174

b,	b) Robeco Sustainable European Stars Equities	178
c)	c) Robeco QI European Conservative Equities	
d,	d) Robeco QI US Conservative Equities	
e,	e) Robeco BP US Premium Equities	190
f)	f) Robeco Chinese Equities	194
g,	g) Robeco Indian Equities	198
h,	h) Robeco Asian Stars Equities	202
i)	i) Robeco Sustainable Asian Stars Equities	
j)	i) Robeco BP US Large Cap Equities	210
k)	k) Robeco BP US Select Opportunities Equities	
1)	l) Robeco Chinese A-share Equities	218
r	m) Robeco QI Chinese A-share Active Equities	222
n,	n) Robeco QI Chinese A-share Conservative Equities	226
0,	o) Robeco QI European Value Equities	230
p,	p) RobecoSAM QI US Climate Beta Equities	234
q,	q) Robeco QI European Active Equities	238
3.	Theme Equity Sub-funds	242
a,	a) Robeco New World Financials	242
b,	b) Robeco Sustainable Property Equities	246
c)	c) Robeco Global Consumer Trends	250
d,	d) Robeco MegaTrends	254
e,	e) Robeco Digital Innovations	258
f)	f) Robeco FinTech	262
g,	g) RobecoSAM Circular Economy Equities	266
h,	h) RobecoSAM Smart Energy Equities	270
i)	i) RobecoSAM Smart Materials Equities	274
j)	i) RobecoSAM Smart Mobility Equities	278
k)	k) RobecoSAM Sustainable Healthy Living Equities	282
I)	l) RobecoSAM Sustainable Water Equities	286
r	m) RobecoSAM Global Gender Equality Equities	
n,	n) Robeco Next Digital Billion	294
r)	r) RobecoSAM Biodiversity Equities	298
s)	s) RobecoSAM Net Zero 2050 Climate Equities	302
4. (Global Bond Sub-funds	306
a,	a) Robeco High Yield Bonds	
b,	b) Robeco Global Credits	310
c)	c) Robeco QI Dynamic High Yield	
d,	d) Robeco QI Global Multi-Factor Credits	317
e,	e) Robeco QI Global Multi-Factor Bonds	321
f)	f) Robeco Global Credits — Short Maturity	325
g,	g) Robeco Corporate Hybrid Bonds	329

	h)	Robeco QI Global Multi-Factor High Yield	333
	i)	RobecoSAM SDG Credit Income	337
	j)	RobecoSAM Global SDG Credits	341
	k)	RobecoSAM SDG High Yield Bonds	345
	1)	RobecoSAM Global Green Bonds	349
	m)	RobecoSAM Climate Global Credits	353
	n)	RobecoSAM Climate Global Bonds	357
	0)	Robeco Emerging Markets Debt	361
	p)	RobecoSAM QI Global SDG & Climate Multi-Factor Credits	366
	q)	Robeco Sustainable Emerging Credits	370
	p)	Robeco Global Inflation Linked Bonds	374
5.	Regio	onal Bond Sub-funds	378
	a)	Robeco Euro Government Bonds	378
	b)	Robeco Euro Credit Bonds	382
	c)	Robeco All Strategy Euro Bonds	386
	d)	Robeco European High Yield Bonds	390
	e)	Robeco Sustainable Asian Bonds	394
	f)	RobecoSAM Euro SDG Credits	398
	g)	Robeco Financial Institutions Bonds	402
	h)	Robeco Investment Grade Corporate Bonds	406
	i)	RobecoSAM US Green Bonds	410
6.	Asset	Allocation Sub-funds	414
	a)	Robeco QI Multi Factor Absolute Return	414
APP	ENDIX I	I – INVESTMENT RESTRICTIONS	418
APP	ENDIX I	II – RISK MANAGEMENT PROCESS	426
		V – FINANCIAL DERIVATIVE INSTRUMENTS, EFFICIENT PORTFOLIO MANAGEMENT TECHN	
	_	ITS	
		/ – PERFORMANCE FEE/l – BENCHMARKS	
		/II – OVERVIEW PAYING AGENTS, REPRESENTATIVE OFFICES, FACILITY AGENTS	
APP	ENDIX \	/III – SUSTAINABILITY DISCLOSURES PER SUB-FUND	445

GLOSSARY OF DEFINED TERMS

The following summary is qualified in its entirety by reference to the more detailed information included elsewhere in this Prospectus.

Active Ownership

Voting and engagement apply to the Sub-fund. As a signatory to the United Nations Principles for Responsible Investments, Robeco's dedicated Active Ownership team conducts engagement activities based on clearly stated objectives. Voting is done based on the International Corporate Governance Network (ICGN) principles and local governance codes. More information on RIAM's voting and engagement activities performed in relation to the Sub-fund(s), including the latest active ownership report, can be found on www.robeco.com/si.

Administration Agent

J.P. Morgan SE, Luxembourg Branch, appointed by the Management Company to perform the administration functions.

Affiliated Entity

Any direct or indirect subsidiary of ORIX Corporation Europe N.V.

Articles of Incorporation

The Company's articles of incorporation as may be amended from time to time.

AUD

Australian Dollar

Auditor

KPMG Luxembourg, société coopérative, appointed by the Company as approved statutory auditor of the Company.

Benchmark

An index that is used to measure the performance of a Sub-fund with the purpose of tracking the return of such index or defining the asset allocation of a portfolio or computing the performance fees.

Benchmark Regulation

Regulation (EU) 2016/1011 of the European Parliament and of the Council of 8 June 2016 on indices used as benchmarks in financial instruments and financial contracts or to measure the performance of investment funds, as amended.

BRL

Brazilian Real

CAD

Canadian Dollar

Carbon footprint

The Sub-fund's carbon footprint is calculated based on the carbon equivalent emissions of all greenhouse gas emissions per the Enterprise Value Including Cash (EVIC). For funds covered under Article 8 of SFDR, the carbon emissions include Greenhouse gas emissions (scope 1 and 2) and for Climate funds covered under Article 9 of SFDR, the carbon emissions include Greenhouse gas emissions (scope 1, 2 and 3).

CET

Central European Time

CHE

Swiss Franc

China A-Shares

Equity securities of Chinese companies listed and traded in RMB on Chinese stock exchanges such as Shenzhen or Shanghai Stock.

China B-Shares

Equity securities of Chinese companies listed and traded in HKD or USD on Chinese stock exchanges such as Shenzhen or Shanghai Stock Exchange.

January 2023 7 / 1075

Classes of Shares (or Share Classes or Classes)

The Fund offers investors a choice of investment in one or more Classes of Shares within each Sub-fund. The assets of the Classes will be commonly invested, but between Classes of Shares a different sale or redemption charge structure, fee structure, minimum holding amount, currency or dividend policy may be applied.

Climate Transition Benchmark (CTB)

An EU Climate Transition Benchmark in accordance with the Benchmark Regulation.

Company

Robeco Capital Growth Funds (also referred to as the "Fund") is a Luxembourg domiciled "Société d'investissement à capital variable" pursuant to the amended law of 10 August 1915 on commercial companies and to part I of the amended law of 17 December 2010 on undertakings for collective investment (the "Law"). The Company takes the form of an umbrella fund and is made up of several Sub-funds. Each Sub-fund may have one or more Classes of Shares. All references to the Company refer, where applicable, also to any delegates of the Company.

Country Sustainability Ranking

The Country Sustainability Ranking is a proprietary research model to measure the ESG credentials of 150 countries twice a year. More information on the Country Sustainability Ranking methodology can be found on www.robeco.com/si.

CRS

Common Reporting Standard as set out in Section 2.9 "Taxation".

CSSF

Commission de Surveillance du Secteur Financier, the Luxembourg supervisory authority.

Cut-off time

Unless otherwise stated in Appendix I, requests for subscription, switch or redemption of Shares received not later than 15:00 CET on the Valuation Day will be dealt at the Net Asset Value per Share as of the Valuation Day. Requests received after the Cutoff time shall be processed on the next Valuation Day.

Depositary

The assets of the Fund are held under the safekeeping controls of the Depositary, J.P. Morgan SE, Luxembourg Branch.

Directors

The Board of Directors of the Fund (also the "Board", the "Directors" or the "Board of Directors").

DKK

Danish Krone

Emerging Countries

Countries with less developed economies and/or less established financial markets and potential higher economic growth. Examples include most countries in Asia, Latin America, Eastern Europe, the Middle East and Africa. The list of emerging and less developed markets is subject to change and is reviewed from time to time by recognised index providers. The Management Company, in its discretion, will determine and review from time to time which countries constitute Emerging Countries.

Engagement

A long-term active dialogue between investors and companies, companies and other relevant stakeholders on environmental, social and governance factors. As per Directive (EU) 2017/828 (EU Shareholder Right Directive), it also encompasses monitoring of investee company on non-financial performance, social and environmental and corporate governance, voting and exercising other shareholder rights and managing of potential conflicts.

Environmental footprint

The Sub-fund's environmental footprint is calculated based on the total footprint of greenhouse gas emissions (scope 1 and 2), water and waste generation, all measured by EVIC (sum of the market capitalization of ordinary shares at fiscal year end, the market capitalization of preferred shares at fiscal year-end, and the book values of total debt and minorities' interests, including the cash and cash equivalents held by the investee company).

ESG Integration

The structural integration of information on Environmental, Social and Governance (ESG) factors into the investment decision making process.

January 2023 8 / 1075

FUR/Furo

The official single European currency adopted by a number of EU Member States participating in the Economic and Monetary Union (as defined in European Union legislation). This definition also includes any possible future individual currencies of countries that currently adopt the Euro.

EVIC

The sum, at fiscal year-end, of the market capitalisation of ordinary shares, the market capitalisation of preferred shares, and the book value of total debt and non-controlling interests, without the deduction of cash or cash equivalents.

Exclusions

The Robeco exclusion policy applies to the Sub-funds. Robeco believes that some products and business practices are detrimental to society and incompatible with sustainable investment strategies. Therefore, a number of exclusion criteria are outlined in this policy. The criteria that apply to a Sub-fund depend on the sustainability profile of the Sub-fund. The most recent version of the Robeco Exclusion Policy can be found on https://www.robeco.com/exclusions, including the criteria and to which funds they apply.

Financial Year

The business year of the Fund. The Financial Year of the Fund ends on the last day of December of each year.

Fund

Robeco Capital Growth Funds (also referred to as the "Company") is a Luxembourg domiciled "Société d'investissement à capital variable" pursuant to the law of 10 August 1915 on commercial companies and to part I of the Law. The Fund takes the form of an umbrella fund and is made up of several Sub-funds. Each Sub-fund may have one or more Classes of Shares. All references to the Fund refer, where applicable, also to any delegates of the Fund.

GBP

United Kingdom Pound Sterling

Green Bonds

Green bonds are debt instruments whose proceeds will be used for partial or full financing or pre-financing of new and / or existing projects that have a beneficial impact on the environment. These bonds are mainly issued by supranational bodies, local authorities, government agencies and enterprises.

Green house Gas emissions

The emissions in terms of tonnes of CO2 equivalent of carbon dioxide (CO2), methane (CH4), nitrous oxide (N2O), hydrofluorocarbons (HFCs), perfluorocarbons (PFCs), nitrogen trifluoride (NF3) and sulphur hexafluoride (SF6) as defined under point (1) of Article 3 of Regulation (EU) 2018/842 of the European Parliament and of the Council.

Gross Exposure

The absolute sum of the long and the short exposure which is expressed as a percentage of the Net Asset Value.

Hard currency

Globally traded major currency, such as but not limited to USD, EUR, GBP, JPY and CHF.

HKD

Hong Kong Dollar.

Institutional Investor

An Institutional Investors as defined from time to time by the Luxembourg supervisory authority and further described in Section 2.1 "Classes of Shares" under the heading "Institutional Share Classes".

Investor

A subscriber for Shares.

ILS

Israeli Shekel

JPY

Japanese Yen

January 2023 9 / 1075

Key Investor Information Document(s) or KIID(s)

The key investor information document(s) as defined by the Law and applicable regulations, as may be amended from time to time.

Lending Agent

J.P. Morgan SE, Luxembourg Branch, appointed by the Management Company as Lending Agent.

Listing of Shares

Class 'D' Shares, respectively 'DH' Shares where applicable, are or will be listed on the Luxembourg Stock Exchange.

Local currency

The local currency of the relevant country in which the Sub-fund invests.

Management Company

Robeco Institutional Asset Management B.V. has been appointed by the Board of Directors as Management Company to be responsible on a day-to-day basis for providing (either through its head office in the Netherlands or via a branch) administration, marketing, portfolio management and investment advisory services in respect of all Sub-funds. The Management Company has the possibility to delegate part or all of such functions to third parties.

Minimum investment

The minimum investment levels for initial and subsequent investments are specified in the Prospectus.

MXN

Mexican Peso

Negative Screening

Negative screening is the process of finding companies that score poorly on environmental, social and governance (ESG) factors relative to their peers. These companies can then be avoided when constructing a portfolio, based on quantitative measures (e.g., lowest 20% performing companies on ESG) or qualitative measures (e.g., by sector).

Net Asset Value per Share

The Net Asset Value (or "NAV") of the Shares of each Class is determined as set out in Section 2.7 "Calculation of the Net Asset Value".

NOK

Norwegian Krone

OECD

Organisation for Economic Cooperation and Development.

OECD Guidelines for multinational enterprises

The Organisation for Economic Co-operation and Development (OECD) has provided recommendations addressed by governments to multinational enterprises operating in or from adhering countries. They provide non-binding principles and standards for responsible business conduct in a global context consistent with applicable laws and internationally recognised standards.

Paris-aligned Benchmarks (PAB)

An EU Paris-aligned Benchmark in accordance with the Benchmark Regulation.

Portfolio Manager

Entities appointed by the Management Company to handle the day-to-day management of some of the Sub-funds' assets (as disclosed, if applicable, in Appendix I).

Principal Paying Agent

J.P. Morgan SE, Luxembourg Branch, appointed by the Fund to perform the paying agent functions.

PRC

People's Republic of China.

Prospectus

This document, the Prospectus of Robeco Capital Growth Funds.

January 2023 10 / 1075

Proxy Voting

Equity holdings can grant the right to vote and Robeco exerts that right by voting according to Robeco's Proxy Voting Policy, unless impediments occur (e.g. shareblocking). Proxy Voting at Annual General Meetings of shareholders (AGMs) is aimed at influencing a company's governance, strategy or operations, including company's ESG practices, to address material sustainability risks and achieve more sustainable outcomes. More information can be found on https://www.robeco.com/docu-robeco-stewardship-policy.pdf.

OFII

Qualified Foreign Institutional Investor, as defined by the China Securities Regulatory Commission under the QFII Regulations.

QFII Holder

Robeco Institutional Asset Management B.V.

QFII PRC Custodian

Citibank (China) Co. Ltd.

QFII Regulations

The laws and regulations governing the establishment and operation of the qualified foreign institutional investor's regime in the PRC, as may be promulgated and/or amended from time to time.

QI

Quant Investing. QI in the name of a Sub-fund illustrates that it is part of the quantitatively managed fund range of Robeco.

RCGF

Robeco Capital Growth Funds.

Redemption of Shares

Shares can at any time be redeemed and the redemption price per Share will be based upon the Net Asset Value per (Class of) Share as of the relevant Valuation Day. Redemptions of Shares are subject to the conditions and restrictions laid down in the Company's articles of incorporation (the "Articles of Incorporation") and in any applicable law.

Reference currency (or Base currency)

The currency used by a Sub-fund or Share Class for accounting purposes; note that it may differ from the currency (or currencies) in which the Sub-fund is invested.

Registrar

J.P. Morgan SE, Luxembourg Branch, appointed by the Management Company to maintain the register of Shareholders and to process the issue, switch and redemption of Shares.

Regulated Market

A market within the meaning of Article 4.1.14 of Directive 2004/39/EC or any Directive updating or replacing Directive 2004/39/EC and any other market which is regulated, operates regularly and is recognized and open to the public in an Eligible State.

Regulation S

A regulation of the Securities Act, as defined below, that provides an exclusion from the registration obligations imposed under Section 5 of the Securities Act for securities offerings made outside the United States by both U.S. and foreign issuers. A securities offering, whether private or public, made by an issuer outside of the United States in reliance on this Regulation S need not be registered under the Securities Act.

RIAM

Robeco Institutional Asset Management B.V.

RMB

Renminbi, the official currency of the People's Republic of China. It should be read as a reference to on-shore Renminbi (CNY) and/or offshore Renminbi (CNH) as the context requires. For clarification purposes, all references to RMB in the name of a Share Class or Base Currency of a Sub-fund must be understood as a reference to offshore RMB (CNH).

January 2023 11 / 1075



ROFII

Renminbi Qualified Foreign Institutional Investor, as defined by the China Securities Regulatory Commission under the RQFII Regulations.

ROFII Holder

RQFII Quota will at all times be held by the Management Company and/or an affiliated company of the Management Company.

RQFII License

The RQFII Holder has obtained a Renminbi Qualified Foreign Institutional Investor license (the "RQFII License") from the China Securities Regulatory Commission (the "CSRC") and received RQFII quota from the China's State Administration of Foreign Exchange (the "SAFE"). This RQFII License allows foreign investors to invest in China A-shares and in RMB denominated Chinese onshore bonds.

RQFII PRC Custodian

Deutsche Bank (China) Co., Ltd.

RQFII Regulations

The laws and regulations governing the establishment and operation of the Renminbi qualified foreign institutional investors regime in the PRC, as may be promulgated and/or amended from time to time.

RobecoSAM Country Sustainability Ranking

A country ranking provided by RobecoSAM based on the countries' environmental, social and governance performance. More information can be obtained via the website of RobecoSAM.

SDG Investing

SDG (i.e. Sustainable Development Goals) investing aims at producing both an attractive return and alignment with the Sustainable Development Goals. The proprietary framework we have developed measures a company's exposure to the SDGs. More information on the SDG framework methodology can be found on www.robeco.com/si.

Securities Act

Refers to the US Securities Act of 1933, as may be amended from time to time.

SEK

Swedish Krona

Settlement Day

A day on which the relevant settlement system is open for settlement.

SFTR Regulation

Regulation (EU) 2015/2365 on transparency of securities financing transactions and of reuse and amending Regulation (EU) No 648/2012.

Shares

Shares of each Sub-fund will be offered in registered form. Shares may be issued in fractions.

Shareholder

A holder (person or entity) of Shares.

SGD

Singapore Dollar

Smart ESG

A Smart ESG score is a sustainability ranking given to a company by Robeco using environmental, social and governance factors, but with biases removed from the data collection process.

Specified US Person

The term "Specified US Person" shall have the same meaning as defined under the Foreign Account Tax Compliance provisions of the U.S. Hiring Incentives to Restore Employment Act enacted in March 2010 (FATCA). It is a US Person that is in scope for FATCA Reporting and can include any US individual (e.g. US citizen, resident, green card holder, etc.) and/or US entity (e.g. US corporation, partnership, etc.)

January 2023 12 / 1075

Strategic Theme Reference

The Strategic Theme Reference (STR) is a representative replication of the universe of stocks in which the theme can invest, to serve as an internal benchmark for portfolio management as well as for risk management purposes. The STR is constructed using an adjusted market capitalization methodology with a rebalancing twice a year. More information is available at https://www.robeco.com/docu-robecosam-thematic-strategy-framework.pdf.

Sub-fund(s)

The Fund offers investors a choice of investment in one or more Sub-funds which are distinguished mainly by their specific investment policy subject to the general restrictions which are applicable to the Fund and its Sub-funds. The specifications of each Sub-fund are described in Appendix I – Information per Sub-fund.

The Directors of the Company may at any time establish new Sub-funds.

Subscription for Shares

Shares will be issued at the offer price per Share of the corresponding Sub-fund, which will be based on the Net Asset Value per (Class of) Share as of the relevant Valuation Day, calculated in accordance with the Articles of Incorporation of the Company, plus any applicable sales charge.

Sustainability Risk

Sustainability risk, as further described in Section 4. "Risk Considerations", means an environmental, social or governance event or condition that, if it occurs, could cause an actual or a potential material negative impact on the value of the investment. More information with regards to the sustainability risk classification can be found on https://www.robeco.com/docm/docu-robeco-sustainability-risk-policy.pdf.

Sustainable Finance Disclosure Regulation (SFDR)

Regulation (EU) 2019/2088 of the European Parliament and of the Council of 27 November 2019 on sustainability-related disclosures in the financial services sector.

Switch of Shares

With the exception of the RMB denominated Share Classes, any Shareholder may request the switch of all or part of his Shares to Shares of another Sub-fund or to Shares of another Class of the same Sub-fund.

Taxonomy

The EU taxonomy is a classification system, establishing a list of environmentally sustainable economic activities. The EU Taxonomy Regulation was published in the Official Journal of the European Union on 22 June 2020 and entered into force on 12 July 2020.

UCI

An Undertaking for Collective Investment.

LICITS

An Undertaking for Collective Investment in Transferable Securities.

United Nations Global Compact (UNGC)

These are the ten Principles of the United Nations Global Compact (UNGC) that are provided for responsible business and are derived from the Universal Declaration of Human Rights, the International Labour Organization's Declaration on Fundamental Principles and Rights at Work, the Rio Declaration on Environment and Development, and the United Nations Convention Against Corruption.

United Nations Guiding Principles (UNGP)

The UN Guiding Principles (UNGP) on Business and Human Rights are a set of guidelines for States and companies to prevent, address and remedy human rights abuses committed in business operations.

USD

United States Dollar

IIS Darson

The term "US Person" shall have the same meaning as in Regulation S as defined above which is the following:

- i) any natural person resident in the United States;
- ii) any partnership or corporation organized or incorporated under the laws of the United States;

January 2023 13 / 1075



- iii) any estate of which any executor or administrator is a US Person;
- iv) any agency or branch of a foreign entity located in the United States;
- v) any non-discretionary account or similar account (other than an estate or trust) held by a dealer or other fiduciary for the benefit or account of a US Person;
- vi) any discretionary account or similar account (other than an estate or trust) held by a dealer or other fiduciary organized, incorporated, or (if an individual) resident in the United States;
- vii) any partnership or corporation if:
 - A. organized or incorporated under the laws of any foreign jurisdiction; and
 - B. formed by a US Person principally for the purpose of investing in securities not registered under the Act, unless it is organized or incorporated, and owned, by accredited investors who are not natural persons, estates or trusts.

Valuation Day

Valuation Day is a day on which or for which a Sub-fund accepts dealing requests and as of which an NAV per Share for each Share Class is calculated. If dealing requests have to be submitted in advance of the Valuation Day for which the order is made, this will be disclosed in Appendix I.

Subject to any further restrictions specified for a Sub-fund in Appendix I, a Valuation Day is a week day other than a day on which any exchange or market on which a substantial portion of a Sub-fund's investments is traded, is closed. When dealings on any such exchange or market are restricted or suspended, the Company may, in consideration of prevailing market conditions or other relevant factors, decide that a particular day will not be a Valuation Day. In addition, the day immediately preceding such a relevant market condition may be a non-valuation day for Sub-funds, in particular where the Cut-off time occurs at a time when the relevant markets are already closed to trading, so that the Sub-funds will be unable to take appropriate actions in the underlying market(s) to reflect investments in or divestments out of Shares made on that day. These additional non-valuation days are available on www.robeco.com/riam.

By exception to the above, and provided it is not a Saturday or Sunday, an NAV per Share for each Share Class will be calculated as of 31 December. No dealing requests will however be accepted.

For a list of expected non-dealing and non-valuation days, please visit www.robeco.com/riam

7AR

South African Rand.

January 2023 14 / 1075

DIRECTORS AND ADMINISTRATION

Board of Directors: Mr. J.H. van den Akker (Director/Chairman)

Mr. C.M.A. Hertz (Director) Mr. P.F. Van der Worp (Director) Mrs. J.F. Wilkinson (Director) Mr. I.R.M. Frielink (Director)

J.H. van den Akker, P.F. Van der Worp and I.R.M. Frielink are employees of Robeco Nederland B.V. (Affiliated Entity). C.M.A. Hertz and J.F. Wilkinson are independent directors.

Registered Office: 6, route de Trèves

L-2633 Senningerberg Grand Duchy of Luxembourg

Postal Address: 6H, route de Trèves

L-2633 Senningerberg Grand Duchy of Luxembourg

Management Company: Robeco Institutional Asset Management B.V.

Weena 850

NL-3014 DA Rotterdam The Netherlands

Auditor: KPMG Luxembourg, société coopérative

39, avenue J.F. Kennedy L-1855 Luxembourg Grand Duchy of Luxembourg

Depositary:

J.P. Morgan SE, Luxembourg Branch

6 route de Trèves L-2633 Senningerberg Grand Duchy of Luxembourg

Administration Agent, Lending Agent, Domiciliary Agent, Listing Agent, Registrar and Principal

Paying Agent:

J.P. Morgan SE, Luxembourg Branch

6 route de Trèves L-2633 Senningerberg Grand Duchy of Luxembourg

Portfolio Managers: Boston Partners Global Investors Inc.

One Grand Central Place, 60 East 42nd Street, Suite 1550

USA – New York, NY 10165 United States of America

Robeco Hong Kong Ltd

2704-07, 27F, Man Yee Building, 68 Des Voeux Road Central,

Central, Hong Kong

Robeco Schweiz AG Josefstrasse 218 8005 Zurich Switzerland

Robeco Singapore Private Ltd

12 Marina View, #10-02, Asia Square Tower 2

018961 Singapore

Singapore

January 2023 15 / 1075



Global Distributor: Robeco Institutional Asset Management B.V. Weena 850

Weena 850 NL-3014 DA Rotterdam The Netherlands

January 2023 16 / 1075

SECTION 1 — THE FUND

1.1 Summary

Robeco Capital Growth Funds is established for an unlimited period of time as an open-ended investment company, *a société d'investissement à capital variable*, based in Luxembourg, issuing and redeeming its Shares on demand at prices based on the respective Net Asset Values.

The Company takes the form of an umbrella fund. It is made up of several Sub-funds each representing a securities portfolio and other assets and liabilities corresponding to a different investment policy. The Board of Directors has authority to issue different Classes of Shares within each of the Sub-funds.

The Directors of the Company may at any time establish new Sub-funds and/or may decide upon the issue of the following Classes of Shares:

Regular Share Classes	Accumulating Classes		Distribution Classes		
Additional attributes	Normal	Variant	Quarterly	Monthly	Annually
Standard	D	A/M/ML/DL/ D2/M2	B/Ba/A1/MB/ D3/M3	Bx/MBx	E
Hedged Currency	DH / ODH	AH/MH/DHL/ D2H/M2H/ OMH	BH/BaH/A1H/ D3H/M3H/ OD3H	BxH/MBxH/ OBxH	EH/OEH/ 2EH

Privileged Share Classes	Accumulating Classes		Distribution Classes		
Additional attributes	Normal	Variant	Quarterly	Monthly	Annually
Standard	F	FL/S/X	С	Сх	G/XG
Hedged Currency	FH/OFH/ 2FH	FHL/SH/XH	CH/OCH/2CH	СхН	GH/XGH/ SEH

Institutional Share Classes	Accumulating Classes		Distribution Classes		
Additional attributes	Normal	Variant	Quarterly	Monthly	Annually
Standard	I	J/Z/Z2/IL/IM/ K/Y	IB/IMB/ZB	IBx/IEx	IE/KE/YE
Hedged Currency	IH/IHHi/ OIH/2IH	ZH/Z2H/IHL/I MH/KH/YH	IBH/ZBH	IBxH/ IExH/ IMBxH	IEH/ZEH/ OIEH/YEH

The aforementioned Share Classes in this Prospectus may be denominated in one or more of the following currencies: EUR, USD, GBP, CHF, JPY, CAD, RMB, MXN, HKD, SGD, SEK, NOK, DKK, AUD, ZAR, BRL and ILS. The fees of aforementioned Share Classes will be set per Sub-fund and independently of the denomination of the Share Class. For example, a D EUR share class of Sub-fund A will have the same fee structure as a D USD share class of Sub-fund A. In Appendix I a complete overview of the available Share Classes per Sub-fund as at the date of the Prospectus is provided.

The Directors of the Company may at any time decide to issue within any Sub-fund additional Classes of Shares as above described and denominated in one of these currencies.

A complete list of all available Share classes may be obtained, free of charge and upon request, from the registered office of the Company in Senningerberg, Grand Duchy of Luxembourg.

The Directors of the Company will determine the investment policy of each Sub-fund. The Directors of the Company have delegated to the Management Company the implementation of the policies as further detailed hereinafter.

Shares of each Sub-fund will be issued at a price based on the Net Asset Value per Share of the relevant Sub-fund or Class plus a sales charge as determined in the chapter "Issue of Shares". Shares, upon request, will be redeemed at a price based upon the Net Asset Value per Share of the relevant Sub-fund or Class. Shares will be issued in registered form only. The latest offer and redemption prices are available at the registered office of the Company.

Certain Share Classes are or will be listed on the Luxembourg Stock Exchange.

January 2023 17 / 1075



1.2 Legal entity

The Company as a whole constitutes a single legal entity but the assets of any one Sub-fund will only be available to satisfy the rights of Investors in relation to that Sub-fund and the rights of creditors whose claims have arisen in connection with the creation, operation or liquidation of the Sub-fund. For the purpose of the relations as between Shareholders, each Sub-fund is deemed to be a separate entity.

January 2023 18 / 1075

SECTION 2 — THE SHARES

2.1 Classes of Shares

Regular Share Classes

Class 'D' and 'DH' Shares are available for all Investors.

The Distribution Classes of Shares as well as 'ODH', 'OMH', 'ML', 'M', 'A', 'AH', 'D2', 'D2H', 'MH', 'M2', and 'M2H' Shares will be available in certain countries, subject to the relevant regulatory approval, through specific distributors, selected by the Company.

Class 'DL' and 'DHL' Shares are only available for Investors selected by the Company.

Regular Share Classes	Accumulating Classes		Di		
Additional attributes	Normal	Variant	Quarterly	Monthly	Annually
Standard	D	A/M/ML/DL/ D2/M2	B/Ba/A1/M B/ D3/M3	Bx/MBx	E
Hedged Currency	DH/ODH	AH/MH/DHL/ D2H/M2H/O MH	BH/BaH/A1 H/M/BH/D 3H/ M3H/OD3H	BxH/ MBxH/ OBxH	EH/OEH/2EH

Privileged Share Classes

All privileged Classes of Shares will be available, subject to the relevant regulatory approval, through specific distributors in the framework of the services they provide, where the acceptance of retrocession fees is not allowed according to regulatory requirements or based on contractual arrangements with their clients.

Privileged Share Classes will be Share Classes on which the Company will not pay distribution fees.

Privileged Share Classes	Accumulat	ing Classes	Distribution Classes			
Additional attributes	Normal	Variant	Quarterly	Monthly	Annually	
Standard	F	FL/F2/S/X	С	Сх	G/XG/SE	
Hedged Currency	FH/OFH/ 2FH	FHL/F2H/S H/XH	CH/OCH/ 2CH	CxH	GH/XGH/SEH	

Class 'S', 'SE', 'SEH' and/or 'SH' Shares are only available for Investors selected by the Company and are issued exclusively to Investors which subscribe for shares in a new Sub-fund at its launch date or until the subscription volume of the S-Shares in this Sub-fund totals a, by the Company, pre-defined amount. If this volume is reached on the first Valuation Day of the launch of the new Sub-fund, the subscription of S-shares made on the same banking day shall be permitted also when the pre-defined amount is exceeded. If the pre-defined volume has not been reached within three (3) months of the launch of the new Sub-fund, the Company may, at its sole discretion, reject further subscriptions of 'S', 'SE', 'SEH' and/or 'SH' Shares and close the Share Class.

Class 'X' and/or 'XH' Shares are only available for Investors selected by the Company and are issued at the discretion of the Company exclusively to Investors which subscribe or have committed to subscribe for an amount of EUR 200 million or equivalent in any Sub-fund(s) or within specific Sub-fund(s) to be determined at the discretion of the Company and holding an amount of EUR 2 billion or equivalent in any UCITS managed by RIAM. The Company may review from time to time the subscription amount and holding amount required to issue these Classes of Shares. If it appears that an Investor does not meet the criteria aforementioned, the Company will switch the relevant Shares into privileged Class of Shares which is not restricted, provided that there exists such a Class of Shares with similar characteristics within the same Sub-fund but not necessarily in terms of the fees, taxes and expenses payable by such Share Class.

Class 'F2', and 'F2H' Shares are only available to Investors selected by the Company based on criteria such as specific markets or regions or specific arrangement agreements with members of an Affiliated Entity.

January 2023 19 / 1075

Institutional Share Classes

The possession, redemption and transfer of Institutional Classes of Shares is limited to Institutional Investors, as defined from time to time by the Luxembourg supervisory authority. Currently the following Investors are classified as Institutional Investors: pension funds, insurance companies, credit institutions, collective investment undertakings and other professional institutions of the financial sector; credit institutions and other professionals of the financial sector investing in their own name but on behalf of another party on the basis of a discretionary management relationship are also considered as Institutional Investors, even if the third party on behalf of which the investment is undertaken is not itself an Institutional Investor. The Company will not issue Institutional Classes of Shares or contribute to the transfer of Institutional Classes of Shares to non-institutional Investors. If it appears that Institutional Classes of Shares are being held by non-institutional Investors, the Company will switch the relevant Shares into Shares of a Class of Shares which is not restricted to Institutional Investors (provided that there exists such a Class of Shares with similar characteristics within the same Sub-fund but not necessarily in terms of the fees, taxes and expenses payable by such Share Class) or compulsorily redeem the relevant Shares in accordance with the provisions foreseen in the Articles of Incorporation

Institutional Share Classes	Accumulating Classes		Distribution Classes		es
Additional attributes	Normal	Variant	Quarterly	Monthly	Annually
Standard	I	J/Z/Z2/IL/IM /K/Y	IB/IMB/ZB	IBx/IEx	IE/KE/YE
Hedged Currency	IH/IHHi/ OIH/2IH	ZH/Z2H/IHL/ IMH/KH/YH	IBH/ZBH	IBxH IExH IMBxH	IEH/ZEH/ OIEH/YEH

Class 'K', 'KH' and 'KE' Shares will only be available for:

(i) Institutional Investors who have entered into a suitable agreement with an Affiliated Entity in which specific reference is made to Class 'K', 'KH' or 'KE' Shares.

The ultimate decision whether an Institutional Investor qualifies for Class 'K', 'KH' or 'KE' Shares is at the discretion of the Company.

Class 'Z', 'ZH', 'Z2', 'Z2H', 'ZEH', 'ZB' and 'ZBH' Shares will only be available for:

- (i) Institutional Investors who are an Affiliated Entity;
- (ii) Institutional Investors which consist of Investment Fund(s) and/or investment structure(s) which are (co-) managed and/or (sub-)advised by an Affiliated Entity;
- (iii) Institutional Investors who are institutional clients of an Affiliated Entity and are as such subject to separate (management, advisory or other) fees payable to such Affiliated Entity.

The ultimate decision whether an Institutional Investor qualifies for Class 'Z', 'ZH', 'Z2', 'Z2H', 'ZEH', 'ZB' or 'ZBH' Shares is at the discretion of the Company.

Class 'Z', 'ZH', 'Z2', 'Z2H', 'ZEH', 'ZB' and 'ZBH' Shares are designed to accommodate an alternative charging structure whereby a management, performance and/or service fee normally charged to the Sub-fund and then reflected in the Net Asset Value is instead administratively levied and collected by such Affiliated Entity directly from the Shareholder. The fee is therefore listed as nil in the tables mentioned in due to it not being levied on the Sub-fund (or on the Share Class-level).

Class 'J' Share is only available for Investors in Japan, subject to relevant regulatory approval, through specific distributors, selected by the Company. The J USD-shares and J JPY-shares have a minimum initial subscription amount of USD 1,000,000, JPY 100,000,000 respectively.

All Institutional Classes of Shares, except 'J', 'Z', 'ZH', 'Z2', 'Z2H', 'ZB', 'ZEH' and 'ZBH' have a minimum holding amount of (the equivalent of) EUR 500,000. The Company can waive this minimum holding amount at its discretion. When the minimum holding amount is not met, the Company may (1) switch the relevant Shares into Shares of a Class of Shares which do not have any minimum holding amount applicable (provided that there exists such a Class of Shares with similar characteristics within the same Sub-fund but not necessarily in terms of the fees, taxes and expenses payable by such Share Class) or (2) waive / reduce the minimum holding amount at its discretion taking into account the total assets under management the investor holds in Robeco

January 2023 20 / 1075

funds and / or the undertaking of the investor to increase its holdings within a specified period of time. Other Classes of Shares (except for Class 'J' Shares) do have a minimum holding amount of one Share.

Class 'IL', 'IHL', 'IM', 'IMB' and 'IMH' Shares are only available to Institutional Investors selected by the Company based on criteria such as specific markets or regions or specific arrangement agreements with members of an Affiliated Entity.

Class 'Y' and/or 'YH' Shares are only available for Investors selected by the Company and are issued at the discretion of the Company exclusively to Investors which subscribe or have committed to subscribe for an amount of EUR 200 million or equivalent in any Subfund(s) or within specific Sub-fund(s) to be determined at discretion of the Company and holding an amount of EUR 2 billion or equivalent in any UCITS managed by RIAM. The Company may review from time to time the subscription amount and holding amount required to issue these Classes of Shares. If it appears that an Investor does not meet the criteria aforementioned, the Company will switch the relevant Shares into institutional Class of Shares which is not restricted, provided that there exists such a Class of Shares with similar characteristics within the same Sub-fund but not necessarily in terms of the fees, taxes and expenses payable by such Share Class.

Additional information can be obtained at the registered office of the Company.

Hedging Transactions for certain Classes

Currency Hedged Share Classes:

Currency Hedged Share Classes (H)	Classes	Accumulating Classes		g Classes Distribution Classes		ses
Additional attributes		Normal	Variant	Quarterly	Monthly	Annually
Hedged Currency	Retail	DH/ODH	AH/MH/ DHL/D2H/ M2H/OMH	BH/BaH/A 1H/D3H/M 3H/OD3H	BxH/OBxH	EH/OEH/ 2EH
Hedged Currency	Privileged	FH/OFH/2F H	FHL/SH/X H	CH/OCH/2 CH	СхН	GH/XGH/S EH
Hedged Currency	Institutional	IH/IHHi/OI H/2IH	ZH/Z2H/IH L/ IMH/KH	IBH/ZBH	IBxH IExH	IEH/ZEH/O IEH

In general, Currency Hedged Share Classes engage in currency hedging transactions to minimize undesired performance impact due to exchange rate fluctuations of the currency of the share class.

These hedging transactions will be undertaken at class level and are to be distinguished from active currency hedging positions used in the management of the portfolio.

The Company offers three types of Currency Hedged Share Classes:

1. Portfolio hedged Share Classes

The aim is to limit investors' currency risk by reducing the effect of exchange rate fluctuations between the Share Class currency and the currencies in which the Sub-fund's assets are denominated or to which they are exposed.

2. Benchmark hedged Share Classes

The aim is to limit investors' currency risk by reducing the effect of exchange rate fluctuations between the Share Class currency and the currencies in which the holdings of the Benchmark of the Sub-fund are denominated. Although in general the composition of the Benchmark is expected to be aligned with the portfolio of the Sub-fund, the currency exposures that are contained within the Benchmark, including the individual currencies themselves, may from time to time differ from those of the Sub-fund. This may result in certain individual currencies being over or under hedged. Note that Benchmark hedged Share Classes do not hedge the active currency positions within a Sub-fund.

3. NAV hedged Share classes

The aim is to limit investors' currency risk by reducing the effect of exchange rate fluctuations between the Sub-fund's Base Currency and the currency of the Share Class.

January 2023 21 / 1075



Information about the type of currency hedging applied is provided expressly in the specifications of the Sub-funds as described in Appendix I. The hedging strategy selected for a Sub-fund among the above three options will apply for all classes of a given Sub-fund.

The Company intends in normal circumstances to hedge not less than 95% and not more than 105% of the targeted currency exposure. Whenever changes in the value of such assets or in the level of subscriptions for, or redemptions of, Shares of the above named Classes may cause the hedging coverage to fall below 95% or exceed 105% of such assets, the Company intends to engage in transactions in order to bring the hedging coverage back within those limits. For fixed income Sub-funds that have a Benchmark the hedge rebalance frequency of the Currency Hedged Share Class will in general be aligned with the hedge rebalance frequency of its hedged Benchmark (e.g. monthly).

The hedging activities for the Currency Hedged Share Classes will incur additional transaction costs. These transaction costs may include a charge for the authorized hedging agent of a maximum of 0.03% per annum over the hedged assets. The cost and resultant profit or loss on the hedging transaction shall be for the account of the Currency Hedged Share Class only and will be reflected in the NAV per Share of any such Class.

If liquid instruments to hedge certain currencies are not available, the relevant Sub-fund may hedge other (correlated) currencies.

The Currency Hedged Share Class will not remove the interest rate differences between the currency pairs as the pricing of the hedging transactions will, at least in part, reflect those interest rate differences. There is no assurance that the hedging strategies employed will be effective in fully eliminating the undesired currency exposure.

Where relevant, these hedging transactions may be entered into whether the Share Class currency is declining or increasing in value relative to the hedged currency and so, where such hedging is undertaken it may substantially protect Investors in the relevant Share Class against a decrease in the value of the hedged currency relative to the Share Class currency, but it may also preclude Investors from benefiting from an increase in the value of hedged currencies.

2.2 Dividend policy

The general policy regarding the appropriation of net income and capital gains is as follows:

- 1. For the <u>accumulating Classes of Shares</u> (collectively or individually "Capital Growth Classes"). Income will be automatically reinvested and added to the relevant Sub-fund and will thus contribute to a further increase in value of the total net assets.
- 2. For the <u>distributing Classes of Shares</u> (collectively or individually "Distributing Classes").

 After the end of the Financial Year, the Company can recommend what distribution shall be made from the net investment income and net capital gains attributable to the Distributing Classes. The annual general meeting of Shareholders will determine the dividend payment. The Company may decide to distribute interim dividends, in accordance with Luxembourg law
- 3. General remarks

The Company may at its discretion pay dividend out of the capital attributable to the Distributing Classes.

Payment of dividends out of capital amounts to a return or withdrawal of part of an Investor's original investment or from any capital gains attributable to that original investment. Any distributions of dividends may result in an immediate reduction of the Net Asset Value per Share of the relevant Distributing Classes.

The distribution amount and NAV of a Currency hedged share class may be adversely affected by differences in the interest rates of the reference currency of the Currency hedged share class and the Sub-fund's base currency, which may result in an increase in the amount of distribution that is paid out of capital and hence a greater erosion of capital than for other share classes.

As provided by law, the Company may decide to distribute dividends with no other limit than the obligation that any such dividend distribution does not reduce the Net Asset Value of the Company below the legal minimum amount.

Similarly, the Company may distribute interim dividends and may decide to pay dividends in Shares.

If dividends are distributed, payments of cash dividends to registered Shareholders will be made in the currency of the relevant Share Class to such Shareholders at the addresses they have given to the Registrar.

January 2023 22 / 1075

Dividend announcements (including names of paying agents) and all other financial notices concerning Robeco Capital Growth Funds shall be published on www.robeco.com/riam and published in those newspapers as the Company shall determine from time to time. Dividends not collected within five years will lapse and accrue for the benefit of the Company in accordance with Luxembourg law.

2.3 Issue of Shares

Shares will be issued at the offer price per Share of the corresponding Sub-fund, which will be based on the Net Asset Value per (Class of) Share(s) as of the Valuation Day, calculated in accordance with the Articles of Incorporation of the Company and Section 2.7 "Calculation of the Net Asset Value", plus an entry charge as further described in Section 3.1 "Fees and Expenses" under 1. "Charges taken before investing".

The Board of Directors may authorize the Shares of the Company to be issued in kind by a transfer of securities, if it is on an equitable basis and not conflicting with the interests of the other Shareholders. The subscribing Shareholder will bear the costs associated with such subscription in kind (including the costs for the establishment of a valuation report by the Auditor, as required by Luxembourg law), unless the Board of Directors considers the subscription in kind to be in the interest of the Shareholders.

The Company reserves the right to refuse and/or cancel any subscription request at any time in its sole discretion.

If, in a jurisdiction in which Shares are sold, any issue or sales taxes become payable to the relevant tax administration, the subscription price will increase by that amount.

The issuance of Shares is subject to the condition that the purchase price is received with good value from the Investor. The offer of Shares by means of this Prospectus is specifically subject to the provisions of Article 6 of the Articles of Incorporation of the Company and acceptance of the following conditions: if the Company has not received (or can reasonably expect not to receive) the subscription monies within the period specified below, the Company, acting in its sole discretion, may decide to (A) initiate legal proceedings against the Investor in order to obtain a court payment order on the unpaid subscription amounts, or (B) use its right to cancel the subscription request in which case the Investor shall have no right whatsoever in relation thereto, or (C) redeem the Shares at the costs and expenses of the Investor without prior notice, to receive the redemption proceeds for the same, off-set these proceeds with the subscription monies that are still due and outstanding as well as any costs or expenses incurred by the Company to enforce the Company's rights, and claim any negative balance from the relevant Investor. Any positive balance will be retained by the Company. In all cases, the defaulting Investor shall be liable towards the Company for the costs of financing the unpaid subscription amounts (if any). Without prejudice to the conditional provision set forth above, Shares are pledged to the benefit of the Company pending the payment of the subscription monies by the Investor.

Any confirmation statement and any monies returnable to the Investor will be retained by the Company pending clearance of remittance.

Applications for Classes of Shares received by the Registrar at its registered office no later than the Cut-off time on the Valuation Day will, if accepted, be dealt with at the offer price based on the Net Asset Value per Share as of the Valuation Day, unless otherwise stated in Appendix I.

Unless otherwise stated in Appendix I, settlement must be made within three Settlement Days after the Valuation Day. If the settlement cannot take place due to the closure of payment systems as a result of a general closure of currency settlement system in the country of the currency of settlement, the settlement will then take place on the next following Settlement Day. The payment must be made by bank transfer to the Principal Paying Agent.

Notwithstanding any section in the Prospectus, the settlement currency for subscriptions and redemptions relating to the BRL (Hedged) Share Classes is USD. The Net Asset Value of the BRL (Hedged) Share Classes shall be published in USD. With respect to the BRL (Hedged) Share Classes, the Company intends to limit the Shareholder's currency risk by reducing the effect of exchange rate fluctuations between the BRL and currency exposures of the Fund.

The Sub-funds may, from time to time, reach a size above which they may, in the view of the Company, become difficult to manage in an optimal manner. If this occurs, no new Shares in the Sub-funds will be issued by the Company. Shareholders should contact their local Robeco Distributor or the Company to enquire on opportunities for ongoing subscriptions (if any).

Shares will only be issued in registered form. The ownership of registered Shares will be established by an entry in the Register of Shareholders maintained by the Registrar. The Investor will receive confirmation of the entry in the Register of Shareholders countersigned by the Registrar.

January 2023 23 / 1075



The Shares of each Sub-fund are upon issue entitled to participate equally in the profits and dividends of the relevant Sub-fund and in its assets and liabilities on liquidation. The Shares, which have no nominal value, carry no preferential or pre-emptive rights and each whole Share is entitled to one vote at all meetings of Shareholders. All Shares of the Company must be fully paid up.

Shares may be issued in fractions up to four decimal places. Rights attached to fractions of Shares are exercised in proportion to the fraction of a Share held.

The Shares can be sold through the sales agents, a bank or a stockbroker. Shares in Robeco Capital Growth Funds can be held through several account systems in accordance with the conditions of these systems. A charge could be levied for purchases and a custody fee could also be charged by these account systems.

Investors may also purchase Shares by using nominee services offered by a distributor operating in compliance with applicable laws and regulations on the fight against money laundering and financing of terrorism. The relevant distributor will subscribe and hold the Shares as a nominee in its own name but for the account of the Investor. The Company draws the Investors' attention to the fact that any Investor should only be able to fully exercise his Shareholder rights directly against the Company, notably the right to participate in general shareholders' meetings if the Investor is registered himself and in his own name in the Shareholders' register of the Company. In cases where an Investor invests in the Company through an intermediary investing into the Company in its own name but on behalf of the Investor, it may not always be possible for the Investor to exercise certain Shareholder rights directly against the Company. In that case, Investors should be aware that they cannot fully exercise their rights against the Company without the cooperation of the distributor. Investors who use a nominee service may however issue instructions to the distributor acting as nominee regarding the exercise of votes conferred by their Shares as well as request direct ownership by submitting an appropriate request in writing to the distributor. Investors are advised to take advice on their rights.

2.4 Switch of Shares

With the exception of the RMB denominated Share Classes, any Shareholder may request the switch of all or part of his Shares to Shares of another Sub-fund or to Shares of another Class of the same Sub-fund available to him through the sales agents, a bank or a stockbroker or directly by advising the Registrar by letter or fax or any other agreed format.

A switch request may not be accepted unless any previous transaction involving the Shares to be switched has been fully settled by the relevant Shareholder.

A Shareholder may not hold less than one Share as a result of a switch request. Unless waived by the Management Company, if, as a result of a switch request, a Shareholder holds less than one Share in a Class of any Sub-fund, his switch request will be treated as an instruction to switch his total holding in the relevant Class.

Barring a suspension of the calculation of the Net Asset Value, the switch will be carried out upon receipt of the request on the Valuation Day in conformity with the conditions as outlined in the Chapters "Issue of Shares" and "Redemption of Shares", at a rate calculated with reference to the Net Asset Value of the Shares of the relevant Sub-funds as of that Valuation Day.

The rate at which all or part of the Shares in a given Class of a Sub-fund (the "original Class") are switched into a Class of Shares of the same or another Sub-fund (the "new Class of Shares") shall be determined according to the following formula:

- $A = \underbrace{B \times C \times E}_{D}$
- A = the number of Shares from the new Class;
- B = the number of Shares from the original Class;
- C = the Net Asset Value per Share of the original Class on the day in question;
- D = the Net Asset Value per Share from the new Class on the day in question; and
- E = the exchange rate, used by the Administration Agent, on the day in question between the currency of the Sub-fund to be switched and the currency of the Sub-fund to be assigned.

After the switch, Shareholders will be informed by the Registrar or their sales agents of the number and price of the Shares from the new Class in the (new) Sub-fund which they have obtained from the switch.

January 2023 24 / 1075



2.5 Redemption of Shares

Each Shareholder may at any time request the Company to redeem his Shares subject to the conditions and restrictions laid down in the Articles of Incorporation and in any applicable law. Any Shareholder wishing to redeem part or all of his holding may act through the sales agents, a bank or a stockbroker or should send directly a request to the Registrar by letter or fax or in any other agreed format.

A request for redemption may not be accepted unless any previous transaction involving the Shares to be redeemed has been fully settled by the relevant Shareholder.

A Shareholder may not hold less than one Share as a result of a request for redemption. Unless waived by the Management Company, if, as a result of a redemption a Shareholder holds less than a Share in a Class in any Sub-fund, his request will be treated as an instruction to redeem his total holding in the relevant Class.

With the consent of the Shareholder(s) concerned, the Board of Directors may authorize the Shares of the Company to be redeemed in kind by a transfer of securities, if it is on an equitable basis and not conflicting with the interests of the other Shareholders. The redeeming Shareholder or a third party will bear the costs associated with such redemption in kind (including the costs for the establishment of a valuation report by the Auditor, as required by Luxembourg law), unless the Board of Directors considers the redemption in kind to be in the interest of the Company or to protect the interest of the Company.

Requests for redemptions for Classes of Shares received by the Registrar no later than the Cut-off time on the Valuation Day will, if accepted, be dealt with at the redemption price based on the Net Asset Value per Share as of the Valuation Day, unless otherwise stated in Appendix I. Requests received after the Cut-off time shall be processed on the next following Valuation Day.

The redemption price per Share will be based on the Net Asset Value per (Class of) Share(s).

The Shares redeemed are cancelled. Payment for redeemed Shares will be made in the currency the relevant Class of Shares is denominated within three Settlement Days after the Valuation Day by transfer to an account maintained by the payee. The redemption price of Shares of any Sub-fund may be more or less than the issue price thereof depending on the Net Asset Value per Share at the time of subscription and redemption.

If in exceptional circumstances the liquidity of a Sub-fund or a Class is not sufficient to enable the payment to be made within such a period, such payment shall be made as soon as reasonably practicable thereafter.

The Shares can be redeemed through the sales agents, a bank or a stockbroker. Shares in Robeco Capital Growth Funds can be held through several account systems in accordance with the conditions of these systems. A charge could be levied for redemptions by these account systems.

If a redemption order is made for a cash amount to a higher value than that of the Shareholder's account then this order will be automatically treated as an order to redeem all of the Shares on the Shareholder's account.

If the requests for redemption received for any Sub-fund for any specific Valuation Day exceed 10% of the net asset value of such Sub-fund, the Company may defer such exceeding redemption requests to be dealt with on the next Valuation Day at the redemption price based on the Net Asset Value per Share calculated on that Valuation Day. On such Valuation Day, deferred redemption requests will be dealt with in priority to later redemption requests.

The Company may extend the period for payment of redemption proceeds in exceptional circumstances to such period, not exceeding thirty bank business days, as shall be necessary to repatriate proceeds of the sale of investments in the event of impediments due to exchange control regulations or similar constraints in the markets in which a substantial part of the assets of the Company shall be invested.

2.6 Prevention of money laundering and financing of terrorism

Pursuant to international rules and Luxembourg laws and regulations (comprising, but not limited to, the amended law of 12 November 2004 on the fight against money laundering and financing of terrorism, the Grand Ducal Regulation dated 1 February 2010, CSSF Regulation 12-02 and various CSSF Circulars concerning the fight against money laundering and terrorist financing, and any respective amendments or replacements) obligations have been imposed on all professionals of the financial sector to prevent the use of UCIs for money laundering and financing of terrorism purposes. As a result of such provisions, the registrar agent of a Luxembourg UCI must ascertain the identity of the subscriber in accordance with Luxembourg laws and regulations. The Company may require subscribers to provide any document it deems necessary to effect such identification. In addition, the Company may

January 2023 25 / 1075



request any other information that may be required in order to comply with legal and regulatory obligations, including but not limited to the above mentioned laws and regulations, the CRS Law and the FATCA Law (as defined below).

Shareholders may be requested to provide additional or updated identification documents from time to time pursuant to ongoing client due diligence requirements under relevant laws and regulations. In case of delay or failure by a Shareholder to provide the documents required, the Company, the Management Company and JPM may decide to block the Shareholders' account.

In case of delay or failure by an applicant or Shareholder to provide the documents required, the application for subscription will not be accepted and in case of redemption, payment of redemption proceeds will be delayed. Neither the Company, the Management Company nor JPM have any liability for delays or failure to process deals as a result of the applicant providing no or only incomplete documentation.

The right is reserved by the Company to reject any application for subscription of Shares in whole or in part. If an application is rejected, the application monies or balance thereof will be returned, once sufficient evidence of identification has been produced, at the risk of the applicant and without interest as soon as reasonably practicable, at the cost of the applicant, by bank transfer.

2.7 Calculation of the Net Asset Value

The Net Asset Value per Share of a Class of each Sub-fund of the Company and the issue, switch and redemption price are determined (in the currency the relevant Share Class is denominated), by the Administration Agent as of each Valuation Day. The Net Asset Value per Share of a Class of each Sub-fund shall be calculated by dividing the Sub-fund's assets less liabilities attributed to this Share Class (converted into the Reference currency of the relevant Share Class at exchange rates prevailing on that Valuation Day) by the number of Shares in that Share Class outstanding on the applicable Valuation Day. To the extent feasible, expenses, fees and income will be accrued on a daily basis.

For each Sub-fund, the Company may issue different Classes of Shares, e.g. Capital Growth Classes and Distributing Classes. The latter will entitle Shareholders to a distribution of income. Capital Growth Shares will not entitle Shareholders to a distribution. Income from Capital Growth Shares shall be reflected in their Net Asset Value.

Each time income is distributed on (one of) the Distributing Classes, the Net Asset Value of the Shares in the relevant Class will be reduced by the amount of the distribution (this means the percentage of the Net Asset Value attributable to the relevant Class of Shares will decline), while the Net Asset Value of the Capital Growth Classes will remain unchanged (this means the percentage of the Net Asset Value attributable to the relevant Capital Growth Classes will increase).

The assets of each Sub-fund of the Company will be valued as follows:

- (a) transferable securities, money market instruments and/or financial derivative instruments listed on a Regulated Market, will be valued at the last available price (generally this will be the prices after the specified Cut-off time of the relevant Sub-fund); in the event that there should be several such markets, on the basis of the last available price of the main market for the relevant security or asset. Should the last available market price for a given transferable security, money market instrument and/or financial derivative instrument not truly reflect its fair market value, then that transferable security, money market instrument and/or financial derivative instrument shall be valued on the basis of the probable sales prices which the Company deems is prudent to assume;
- (b) transferable securities and/or money market instruments not listed on a Regulated Market will be valued on the basis of their last available market price. Should the last available market price for a given transferable security and/or money market instrument not truly reflect its fair market value, then that transferable security and/or money market instrument will be valued by the Company on the basis of the probable sales price which the Company deems is prudent to assume;
- (c) the financial derivative instruments which are not listed on a Regulated Market will be valued in a reliable and verifiable manner on a daily basis, in accordance with market practice;
- (d) Shares or units in underlying open-ended investment funds shall be valued at their last available net asset value, reduced by any applicable charges;
- (e) assets or liabilities denominated in other currencies than the currency the relevant Sub-fund of Shares is denominated in will be converted into this currency at the rate of exchange ruling on the relevant Valuation Day;
- (f) in the event that the above mentioned calculation methods are inappropriate or misleading, the Company may adopt any other appropriate valuation principles for the assets of the Company;

January 2023 26 / 1075

ROBECO

(g) Sub-funds invested in markets which are closed for business at the time the Sub-fund is valued are normally valued using the prices at the previous close of business. Market volatility may result in the latest available prices not accurately reflecting the fair value of the Sub-fund's investments. This situation could be exploited by Investors who are aware of the direction of market movement, and who might deal to exploit the difference between the next published Net Asset Value and the fair value of the Sub-fund's investments. By these Investors paying less than the fair value for Shares on issue, or receiving more than the fair value on redemption, other Shareholders may suffer a dilution in the value of their investment.

To prevent this, the Company may, during periods of market volatility or in case of (relative) very large net cash flows, adjust the Net Asset Value per Share prior to publication to reflect more accurately the fair value of the Sub-fund's investments.

Dilution adjustments / Swing pricing

Shares will be issued and redeemed on the basis of a single price (the "Price" for the purpose of this paragraph). The Net Asset Value per Share may be adjusted on any Valuation Day in the manner set out below depending on whether or not a Sub-fund is in a net subscription position or in a net redemption position on such Valuation Day to arrive at the Price. Where there is no dealing on a Sub-fund or Share Class of a Sub-fund on any Valuation Day, the Price will be the unadjusted Net Asset Value per Share.

The basis on which the assets of each Sub-fund are valued for the purposes of calculating the Net Asset Value per Share is set out above. However, the actual cost of purchasing or selling assets and investments for a Sub-fund may deviate from the latest available price or net asset value used, as appropriate, in calculating the Net Asset Value per Share due to e.g. fiscal charges, foreign exchange costs, market impact, broker commissions, custody transaction charges and spreads from buying and selling prices of the underlying investments ("Spreads"). These costs (the "Cash Flow Costs") have an adverse effect on the value of a Sub-fund and are known as "dilution".

To mitigate the effects of dilution, the Company may, at its discretion, make a dilution adjustment to the Net Asset Value per Share.

For any given Valuation Day, the swing factor adjustment is limited to a maximum of 2% of what the Net Asset Value would otherwise be. In exceptional circumstances, the Board of Directors may, in the best interest of Shareholders, decide to temporarily increase the swing factor above the maximum stated level. Such exceptional circumstances can be triggered by (but not limited to) high market volatility, disruption of markets or slowdown of the economy caused by terrorist attack or war (or other hostilities), serious pandemic or a natural disaster (such as a hurricane or a super typhoon).

In this case, Shareholders will be notified on the website www.robeco.com/riam/ of any such increase of the maximum swing factor.

The Company will retain the discretion in relation to the circumstances under which to make such a dilution adjustment. The Company will apply dilution adjustments when it is in the opinion that the interests of Shareholders require so.

The requirement to make a dilution adjustment will depend upon the volume of subscriptions or redemptions of Shares in the relevant Sub-fund. The Company may at its discretion make a dilution adjustment if, in their opinion, the existing Shareholders (in case of subscriptions) or remaining Shareholders (in case of redemptions) might otherwise be adversely affected.

These adjustments are normally applied on any Valuation Day when the total volume of trading in a Sub-fund's Shares (including both subscriptions and redemptions) exceeds a certain threshold.

The dilution adjustment will involve adding to, when the Sub-fund is in a net subscription position, and deducting from, when the Sub-fund is in a net redemption position, the Net Asset Value per Share such figure as the Company considers representing an appropriate figure to meet the Cash Flow Costs. The resultant amount will be the Price rounded to such number of decimal places as the Company deems appropriate. The dilution adjustments may vary depending on the order type (net subscription or net redemption), on the underlying asset classes for any Sub-fund or on the market conditions. The dilution adjustments as well as the dealing levels from which they become applicable may be amended from time to time depending on market conditions or any other situation where the Company is of the opinion that the interests of the Shareholders require such amendment(s).

Additional details on the anti-dilution/swing pricing adjustments and actual swing factors can be found on www.robeco.com/riam/

For the avoidance of doubt, Shareholders placed in the same situation will be treated in an identical manner.

January 2023 27 / 1075



Where a dilution adjustment is made, it will increase the Price where the Sub-fund is in a net subscription position and decrease the Price where the Sub-fund is in a net redemption position. The Price of each Class in the Sub-fund will be calculated separately but any dilution adjustment will in percentage terms affect the Price of each Class in an identical manner. The dilution adjustment is made on the capital activity at the level of the Sub-fund and does not address the specific circumstances of each individual investor transaction.

2.8 Temporary Suspension of the determination of the Net Asset Value

The determination of the Net Asset Value and hence the issues, switches and redemptions of Share Classes for one and all Subfunds, may be limited or suspended in the interest of the Company and its Shareholders if at any time the Company believes that exceptional circumstances constitute forcible reasons for doing so, for instance:

- (a) if any exchange or Regulated Market on which a substantial portion of any Sub-fund's investments is quoted or dealt in, is closed other than for ordinary holidays, or if dealings on any such exchange or market are restricted or suspended;
- (b) if the disposal of investment by any Sub-fund cannot be effected normally or without seriously prejudicing the interests of the Shareholders or the Company;
- (c) during any breakdown in the communications normally employed in valuing any of the Company's assets or when for any reason the price or value of any of the Company's assets cannot promptly and accurately be ascertained;
- (d) during any period when the Company is unable to repatriate funds for the purpose of making payments on redemption of Shares or during which any transfer of funds involved in the realization or acquisition of investments or payments due on redemption of Shares cannot in the opinion of the Company be effected at normal rates of exchange;
- (e) in case of a decision to liquidate the Company, a Sub-fund or a Class of Shares hereof on or after the day of publication of the related notice to Shareholders;
- (f) during any period when in the opinion of the Company there exist circumstances outside of the control of the Company where it would be impracticable or unfair towards the Shareholders to continue dealing in a Sub-fund or a Class of Shares of the Company;
- (g) during any period when the determination of the net asset value per share of investment funds representing a material part of the assets of the relevant Class of Shares is suspended;
- (h) in the case of a merger with another Sub-fund of the Company or of another UCITS (or a Sub-fund thereof), if the Company deems this to be justified for the protection of the Shareholders; and
- (i) in case of a feeder Sub-fund of the Company, if the net asset value calculation of the master Sub-fund or the Master UCITS is suspended.

Notice of the suspension and lifting of any such suspension will - if appropriate - be published in such newspapers of the countries where the Company's Shares are offered for sale, as decided by the Company.

Shareholders who have applied to purchase, redeem or switch Share Classes will be notified in writing of any such suspension and promptly informed when it has ceased. During such a period, Shareholders may withdraw, free of charge, their request to purchase, redeem or switch. Such suspension of any Sub-fund of Share Classes shall have no effect on the calculation of the Net Asset Value, the issue, redemption and switch of the Share Classes of any other Sub-fund.

2.9 Taxation

Investors should consult their professional advisors on the possible tax and other consequences prior to the investment in a Subfund of the Company.

A. Taxation of the Company

There are no Luxembourg income, withholding or capital gains taxes payable by the Company.

The Company is not subject to net wealth tax in Luxembourg.

No stamp duty, capital duty or other tax will be payable in Luxembourg upon the issue of the Shares of the Company.

January 2023 28 / 1075

The Company is, in principle, liable in Luxembourg to a subscription tax ("taxe d'abonnement") at the rate of 0.05% per annum (0.01% in case of Institutional Classes of Shares) of its net assets calculated and payable at the end of each quarter. The value of assets represented by units held in other UCIs benefit from an exemption from the taxe d'abonnement, provided such units have already been subject to this tax. Additionally as from 1 January 2021, a graduated rate reduction has been introduced for UCIs invested in sustainable economic activities as defined in Article 3 of Regulation (EU) 2020/852 of 18 June 2020 on the establishment of a framework to facilitate sustainable investment ("Qualifying Activities"). Subject to certain conditions and depending on the percentage of Qualifying Activities in the portfolio, a reduced rate of respectively 0.04%, 0.03%, 0.02% and 0.01% can be applied. The reduced rate applies only to the portion of the Sub-fund's net assets invested in Qualifying Activities as disclosed in accordance with Regulation (EU) 2020/852. The practical requirements for benefitting from the reduced rates are currently being clarified.

Income received by the Company on its investments may be subject to non-recoverable withholding taxes in the countries of origin.

The Company may further be subject to tax on the realised or unrealised capital appreciation of its assets in the countries of origin. The Company may benefit from double tax treaties entered into by Luxembourg, which may provide for exemption from withholding tax or reduction of withholding tax rate. In addition the Company may be subject to transfer taxes on the sale and/or purchase of securities and may also be subject to subscription taxes in countries were shares of the Company are distributed.

Distributions made by the Company are not subject to withholding tax in Luxembourg.

This information is based on the current Luxembourg law, regulations and practice and is subject to changes therein.

As the Company is only eligible to benefit from a limited number of Luxembourg tax treaties, dividends and interest received by the Company as a result of its investments may be subject to withholding taxes in the countries of their origin which are generally irrecoverable as the Company itself is exempt from income tax. Recent European Union case law may, however, reduce the amount of such irrecoverable tax.

B. Taxation of the Shareholders

Luxembourg resident individuals

Capital gains realised on the sale of the Shares by Luxembourg resident individuals Investors who hold the Shares in their personal portfolios (and not as business assets) are generally not subject to Luxembourg income tax except if:

- (i) the Shares are sold within 6 months from their subscription or purchase; or
- (ii) if the Shares held in the private portfolio constitute a substantial shareholding. A shareholding is considered as substantial when the seller holds or has held, alone or with his/her spouse and underage children, either directly or indirectly at any time during the five years preceding the date of the disposal, more than 10% of the share capital of the company.

Distributions made by the Company will be subject to Luxembourg income tax. Luxembourg personal income tax is levied following a progressive income tax scale, and increased by the solidarity surcharge (*contribution au fonds pour l'emploi*).

Luxembourg resident corporate

Luxembourg resident corporate Investors will be subject to corporate taxation at the rate of 24.94% (in 2020) for entities having the registered office in Luxembourg-City) on capital gains realised upon disposal of Shares and on the distributions received from the Company.

Luxembourg corporate resident Investors who benefit from a special tax regime, such as, for example, (i) an UCI subject to the Law, (ii) specialised investment funds subject to the amended law of 13 February 2007 on specialised investment funds, (iii) reserved alternative investment funds subject to the amended law of 23 July 2016 on reserved alternative investment funds (to the extent that they have not opted to be subject to general corporation taxes) or (iv) family wealth management companies subject to the amended law of 11 May 2007 related to family wealth management companies, are exempt from income tax in Luxembourg, but instead subject to an annual subscription tax (*taxe d'abonnement*) and thus income derived from the Shares, as well as gains realised thereon, are not subject to Luxembourg income taxes.

The Shares shall be part of the taxable net wealth of the Luxembourg resident corporate Investors except if the holder of the Shares is (i) an UCI subject to the Law, (ii) a vehicle governed by the amended law of 22 March 2004 on securitisation, (iii) an investment company governed by the amended law of 15 June 2004 on the investment company in risk capital, (iv)

January 2023 29 / 1075

a specialised investment fund subject to the amended law of 13 February 2007 on specialised investment funds, (v) a reserved alternative investment fund subject to the amended law of 23 July 2016 on reserved alternative investment funds or (vi) a family wealth management company subject to the amended law of 11 May 2007 related to family wealth management companies. The taxable net wealth is subject to tax on a yearly basis at the rate of 0.5%. A reduced tax rate of 0.05% is due for the portion of the net wealth exceeding EUR 500 million.

Non-Luxembourg residents

Non-resident individuals or collective entities who do not have a permanent establishment in Luxembourg to which the Shares are attributable are not subject to Luxembourg taxation on capital gains realised upon disposal of the Shares nor on the distribution received from the Company and the Shares will not be subject to net wealth tax.

Tax Information for German Investors

Generally, each Sub-fund should qualify as an investment fund pursuant to sec. 1(2) and (4) of the German Investment Tax Act as applicable from 1 January 2018 ("GInvTA"), and not as a special investment fund pursuant to sec. 26 GInvTA. German Investors are thus taxable with the following income from the Sub-funds (so-called "Investment Income"):

- distributions, including dividends and repayments of contributed capital from the Sub-funds,
- the so-called "lump-sum taxation amount", and
- capital gains from the disposal (i.e. redemption or sale) of shares in the Sub-funds.

The lump-sum taxation amount is attributed to German Investors as deemed taxable income on an annual basis on 2 January of each calendar year with respect to the preceding calendar year. The lump-sum taxation amount is calculated as follows: redemption price (or alternatively stock exchange price or market price) per Sub-fund share at the beginning of the calendar year multiplied by 70% of the so-called "basic interest rate" (*Basiszins*) as published by the German Federal Ministry of Finance (for the lump-sum taxation amount with respect to the calendar year 2019 that is attributed on 2 January 2020: 0.52% p.a.). The lump sum taxation amount is reduced by the actual distributions of the respective calendar year. The lump-sum taxation amount is further capped by reference to the sum of (i) the actual increase of the redemption price (or stock exchange price or market price, as applicable) of the Sub-fund share during the calendar year plus (ii) the actual annual distributions.

The Investment Income is as a rule subject to:

- (i) German income tax at a flat tax rate of 25% (plus solidarity surcharge and church tax, if applicable) in the case of German Investors holding the Sub-fund's shares as private assets ("Private Investors"),
- (ii) German income tax at the personal progressive income tax rate (up to 45% plus solidarity surcharge and church tax, if applicable) and German trade tax at the respective local trade tax rate in the case of German Investors holding the Sub-fund shares as business assets ("Business Investors"), and
- (iii) German corporate income tax at a rate of 15% (plus solidarity surcharge) and trade tax at the respective local trade tax rate in the case of German Investors qualifying as corporate tax subjects ("Corporate Investors").

However, the Sub-funds mentioned in Appendix II in the section "Additional information for German tax purposes" intend to qualify as "Equity Funds" for German tax purposes. In case of a qualification as "Equity Fund", the following tax exemptions apply to German Investors of the respective Sub-funds:

- (i) Private Investors benefit from a 30% tax exemption on any Investment Income for German income tax purposes,
- (ii) business Investors benefit from a 60% tax exemption on any Investment Income for German income tax purposes and a 30% tax exemption on any Investment Income for German trade tax purposes, and
- (iii) corporate Investors benefit from a 80% tax exemption on any Investment Income for German corporate income tax purposes and a 40% tax exemption on any Investment Income for German trade tax purposes.

The partial tax exemptions under (ii) and (iii) with regard to Business Investors and Corporate Investors do not apply (i) to life and health insurance companies if the Sub-fund shares are attributable to their capital investments (*Kapitalanlagen*), (ii) to credit or financial services institutions if the Sub-fund shares are attributable to their trading assets (*Handelsbestand*) and (iii) to finance companies owned directly or indirectly to more than 50% by credit or financial services institutions if the

January 2023 30 / 1075



Sub-fund shares are at the time of the acquisition attributable to the short-term assets (*Umlaufvermögen*). In these cases, the partial tax exemption for Private Investors (i.e. 30%) applies.

Please note that this information is not exhaustive. No comment is made on the specific matters that must be taken into account in individual cases, and no specific statements can be made on the taxation of individual investors of the Sub-funds. Given the complexity of German tax law and especially the GlnvTA, (potential) investors of the Sub-funds are strongly advised to consult their own tax advisors.

Automatic Exchange of Information

The Organisation for Economic Co-operation and Development ("OECD") has developed a common reporting standard ("CRS") to achieve a comprehensive and multilateral automatic exchange of information ("AEOI") on a global basis. On 9 December 2014, Council Directive 2014/107/EU amending Directive 2011/16/EU as regards mandatory automatic exchange of information in the field of taxation (the "Euro-CRS Directive") was adopted in order to implement the CRS among the Member States.

The Euro-CRS Directive was implemented into Luxembourg law by the law of 18 December 2015 on the automatic exchange of financial account information in the field of taxation ("CRS Law"). The CRS Law requires Luxembourg financial institutions to identify financial assets holders and establish if they are fiscally resident in countries with which Luxembourg has a tax information sharing agreement. Luxembourg financial institutions will then report financial account information of the financial account holder (including certain entities and their controlling persons) to the Luxembourg tax authorities, which will thereafter automatically transfer this information to the competent foreign tax authorities on a yearly basis.

Accordingly, the Company may require the Investors to provide information in relation to the identity and fiscal residence of financial account holders (including certain entities and their controlling persons) in order to ascertain their CRS status and report information regarding a shareholder and his/her/its account to the Luxembourg tax authorities (*Administration des Contributions Directes*), if such account is deemed a CRS reportable account under the CRS Law. Please note that (i) the Company is responsible for the treatment of the personal data provided for in the CRS Law; (ii) the personal data will only be used for the purposes of the CRS Law; (iii) the personal data may be communicated to the Luxembourg tax authorities (*Administration des Contributions Directes*); (iv) responding to CRS-related questions is mandatory and accordingly the potential consequences in case of no response whereby the Company is required to report information to the Luxembourg tax authorities (*Administration des Contributions Directes*) based on the indications of tax residency in another CRS country; and (v) the Investor has a right of access to and rectification of the data communicated to the Luxembourg tax authorities (*Administration des Contributions Directes*).

Under the CRS Law, the exchange of information will be applied by 30 September of each year for information related to the preceding calendar year. Under the Euro-CRS Directive, the AEOI must be applied by 30 September of each year to the local tax authorities of the Member States for the data relating to the preceding calendar year.

In addition, Luxembourg signed the OECD's multilateral competent authority agreement ("Multilateral Agreement") to automatically exchange information under the CRS. The Multilateral Agreement aims to implement the CRS among non-Member States; it requires agreements on a country-by-country basis.

The Company reserves the right to refuse any application for Shares if the information provided or not provided does not satisfy the requirements under the CRS Law.

By investing (or continuing to invest) in the Company, Investors shall be deemed to acknowledge that:

- (i) the Company (or its agent) may be required to disclose to the Luxembourg tax authorities (*Administration des Contributions Directes*) certain confidential information in relation to the Investor, including, but not limited to, the Investor's name, address, tax identification number (if any), social security number (if any) and certain information relating to the Investor's investment;
- (ii) the Luxembourg tax authorities (*Administration des Contributions Directes*) may be required to automatically exchange information as outlined above with the competent tax authorities of other states in or outside the EU that also have implemented CRS;
- (iii) the Company (or its agent) was and in the future may be required to disclose to Luxembourg tax authorities (Administration des Contributions Directes), to the extent permitted by applicable laws certain confidential information when registering with such authorities and if such authorities contact the Company (or its agent) with further enquiries;

January 2023 31 / 1075

- (iv) the Company may require the Investor to provide additional information and/or documentation which the Company may be required to disclose to the Luxembourg tax authorities (Administration des Contributions Directes);
- (v) in the event an Investor does not provide the requested information and/or documentation, whether or not that actually leads to compliance failures by the Company, or a risk of the Company or its Investors being subject to withholding tax under the relevant legislative or inter-governmental regime, the Company reserves the right to take any action and/or pursue all remedies at its disposal including, without limitation, compulsory redemption or withdrawal of the Investor concerned, to the extent permitted by applicable laws, regulations and the Articles of Incorporation and the Company shall observe relevant legal requirements and shall act in good faith and on reasonable grounds; and
- (vi) no Investor affected by any such action or remedy shall have any claim against the Company (or its agent) for any form of damages or liability as a result of actions taken or remedies pursued by or on behalf of the Company in order to comply with any of the CRS or any of the relevant underlying legislation.

Investors should consult their professional advisors on the possible tax and other consequences with respect to the implementation of the CRS.

C. Foreign Account Tax Compliance Act ("FATCA")

The Hiring Incentives to Restore Employment Act (the "Hire Act") was signed into US law in March 2010. It includes provisions generally known as FATCA. The intention of FATCA is that details of Investors subject to US income tax holding assets outside the US will be reported by financial institutions outside the US ("FFIs") to the U.S. Internal Revenue Services (the "IRS") on an annual basis, as a safeguard against US tax evasion. A 30% withholding tax is imposed on certain US source income of any FFIs that fail to comply with this requirement. This regime became effective in phases starting as from 1 July 2014.

In order to enable Luxembourg Financial Institutions to comply, on 28 March 2014 Luxembourg concluded a Model 1 Intergovernmental Agreement ("IGA") with the U.S. and a memorandum of understanding in respect thereof, to improve international tax compliance and provide for the implementation of FATCA based on domestic reporting and reciprocal automatic exchange pursuant to the convention between the Luxembourg and the U.S. for the Avoidance of Double Taxation and the Prevention of Fiscal Evasion with respect to Taxes on Income and Capital as amended by the Protocol of 20 May 2009. This IGA was approved by, and therefore transposed into, the Luxembourg law of 24 July 2014 relating to FATCA.

As a result of this IGA, Luxembourg has issued Luxembourg regulation to implement the terms and conditions set forth under the IGA. Under these Luxembourg regulations Reporting Luxembourg Financial Institutions need to comply with certain registration requirements, need to register with the IRS, need to identify U.S. reportable accounts and accounts held by Nonparticipating Financial Institutions and report certain information regarding these accounts to the Luxembourg competent authorities. The Luxembourg competent tax authorities will automatically exchange this information to the IRS.

Under the Luxembourg law of 24 July 2015 relating to FATCA (the "FATCA Law") and the Luxembourg IGA, the Company is required to collect information aiming to identify its direct and indirect shareholders that are Specified US Persons for FATCA purposes ("FATCA reportable accounts"). Any such information on FATCA reportable accounts provided to the Company will be shared with the Luxembourg tax authorities which will exchange that information on an automatic basis with the Government of the United States of America pursuant to Article 28 of the convention between the Government of the United States of America and the Government of the Grand Duchy of Luxembourg for the Avoidance of Double Taxation and the Prevention of Fiscal Evasion with respect to Taxes in Income and Capital, entered into in Luxembourg on 3 April 1996. The Company is required to comply with the provisions of the FATCA Law and the Luxembourg IGA to be compliant with FATCA and will thus not be subject to the 30% withholding tax with respect to its share of any such payments attributable to actual and deemed U.S. investments of the Company. The Company will continually assess the extent of the requirements that FATCA and notably the FATCA Law place upon it.

The Company is a Reporting Luxembourg Financial Institution and is registered as such before 5 May 2014. Subsequently, in order to comply, the Company will require shareholders to provide mandatory documentary evidence of their tax residence or their compliance with FATCA as a financial institution.

Shareholders, and intermediaries acting for prospective shareholders, should therefore take particular note that the Company will be required to report to the Luxembourg competent tax authorities certain information of Investors who

January 2023 32 / 1075

become Specified US Persons or Investors who are non-U.S. entities with one or more Controlling Persons that are a Specified US Person or payments to entities that are Nonparticipating Financial Institutions within the meaning of the IGA.

By investing (or continuing to invest) in the Fund, Investors shall be deemed to acknowledge that:

- (i) the Company (or its agent) may be required to disclose to the Luxembourg competent tax authorities certain confidential Information in relation to the Investor, including, but not limited to, the Investor's name, address, tax identification number (if any), social security number (if any) and certain information relating to the Investor's investment;
- (ii) the Luxembourg competent tax authorities may be required to automatically exchange information as outlined above with the IRS;
- (iii) the Company (or its agent) was and in the future may be required to disclose to the IRS to the extent permitted by applicable laws or to the Luxembourg competent tax authorities certain confidential information when registering with such authorities and if such authorities contact the Company (or its agent) with further enquiries;
- (iv) the Company may require the Investor to provide additional information and/or documentation which the Company may be required to disclose to the Luxembourg competent tax authorities;
- (v) in the event an Investor does not provide the requested information and/or documentation, whether or not that actually leads to compliance failures by the Company, or a risk of the Company or its Investors being subject to withholding tax under the relevant legislative or inter-governmental regime, the Company reserves the right to take any action and/or pursue all remedies at its disposal including, without limitation, compulsory redemption or withdrawal of the Investor concerned, to the extent permitted by applicable laws, regulations and the Articles of Incorporation and the Company shall observe relevant legal requirements and shall act in good faith and on reasonable grounds; and
- (vi) no Investor affected by any such action or remedy shall have any claim against the Company (or its agent) for any form of damages or liability as a result of actions taken or remedies pursued by or on behalf of the Company in order to comply with any of the IGA or any of the relevant underlying legislation.

In cases where Investors invest in the Company through an intermediary, Investors are reminded to check whether such intermediary is FATCA compliant. In case of doubt, please consult a tax adviser, stockbroker, bank manager, solicitor, accountant or other financial adviser regarding the possible implications of FATCA on an investment in the Company and/or any Sub-fund(s).

2.10 Tax Reporting

Several jurisdictions including Austria, Belgium, Denmark, Germany, Italy, Switzerland and the United Kingdom have adopted specific investment fund tax reporting regimes. The overall aim of these regimes is to ensure an appropriate taxation for the end investor for income tax purposes. The provisions differ per jurisdiction. Below an overview of the tax reporting regimes that may apply to one or more of the Sub-funds or specific Share Classes.

Austria

The Austrian fund reporting requirements distinguish between "reporting funds" ("Meldefonds") and "non-reporting funds". Austrian investors of non-reporting funds are subject to lump sum taxation, whereas investors of reporting funds are just subject to taxation on their actual tax base. Registration of share classes with Oesterreichische Kontrollbank ("OeKB") is necessary to obtain the Austrian Meldefonds status.

The Austrian tax representative calculates the tax figures on the deemed distributed income ("DDI") for the Company's Austrian reporting funds and reports these figures to OeKB. The DDI reporting has to be carried out on an annual basis (within seven months after the financial year-end of the fund). The OeKB publishes the Austrian tax figures and forwards the tax figures to the Austrian depository banks who are responsible for charging the taxes to the Austrian investors.

The tax data as well as the list of reporting funds can be found on https://my.oekb.at/kapitalmarkt-services/kms-output/fonds-info/sd/af/f.

Belgium

According to Article 19bis of the Belgian Income Tax Code, a 30% withholding tax is applicable to the component derived from interest income and net capital gains/losses on debt instruments (the Belgium Taxable Income per Share or "BTIS") embedded in

January 2023 33 / 1075

the capital gain realized by a Belgian individual investor upon sale, redemption of shares or upon the liquidation of undertakings for collective investment (irrespective of where such funds have been established and whether such funds are transparent or not for Belgian tax purposes) that indirectly/directly invest a certain portion of their assets in qualifying debt claims (the "Reynders Tax").

In order to determine whether the Sub-funds are in scope of the Reynders Tax, an annual asset test determines the percentage of the Sub-fund's assets invested in qualifying debt instruments (the "Asset Test"). For new subscriptions as from 1 January 2018, Subfunds with more than 10% invested in qualifying debts are considered as in scope. The result of such Asset Test can be viewed and are published on the website of Telekurs via www.six-financial-information.com. The current list of the Sub-funds in scope for the Reynders Tax can be found on the Belgian Robeco website via docu-reynders-tax.pdf (robeco.com).

In scope Sub-funds of the Company calculate the BTIS, in which case the basis for the 30% withholding tax will be the positive delta between the BTIS at subscription date and the BTIS at redemption date. The BTIS calculates the taxable amount of income on a daily basis. The BTIS values can be found on www.six-financial-information.com.

Denmark

As from 1 January 2020, the "equity based investment companies regime" came into force which makes it possible for investment fund managers to elect such tax status for their foreign investments funds. The purpose of the regime is to make it more attractive for Danish individuals to invest in foreign equity-based investment funds.

In order to elect the tax status as an equity-based investment company at least 50% of the assets in the Sub-fund must consist of shares covered by the Danish Act on Capital Gains Taxation (in Danish: "Aktieavancebeskatningsloven"). The remainder of the assets must be invested in securities.

For Sub-funds with the status as equity-based investment company, the income received will be taxed in the equity income instead of capital income for Danish individual investors. Accordingly, capital gains, losses and distributions, if any, are taxed in the equity income as if the investments were made directly in the underlying shares. Capital gains and losses are taxed according to a mark-to-market principle, i.e. the investors are taxed annually on both realised and unrealised gains and losses accrued in the relevant year.

For Sub-funds for which the equity-based investment company regime has not been elected, Danish individual investors will be taxed in the same way, except from the fact that capital gains, losses and distributions, if any, are taxed in the capital income.

Taxation as equity income is in general more favourable than taxation as capital income.

Several Sub-funds, including all their Share Classes, have elected the tax status as equity-based investment company for Danish tax purposes as per 1 January 2021.

The list of all equity-based investment companies are annually published on www.skat.dk (https://skat.dk/skat.aspx?oid=2244641).

Germany

As mentioned in Section 2.9 of the Prospectus ("Tax Information for German Investors"), German investors in the Sub-funds are taxed on distributions from the Sub-funds, on the annual lump sum taxation amount and on capital gains upon disposal of the shares in the Sub-funds.

Depending on the Sub-funds' tax qualification as Equity Funds and the respective disclosure in the investment policy of this Prospectus (see insofar Appendix II – Investment Restrictions under "Additional investment restrictions for German tax purposes"), the German Investors may benefit under certain conditions from partial tax exemptions. As mentioned in Appendix II – Investment Restrictions, the partial tax exemptions depend on the proportionate investments of the Sub-funds in "Equity Participations" (i.e. certain qualifying equity investments). This "equity ratio" of the Sub-funds has to be calculated on a daily basis. Further, the Sub-funds (on Share Class level) have to register with WM Datenservice as opaque investment funds indicating also their status as Equity Funds.

WM Datenservice is a financial service firm in Germany which provides German banks with the relevant tax figures to properly withhold the tax. We refer to the website of WM Datenservice (https://www.wmdaten.de/index.php?mid=2) for the list of Company's registered Sub-funds (and Share Classes) and daily equity ratio publication. Distribution details are also reported on WM Datenservice before the pay-date of the distribution, as well as the annual tax exempt reporting for tax exempt investors to reclaim German withholding tax.

January 2023 34 / 1075



Italy

Italian Tax Reporting (IRRP)

Italian unitholders are subject to a withholding tax ("WHT") on (i) proceeds distributed by a fund and on (ii) any capital gains arising from the redemption, switch or transfer of units. The WHT applies at a dual rate: a 12.5% rate applies to the portion of the Subfund's income earned from government bonds issued by Italy and other eligible government or quasi-government bond which are commonly referred to as "White List" securities (i.e. securities equivalent to Italian government bonds, government bonds of foreign countries, bonds from supra-national bodies). The 26% applies to the balance.

Italian paying agents are required to obtain the percentage of "White List" securities within a fund to facilitate the accurate calculation of withholding tax on redemptions and distributions between 12.5% and 26%. This percentage is required by the paying agent in a particular report format to include details such as Sub-funds and share classes.

All Sub-funds are in scope of the IRRP. The qualifying bond rate in the portfolios of the Sub-funds is calculated and published twice a year on Robeco Institutional Asset Management (RIAM) under "Announcements".

Inheritance Tax Reporting

Inheritance tax applies to transfers of property and rights (worldwide) upon the Italian resident's death. As for direct investments, "indirect" investments in bonds and other eligible securities issued by EU and EEA Member States are excluded from the inheritance estate and, therefore, not subject to inheritance tax.

A percentage of qualifying bonds in the fund portfolio is to be calculated at the date of the death and is therefore calculated on a daily basis.

Switzerland

Foreign collective investment funds distributed to Swiss private investors are required to report the net taxable income on an annual basis for the investors to benefit from an advantageous tax regime in Switzerland. Otherwise, private investors will not be able to distinguish the tax-exempt portion (e.g. capital gains) from the taxable portion (i.e. interest and dividends, distributed or accumulated).

All Sub-funds and Share Classes which are registered in Switzerland are in scope for the annual Swiss tax calculations. Reporting of the taxable income of the Sub-funds is published on the Kursliste of the Swiss Federal Tax Administration and can be found on: https://www.estv.admin.ch/estv/en/home/direkte-bundessteuer/direkte-bundessteuer/dienstleistungen/kurslisten.html.

United Kingdom

A foreign fund that has UK reporting fund status is treated as if it were a UK fund for investor taxation purposes. Sub-funds with UK reporting fund status have to meet certain annual conditions by reporting their 'income' returns to UK investors and HM Revenue & Customs ("HMRC"). Investors suffer tax on the income returns of the Sub-fund annually (whether distributed or not) but benefit from capital gains treatment on any gains realised on exit from the Sub-fund up to 20% taxation. This is only the case as long as UK reporting fund status is held by the Sub-fund throughout the time the investor holds the investment in the Sub-fund. The applicable rate in force at the date of issue of this Prospectus is 20%. The first £12,300 of capital gains are exempt under the UK's annual exemption provisions and this exemption amount is fixed until the 2025/26 tax year.

Any gains realised by an investor when exiting a non-reporting foreign fund are treated as 'income' and are taxable at income tax rates up to 45% (as at the date of issue). An upfront application to HMRC to enter the regime as well as distribution and financial year-end reporting is mandatory.

The Company has applied for the UK Reporting Status with HMRC for various Sub-funds and Share Classes. A UK investor may refer to the published list on the HMRC website (https://www.gov.uk/government/publications/offshore-funds-list-of-reporting-funds) to determine which Sub-funds and Share Classes have reporting fund status.

Fund income tax calculation is reported and published on an annual basis within 6 months after the end of the financial year. This is published on Robeco UK's website Reportable Income Calculation (robeco.com) and via KPMGreportingfunds.co.uk.

January 2023 35 / 1075

SECTION 3 – GENERAL INFORMATION

3.1 Fees and Expenses

Charges taken before investing

These are deducted from a Shareholder's investment amount.

a. Entry charges

Entry charges include the aggregate of the following charges:

- Sales agents may decide to apply an entry charge. This is deducted by the Registrar from the Shareholder's investment before Shares are purchased. The maximum entry charge which may be applied by sales agents is 5% for equity Sub-funds, 3% for bond Sub-funds and 4% for other Sub-funds, except for Shares that are only available to Institutional Investors for which the maximum entry charge will be 0.50%. Entry charges may not be applied to Privileged Classes of Shares and Class 'M2', 'M2H', 'M3', 'M3H', 'Z', 'ZH', 'Z2H', 'ZEH', 'ZB' or 'ZBH' Shares. The percentages represent a percentage of the total subscription amount. Shareholders may consult their sales agent for more details on the current entry charge.
- The Company itself does currently not apply any entry charges. For all Sub-funds, the Company can however decide, in the best interest of current Shareholders, that an additional charge of up to 3% of the subscription amount may be levied for any particular (or all) Class(es) of Share(s) of these Sub-funds for any particular period of time. Any such charge will be for the direct benefit of these Sub-funds and thereby indirectly for the benefit of its current Shareholders. Investors should refer to the current KIID and to www.robeco.com for up-to-date information on whether the Company actually levies such additional charge.

b. Additional third party charges

Shareholders should note that, for all Share Classes, including Privileged and Institutional Share Classes, additional charges for any individual order, as well as for additional services may be charged to the Investor by the sales agents, banks, stockbrokers, distributors or account systems. The Company cannot control and therefore cannot limit in any way direct payments from Shareholders to sales agents, banks, stockbrokers, distributors or account systems. Investors should therefore check with their relevant correspondent the level of such additional charges.

2. Charges taken after investing

These are deducted from a Shareholder's switch amount or redemption proceeds.

a. Switch charge

The Company itself does not apply any switch charge.

However, a maximum switch charge of 1% of the total conversion amount deducted by the Registrar for the benefit of the sales agents may be charged. Investors should therefore check with their relevant correspondent the level of such additional charges.

b. Exit charge

The Company itself does not apply any exit charge.

c. Additional third party charges

Shareholders should note that, for all Share Classes, including Privileged and Institutional Share Classes, additional charges for any individual order, as well as for additional services may be charged to the Shareholder by the sales agents, banks, stockbrokers, distributors or account systems. The Company cannot control and therefore cannot limit in any way direct payments from Shareholders to sales agents, banks, stockbrokers, distributors or account systems. Shareholders should therefore check with their relevant correspondent the level of such additional charges.

January 2023 36 / 1075



3. Fees and expenses taken from the Share Class over a year

These fees and expenses are deducted from the NAV of the Share Class and are the same for Shareholders of a given share-class. These are paid to the Management Company with the exception of the Fund Expenses described below or otherwise stated. The amount paid varies depending on the value of the NAV and does not include portfolio transaction costs. Fees and expenses borne by the Share Classes may be subject to VAT and other applicable taxes.

a. Fund Expenses

The Company, its different Sub-funds and Classes pay directly the expenses described below. They include but are not limited to:

- a) the normal commissions on transactions and banking, brokerage relating to the assets of the Company (including interest, taxes, governmental duties, charges and levies) or expenses incurred in respect thereof, such as costs related to debt restructuring such as legal advice. These expenses may also be related to the hedging of the share-classes and any other transaction-related cost;
- b) the "taxe d'abonnement" as described in chapter "Taxation" and taxes in relation to the investments (such as withholding taxes) and transactions (such as stamp duties).

b. Management fee

The different Sub-funds and Classes will incur an annual management fee which reflects all expenses related to the management of the Company which is payable to the Management Company. The Management Company will be responsible for the fees of the Portfolio Managers.

The current rate of the management fee payable in respect of each Sub-fund and Class is set out in Appendix I.

When a Sub-fund invests in any UCITS or other UCI managed by an affiliate of RIAM, double-charging of management fees will either be avoided or rebated. When a Sub-fund invests in a UCITS or other UCI not affiliated with RIAM, the fee shown in Appendix I may be charged regardless of any fees reflected in the price of the shares or units of the underlying UCITS or other UCI.

The Management Company may pay rebates directly to Investors upon request. Rebates serve to reduce the fees or costs attributable to the Investors concerned. Such discounts in the form of rebates are permissible provided that they:

- are paid from fees of the Management Company and thus do not place an additional burden on the assets of the Company; and
- are granted on the basis of objective criteria set by the Management Company (such as the size, nature, timing or commitment of their investment).

The Management Company may make use of intermediary or proprietary platforms for the distribution of the Company. Intermediary or proprietary platforms do not distribute the Shares of the Company themselves, but connect the Management Company with distributors. Also, these intermediary or proprietary platforms receive and transmit orders on behalf of such distributors and calculate distribution fees payable to such distributors. The Management Company may pay a fee to such intermediary or proprietary platforms for these services. These fees are borne by the Management Company and do not place an additional burden on the assets of the Company.

c. <u>Service fee</u>

Furthermore, the Company or the different Sub-funds or Classes will incur a fixed annual service fee payable to the Management Company for various services it provides to the Fund. This service fee does not include the management fee and the Fund expenses described under a. and b. above. It aims at reflecting all remaining expenses such as the fees of the Domiciliary and Listing Agent, the Administration Agent, the Registrar, auditors, legal and tax advisers, Directors' fees and reasonable out-of-pocket expenses (for those Directors who are not employees of the Management Company or one of its affiliates), the costs of preparing, printing and distributing all prospectuses, memoranda, reports and other necessary documents concerning the Company, any fees and expenses involved in the registration of the Company with any governmental agency and stock exchange, the costs of publishing prices and the operational expenses, and the cost of holding Shareholders meetings. The

January 2023 37 / 1075



costs of establishing future Sub-funds, proxy voting costs, Depositary and custodian fees are included in the service fee.

The Management Company will bear the excess of any such expenses above the rate specified for each Class of Shares in the Appendix of the relevant Sub-fund. Conversely, the Management Company will be entitled to retain any amount by which the rate of these fees to be borne by the Classes of Shares, as set out in the Appendix, exceeds the actual expenses incurred by the relevant Class of the relevant Sub-fund.

The annual service fee will be payable at a maximum rate of 0.26% per annum of the monthly average Net Asset Values (based on closing prices) of the relevant Share Class of a Sub-fund for the portion of assets under management up to EUR 1 billion. The relevant service fee applicable per Share Class of a Sub-fund is specified in Appendix I. If the assets of a Share Class of a Sub-fund exceed EUR 1 billion, a 0.02% discount on the service fee of the relevant Share Class of the Sub-fund applies to the assets above this limit and a further 0.02% discount applies to assets over EUR 5 billion. However, the annual service rate cannot be less than 0.01% for a specific Share Class. Where a Class refers to payment of 0.00% annual service fee, the costs covered by the annual service fee incurred by the relevant Class are borne by Robeco.

Any increase in the current rates of the service fee up to the aforementioned maximum rate will only be implemented upon giving not less than one month's notice to the affected Shareholders.

d. Performance fee

In addition, for certain Classes of Shares of certain Sub-funds, the Management Company is entitled to a performance fee (the "Performance Fee"), payable annually after the end of the Financial Year.

The Performance Fee is charged to the applicable Class of Shares of the Sub-fund and cannot be reimbursed.

For the Performance Fee calculation, a methodology (as described in Appendix V) is in place. The methodology uses the Net Asset Value (NAV) to calculate the performance of the relevant Class of Shares. In Appendix I is listed which Class of Shares are subject to a Performance Fee. Furthermore in Appendix I are listed the relevant index (hereafter "Index") or index and the defined percentage (hereafter the "Hurdle rate") for the Performance Fee calculation and the relevant Performance Fee portion (hereafter "Portion"). If a Class of Shares is denominated in another currency or applies special hedging techniques the Index will be adjusted accordingly.

Note that an outperformance of the relevant Class of Shares of the Sub-fund does not imply a positive return of the relevant Class of Shares of the Sub-fund, a Performance Fee is also due when the relevant Class of Shares of the Sub-fund has a negative return but outperforms the relevant Index or Hurdle Rate as indicated in Appendix I.

The Performance Fee is calculated on each Valuation Day but is accrued within the Net Asset Value per Share one day in arrears (that is, on the Valuation Day after the relevant Valuation Day). Consequently, during periods of market volatility, unusual fluctuations may occur in the Net Asset Value per Share of each Share Class for which a Performance Fee is charged. These fluctuations may happen where the impact of a Performance Fee causes the Net Asset Value per Share to be reduced whilst the returns from underlying assets have increased. Conversely, the impact of a negative Performance Fee can cause the Net Asset Value per Share to be increased whilst the underlying assets have decreased.

A more detailed description of the calculation methodology is set out in Appendix V.

e. Brokers services

Brokers charge a transaction fee for the execution of an order. For a few Sub-funds, the Company may pay for an additional element in the transaction fee. That is a fee for investment research. This fee can be charged through full services or commission sharing arrangements. The Company will explain the use hereof in the audited statements.

In a commission-sharing agreement the cost of research is split from the execution costs. Subsequently, the fee for the investment research will become a credit of the Company at their broker account. The Company may transfer (a part of) this fee to another broker who also provides investment research, but is less efficient in the execution of an order or does not provide execution services. In this way, the broker who, in the opinion of the Company, provides the best investment research will be paid. By splitting the execution from the investment research it is accomplished that in both areas the best brokers can be selected.

January 2023 38 / 1075

In full service arrangements the execution charges and the investment research are provided by the same broker and payment takes place without a split.

In the audited statements, the use of these arrangements will be explained.

f. Other information

All expenses of a periodical nature are charged first to the investment income of the Company, then to the capital gains and finally to the assets of the Company.

The annual charges, both management fee and service fee, which are expressed as a percentage of the Net Asset Value, are mentioned in Appendix I "Information per Sub-fund". The charges are paid monthly on basis of the average Net Asset Value of the period and are reflected in the Share price. Expenses exceeding the relevant percentages and expenses not covered by these fees will be borne by the Management Company.

3.2 Late Trading or Market Timing

Late trading ("Late Trading") is to be understood as the acceptance of a subscription, switch or redemption order after the Cutoff time on the relevant Valuation Day and the execution of such order at the price based on the Net Asset Value applicable to such Valuation Day.

Market timing ("Market Timing") is to be understood as an arbitrage method through which an Investor systematically subscribes and redeems or converts Shares of the Company within a short time period, by taking advantage of time differences and/or imperfections or deficiencies in the method of determination of the Net Asset Value of the undertaking for collective investment.

In order to protect the Company and its Investors against Late Trading and Market Timing practices the following prevention measures are adopted:

- 1. No subscriptions, switches or redemptions after the Cut-off time in Luxembourg are accepted.
- 2. The Net Asset Value is calculated after the Cut-off time ("forward pricing").

Subscriptions, switches or redemptions received from a distributor after the Cut-off time in Luxembourg in respect of orders received prior to this Cut-off time in Luxembourg will be accepted if transmitted to the Registrar within a reasonable timeframe as agreed from time to time with the Management Company.

On an annual basis the Auditor of the Company reviews the compliance rules with respect to the Cut-off time. In order to protect the interests of the Company and its Investors, the Company will monitor transactions in and out of the Sub-funds on Market Timing activities. The Company does not permit practices related to Market Timing and the Company does reserve the right to reject subscription and switch orders from an Investor in this context.

3.3 Management Company

The Directors of the Company have appointed Robeco Institutional Asset Management B.V. ("RIAM") as the management company of the Company to be responsible on a day-to-day basis, under supervision of the Directors of the Company, for providing administration, marketing, portfolio management and investment advisory services in respect of all Sub-funds. The Management Company may, from time to time, carry out its portfolio management activities through one or more of its European branches, which will in such case not be fully in charge of the day-to-day management of the relevant Sub-fund.

The Management Company has delegated the administration, registrar and transfer functions to J.P. Morgan SE, Luxembourg Branch.

The Management Company was incorporated as a private company with limited liability under the laws of the Netherlands on 21 May 1974 under the name of Rotrusco B.V. authorised in the Netherlands by the *Autoriteit Financiele Markten* (the "AFM") as a manager of alternative investment funds and as a management company of UCITS according to the UCITS Directive. In addition, RIAM is authorized by the AFM to perform discretionary portfolio management, to provide investment advice and to receive and transmit orders in financial instruments. RIAM acts as the management company of the Company on a cross-border basis under the freedom to provide services of the Law and the UCITS Directive. The Management Company is an Affiliated Entity and also acts as a management company for Robeco (LU) Funds III, Robeco Global Total Return Bond Fund, Robeco All Strategies Funds and

January 2023 39 / 1075

Robeco QI Global Dynamic Duration.

The board of directors of the Management Company is composed of:

- K. van Baardwijk;
- M.C.W. den Hollander.

The executive committee of the Management Company consists of:

- K. van Baardwijk;
- M.C.W. den Hollander;
- V. Verberk:
- M.F. van der Kroft;
- I.R.M. Frielink;
- M. Prins.

The supervisory board of the Management Company consist of:

- S. Barendregt-Rooiers;
- S.H. Koyanagi;
- M.F. Slendebroek;
- M.A.A.C. Talbot;
- R.R.L. Vlaar.

The subscribed capital of the Management Company is EUR 40,950.00 at the date of this Prospectus.

The Management Company shall ensure compliance of the Company with the investment restrictions and oversee the implementation of the Company's strategies and investment policy.

The Management Company shall send reports to the Directors on a periodical basis and inform each board member without delay of any active breach by the Company of the investment restrictions.

The Management Company will receive periodic reports from the service providers.

Additional information on the Management Company such as but not limited to shareholder complaints handling procedures, conflicts of interest rules, voting rights policy of the Management Company etc., shall be available at the registered office of the Management Company and published on the website www.robeco.com/riam.

Remuneration policy

The Management Company has a remuneration policy in compliance with the applicable requirements set out in the Dutch Financial Supervision Act (*Wet op het financieel toezicht, Wft*). The objectives of the policy are amongst others to stimulate employees to act in the best interest of the Fund and its clients, to avoid conflicts of interest and avoid taking undesirable risks and to attract and retain good employees. The remuneration policy is consistent with and promotes a sound and effective risk management and does not encourage risk taking which is inconsistent with the risk profile of the Company or with its Articles of Incorporation.

The remuneration policy appropriately balances fixed and variable components of total remuneration. Each individual employee's fixed salary is determined on the basis of function and experience according to Robeco's salary ranges and in reference to the Benchmarks of the portfolio management industry in the relevant region. The fixed salary is deemed adequate remuneration for the employee to properly execute his or her responsibilities, regardless of whether or not variable remuneration is received. The total available variable remuneration pool is established annually by and on behalf of RIAM and approved by its supervisory board. The pool is, in principle, determined as a certain percentage of the operational profit. To ensure that the total variable remuneration is an accurate representation of performance, the total amount of variable remuneration is determined taking inter alia the following factors into account:

- 1. The financial result compared to the budgeted result and long-term objectives;
- 2. The required risk-minimization measures and the measurable risks.

January 2023 40 / 1075

Variable remuneration can be paid in cash and/or in instruments. Deferral schemes might be applicable, depending on the amount of the variable remuneration and categories of staff benefiting thereof. Additional requirements apply to employees who qualify as risk takers, are part of senior management or of control functions or other persons identified in accordance with UCITS guidelines. In order to mitigate identified risks, control measures, such as malus and clawback provisions, are in place.

Further details relating to the current remuneration policy of the Management Company are available on www.robeco.com/riam. This includes a description of how remuneration and benefits are calculated and the identity of persons responsible for awarding the remuneration. A paper copy will be made available upon request and free of charge by the Management Company.

RQFII License

RIAM has obtained a RQFII License from the CSRC and received RQFII quota from the China's SAFE. This RQFII License allows foreign investors to invest in China A-shares and in RMB denominated Chinese onshore bonds.

QFII License

RIAM has obtained a Qualified Foreign Institutional Investor license (the "QFII License") from the CSRC and received QFII quota from the China's SAFE. This QFII License allows foreign investors to invest in China A-shares and in RMB denominated Chinese onshore bonds.

RIAM sees sustainability as a long-term driver for structural change in countries, companies and markets. And RIAM believes companies with sustainable business practices are more successful.

RIAM acts in accordance with the United Nations Global Compact and the OECD Guidelines for Multinational Enterprises to assess the companies, where principles about human rights, labor standards, the environment and anti-corruption are taken into consideration and may lead to an exclusion of the companies from the investment universe if breached. Furthermore companies involved in the production or distribution of controversial weapons and companies involved in the production of tobacco are excluded from the investment universe of the Fund. In addition to this financially material Environmental, Social and Governance issues are integrated into the investment decision making process of the fund. Lastly RIAM exercises its voting rights and engages with companies with the goal of improving sustainability practices and creating long term value. RIAM strongly believe taking these matters into account makes for better informed investment decisions.

More information on this topic and policies can be found on www.robeco.com/si.

In compliance with the legislation and regulations currently in force and with the approval of the Board of Directors of the Company, and as mentioned in APPENDIX I — INFORMATION PER SUB-FUND, RIAM is authorised to delegate all or part of its duties to other companies that it deems appropriate, on condition that RIAM remains responsible for the acts and omissions of these delegates as regards the tasks entrusted to them, as if these acts and omissions had been carried out by RIAM itself.

The Company's investment policy will be determined by the Board of Directors of the Company.

3.4 Structure and purpose

The Company, incorporated to exist for an undetermined period, was created on 2 May 1997. Its Articles of Incorporation were published in the *Mémorial C, Recueil des Sociétés et Associations* of the Grand Duchy of Luxembourg on 6 June 1997. The Articles of Incorporation were last amended on 20 December 2021 with effect from 1 January 2022.

The Company is a "société anonyme" and "société d'investissement à capital variable" pursuant to the amended law of 10 August 1915, on commercial companies and to part I of the Law. It is registered under number B 58 959 in the Register of Commerce and Companies of Luxembourg where its Articles of Incorporation have been deposited and are available for inspection and where copies thereof may be obtained upon request.

The minimum capital is EUR 1,250,000. For the purpose of determining the capital of the Company, the net assets attributable to each Sub-fund, if not expressed in Euro, will be converted into Euro, and the capital of the Company shall be the sum of the assets of all the Sub-funds. The capital of the Company will automatically be adjusted in case additional Shares are issued or outstanding Shares are redeemed without special announcements or measure of publicity being necessary in relation thereto.

The Company's assets are subject to normal market fluctuations as well as to the risks inherent to investments in securities and no assurance can therefore be given that the Company's investment objectives will be achieved.

January 2023 41 / 1075

3.5 Depositary

The Company has appointed J.P. Morgan SE, Luxembourg Branch ("JPM"), as depositary bank (the "Depositary") of the Company with responsibility for the

- (a) safekeeping of the assets;
- (b) oversight duties; and
- (c) cash flow monitoring,

in accordance with the Law, the CSSF Circular 16/644 and the Depositary and Custodian Agreement between the Company and JPM (the "Depositary and Custodian Agreement").

J.P. Morgan SE is a European Company (Societas Europaea) organized under the laws of Germany, with registered office at Taunustor 1 (TaunusTurm), 60310 Frankfurt am Main, Germany and registered with the commercial register of the local court of Frankfurt. It is a credit institution subject to direct prudential supervision by the European Central Bank (ECB), the German Federal Financial Supervisory Authority (Bundesanstalt für Finanzdienstleistungsaufsicht, BaFin) and the German Central Bank (Deutsche Bundesbank). J.P. Morgan SE, Luxembourg Branch is authorized by the CSSF to act as depositary and fund administrator. J.P. Morgan SE, Luxembourg Branch is registered in the Luxembourg Trade and Companies' Register (RCS) under number B255938 and is subject to the supervision of the aforementioned home State supervisory authorities as well as local supervision by the CSSF.

JPM is licensed to carry out banking activities under the terms of the amended Luxembourg law of 5 April 1993 on the financial services sector and specialises in depositary, custody, fund administration and related services. The Depositary has been authorized by the Company to delegate, in accordance with applicable laws and the provisions of the Depositary and Custodian Agreement, its safekeeping duties (i) to delegates in relation to other Assets (as defined in the Depositary and Custodian Agreement) and (ii) to sub-custodians in relation to Financial Instruments (as defined in the Depositary and Custodian Agreement) and to open accounts with such sub-custodians.

The Depositary and Custodian Agreement is concluded for an undetermined duration but it may be terminated subject to a prior notice in writing by either party provided that this agreement shall not terminate until a replacement depositary is appointed. An up to date description of any safekeeping functions delegated by the Depositary and an up to date list of the delegates and sub-custodians may be obtained, upon request, from the Depositary or via the following website link: www.robeco.com/riam.

The Depositary shall act honestly, fairly, professionally, independently and solely in the interests of the Company and the Shareholders in the execution of its duties under the Law and the Depositary and Custodian Agreement.

Under its oversight duties, the Depositary will:

- ensure that the sale, issue, repurchase, redemption and cancellation of Shares effected on behalf of the Company are carried out in accordance with the Law and with the Articles of Incorporation,
- ensure that the value of Shares is calculated in accordance with the Law and the Articles of Incorporation,
- carry out the instructions of the Company or the Management Company acting on behalf of the Company, unless they
 conflict with the Law, as amended, or the Articles of Incorporation,
- ensure that in transactions involving the Company's assets, the consideration is remitted to the Company within the
 usual time limits,
- ensure that the income of the Company is applied in accordance with Luxembourg laws and regulations and the Articles of Incorporation.

The Depositary will also ensure that cash flows are properly monitored in accordance with the Law and the Depositary and Custodian Agreement.

Depositary conflicts of interests

From time to time conflicts of interests may arise between the Depositary and the delegates, for example where an appointed delegate is an affiliated group company which receives remuneration for another custodial service it provides to Company. On an ongoing basis, the Depositary analyzes, based on applicable laws and regulations any potential conflicts of interests that may arise while carrying out its functions under this agreement. Any identified potential conflict of interest is managed in accordance with JPM's conflicts of interests' policy which is subject to applicable laws and regulation for a credit institution according to and under the terms of the amended Luxembourg law of 5 April 1993 on the financial services sector.

Further, potential conflicts of interest may arise from the provision by the Depositary and/or its affiliates of other services to the Company, the Management Company and/or other parties. For example, the Depositary and/or its affiliates may act as the depositary, custodian and/or administrator of other funds. It is therefore possible that the Depositary (or any of its affiliates)

January 2023 42 / 1075



may in the course of its business have conflicts or potential conflicts of interest with those of the Company, the Management Company and/or other funds for which the Depositary (or any of its affiliates) provide services.

JPM has implemented and maintains a management of conflicts of interests' policy, aiming namely at:

- Identifying and analysing potential situations of conflicts of interests;
- Recording, managing and monitoring the conflicts of interests situations in:
 - o Implementing a functional and hierarchical segregation making sure that operations are carried out at arm's length from the Depositary business;
 - o Implementing preventive measures to decline any activity giving rise to the conflict of interest such as:
 - JPM and any third party to whom the custodian functions have been delegated do not accept any portfolio management mandates;
 - JPM does not accept any delegation of the compliance and risk management functions;
 - JPM has a strong escalation process in place to ensure that regulatory breaches are notified to compliance which
 reports material breaches to senior management and the board of directors of JPM; and
 - A dedicated permanent internal audit department provides independent, objective risk assessment and evaluation of the adequacy and effectiveness of internal controls and governance processes.

JPM confirms that based on the above management of conflicts of interests' policy, the potential conflicts of interest have been mitigated sufficiently to ensure the fair treatment of clients.

Up to date information on the conflicts of interest policy referred to above may be obtained, upon request, from the Depositary or via the following website link: www.ipmorganchase.com.

3.6 Administration Agent and Registrar

JPM has been appointed by the Management Company, as Administration Agent. As such, JPM is responsible for the general administrative functions required by Luxembourg law, calculating the Net Asset Value and maintaining the accounting records of the Company.

By Fund Administration Specific Services Agreement between the Company, the Management Company and J.P. Morgan SE, Luxembourg Branch, certain services such as the Accounting and NAV Calculation Services (including Tax Reporting Services), Corporate Secretary and Domiciliary Services, AEOI Reporting Services, Listing Agency Services, Fund Settlement Agency Services and Securities Lending Services, have been delegated to J.P. Morgan SE, Luxembourg Branch.

J.P. Morgan SE, Luxembourg Branch has also been appointed by the Management Company as Registrar and Principal Paying Agent to the Company.

In its capacity as Registrar, J.P. Morgan SE, Luxembourg Branch is responsible for processing the issue, switching and redemption of Shares and maintaining the register of Shareholders.

J.P. Morgan SE is a European Company (Societas Europaea) organized under the laws of Germany, with registered office at Taunustor 1 (TaunusTurm), 60310 Frankfurt am Main, Germany and registered with the commercial register of the local court of Frankfurt. It is a credit institution subject to direct prudential supervision by the European Central Bank (ECB), the German Federal Financial Supervisory Authority (Bundesanstalt für Finanzdienstleistungsaufsicht, BaFin) and the German Central Bank (Deutsche Bundesbank). J.P. Morgan SE, Luxembourg Branch is authorized by the CSSF to act as depositary and is specialized in depositary, fund administration, and related services. J.P. Morgan SE, Luxembourg Branch is registered in the Luxembourg Trade and Companies' Register (RCS) under number B255938 and is subject to the supervision of the aforementioned home State supervisory authorities as well as local supervision by the CSSF.

3.7 Meetings and reports

The Company's Financial Year ends on the last day of December of each year. Audited reports will be published and made available to Shareholders within 4 months of the end of each Financial Year and unaudited semi-annual reports will be published and made available to Shareholders within 2 months of the end of the period they cover. The annual general meeting of Shareholders will be held in Luxembourg, in accordance with Luxembourg laws, at any date and time decided by the Board of Directors but no later than within 6 months from the end of the Company's previous financial year. The annual meeting will represent all the Shareholders of the Company, and its resolutions shall be binding upon all Shareholders of the Company regardless of the Subfund of which they are Shareholders.

However, if the decisions are only concerning the particular rights of the Shareholders of one Sub-fund or if the possibility exists of a conflict of interest between Shareholders of different Sub-funds, such decisions are to be taken by a general meeting representing

January 2023 43 / 1075



the Shareholders of such Sub-funds. Notices of general meetings, including the agenda, time and place as well as the applicable quorum and majority requirements, will be sent to Shareholders to their address reflected in the register of Shareholders of the Company, published on www.robeco.com/riam and published in those newspapers as the Company shall determine from time to time. Annual reports including the audited accounts of the Company, as well as semi-annual reports will be available at the registered office of the Company in Senningerberg, municipality of Niederanven, Grand Duchy of Luxembourg.

3.8 Liquidation and merger

Liquidation of the Company The Company may be liquidated:

- by resolution of the general meeting of Shareholders of the Company adopted in the manner required for amendments of the Articles of Incorporation;
- if its capital falls below two thirds of the minimum capital, which is EUR 1,250,000. The Directors must submit the question of dissolution of the Company to a general meeting for which no quorum shall be prescribed and which shall decide by simple majority of the Shares represented at the meeting;
- if its capital falls below one fourth of the minimum capital, the Directors must submit the question of the dissolution to a general meeting for which no quorum shall be prescribed. Dissolution may be resolved by Shareholders holding one fourth of the Shares at the meeting.

Should the Company be liquidated, then the liquidation will be carried out in accordance with the provisions of the Law. The net assets of each Sub-fund, as determined by the liquidator, will be distributed to the Shareholders of each Sub-fund in proportion to their shareholdings, taking account of the rights attached to the individual Class of Shares. Amounts unclaimed at the close of liquidation will be deposited in escrow at the *Caisse de Consignation* in Luxembourg for the benefit of the persons entitled thereto. Amounts not claimed within the prescription period may be forfeited in accordance with applicable provisions of Luxembourg law.

Liquidation and merger of Sub-funds

Under the conditions set out in the Law and applicable regulations, any merger of a Sub-fund with another Sub-fund or with another UCITS (whether subject to Luxembourg law or not) shall be decided by the Board of Directors unless the Board of Directors decides to submit the decision for the merger to the meeting of Shareholders of the Sub-fund concerned. In the latter case, no quorum is required for this meeting and the decision for the merger is taken by a simple majority of the votes cast. In the case of a merger of a Sub-fund where, as a result, the Company ceases to exist, the merger shall, notwithstanding the foregoing, be decided by a meeting of Shareholders resolving at simple majority of the votes cast.

In addition, if at any time the Board of Directors determines upon reasonable grounds that:

- (i) the continued existence of any Sub-fund would contravene the securities or investment or similar laws or requirements of any governmental or regulatory authority in Luxembourg or any other country in or from which the Company is established and managed or the Shares are marketed; or
- (ii) the continued existence of any Sub-fund would result in the Company incurring any liability to taxation or suffering any other pecuniary disadvantage which it might not otherwise have incurred or suffered; or
- (iii) the continued existence of any Sub-fund would prevent or restrict the sale of the Shares in any such country as aforesaid; or
- (iv) in the event that a change in the economical or political situation relating to a Sub-fund so justifies; or
- (v) in the event that the total Net Asset Value of any Sub-fund is less than the amount which the Board of Directors considers as being the minimum amount required for the existence or in the event the liquidation is part of an economic rationalisation; or
- (vi) the liquidation of a Sub-fund in the interest of the Shareholders.

then, the Board of Directors may decide the liquidation of a Sub-fund. A notice of the decision to liquidate will be published by the Company prior to the effective date of the liquidation and the notice will indicate the reasons for, and the procedures of, the liquidation operations. Unless the Board of Directors otherwise decides in the interests of, or to keep equal treatment between, the Shareholders, the Shareholders of the Sub-fund concerned may continue to request redemption or conversion of their shares free of charge. Assets which could not be distributed to their beneficiaries upon the close of the liquidation of the Sub-fund concerned,

January 2023 44 / 1075



for example, when the beneficiaries cannot be located, will be deposited with the Caisse de Consignation on behalf of their beneficiaries.

3.9 Liquidation and merger of Classes of Shares

The Board of Directors may further decide to liquidate a Class of Shares under the same circumstances as provided in the preceding paragraph. A notice of the decision to liquidate will be given by the Company to the Shareholders of the Class of Shares concerned prior to the effective date of the liquidation and the notice will indicate the reasons for, and the procedures of, the liquidation operations. Unless the Board of Directors otherwise decides in the interests of, or to keep equal treatment between, the Shareholders, the Shareholders concerned may continue to request redemption or conversion of their shares free of charge. Assets which could not be distributed to their beneficiaries upon the close of the liquidation of the Class of Shares concerned, will be deposited with the *Caisse de Consignation* on behalf of their beneficiaries.

The Board of Directors can also decide to cancel the Shares of one Class of a Sub-fund by consolidating it with another Class of the same Sub-fund. This decision shall be taken and a prior notice shall be published and/or notified in accordance with the Law and the applicable regulations.

The Board of Directors may also submit the question of the consolidation of Shares of a Class to a meeting of Shareholders of such Class. Such meeting will resolve on the consolidation with a simple majority of the votes cast.

3.10 Transactions with connected persons

Cash forming part of the property of the Company may be placed as deposits with the Depositary, Management Company, Portfolio Managers or with any connected persons of these companies (being an institution licensed to accept deposits) as long as that institution pays interest thereon at no lower rate than is, in accordance with normal banking practice, the commercial rate for deposits of the size of the deposit in question negotiated at arm's length.

Money can be borrowed from the Depositary, Management Company, the Portfolio Managers or any of their connected persons (being a bank) so long as that bank charges interest at no higher rate, and any fee for arranging or terminating the loan is of no greater amount than is in accordance with normal banking practice, the commercial rate for a loan of the size and nature of the loan in question negotiated at arm's length.

Any transactions between the Company and the Management Company, the Portfolio Managers or any of their connected persons as principal may only be made with the prior written consent of the Depositary.

All transactions carried out or on behalf of the Company must be at arm's length and executed on the best available terms. Transactions with persons connected to the Management Company or Portfolio Managers may not account for more than 50% of the Company's transactions in value in any one Financial Year of the Company.

The Management Company, the Portfolio Managers or any of their connected persons will not receive cash or other rebates from brokers or dealers in respect of transactions for the Company. In addition, neither the Management Company nor the Portfolio Managers currently receive any soft dollars arising out of the management of the Company.

3.11 Data protection and voice recording

The Management Company and the Administration Agent may collect and store personal data of a Participant (such as the name, gender, email address, postal address, account number) in connection with the management of the commercial relationship processing of orders, the keeping of shareholders' register of the Company and the provision of financial and other information to the shareholders and compliance with applicable law and regulations, including anti-money laundering and tax reporting obligations.

The processing of personal data by the above-mentioned entities can imply the transfer to and processing of personal data by affiliated persons or entities that are established in countries outside of the European Union. In this case, a level of protection comparable to that offered by EU laws will be aimed for. Participants should be aware that personal data can be disclosed to service providers, only on a need to know basis and after the closure of a data processor agreement, or, if obliged by law, to foreign regulators and/or tax authorities.

The Management Company and/or the Administration Agent may disclose personal data to their agents, service providers located in the EU or outside the EU, only based on an EU Model Contract or Corporate Binding Rules. If required by force of law personal data can be disclosed to the regulatory authority indicated in the relevant laws and regulations, such as, but not limited to, Luxembourg or foreign (ultimately) tax authorities (including for the exchange of this information on an automatic basis

January 2023 45 / 1075



with the competent authorities in the United States or other permitted jurisdictions as agreed in FATCA, the CRS, at OECD and EU levels or equivalent Luxembourg legislation), Luxembourg financial intelligence units.

Pursuant to the European General Data Protection Regulation (GDPR), Participants have a right of access to their personal data kept by the Management Company or the Administration Agent and ask for a copy of the data. Besides that the participants have the right to rectify any inaccuracies in their personal data held by the Management Company by making a request to the Management Company in writing and to have it removed (as long as this is possible due to legal obligations).

The Management Company and the Administration Agent will hold any personal information provided by Investors in confidence and in accordance with Data Protection Legislation. Data shall not be hold for longer than necessary with regard to the purpose of the data processing, subject always to applicable legal minimum retention periods.

Investors agree that telephone conversations with the Company and the Administration Agent may be recorded as a proof of a transaction or related communication. Recordings will be conducted in compliance with and will benefit from protection under Luxembourg applicable laws and regulations and shall not be released to third parties, except in cases where the Company and the Administration Agent are compelled or entitled by law or regulation to do so. Recordings may be produced in court or other legal proceedings with the same value in evidence as a written document.

Reasonable measures have been taken to ensure confidentiality of the personal data transmitted between the parties mentioned above.

The Company will accept no liability with respect to any unauthorized third party receiving knowledge and/or having access to the Investors' personal data, except in the event of willful negligence or gross misconduct of the Company.

3.12 Documents available for inspection

The following documents are available for inspection at the registered office of the Company and at the registered office of the Depositary:

- 1. the Articles of Incorporation of the Company, the Prospectus of the Company and the Key Investor Information Documents of the Sub-funds;
- 2. the Depositary and Custodian Agreement between the Company, the Management Company and J.P. Morgan SE, Luxembourg Branch;
- 3. the Management Company Services Agreement between the Company and the Management Company;
- 4. the Fund Administration Specific Service Agreement between the Company, the Management Company and J.P. Morgan SE, Luxembourg Branch;
- 5. Robeco's Risk management process.

Copies of the Articles of Incorporation, the Prospectus, the annual and semi-annual reports of the Company and the Key Investor Information Document(s) of each Sub-fund may be obtained from the registered office of the Company. Such reports shall be deemed to form part of this Prospectus.

3.13 Benchmark Regulation

The Benchmark Regulation introduces a new requirement for all benchmark administrators providing indices which are used or intended to be used as benchmarks in the EU to be authorized or registered by the competent authority. In respect of the Subfunds, the Benchmark Regulation prohibits the use of benchmarks unless they are produced by an EU administrator authorized or registered by the European Securities and Markets Authority ("ESMA") or are non-EU benchmarks that are included in ESMA's register under the Benchmark Regulation's third country regime. During the Benchmark Regulation's third country transitional period (which has been extended to 31 December 2023), third country benchmarks can continue to be used even if these are not included in the ESMA register.

As at the date of this Prospectus, S&P Dow Jones indices and Solactive indices are provided by administrators (S&P Dow Jones Indices LLC and Solactive A.G. respectively) included in the ESMA register. The Prospectus will be updated if other Benchmarks are used by the Sub-funds on the basis of the information available at that time on the benchmark administrators' inclusion in the ESMA register. The Management Company maintains a robust written plan setting out the actions that will be taken in the event

January 2023 46 / 1075



of a Benchmark materially changing or ceasing to be provided, available for inspection on request and free of charges at its registered office in Rotterdam, in the Netherlands. An overview for all Sub-funds is disclosed in APPENDIX VI—BENCHMARKS.

3.14 Complaints

Pursuant to CSSF Regulation n°16-07 relating to out-of-court complaints resolution, the Management Company has a complaints management policy that is defined, endorsed and implemented by the Management Company. This procedure aims at facilitating the resolution of complaints against professionals without judicial proceedings. In this respect, the CSSF acts as an out-of-court complaint resolution body. The details of the Management Company's complaints resolution procedure will be made available, free of charge, to each Shareholder via a web portal, email or at the registered office of the Management Company.

3.15 Shareholder notifications

Any relevant notifications or other communications to Shareholders concerning their investments in the Company may be communicated to a Shareholder via electronic means of communication in accordance with applicable Luxembourg laws and regulations, in case the Shareholder has consented and provided an e-mail address to the Management Company or its delegate. Relevant notifications or other communications to Shareholders concerning their investment in the Company may also be posted on the website www.robeco.com/riam. In addition and where required by Luxembourg law or the CSSF, Shareholders will also be notified in writing or in such other manner as prescribed under Luxembourg law.

3.16 Applicable law and jurisdiction

The Company is incorporated under the laws of the Grand Duchy of Luxembourg. Any legal disputes between the Company, the Shareholders, the Management Company, the Depositary, the Registrar and Principal Paying Agent and Portfolio Managers will be subject exclusively to the jurisdiction of the Grand Duchy of Luxembourg. The applicable law is Luxembourg law.

January 2023 47 / 1075

SECTION 4 — RISK CONSIDERATIONS

Potential Investors in Shares should be aware that considerable financial risks are involved in an investment in any of the Subfunds. The value of the Shares may increase or decrease depending on the development of the value of the Sub-fund's investments. For this reason, potential Investors must carefully consider all information in the Prospectus before deciding to buy Shares. In particular, they should in any case consider the following significant and relevant risks as well as the investment policy of Sub-funds.

A Sub-fund may own securities of different types, or from different asset classes — equities, bonds, money market instruments, derivatives — depending on the Sub-fund's investment objectives. Different investments have different types of investment risk. The Sub-funds also have different kinds of risk, depending on the securities they own.

Below is a summary of the various types of investment risk that may be applicable to the Sub-funds. Depending on their investment policy, the Sub-funds may be exposed to specific risks including those mentioned below. Sub-funds may not necessarily be exposed to all the risks listed below. Specific risks of the Sub-funds may be disclosed in APPENDIX I — INFORMATION PER SUB-FUND. Measures taken to manage and mitigate the financial risks are not mentioned in this paragraph but are discussed in APPENDIX III — RISK MANAGEMENT PROCESS.

Prospective Investors should read the entire Prospectus and consult with their legal, tax and financial advisers before making any decision to invest in any Sub-fund.

a) General investment risk

The value of the investments may fluctuate. Past performance is no guarantee of future results. The value of a Share depends upon developments on the financial markets and may both rise and fall. Shareholders run the risk that their investments may end up being worth less than the amount invested or even worth nothing. Within the general investment risk a distinction can be made between several risk types:

Market risk

The value of the Shares is sensitive to market fluctuations in general, and to fluctuations in the price of individual financial instruments in particular. In addition, Investors should be aware of the possibility that the value of investments may vary as a result of changes in political, economic or market circumstances, as well as changes in an individual business situation. No assurance can, therefore, be given that a Sub-fund's investment objective will be achieved. It cannot be guaranteed either that the value of a Share in a Sub-fund will not fall below its value at the time of acquisition.

Concentration risk

Based on its investment policy, a Sub-fund may invest in financial instruments from issuing institutions that (mainly) operate within the same sector or region, or on the same market. If this is the case – due to the concentration of the investment portfolio of the Sub-fund – events that have an effect on these issuing institutions may have a greater effect on the Sub-fund's assets than in the case of a less concentrated investment portfolio.

Currency risk

All or part of the securities portfolio of the Sub-funds may be invested in transferable securities, money market instruments, UCITS or other UCIs and other eligible financial instruments denominated in currencies other than the Base currency of the Sub-fund. As a result, fluctuations in the exchange rate may have both a negative and a positive effect on the investment result of the Sub-funds.

As part of an active currency policy, exposure to currencies may be hedged but Investors should note that there is no guarantee that the exposure of the currency in which the Shares are invested can be fully or effectively hedged against the base currency of the relevant Sub-fund. Investors should also note that the implementation of an active currency policy may, in certain circumstances, substantially reduce the benefit to Shareholders in the relevant class of Shares (for instance, if the base currency depreciates against the currency of the instrument in which the relevant Sub-fund is invested) and could thereby result in a decrease in the value of their shareholding.

Inflation risk

As a result of inflation (reduction in value of money), the actual investment income of each Sub-fund may be eroded.

January 2023 48 / 1075

Risk related to fixed income securities

Interest rate risk

Investments in fixed income securities are subject to interest rate risk. In general, prices of debt securities rise when interest rates fall, whilst their prices fall when interest rates rise.

Credit risk

Investments in fixed income securities are subject to credit risks. Lower-rated or unrated securities will usually offer higher yields than higher-rated securities to compensate for the reduced creditworthiness and increased risk of default that these securities carry. Lower-rated or unrated securities generally tend to reflect short-term corporate and market developments to a greater extent than higher-rated securities which react primarily to fluctuations in the general level of interest rates. There are fewer Investors in lower-rated or unrated securities, and it may be harder to buy and sell securities at an optimum time. There is also a risk that the bond issuer will default in the payment of its principal and/or interest obligations.

"Investment grade" debt securities and instruments may be subject to the risk of being downgraded to securities/instruments which are rated below "Investment grade" and/or have a lower credit rating. The value of these debt securities may be adversely affected in case of such a downgrade.

Credit rating risk

Credit ratings assigned by rating agencies are subject to limitations and do not guarantee the creditworthiness of the security and/or issuer at all times.

Early termination risk

In the event of the early termination of a Sub-fund, the Sub-fund would have to distribute to the Shareholders their pro rata interest in the assets of the Sub-fund. It is possible that at the time of such sale or distribution, certain investments held by the Sub-fund may be worth less than the initial cost of such investments, resulting in a substantial loss to the Shareholders. Moreover, any organizational expenses with regard to the Sub-fund that had not yet become fully amortized would be debited against the Sub-fund's capital at that time.

The circumstances under which a Sub-fund may be liquidated are set out in Section 3.8.

Commodities risk

The value of securities in which the Sub-Fund invests may be influenced by movements in commodity prices which can be very volatile. Commodities and other materials are often disproportionately affected by political, economic, weather and terrorist related events, and by changes in energy and transportation costs. To the extent that the financial health of any company, industry, country or region is linked to commodity or materials prices, the value of its securities can be affected by trends in those prices.

b) Counterparty risk

A counterparty of the Sub-fund may fail to fulfil its obligations towards the Sub-fund.

Over The Counter (OTC) transactions

In general, there is less regulation and supervision of transactions in the OTC markets compared to transactions entered into on organized exchanges. Examples of such OTC transactions include cash deposits, currency forward and spots, options, credit default swaps, total return swaps. In addition, many of the protections afforded to participants on some organized exchanges, such as the performance guarantee of an exchange clearinghouse, may not be available in connection with OTC transactions. Therefore, a Sub-fund entering into OTC transactions will be subject to the risk that its direct counterparty may not fulfil its obligations under the transactions and that a Sub-fund will sustain losses.

OTC derivatives may expose the Company to the risk that the counterparty will not settle a transaction in accordance with its terms, or will delay the settlement of the transaction, because of a dispute over the terms of the contract (whether or not bona fide) or because of the insolvency, bankruptcy or other credit or liquidity problems of the counterparty. Counterparty risk is generally mitigated by the transfer or pledge of collateral. The value of the collateral may fluctuate, however, there are no assurances that the value of collateral held will be sufficient to cover the amount owed to the Sub-fund.

A Sub-fund may enter into OTC derivatives cleared through a clearinghouse that serves as a central counterparty. Central clearing is designed to reduce counterparty risk and increase liquidity compared to bilaterally-cleared OTC derivatives, but it does not eliminate those risks completely. For OTC derivatives that are cleared by a central counterparty clearing house (CCP), the Sub-fund is required to post margin with the clearing broker of the CCP. This margin is subsequently transferred by the clearing broker to the CCP. As a result thereof, the Sub-fund is temporarily subjected to counterparty risk on the clearing member

January 2023 49 / 1075

of the CCP. During the return of margin by the CCP to the clearing member, the Sub-fund is again temporarily subject to counterparty risk on the clearing member until the clearing member has posted the margin back to the Sub-fund.

There is a risk of loss by a Sub-fund of its initial and variation margin deposits in the event of default of the clearing broker with which the Sub-fund has an open position or if margin is not identified and correctly reported to the particular Sub-fund, in particular where margin is held in an omnibus account maintained by the clearing broker with the central counterparty. In the event that the clearing broker becomes insolvent, the Sub-fund may not be able to transfer or "port" its positions to another clearing broker.

Exchange Traded Derivatives (ETD)

For listed derivatives, such as futures and options, where a Sub-fund is not a direct member of various exchanges, clearing services are required from a third party that is a clearing member. This clearing member is required by the clearing house to post margin, which in turn requires a Sub-fund to post margin. Because of risk premiums and netting margins across a multitude of clients, the actual margin posted by the clearing member at the clearing house can be significantly lower than the margin posted by the Sub-fund, implying the Sub-fund runs residual counterparty credit risk on the clearing member.

Settlement risk

For the Sub-fund, incorrect or non-(timely) payment or delivery of financial instruments by a counterparty may mean that the settlement via a trading system cannot take place (on time) or in line with expectations.

Depositary risk

The financial instruments in the portfolio of the Sub-fund are placed in custody with a reputable bank (the "Depositary") or its duly appointed sub-custodians. Each Sub-fund runs the risk that its assets placed in custody may be lost as a result of the liquidation, insolvency, bankruptcy, negligence of, or fraudulent activities by, the Depositary or the sub-custodian appointed by it.

c) Liquidity risk

Asset liquidity risk

The actual buying and selling prices of financial instruments in which the Sub-fund invests partly depend upon the liquidity of the financial instruments in question. It is possible that a position taken on behalf of the Sub-fund cannot be liquidated in good time at a reasonable price due to a lack of liquidity in the market in the context of supply and demand and potentially result in the suspension or restriction of purchase and issue of Shares.

Financial derivative transactions are also subject to liquidity risk. Given the bilateral nature of OTC positions, liquidity of these transactions cannot be guaranteed. The operations of OTC markets may affect the Sub-funds' investment via OTC markets.

From time to time, the counterparties with which the Company effects transactions might cease making markets or quoting prices in certain instruments. In such instances, the Company might be unable to enter into a desired transaction or to enter into an offsetting transaction with respect to an open position, which might adversely affect its performance.

The Company has access to an overdraft facility, established with the Depositary, intended to provide for short-term/temporary financing if necessary and within the permitted limits under Luxembourg laws and regulations. Borrowings pursuant to the overdraft facility are subject to interest at a rate mutually agreed upon between the Company and the Depositary and pledged underlying assets of each Sub-fund portfolio.

Large redemption risk

As the Company is an open-ended Fund, each Sub-fund can in theory be confronted on each Valuation Day with a large redemption. In such a case, investments must be sold in the short term in order to comply with the repayment obligation towards the redeeming Shareholders. This may be detrimental to the results of the Sub-fund and potentially result in the suspension or restriction of purchase and issue of Shares.

Risk of suspension or restriction of purchase and issue

Under specific circumstances, for example if a risk occurs as referred to in this chapter, the issue and purchase of Shares may be restricted or suspended. Shareholders run the risk that they cannot always buy or sell Shares during such a period.

d) Sustainability risk

The Management Company systematically incorporates sustainability factors, to the extent these present a material risk to a Sub-fund, into its investment and portfolio construction processes, alongside traditional financial risk factors. This is done

January 2023 50 / 1075



through ESG scoring methodologies using proprietary sustainability research and external resources which are built into the portfolio construction process.

Processes and controls for sustainability risk integration are embedded in a designated Sustainability Risk Policy which is maintained by the risk management function and governed by the Risk Management Committee (RMC). The Sustainability Risk Policy is built on three pillars. The environmental or social characteristics promoted by a Sub-fund or sustainable investment objective of a Sub-fund is used to identify and assess the relevant material sustainability risk topics. Based on these characteristics or investment objectives sustainability risk is monitored. Sensitivity and scenario analyses are conducted on a frequent basis to assess any material impact climate change risk may have on the portfolio of a Sub-fund.

Impact of sustainability risk on returns

The financial position of investments in the portfolios managed by the Management Company may deteriorate due to material sustainability related risks, depending on the investment universe. Sustainability risks can be described using Environmental, Social and Governance ("ESG") factors.

- Environmental risks reflect how a company or government performs as a steward of nature. Examples of underlying factors to this category are air and water pollution, biodiversity, deforestation, energy efficiency, waste management and water scarcity.
- Social risks reflect how a company or government manages relationships with civilians, employees, suppliers, and the communities where they operate. A few examples are customer satisfaction, data protection and privacy, gender and diversity, employee engagement, community relations, human rights, and labor standards.
- Governance risk deals with a company or governments leadership. This relates to elements such as board composition, audit committee structure, bribery and corruption, executive compensation, lobbying, political contributions, conflicts of interest, and whistleblowers schemes.

In case any of these dimensions are not managed well, a sustainability risk occurs that may affect the value of the investment. The sustainability risk classification for each element is described per Sub-fund.

Climate risk refers to the potential impact on return due to climate change. The distinction is made between climate transition risk and climate physical risk.

Climate transition risk refers to the inherent risk from changing strategies, policies, or investment as society and industry work to reduce its reliance on greenhouse gasses and the impact on climate. The costs that a company could incur to reduce emissions can be either the costs of transitioning towards greener activities or direct costs of carbon taxes. There are also gains from technological opportunities in the transition towards a carbon-neutral economy. This is due to the potential revenue increases that may occur based on market demand. The net result of risks and opportunities reflects the total climate transition risk. Per Sub-fund a risk classification of the transition risk is provided.

Climate physical risk represents the potential impact on returns due to extreme weather events. These weather events can be classified as acute risk or chronic risk. Chronic refer to longer-term shifts in climate patterns (e.g., sustained higher temperatures) that may cause sea level rise or chronic heat waves. They manifest primarily via reduction in labor productivity/availability or changes in the efficiency of production processes. Acute physical risks occur from rare natural catastrophes such as tropical cyclones in distinct time intervals. Within Robeco the distinction is made between a total of 10 physical risk scenarios. The three most vulnerable weather scenarios are described per sub fund. The extreme weather scenarios are described in the table below.

Туре	Climate Hazards	Description
Acute	Tropical cyclone	Tropical cyclones typically cause severe wind and flood damage.
Coastal flooding		Sea level rise is the dominating climatic driver of coastal flooding impacts. The impacts can manifest in severe asset damage and prolonged business interruption.
	Fluvial flooding	The core of the fluvial flooding model is very similar to the coastal flooding model. Local flood protection measures are considered, and the same depth damage functions are used to estimate asset damage and business interruption from inundation
River low flow		Water scarcity on the power production sector, specifically on thermal and hydro power plants, which rely on large amounts of water.

January 2023 51 / 1075

	Wildfire	Wildfires are driven by weather conditions such as drought, high temperatures and evaporation and strong wind, with humans being the dominant force of wildfire ignition.
Chronic	Extreme heat	Extreme heat temperatures reflect the rising mean temperatures overtime, which can impact both productivity and damage costs for companies.
	Extreme cold	Extreme cold has an oppositive effect in some assets: as large areas of the northern hemisphere are projected to experience a significant temperature increase, cold extremes become less frequent and the corresponding costs are reduced.
	Heavy precipitation	This is the impact caused on companies' cash flows by the stronger precipitation levels.
	Strong snowfall	This is a factor influenced by impacts on productivity changes caused by strong snowfall levels.
	Severe wind	Severe wind is the impact on companies' cash flows caused by extreme wind levels.

e) Risk related to the use of specific instruments

Mortgage-backed and asset-backed securities

The value and the quality of mortgage-backed securities and asset-backed securities depend on the value and the quality of the underlying assets against which such securities are backed by a loan, lease or other receivables. These securities may be subject to greater credit, liquidity and interest rate risk compared to other debt securities. Mortgage-backed securities and asset-backed securities may be exposed to extension and prepayment risks and risks that the payment obligations relating to the underlying assets are not met. Issuers of mortgage-backed and asset-backed securities may have limited ability to enforce the security interest in the underlying assets, and credit enhancements provided to support the securities, if any, may be inadequate to protect Investors in the event of default.

Convertible bonds and contingent convertible bonds

A Sub-fund may invest in bonds that are subject to the risk of conversion, such as convertible bonds, hybrid bonds and contingent convertible bonds. Depending on the specific structure, the instruments have both debt and equity capital characteristics. Equity-like features can include loss participations (including full write-off of the bond) and interest payments linked to the operational performance and/ or certain capital ratios. Debt-like features can include a fixed maturity date or call dates fixed on issue.

Convertible bonds permit the holder to convert into shares or stocks in the company issuing the bond at a specified future date. Prior to conversion, convertible bonds have the same general characteristics as non-convertible fixed income securities and the market value of convertible bonds tends to decline as interest rates increase and increase as interest rates decline. However, while convertible bonds generally offer lower interest or dividend yields than non-convertible fixed income securities of similar quality, they enable the relevant Sub-fund to benefit from increases in the market price of the underlying stock, and hence the price of a convertible bond will normally vary with changes in the price of the underlying stock. Therefore, Investors should be prepared for greater volatility than straight bond investments.

Contingent convertible bonds (CoCo) are usually issued by financial institutions and can be counted towards the issuers regulatory capital requirement. Conversion of a CoCo occurs based on pre-defined triggers, described in the documentation of the instrument. Triggers are usually linked to specific regulatory capital levels of the issuer, but can also be triggered by pre-defined events or by the competent authority. After a trigger event, the value of a CoCo is depending on the loss absorption mechanism as defined in the terms and conditions of the instrument. Loss absorption methods could allow a full or partial equity conversion or write down of the principal value. A principal write down can be partial or for the full amount, and can be either temporary or permanent.

Contingent convertible bonds are accompanied with specific risks that are more difficult to assess in advance. It is therefore difficult for the Management Company or the Portfolio Managers of the Sub-fund to assess how the CoCo will behave before and after conversion. These specific risks include but are not limited to:

Trigger risk: the probability of a conversion or write-down is depending on the trigger level and on the current capital ratio of the issuer. Capital levels are usually published on a quarterly or semi-annual basis with a few months lag. Triggers differ between specific contingent convertible securities and conversion can also be triggered by the regulatory authority. In the event of a trigger, a Sub-fund may lose the amount invested in the instrument or may be required to accept cash, equities or other securities with a value that is considerably less than its original investment.

Coupon cancellation risk: the issuer of certain contingent convertible bonds may decide at any time, for any reason, and for any length of time to cancel coupon payments. Coupon payments that have been cancelled will not be distributed.

January 2023 52 / 1075

Capital structure inversion risk: In the event of a full or partial write-down or a conversion into equity, the holder of a contingent convertible bond may suffer loss of principle before or simultaneously with equity holders.

Call extension risk: the contingent convertible bond is usually issued as a perpetual instrument and therefore the bond holder may never be redeemed. Calling the instrument is subject to specific conditions and requires the pre-approval of the competent supervisory authority. The bonds are issued taking into account specific prudential and fiscal laws that apply to the issuer. Any legislative changes could have an adverse impact on the value and may give the issuer the option to redeem the instrument.

Unknown risk: the structure of contingent convertible bonds is innovative and untested. This may result in risks that are not known yet.

Valuation and Write-down risks: The specific features of a CoCo such as coupon cancelation, principal (full or partial) write-down and the perpetual character, are difficult to accurately capture in risk models compared to regular bonds. At every call date there is the possibility that the maturity of the bond will be extended which can result in a yield change. The risk of a write down includes a full or partial write down of the principal amount. After a partial write down, distributions will be based on the reduced principal amount. After a conversion, the common stock of the issuer might be suspended from trading, making it difficult to value the position.

Industry concentration risk: investment in contingent convertible bonds may lead to an increased industry concentration risk as such securities are issued by financial institutions.

Liquidity risk: In case of conversion into equity, the value of the common stock will be depressed and it is likely that trading of the issuers common equity will be suspended. After conversion, the Management Company or the Portfolio Managers of the relevant Sub-fund might be forced to sell these new equity shares since the investment policy of the relevant Sub-fund might not allow equity holding. This event is likely to have a contagious effect on contingent convertible bonds issued by other issuers, negatively affecting the liquidity of these instruments.

Hybrid bonds are deeply subordinated bonds that are often issued by corporates, but can also be issued by financials as part of their regulatory capital structure (e.g. tier 2 capital). The features of a hybrid bond are defined in the terms and conditions of the instrument, and can differ per issue. The risks associated with hybrid bonds are difficult to assess in advance. Conversion risk of hybrid bonds is driven by the following risks:

Coupon deferral risk: Depending on the terms and conditions of the instrument, the issuer of hybrid bonds may decide at any time, to defer coupon payments. An alternative coupon satisfaction mechanism may apply which could allow the issuer to distribute equity to satisfy the coupon obligation.

Call extension risk: the hybrid bond is issued as a long term bond, with specific call dates that give the issuer the option to redeem the issue. If issued by a financial institution as part of their regulatory capital requirement, the instrument cannot have any incentive to redeem and calling the instrument is subject to specific conditions and requires the pre-approval of the competent supervisory authority. Any legislative changes could have an adverse impact on the value and may give the issuer the option to redeem the instrument.

Unknown risk: Hybrid bonds are issues taking into account specific laws that apply to the issuer. This includes both fiscal and, if the issuer is a financial institution, prudential regulatory requirements.

Valuation risks: Due to the callable nature of hybrids, it is not certain what calculation date to use in yield calculations. At every call date there is the possibility that the maturity of the bond will be extended, which can result in a yield change.

Industry concentration risk: investments in hybrid bonds may lead to an increased industry concentration risk as such securities are often issued by issuers in specific sectors (e.g. financials, utility, energy, telecommunication).

Liquidity risk: issue specific events, such as the announcement that distributions on the instrument are passed, are likely to affect the liquidity of the hybrid bond. If an alternative coupon satisfaction mechanism is applied, whereby equity is distributed to the hybrid bond holders, the value of the common stock will likely be depressed. The Management Company or the Portfolio Managers of the relevant Sub-fund might be forced to sell these equity positions since the investment policy of the relevant Sub-fund might not allow equity holdings.

f) Risk related to the use of financial derivative instruments

January 2023 53 / 1075

The value (or price) of a financial derivative instrument is dependant on one or more underlying assets as defined in the instruments standardised or tailored contract. Financial derivatives are subject to a variety of risks mentioned in this section.

Basis Risk

Financial derivative instruments can be subject to basis risk. The ability of the company to utilise futures or options for hedging or investment purposes will depend on the degree of correlation between the value of the instrument or market being hedged, or to which exposure is sought and the value of the futures or option contract. Because the instrument underlying a futures contract or option will often be different from the instrument or market being hedged or to which exposure is sought, the correlation risk could be significant. The use of futures and options involves the risk that changes in the value of the underlying instrument will not be fully reflected in the value of the futures contract or option.

Leverage risk

Financial derivative instruments may present a leverage effect, which will increase the Sub-fund's sensitivity to market fluctuations. Given the leverage effect embedded in financial derivative instruments, such investments may result in higher volatility or even a total loss of the Sub-fund's assets within a short period of time.

Risk introduced by short synthetic positions

The Sub-fund may use financial derivatives to take synthetic short positions in the underlying value of the derivative. Should the value of such investment increase, it will have a negative effect on the Sub-fund's value. Depending on the market movement of the underlying value, short positions may expose the Sub-fund to theoretically unlimited losses.

Hedging Transactions Risks for certain classes

The Sub-funds of the Company have several Classes of Shares which distinguish themselves by, inter alia, their reference currency as well as currency hedging at Class level. Investors are therefore exposed to the risk that the Net Asset Value of a Class can move unfavorably *vis-à-vis* another Class as a result of hedging transactions performed at the level of the hedged Class.

Counterparty and collateral risks

In relation to financial derivatives, Investors must notably be aware that, in the event of the failure of the counterparty, there is the risk that collateral received may yield less than the exposure on the counterparty, whether because of inaccurate pricing of the collateral, adverse market movements, a deterioration in the credit rating of issuers of the collateral, or the illiquidity of the market in which the collateral is traded. Potential delays in recovering cash collateral placed out, or difficulty in realizing collateral may restrict the ability of the Company to meet redemption requests, security purchases or, more generally, reinvestment.

g) Risk related to the use of efficient portfolio management techniques

Securities lending

In case of financial-instrument lending transactions, the Sub-fund runs the risk that the recipient cannot comply with its obligation to return the lent financial instruments on the agreed date or furnish the additional requested collateral.

In relation to securities lending transactions, Investors must notably be aware that if the borrower of securities lent by a Subfund fails to return these there is a risk that the collateral received may realize less than the value of the securities lent out, whether due to inaccurate pricing, adverse market movements, a deterioration in the credit rating of issuers of the collateral, or the illiquidity of the market in which the collateral is traded. In case of reinvestment of cash collateral such reinvestment may (i) create leverage with corresponding risks and risk of losses and volatility, (ii) introduce market exposures inconsistent with the objectives of the Sub-fund, or (iii) yield a sum less than the amount of collateral to be returned. Any delays in the return of securities on loans may restrict the ability of a Sub-fund to meet delivery obligations under security sales.

Next to this risk there is a legal risk of the interpretation or inconsistency of the legal documentation, insecurity with respect to the law and general difficulty in getting laws recognised and/or passed.

The financial instruments lent by the Sub-fund, are placed in custody with a reputable bank or its duly appointed sub-custodians. There is always the risk that the assets placed in custody may be lost as a result of the liquidation, insolvency, bankruptcy, negligence of, or fraudulent activities by, the bank or the sub-custodian appointed by it.

Repurchase and reverse repurchase agreements

In relation to repurchase and reverse repurchase agreements, Investors must notably be aware that, in the event of the failure of the counterparty with which securities (or cash in case of a reverse repurchase transaction) of a Sub-fund has been placed, there is the risk that collateral received may yield less than the securities or cash placed out, whether because of inaccurate pricing of a traded instrument or, adverse market movements, or the illiquidity of the market in which the securities are traded. Any difficulty in realizing and/or liquidating collateral may restrict the ability of a Sub-fund to meet its obligations or investment

January 2023 54 / 1075

objectives.

Next to this risk there is a legal risk of the interpretation or inconsistency of the legal documentation, insecurity with respect to the law and general difficulty in getting laws recognised and/or passed.

The securities (cash) placed by a counterparty in custody with a reputable bank or its duly appointed sub-custodians. There is always the risk that these assets placed in custody may be lost as a result of the liquidation, insolvency, bankruptcy, negligence of, or fraudulent activities by, the bank or the sub-custodian appointed by it.

h) Risk related to specific countries, regions or sectors

The Sub-funds may invest in equities, bonds and other marketable debt securities and instruments of issuers located in various countries and geographic regions. The economies of individual countries may differ favorably or unfavorably from each other having regard to: gross domestic product or gross national product, rate of inflation, capital reinvestment, resource self-sufficiency and balance of payments position. The reporting, accounting and auditing standards of issuers may differ, in some cases significantly, from country to country in important respects and less information from country to country may be available to Investors in securities or other assets. Nationalization, expropriation or confiscatory taxation, currency blockage, political changes, government regulation, political or social instability or diplomatic developments could affect adversely the economy of a country or the Sub-fund's investments in such country. In the event of expropriation, nationalization or other confiscation, the Sub-fund could lose its entire investment in the country involved. In addition, laws in countries governing business organizations, bankruptcy and insolvency may provide limited protection to security holders such as a Sub-fund. In this context special attention is given to the following regions/countries: (1) Emerging and less developed markets, (2) Chinese markets, and (3) Indian Markets.

Risk relating to small / mid cap companies

A Sub-fund may invest in securities of small and/or mid-capped companies. Investing in these securities may expose a Sub-fund to risks such as greater market price volatility, less publicly available information, a lower degree of liquidity in the markets of these securities and greater vulnerability to fluctuations in the economic cycle.

Emerging and less developed markets risk

In emerging and less developed markets the legal, judicial and regulatory infrastructure is still developing and there may be legal uncertainty both for local market participants and their overseas counterparts. Some markets may carry higher risks for Investors who should therefore ensure that, before investing, they understand the risks involved and are satisfied that despite the substantial risk of loss of investment, their investment is suitable as part of their portfolio.

Investors should recognize that the potential social, political and economic instability of some of the African, frontier, emerging and Eastern European countries certain Sub-funds intend to invest in, could impact the value and liquidity of the investments of these Sub-funds. Furthermore, investments in some countries may be subject to currency risk as currencies have often experienced periods of weakness or repeated devaluations. Also, investments in emerging markets may be subject to a higher volatility.

More specifically, Investors should consider the following risk warnings if they invest in Sub-funds investing in African, frontier, emerging markets or newly industrialized countries:

- economic and/or political instability could lead to legal, fiscal and regulatory changes or the reversal of legal/fiscal/regulatory/market reforms. Assets could be compulsorily acquired without adequate compensation;
- the interpretation and application of decrees and legislative acts can be often contradictory and uncertain, particularly in respect of matters relating to taxation;
- the accounting and audit systems may not accord with international standards;
 - less developed custody and settlement system in safekeeping of securities as well as in the registration of assets, where registrars are not always subject to effective government supervision;
- conversion into a foreign currency or transfer from some markets of proceeds received from the sale of securities cannot be guaranteed. The value of the currency in some markets, in relation to other currencies, may decline as such the value of the investment is adversely affected;
- the securities markets of some countries lack the liquidity, efficiency, regulatory and supervisory controls of more developed markets and lack of liquidity may adversely affect the value or ease of disposal of assets;

January 2023 55 / 1075

in some markets, there may be no secure method of delivery against payment which would avoid exposure to counterparty
risk. It may be necessary to make payment on a purchase or delivery on a sale before receipt of the securities or, as the case
may be, sale proceeds.

Currently certain markets in Russia, Africa, frontier, emerging and other Eastern European countries do not qualify as Regulated Markets under the investment restrictions and therefore, investments in securities dealt on such markets are subject to the 10% limit set forth under restriction I. (2) of APPENDIX II — INVESTMENT RESTRICTIONS.

The Moscow Exchange MICEX – RTS can be considered as a Regulated Market. Accordingly, the 10% limit generally applicable to securities which are listed or traded on markets in Russia will not apply to investments in securities listed or traded on the Moscow Exchange MICEX – RTS. However, the risk warnings regarding investments in emerging and less developed markets will continue to apply to all investments in Russia.

Given the political and market environment as of the date of this Prospectus, no investments in Russia are contemplated. If and as soon as conditions for investment in Russia return to acceptable (and if considered in the interest of Investors), the Management Company or the Portfolio Manager may seek exposure to Russia and Russian issuers.

Chinese markets risks

China A-shares

Some Sub-funds may invest directly or indirectly in the Chinese domestic securities market. These securities include China A-shares. China A-shares are shares issued by companies incorporated in the People's Republic of China ("PRC") and listed on the PRC stock exchanges, traded in the lawful currency of PRC and available for investment by domestic (Chinese) investors, holders of QFII licenses and quota, holders of RQFII licenses and quota and via stock connect programmes (for a limited set of China A-shares) ("Stock Connect"). Other than the risks mentioned under section "Emerging and less developed markets risk" above, investments in China A shares are subject to additional risks:

General risks

Stock exchanges in the PRC on which China A-shares are traded are at a developing stage. Market volatility in the China A-share market may result in prices of securities traded on such markets fluctuating significantly resulting in substantial changes in the Share price of the relevant Sub-fund(s). In addition, market conditions and/or the application of the rules and regulations (e.g. the (voluntary) suspension of trading in any security) may increase liquidity- and valuation risk. No assurance can, therefore, be given that the investment objective of the Sub-funds will be achieved. It cannot be guaranteed either that the value of a Share in a Sub-fund will not fall below its value at the time of acquisition.

Sub-funds, by obtaining exposure to China A-shares, are subject to the following restrictions:

- (a) shares held by a single foreign investor (such as the relevant Sub-fund) investing through a QFII, RQFII or through the Stock Connect in a listed company should not exceed 10 per cent of the total issued shares of such listed company; and
- (b) total China A-shares held by all foreign investors who make investment through QFIIs, RQFIIs or through the Stock Connect in a listed company should not exceed 30 per cent of the total issued shares of such listed company.

As there are limits on the total China A-shares held by all foreign investors in one listed company in the PRC, the capacity of the relevant Sub-fund to make investments in China A-shares will be affected by the activities of all other foreign investors investing in the same listed company. Where those limits are reached, no further purchase of those shares will be permitted until the holding is reduced below the threshold and if the thresholds are exceeded, the relevant issuer of the China A-shares may sell those shares to ensure compliance with Chinese law which may mean that the relevant China A-shares are sold at a loss. The Sub-funds which invest in China A-shares may be adversely affected as a result.

Investments via the QFII Quota of the QFII Holder / RQFII Quota of the RQFII Holder

Investments in China A-shares using the QFII quota of the QFII Holder and/or the RQFII quota of the RQFII Holder carry increased risks, most notably liquidity, regulatory, quota, custody and broker risks.

Liquidity risk

Investments via the QFII program are subject to an initial lock-up period. For the avoidance of doubt, the initial one year lock-up period for the relevant Sub-fund's appointed QFII Holder's investments in China A-shares through its QFII quota has now lapsed. It is possible that the QFII Holder may apply for additional QFII quota(s) and, upon obtaining this, allocate it to the Sub-fund(s). Thus assets of the Sub-fund in the PRC attributable to such additional quotas may be subject to another initial lock-up period. Further, under the QFII regulations, there are foreign exchange control restrictions imposed on the repatriation of funds by the QFII Holder. After the initial lock-up period or any additional lock-up period (if any), the QFII Holder may repatriate capital,

January 2023 56 / 1075

dividends, interest and profit from the PRC, however any such repatriation is subject to a cumulative limit (currently of 20 per cent per month) of the total onshore assets managed by the QFII Holder as a QFII as at the end of the previous year, as stipulated by SAFE. It is currently expected that such repatriation limit will be applied across all the assets managed by the QFII Holder as a QFII, including without limitation the assets attributable to the relevant Sub-fund(s), other clients of or other investment funds managed by the same QFII Holder and the proprietary assets of the QFII Holder. Thus, repatriation requests made by such other entities may have an impact on the repatriation of the relevant Sub-fund's assets. The net realized profits generated from investments via the QFII quota for the account of the relevant Sub-fund may be repatriated out of the PRC after the completion of the audit of such net realized profits by a PRC registered accountant and the issuance of the tax payment certificate. Process of repatriations of investment capital and net realized profits may be delayed due to any delay in the approval process of the SAFE, in completion of such audit by the PRC registered accountant or in the issuance of the tax payment certificate which may be beyond the control of the Management Company or the Portfolio Managers. Counterparty risk arises from transactions taking place free-of-payment (i.e. effectively the time lag between the payment and the delivery of shares) and being only done through a single broker per market.

Regulatory risks

The current QFII and /or RQFII policies and QFII and/or RQFII Regulations which regulate investments in the PRC are relatively new, novel in nature and may be subject to change, which may take retrospective effect. The application and interpretation of the QFII and RQFII Regulations are relatively untested and there is limited certainty as to how they will be applied. In addition, there can be no assurance that the QFII and/or RQFII Regulations will not be abolished. The relevant Sub-fund, which invests in the PRC markets through the QFII Quota of the QFII Holder or through the RQFII Quota of the RQFII Holder, may be adversely affected as a result of such changes.

The Sub-fund may suffer substantial losses in case the approval of the QFII Holder and/or RQFII Holder is being revoked/terminated or the quota of the QFII Holder and/or RQFII Holder is being revoked/terminated or otherwise invalidated as the Sub-fund may be prohibited from trading the relevant securities and repatriation of the Sub-fund's monies.

QFII / RQFII quota risk

If there is insufficient QFII and/or RQFII quota allocated for the Sub-fund to invest in China A-shares, the Sub-fund's ability to access the China A-shares market will be adversely affected and hence the Sub-fund's ability to achieve its investment objective could be negatively affected. It is possible that a Sub-fund may not be able to accept additional subscriptions due to this limitation.

QFII / RQFII custody risks and PRC broker risks

The Depositary, the QFII Holder and the RQFII Holder have appointed a QFII PRC Custodian and a RQFII PRC Custodian (together referred to as "PRC Custodians") in the PRC as the custodian in respect of the QFII and RQFII securities, pursuant to relevant laws and regulations.

Securities including China A-Shares or other permissible investments will be maintained by the PRC Custodians pursuant to PRC regulations through securities accounts with China Securities Depository and Clearing Corporation Limited ("ChinaClear") or such other relevant depositories in such name as may be permitted or required in accordance with PRC law.

According to the QFII/RQFII Regulations and market practice, the securities and cash accounts for a fund in the PRC are to be maintained in the name of "the full name of the QFII Holder - the name of the Sub-fund" and "the full name of the RQFII Holder-the name of the Sub-fund". Moreover, given that pursuant to the QFII/RQFII Regulations, the QFII Holder and the RQFII Holder will be the party entitled to the securities (albeit that this entitlement does not constitute an ownership interest), such QFII and/or RQFII securities of a Sub-fund may be vulnerable to a claim by a liquidator of the QFII Holder and/or the RQFII Holder and may not be as well protected as if they were registered solely in the name of a Sub-fund concerned. In particular, there is a risk that creditors of the QFII Holder and/or the RQFII Holder may incorrectly assume that a Sub-fund's assets belong to the QFII Holder and/or the RQFII Holder and such creditors may seek to gain control of a Sub-fund's assets to meet the QFII Holder and/or the RQFII Holder's liabilities owed to such creditors.

Investors should note that cash deposited in the cash account of a Sub-fund concerned with the PRC Custodians will not be segregated but will be a debt owing from the PRC Custodian to a Sub-fund as a depositor.

Such cash will be co-mingled with cash belonging to other clients of the PRC Custodians. In the event of bankruptcy or liquidation of (one of) the PRC Custodians, a Sub-fund concerned will not have any proprietary rights to the cash deposited in such cash account, and a Fund will become an unsecured creditor of the PRC Custodians. The Sub-fund concerned may face difficulty and/or encounter delays in recovering such debt, or may not be able to recover it in full or at all, in which case the Sub-fund will suffer losses.

The QFII Holder and RQFII Holder also select brokers to execute transactions for a Sub-fund in the PRC markets. The QFII Holder

January 2023 57 / 1075

and RQFII Holder can appoint up to three brokers per market (the Shanghai Stock Exchange and the Shenzhen Stock Exchange). Should, for any reason, a Sub-fund's ability to use the relevant brokers be affected; this could disrupt the operations of a Sub-fund. A Sub-fund may also incur losses due to the acts or omissions of either the relevant brokers or the PRC Custodians in the execution or settlement of any transaction or in the transfer of any funds or securities. Subject to the applicable laws and regulations in the PRC, the Depositary will make arrangements to ensure that the PRC Custodians has appropriate procedures to properly safe-keep a Sub-fund's assets.

In the event of any default or disqualification from performing its obligations of either the relevant broker or (one of) the PRC Custodians (directly or through its delegate) in the execution or settlement of any transaction or in the transfer of any funds or securities in the PRC, a Sub-fund may encounter delays in recovering their assets and may suffer substantial losses which may in turn adversely impact the net asset value of such Sub-fund.

Investments via Stock Connect

Stock Connect is a programme consisting of a securities trading and clearing linked program with the aim to give investors direct access to certain eligible China A-shares.

Stock Connect is novel in nature and the relevant regulations are untested and subject to change. There is no certainty as to how they will be applied.

At the date of this Prospectus, the Shanghai-Hong Kong Stock Connect programme and the Shenzhen-Hong Kong Stock Connect programme are operational. The Shanghai – Hong Kong Stock Connect Program is a securities trading and clearing linked program developed by The Stock Exchange of Hong Kong Limited ("SEHK"), Shanghai Stock Exchange ("SSE"), the Hong Kong Securities Clearing Company Limited ("HKSCC") and ChinaClear. The Shenzhen-Hong Kong Stock Connect programme is a securities trading and clearing linked program developed by SEHK, the Shenzhen Stock Exchange ("SZSE"), HKSCC and ChinaClear. The use of Stock Connect may be subject to additional risks and limitations:

Regulatory setup

A leading principal of trading securities through Stock Connect is that the laws, rules and regulations of the home market of the applicable securities shall apply to investors in such securities. Therefore, for the relevant Sub-funds that invest in Chinese Ashares via Stock Connect, the PRC is the home market. As such, the laws, rules and regulations of the PRC regarding Stock Connect must be observed by the relevant Sub-funds. If such laws, rules and regulations are breached, the SSE and the SZSE have the power to carry out an investigation and may require SEHK participants to provide information about a Sub-fund and to assist in investigations. In addition to the above, also certain Hong Kong legal and regulatory requirements will continue to apply when trading via Stock Connect.

Quota limitations

Stock Connect is subject to quota limitations which may restrict the relevant Sub-fund's ability to invest in China A-shares through the programme on a timely basis and as a result, the Sub-fund's ability to access the China A-shares market (and hence to pursue its investment strategy) will be adversely affected. Also, it should be noted that the regulations are untested and there is no certainty as to how they will be applied. Moreover, the current regulations are subject to change. There can be no assurance that Stock Connect will not be abolished. The Sub-funds which invest in China A-shares through Stock Connect may be adversely affected as a result of such changes.

Limitation on compensation

The investments in China A-shares under Stock Connect will not be covered by the Hong Kong's Investor Compensation Fund, nor are these investments protected by the China Securities Investor Protection Fund in the PRC.

Beneficial Ownership risks / custodial setup

The safekeeping of the China A-shares involves a three tier structure in which the (sub-)custodian of the relevant Sub-fund holds the shares with the HKSCC, which holds a nominee account with ChinaClear. As the nominee, the HKSCC is under no obligation to take any legal action or court proceedings to enforce the rights of the relevant Sub-fund(s). Furthermore, the HKSCC is not the beneficial owner of the securities, so the risk exists that the concept of beneficial ownership in mainland China will not be recognized and acted upon if the situation requires.

Investors should be aware that the Sub-funds which invest in China A-shares through Stock Connect will not hold any physical China A-shares as these are only issued in scripless form when being traded through Stock Connect. Further information on the custody set-up relating to the Stock Connect is available upon request at the registered office of the Company.

Restrictions on trading days

Due to the differences in trading days as the Stock Connect operates only on days when both the PRC and Hong Kong markets are open for trading and when banks in both markets are open on the corresponding settlement days, the relevant Sub-fund

January 2023 58 / 1075

may be subject to a risk of price fluctuations in China A-shares on a day that the PRC market is open for trading but the Hong Kong market is closed.

Suspension risk

The SEHK, SZSE and SSE reserve the right to suspend trading if necessary for ensuring an orderly and fair market and managing risks prudently which would adversely affect the relevant Sub-fund's ability to access the PRC market.

Trading restrictions

PRC regulations require that before an investor sells any share, there should be sufficient shares in the account; otherwise the SSE and SZSE will reject the sell order concerned. SEHK will carry out pre-trade checking on China A-shares sell orders of its participants (i.e. the stock brokers) to ensure there is no over-selling. In addition, stocks may be recalled from the scope of eligible stocks for trading via the Stock Connect. This may adversely affect the investment portfolio or strategies of the relevant Sub-fund.

Clearing and settlement risk

The Sub-fund's ability to invest through Stock Connect is subject to the performance by HKSCC of its obligations and any failure or delay by HKSCC may result in the failure of settlement, or loss of China A-shares. Should the remote event of a default of ChinaClear occur and ChinaClear be declared as a defaulter, HKSCC's liabilities will be limited to assisting clearing participants in pursuing their claims against ChinaClear. HKSCC will in good faith, seek recovery of the outstanding stocks and monies from ChinaClear through available legal channels or through ChinaClear's liquidation. In the above events, the Sub-fund may suffer delay in the recovery process or may not be able to fully recover its losses from ChinaClear.

Operational risk It should also be noted that any investment through Stock Connect is premised on the functioning of the operational systems of the relevant market participants and is therefore subject to the operational risk in terms of meeting certain information technology capability, risk management and other requirements as may be specified by the relevant exchange and/or clearing house.

As cross-border routing is required by Stock Connect, the implementation of new information technology systems such as the "new order routing system", are set up by the SEHK and market participants. Investors should be aware that it cannot be ensured that the systems of the SEHK and market participants will function properly or will continue to be adapted to changes and developments in both markets. In the event of any failure of a system to function properly, trading in both markets through the program could be disrupted. A Sub-fund's ability to access the China A-share market (and hence to pursue their investment strategy) could be adversely affected by such an operational failure.

Taxation risk

Sub-funds investing in Chinese A-shares can be subject to Chinese withholding tax on dividends. It cannot be excluded that the Sub-funds investing in China A-shares through Stock Connect may be subject to new portfolio fees and tax concerned with income arising from stock transfers which are yet to be determined by the relevant authorities in addition to paying trading fees and stamp duties in connection with China A-share trading.

Risk associated with small and midcap A-shares

Mainly via the SZSE, the relevant Sub-funds are able to invest in shares of small and midcap companies. These investments may result in significant losses for a Sub-fund as these small and midcap companies are usually of emerging nature with a smaller operating scale. Hence they may be subject to higher volatility in share prices and fluctuations in liquidity and may have higher risks and turnover ratios. Also, it may be more common and faster for these small- and midcap companies to delist. It may have an adverse impact on the Sub-fund if the company that it invests in is delisted.

RMB Currency and Exchange risk

Since 2005, the on-shore Renminbi (CNY) exchange rate is no longer pegged to the USD. CNY has now moved to a managed floating exchange rate based on market supply and demand with reference to a basket of foreign currencies. The daily trading price of the CNY against other major currencies in the inter-bank foreign exchange market is allowed to float within a narrow band around the central parity published by the People's Republic of China.

RMB convertibility from offshore RMB (CNH) to onshore RMB (CNY) is a managed currency process subject to foreign exchange control policies of and repatriation restrictions imposed by the Chinese government in coordination with the Hong Kong Monetary Authority (HKMA). The value of CNH could differ, perhaps significantly, from that of CNY due to a number of factors including without limitation those foreign exchange control policies and repatriation restrictions.

Since 2005, foreign exchange control policies pursued by the Chinese government have resulted in the general appreciation of RMB (both CNH and CNY). This appreciation may or may not continue and there can be no assurance that RMB will not be subject to devaluation at some point. The RMB Hedged Share Classes participate in the CNH market, which allows investors to

January 2023 59 / 1075

freely transact CNH outside of mainland China. The RMB Hedged Share Classes will have no requirement to remit CNH to CNY.

Foreign Exchange risk

Through the QFII Holder's QFII quota, the RQFII Holder's RQFII quota and Stock Connect, certain Sub-funds may invest in China A-shares and financial instruments issued by China-related companies. Sub-funds and/or its Share Classes that are not denominated in RMB but in e.g. US dollars or Euro may need to convert e.g. USD/EUR to RMB (on-shore Renminbi (CNY) and/or offshore Renminbi (CNH)) in order to invest. To meet redemption requests, these Sub-funds may need to convert the RMB sale proceeds back to e.g. USD / EUR. These Sub-funds may incur costs as a result of the conversion and are subject to currency conversion risk. Investment in such Sub-fund or distribution payments from such Sub-funds, if any, will be subject to fluctuations in the exchange rates, as well as prices of the Sub-funds' assets. In general, the performance of these Sub-funds will be affected by such exchange rate movements. Further, the on-shore Renminbi (CNY) is not freely convertible and is subject to policies of exchange controls and repatriation restrictions which may be changed from time to time. There is no assurance that RMB will not be subject to devaluation or revaluation or that shortages in the availability of foreign currency will not develop.

Fiscal risk

The tax laws, regulations and practice in the PRC are constantly changing, and they may be changed with retrospective effect. In addition, although specific administrative rules governing taxes on capital gains derived by from the trading of China A-shares prior to 17 November 2014 have yet to be announced, gradually more details of such capital gains tax become available. As long as all details are not clear and final, any provision for taxation made by the relevant Sub-funds may be excessive or inadequate to meet final PRC tax liabilities on capital gains derived from indirect and direct China A-shares investments. Any excessive provision or inadequate provision for such taxation may impact the performance and hence the net asset value of the Sub-funds during the period of such excessive or inadequate provision. Consequently, investors may be advantaged or disadvantaged depending upon the final outcome of how capital gains from indirect and direct China A-shares investments will be taxed, the level of tax provision and when the investors subscribed and/or redeemed their units in/from the Sub-fund.

Gains derived from the trading of PRC equity investments (including China A-shares) will be temporarily exempt from PRC corporate income tax, individual income tax and business tax effective from 17 November 2014. However, Hong Kong and overseas investors (such as the Sub-funds) are required to pay tax on dividends and/or bonus shares at the rate of 10% which will be withheld and paid to the relevant authority by the listed companies. The Sub-funds which invest in China A-shares may be adversely affected as a result.

China Interbank Bond Market Risks

The China bond market is made up of the interbank bond market and the exchange listed bond market. The China Interbank Bond Market ("CIBM") is an OTC market established in 1997. Currently, more than 90% of CNY bond trading activity takes place in the CIBM, and the main products traded in this market include government bonds, central bank papers, policy bank bonds and corporate bonds.

The CIBM is in a stage of development and the market capitalization and trading volume may be lower than those of the more developed markets. Market volatility and potential lack of liquidity due to low trading volume may result in prices of debt securities traded on such market fluctuating significantly. Funds investing in such market are therefore subject to liquidity and volatility risks and may suffer losses in trading PRC bonds. The bid and offer spreads of the prices of the PRC bonds may be large, and the relevant Sub-funds may therefore incur significant trading and realization costs and may even suffer losses when selling such investments.

To the extent that a Sub-fund transacts in the CIBM in the PRC, the Sub-fund may also be exposed to risks associated with settlement procedures and default of counterparties. The counterparty which has entered into a transaction with the Sub-fund may default in its obligation to settle the transaction by delivery of the relevant security or by payment for value.

The CIBM is also subject to regulatory risks.

Bond Connect

Some Sub-Funds may, in accordance with their investment policy, invest in the CIBM via Bond Connect. "Bond Connect" refers to a bond trading link between the PRC and Hong Kong which allows foreign institutional investors to invest in onshore Chinese bonds and other debt instruments traded on the CIBM. Bond Connect provides foreign institutional investors a more streamlined access to the CIBM. Under the prevailing regulations in mainland China, eligible foreign investors will be allowed to invest in the bonds circulated in the CIBM through the northbound trading of the Bond Connect ("Northbound Trading Link"). There will be no investment quota for the Northbound Trading Link.

In addition to the risks mentioned under section "Emerging and less developed markets risk", investments carried out via Bond Connect can also be subject to the following risks:

January 2023 60 / 1075

Legal risk

Pursuant to the prevailing regulations in mainland China an offshore custody agent recognized by the Hong Kong Monetary Authority (currently, the Central Moneymarkets Unit) shall open omnibus nominee accounts with the onshore custody agent recognized by the People's Bank of China (currently recognized onshore custody agents are the China Securities Depository & Clearing Co., Ltd and Interbank Clearing Company Limited). All bond purchases via the Bond Connect route will be held onshore by custody agents recognized by the People's Bank of China. All bonds traded by eligible foreign investors will be registered in the name of Central Moneymarkets Unit, which will hold such bonds as a nominee owner while recognizing the overseas investor as the beneficial owner. This structure may impose a legal risk for the Sub-fund(s).

For investments via Bond Connect, the relevant filings, registration with the People's Bank of China and account opening have to be carried out via an onshore settlement agent, offshore custody agent, registration agent or other third parties (as the case may be). As such, the Sub-funds are subject to the risks of default or errors or omissions on the part of such third parties.

As the legal structure of these Chinese counterparties are untested, it is unclear how the default of a counterparty will be settled. In the absence of legal ownership, a default of one of these counterparties, in any form, may impact the Sub-fund(s) adversely.

Liquidity risk

By investing in CIBM via Bond Connect, the Sub-Fund(s) may be subject to the risk of delays inherent to order placing and/or settlement systems. Trading through Bond Connect can only be undertaken on days when markets (and banks) in both the PRC and Hong Kong are open on the corresponding execution and settlements dates. Accordingly, the Sub-fund(s) may not be able to buy or sell at the desired time and price.

Operational risks

Investing in the CIBM via Bond Connect entails making use of recently developed trading platforms and operational systems. Due to the novelty of these platforms and systems, operational issues may occur. No assurance can be given that these systems and platforms will not be subject to changes which may adversely impact the Sub-funds.

Regulatory risks

The current regulation which applies to investments via Bond Connect is relative new in nature and may be subject to change which potentially take retrospective effect. Therefore, investments carried out via Bond Connect may be subject to regulatory risk.

Investors should be aware that when relevant mainland Chinese authorities suspend account opening or trading on the CIBM, the Sub-funds' ability to invest in the CIBM will be adversely affected. In such event, the Sub-fund's ability to achieve its investment objective will be negatively affected.

Taxation risk

There is no specific written guidance by the mainland China tax authorities on the treatment of income tax and other tax categories payable in respect of trading in the CIBM by eligible foreign institutional investors via the Bond Connect.

i) Operational risk

The operational infrastructure which is used by the Company carries the inherent risk of potential losses due to, among other things processes, systems, staff and external events.

j) Other risks

Valuation risk

The assets in the Sub-funds are subject to valuation risk. This entails the financial risk that an asset is mispriced. Valuation risk can stem from incorrect data or financial modelling.

For derivatives valuation risk can arise out of different permitted valuation methods and the inability of derivatives to correlate perfectly with underlying securities, rates and indices. Many derivatives, in particular over-the-counter derivatives, are complex and often valued subjectively and the valuation can only be provided by a limited number of market professionals which often are acting as counterparties to the transaction to be valued, which may prejudice the independence of such valuations. Inaccurate valuations can result in increased cash payment requirements to counterparties or a loss of value of a Sub-fund.

Fiscal risk

During the existence of the Sub-funds, the applicable tax regime may change such that a favorable circumstance at the time of subscription could later become less favorable, whether or not with retroactive effect.

January 2023 61 / 1075



Some of the Sub-funds may be subject to withholding and other taxes. Tax law and regulations of any country are constantly changing, and they may be changed with retrospective effect. The interpretation and applicability of the tax law and regulations by tax authorities in some jurisdictions are not as consistent and transparent as those of more developed nations, and may vary from region to region.

Investors should be aware that foreign exchange inflows and outflows for the Brazilian market are subject to IOF tax (Tax on Financial Operations) as detailed in the Brazilian Presidential Decree no. 6.306/10 and as amended from time to time. The application of the IOF tax will reduce the Net Asset Value per Share.

A number of important fiscal aspects of the Sub-funds are described in the chapter on "Taxation". The Company expressly advises (potential) Shareholders to consult their own tax adviser in order to obtain advice about the fiscal implications associated with any investment in any of the Sub-funds before investing.

Outsourcing risk

The risk of outsourcing activities is that a third party may not comply with its obligations, notwithstanding existing agreements.

Model risk

Some Sub-funds apply models to make investment decisions. Model risk occurs when a model does not perform in accordance with its design. Model risk can materialise due to inaccurate data, model programming errors, technical errors or misinterpretation of the model results. Sub-funds that make use of models in their investment process or other processes, are subject to model risk.

FATCA related risks

Although the Company will be required to comply with obligations set forth under Luxembourg regulations and will attempt to satisfy any obligations until such regulations are in force and to avoid the imposition of any FATCA penalty withholding, no assurance can be given that the Company will be able to achieve this and/or satisfy such FATCA obligations. If the Company becomes subject to a FATCA penalty withholding as a result of the FATCA regime, the value of the Shares held by Shareholders may suffer material losses.

Prospective Investors should read the entire Prospectus and consult with their legal, tax and financial advisers before making any decision to invest in any Sub-fund. Moreover, the attention of the Investors is drawn to the fact that the Sub-funds may use derivative instruments. These instruments may present a leverage effect, which will increase the Sub-fund's sensitivity to market fluctuations. Refer to Appendix III Financial Risk Management for information about the global exposure per Sub-fund.

January 2023 62 / 1075

APPENDICES

APPENDIX I — INFORMATION PER SUB-FUND

1. Global Equity Sub-funds

a) Robeco BP Global Premium Equities

Investment policy

Objective

The aim of the Sub-fund is to provide long term capital growth while at the same time promoting certain ESG (i.e. Environmental, Social and corporate Governance) characteristics and integrating sustainability risks in the investment process.

Strategy

The Sub-fund will take exposure of at least two-thirds of its total assets to equities of companies all over the world. This Sub-fund is an all cap fund, which may invest in large cap companies, as well as, small/mid cap companies. The reference to "Premium" in the name of the Sub-fund refers primarily to the fact that the Sub-fund aims to capture a higher performance by also investing in small/mid cap companies next to large cap companies and also refers to the Sub-fund's aim for a higher performance by focusing on companies with attractive value characteristics, strong business fundamentals and improving momentum.

The Sub-fund will focus on investing in companies with attractive value characteristics (undervalued), strong business fundamentals (high returns on invested capital) and improving momentum (improving trends/rising earnings). The Sub-fund will take exposure of at least two-thirds of its total assets to equities of companies that mainly operate in mature economies (developed markets). The Sub-fund promotes environmental and/or social characteristics within the meaning of Article 8 of the Regulation (EU) 2019/2088 of 27 November 2019 on sustainability-related disclosures in the financial sector. The Sub-fund strives for economic results, while at the same time taking into account environmental, social and governance characteristics which are further explained in Appendix VIII.

The Sub-fund is actively managed. The investment policy is not constrained by a benchmark but the Sub-fund may use a benchmark index in its marketing materials for comparison purposes. Part of the stocks selected will be components of the benchmark, but stocks outside the benchmark may be selected too. The Portfolio Manager may use its discretion to invest in companies or sectors not included in the benchmark based upon opportunities found through fundamental research.

The investment strategy aims to outperform the benchmark over the long run. The Sub-fund can deviate substantially from the issuer, country and sector weightings of the benchmark. There are no restrictions on the deviation from the benchmark.

The benchmark is a broad market weighted index that is not consistent with the environmental, social and governance characteristics promoted by the Sub-fund.

Financial Instruments and Investment Restrictions With due consideration given to the investment restrictions and to the extent permitted by the applicable legislation, the Sub-fund may invest in equities, convertible bonds, bonds issued and/or guaranteed by government, public or local authority with a minimum rating of investment grade or higher, non-government bonds, units of UCITS and/or other UCIs and derivatives to achieve the investment goals of the Sub-fund.

The Sub-fund may also invest in money market instruments, bank deposits (other than deposits at sight) and other eligible liquid assets for treasury purposes and in case of unfavourable market conditions.

The Sub-fund may hold up to 20% of its net assets in ancillary liquid assets (bank deposits at sight, such as cash held in current accounts). Under exceptionally unfavourable market conditions and if justified in the interest of the Shareholders, the Sub-fund may temporarily exceed the aforementioned limit for investment in ancillary liquid assets and other liquid instruments.

Exchange traded and over-the-counter derivatives are permitted, including but not limited to futures, swaps, options and currency forwards. Whilst the Sub-fund may use derivatives extensively for investment purposes as well as for hedging and efficient portfolio management, it does not intend

January 2023 63 / 1075

to utilize derivatives extensively for such purposes. The Sub-fund does not however use a specific derivatives strategy but will use derivatives non-extensively for investment purposes in accordance with its investment policies and for efficiently managing the investments of the Sub-fund.

Currency

The Sub-fund is exposed to the exchange rate movements of the currencies in which the assets of the Sub-fund are denominated.

Profile of the typical Investor

The Sub-fund is suitable for Investors who seek ESG considerations to be integrated as binding element in the investment process, while still seeking optimum returns.

This Sub-fund is suitable for Investors who see funds as a convenient way of participating in capital market developments. It is also suitable for informed and/or experienced Investors wishing to attain defined investment objectives. The Sub-fund does not provide a capital guarantee. The Investor must be able to accept volatility. This Sub-fund is suitable for Investors who can afford to set aside the capital for at least 5-7 years. It can accommodate the investment objective of capital growth, income and/or portfolio diversification.

Please note that such information is provided for reference only and Investors should consider their own circumstances, including without limitation, their own risk tolerance level, financial circumstance, investment objective etc., before making any investment decisions. If in doubt, Investors should seek professional advice.

Risk profile of the Sub-fund

The investments in equity of companies may involve risks (for example linked to transferable securities and stock markets), such as exchange rates and volatility risks. The Sub-fund's investments are subject to market fluctuations. No assurance can, therefore, be given that the Sub-fund's investment objective will be achieved. It cannot be guaranteed either that the value of a Share in the Sub-fund will not fall below its value at the time of acquisition.

The sustainability risk profile can be split into different sustainability risk sources and expressed using five categories, ranging from (1) very low risk till (5) very high risk. The risk classification relates to both the probability and potential negative impact of sustainability risk on the portfolio return. The classification relates to the portfolio only: there is no comparison to any benchmark.

Robeco distinguishes between sustainability risk of companies and governments. For companies, there is a total risk classification, a classification of environmental risks, a classification of social risks, and a classification of governance risk. The classifications are based on a variety of Environmental, Social, and Governance (ESG) issues provided by a third party that is specialized in the assessment of sustainability risks. The classification provides an indication of the probability and potential impact of an ESG event in the period of one year.

Community Birls	1//	1	M 11'	1111.	M - m - 11! l-
Company Risk	Very Low	Low	Medium	High	very High
Sustainability Risk (Overall)		X			
Environmental Risk		Χ			
Social Risk			Χ		
Governance Risk		Χ			

Robeco makes use of a climate risk metric provided by a third party specialized in climate risk. Based on a 1.5-degrees decarbonization pathway, the potential impact of climate transition risk is estimated. This is a reflection of the potential decarbonization costs for the next 80 years, of which the heavy point is estimated to be approximately in 15 years. This impact on return is compared to the market risk profile of the fund and turned into risk classification.

Company Risk	Very Low	Low	Medium	High	Very High
Climate Transition Risk	Χ				

January 2023 64 / 1075

Climate change leads to extreme weather events that may have a negative economic impact on investments. Based on a climate risk model provided by a third party specialized in climate risk, the physical risks that the portfolio is most vulnerable to are assessed. This Sub-fund's primary physical risks are (1) Extreme heat, (2) Coastal Flooding, and (3) Tropical Cyclone.

Climate risk models are complex and surrounded by a high degree of uncertainty as result of assumptions and availability of data. As result, a change in the methodology may lead to a change in the risk classification. The climate risk model assesses the potential costs for decarbonizing for companies. Active policies and ambitions of companies are not taken into account contrary to the 'ESG' scores that focus on policies and ambitions.

Risk considerations for the Sub-fund

Investors should note that, in addition to the above mentioned risks, the Sub-fund may use derivatives as part of its investment strategy and such investments are inherently volatile and the Sub-fund could potentially be exposed to additional risks and costs should the market move against it. Such market conditions could mean that Investors could, in certain circumstances, face minimal or no returns, or may even suffer a loss on such investments.

The investment risk will be measured using quantitative techniques. The investment risk of using derivatives is also incorporated in these quantitative techniques. For more information regarding e.g. the exposure calculation method, the maximum leverage or the expected levels of leverage as a result of the use of derivatives as well as a brief explanation as to the basis for such calculation, please consult APPENDIX III — RISK MANAGEMENT PROCESS.

Portfolio Manager

The Management Company has appointed Boston Partners Global Investors Inc. as Portfolio Manager. Boston Partners Global Investors Inc. is in charge of the day-to-day management of the assets of the Sub-fund. The agreement with Boston Partners Global Investors Inc. shall terminate immediately on termination of the Management Company Services Agreement. The reference to "BP" in the name of the Sub-fund is to "Boston Partners" which is a short name of Boston Partners Global Investors Inc.

Base currency

EUR

Type of Currency Hedged Share Classes (H)

Portfolio Hedge

Issue date

13 December 2004

Share Classes	Management fee	Service fee	Туре	Performance Fee portion	
Regular share classes					
Class A	1.50%	0.16%	Accumulating	N/A	
Class AH	1.50%	0.16%	Accumulating	N/A	
Class A1	1.50%	0.16%	Distributing	N/A	
Class A1H	1.50%	0.16%	Distributing	N/A	
Class B	1.25%	0.16%	Distributing	N/A	
Class BH	1.25%	0.16%	Distributing	N/A	
Class D	1.25%	0.16%	Accumulating	N/A	
Class DH	1.25%	0.16%	Accumulating	N/A	
Class D2	1.50%	0.16%	Accumulating	N/A	_
Class D2H	1.50%	0.16%	Accumulating	N/A	
Class D3	1.50%	0.16%	Distributing	N/A	
Class D3H	1.50%	0.16%	Distributing	N/A	
Class E	1.25%	0.16%	Distributing	N/A	
Class EH	1.25%	0.16%	Distributing	N/A	
Class M	2.25%	0.16%	Accumulating	N/A	
Class MH	2.25%	0.16%	Accumulating	N/A	
Class M2	2.50%	0.16%	Accumulating	N/A	
Class M2H	2.50%	0.16%	Accumulating	N/A	
Class M3	2.50%	0.16%	Distributing	N/A	
Class M3H	2.50%	0.16%	Distributing	N/A	
Privileged share classes					

January 2023 65 / 1075

Class C	0.63%	0.16%	Distributing	N/A	
Class CH	0.63%	0.16%	Distributing	N/A	
Class Cx	0.63%	0.16%	Distributing	N/A	
Class CxH	0.63%	0.16%	Distributing	N/A	
Class F	0.63%	0.16%	Accumulating	N/A	
Class FH	0.63%	0.16%	Accumulating	N/A	
Class G	0.63%	0.16%	Distributing	N/A	
Class GH	0.63%	0.16%	Distributing	N/A	
Class F	0.63%	0.16%	Accumulating	N/A	
Class FH	0.63%	0.16%	Accumulating	N/A	
Institutional share classes			9		
Class I	0.68%	0.12%	Accumulating	N/A	
Class IH	0.68%	0.12%	Accumulating	N/A	
Class IB	0.68%	0.12%	Distributing	N/A	
Class IBx	0.68%	0.12%	Distributing	N/A	
Class IBH	0.68%	0.12%	Distributing	N/A	
Class IBxH	0.68%	0.12%	Distributing	N/A	
Class IE	0.68%	0.12%	Distributing	N/A	
Class IEH	0.68%	0.12%	Distributing	N/A	
Class K	0.68%	0.12%	Accumulating	N/A	
Class KE	0.63%	0.12%	Distributing	N/A	
Class Y	0.68%	0.12%	Accumulating	N/A	
Class YH	0.68%	0.12%	Accumulating	N/A	
Class Z	0.00%	0.00%	Accumulating	N/A	
Class ZH	0.00%	0.00%	Accumulating	N/A	
Class ZB	0.00%	0.00%	Distributing	N/A	
Class ZBH	0.00%	0.00%	Distributing	N/A	

See Section 3.1 for a more detailed description of all Fees and Expenses.

January 2023 66 / 1075

b) Robeco QI Global Conservative Equities

Investment policy

Objective

The aim of the Sub-fund is to provide long term capital growth while at the same time aiming for a better sustainability profile compared to the Benchmark by promoting certain ESG (i.e. Environmental, Social and corporate Governance) characteristics and integrating sustainability risks in the investment process.

Strategy

The Sub-fund will take exposure of at least two-thirds of its total assets to equities of companies all over the world. The Sub-fund will focus on investing in equities that show lower expected volatility than average global equity. Conservative stands for the focus on equity with lower expected volatility.

The Sub-fund promotes environmental and/or social characteristics within the meaning of Article 8 of the Regulation (EU) 2019/2088 of 27 November 2019 on sustainability-related disclosures in the financial sector. The Sub-fund strives for economic results, while at the same time taking into account environmental, social and governance characteristics which are further explained in Appendix VIII.

The Sub-fund is actively managed. The majority of stocks selected will be components of the Benchmark, but stocks outside the Benchmark may be selected too. The Sub-fund can deviate substantially from the weightings of the Benchmark. The Sub-fund aims to achieve returns equal to, or greater than, those on the Benchmark with lower expected downside risk, whilst still controlling relative risk through the applications of limits (on countries and sectors) to the extent of deviation from the Benchmark.

The Benchmark is a broad market weighted index that is not consistent with the environmental, social and governance characteristics promoted by the Sub-fund.

Financial Instruments and Investment Restrictions With due consideration given to the investment restrictions and to the extent permitted by the applicable legislation, the Sub-fund may invest in equities, convertible bonds, securities issued and/or guaranteed by government, public or local authority with a minimum rating of investment grade, non-government bonds and derivatives to achieve the investment goals of the Sub-fund.

The Sub-fund may also invest in money market instruments, bank deposits (other than deposits at sight) and other eligible liquid assets for treasury purposes and in case of unfavourable market conditions.

The Sub-fund may hold up to 20% of its net assets in ancillary liquid assets (bank deposits at sight, such as cash held in current accounts). Under exceptionally unfavourable market conditions and if justified in the interest of the Shareholders, the Sub-fund may temporarily exceed the aforementioned limit for investment in ancillary liquid assets and other liquid instruments.

For the purpose of gaining exposure to shares of companies of the People's Republic of China ("PRC") listed in China, the Sub-fund may invest up to 10% of its net assets in China A-shares (via RQFII and/or QFII and/or Stock Connect programmes) and China B-shares issued by companies in the PRC and listed on PRC stock exchanges. At least one month's prior notice will be given to Investors if the Sub-fund intends to invest more than 10% of its net assets in China A-shares and China B-shares and the Prospectus will be updated accordingly.

The Sub-fund may invest up to 10% of its total assets in other UCIs and/or UCITS that may be managed by an Affiliated Entity and/or Shares in Sub-funds of the Company.

Exchange traded and over-the-counter derivatives are permitted, including but not limited to futures, swaps and currency forwards. Whilst the Sub-fund may use derivatives extensively for investment purposes as well as for hedging and efficient portfolio management, it does not intend to utilize derivatives extensively for such purposes. The Sub-fund does not however use a specific derivatives strategy but will use derivatives non-extensively for investment purposes in accordance with its investment policies and for efficiently managing the investments of the Sub-fund.

The Sub-fund will not invest directly in:

- options, and
- swaptions.

Currency

The Sub-fund is exposed to the exchange rate movements of the currencies in which the assets of the Sub-fund are denominated.

January 2023 67 / 1075

Profile of the typical Investor

The Sub-fund is suitable for Investors who want ESG considerations to be integrated as binding element in the investment process, but also to make a contribution to an environmental objective e.g. environmental footprint reduction, in addition to creating returns. It is also suitable for informed and/or experienced Investors wishing to attain defined investment objectives. The Subfund does not provide a capital guarantee. The Investor must be able to accept volatility. This Subfund is suitable for Investors who can afford to set aside the capital for at least 5-7 years. It can accommodate the investment objective of capital growth, income and/or portfolio diversification.

Please note that such information is provided for reference only and Investors should consider their own circumstances, including without limitation, their own risk tolerance level, financial circumstance, investment objective etc., before making any investment decisions. If in doubt, Investors should seek professional advice.

Risk profile of the Sub-fund

In emerging and less developed markets the legal, judicial and regulatory infrastructure are still developing and there may be legal uncertainty both for local market participants and their overseas counterparts. Some markets may carry higher risks for Investors who should therefore ensure that, before investing, they understand the risks involved and are satisfied that despite the substantial risk of loss of investment, their investment is suitable as part of their portfolio.

This Sub-fund might invest in China A-shares. Investments in China A-shares carry increased risks, most notably liquidity and credit risks. For further information on these risks, Investors should refer to the heading "Chinese markets risks" under "Section 4 — Risk Considerations" above.

The investments in equity of companies may involve risks (for example linked to transferable securities and stock markets), such as exchange rates and volatility risks. The Sub-fund's investments are subject to market fluctuations. No assurance can, therefore, be given that the Sub-fund's investment objective will be achieved. It cannot be guaranteed either that the value of a Share in the Sub-fund will not fall below its value at the time of acquisition.

The sustainability risk profile can be split into different sustainability risk sources and expressed using five categories, ranging from (1) very low risk till (5) very high risk. The risk classification relates to both the probability and potential negative impact of sustainability risk on the portfolio return. The classification relates to the portfolio only: there is no comparison to any benchmark.

Robeco distinguishes between sustainability risk of companies and governments. For companies, there is a total risk classification, a classification of environmental risks, a classification of social risks, and a classification of governance risk. The classifications are based on a variety of Environmental, Social, and Governance (ESG) issues provided by a third party that is specialized in the assessment of sustainability risks. The classification provides an indication of the probability and potential impact of an ESG event in the period of one year.

Company Risk	Very Low	Low	Medium	High	Very High
Sustainability Risk (Overall)		Χ			
Environmental Risk	Χ				
Social Risk			Χ		
Governance Risk		Χ			

Robeco makes use of a climate risk metric provided by a third party specialized in climate risk. Based on a 1.5-degrees decarbonization pathway, the potential impact of climate transition risk is estimated. This is a reflection of the potential decarbonization costs for the next 80 years, of which the heavy point is estimated to be approximately in 15 years. This impact on return is compared to the market risk profile of the fund and turned into risk classification.

Company Risk	Very Low	Low	Medium	High	Very High
Climate Transition Risk		Х			

January 2023 68 / 1075

Climate change leads to extreme weather events that may have a negative economic impact on investments. Based on a climate risk model provided by a third party specialized in climate risk, the physical risks that the portfolio is most vulnerable to are assessed. This Sub-fund's primary physical risks are (1) Extreme Heat, (2) Coastal Flooding, and (3) Tropical Cyclone.

Climate risk models are complex and surrounded by a high degree of uncertainty as result of assumptions and availability of data. As result, a change in the methodology may lead to a change in the risk classification. The climate risk model assesses the potential costs for decarbonizing for companies. Active policies and ambitions of companies are not taken into account contrary to the 'ESG' scores that focus on policies and ambitions.

Risk considerations for the Sub-fund

Investors should note that, in addition to the above mentioned risks, the Sub-fund may use derivatives as part of its investment strategy and such investments are inherently volatile and the Sub-fund could potentially be exposed to additional risks and costs should the market move against it. Such market conditions could mean that Investors could, in certain circumstances, face minimal or no returns, or may even suffer a loss on such investments.

The investment risk will be measured using quantitative techniques. The investment risk of using derivatives is also incorporated in these quantitative techniques. For more information regarding e.g. the exposure calculation method, the maximum leverage or the expected levels of leverage as a result of the use of derivatives as well as a brief explanation as to the basis for such calculation, please consult APPENDIX III — RISK MANAGEMENT PROCESS.

Base currency

EUR

Type of Currency Hedged Share Classes (H) Portfolio Hedge

Issue date

14 December 2011

Share Classes	Management fee	Service fee	Туре	Performance Fee portion	
Regular share classes					
Class A	1.50%	0.16%	Accumulating	N/A	
Class AH	1.50%	0.16%	Accumulating	N/A	
Class A1	1.50%	0.16%	Distributing	N/A	
Class A1H	1.50%	0.16%	Distributing	N/A	
Class B*	0.80%	0.16%	Distributing	N/A	
Class Ba*	0.80%	0.16%	Distributing	N/A	
Class BH*	0.80%	0.16%	Distributing	N/A	
Class BaH*	0.80%	0.16%	Distributing	N/A	
Class D	0.80%	0.16%	Accumulating	N/A	
Class DH	0.80%	0.16%	Accumulating	N/A	
Class D2	1.50%	0.16%	Accumulating	N/A	
Class D2H	1.50%	0.16%	Accumulating	N/A	
Class D3	1.50%	0.16%	Distributing	N/A	
Class D3H	1.50%	0.16%	Distributing	N/A	
Class E*	0.80%	0.16%	Distributing	N/A	
Class EH*	0.80%	0.16%	Distributing	N/A	
Class M	2.25%	0.16%	Accumulating	N/A	
Class MH	2.25%	0.16%	Accumulating	N/A	
Class M2	1.75%	0.16%	Accumulating	N/A	
Class M2H	1.75%	0.16%	Accumulating	N/A	
Class M3	2.50%	0.16%	Distributing	N/A	
Class M3H	2.50%	0.16%	Distributing	N/A	
Privileged share classes					
Class C*	0.40%	0.16%	Distributing	N/A	
Class CH*	0.40%	0.16%	Distributing	N/A	
Class Cx	0.40%	0.16%	Distributing	N/A	
Class CxH	0.40%	0.16%	Distributing	N/A	
Class F	0.40%	0.16%	Accumulating	N/A	

January 2023 69 / 1075

Class FH	0.40%	0.16%	Accumulating	N/A	
Class G*	0.40%	0.16%	Distributing	N/A	
Class GH*	0.40%	0.16%	Distributing	N/A	
Institutional share classes					
Class I	0.45%	0.12%	Accumulating	N/A	
Class IH	0.45%	0.12%	Accumulating	N/A	
Class IB	0.45%	0.12%	Distributing	N/A	
Class IBx	0.45%	0.12%	Distributing	N/A	
Class IBH	0.45%	0.12%	Distributing	N/A	
Class IBxH	0.45%	0.12%	Distributing	N/A	
Class IE	0.45%	0.12%	Distributing	N/A	
Class Z	0.00%	0.00%	Accumulating	N/A	
Class ZH	0.00%	0.00%	Accumulating	N/A	
Class ZB	0.00%	0.00%	Distributing	N/A	
Class ZBH	0.00%	0.00%	Distributing	N/A	

^{*}For promotional purposes, these Share Classes may be referred to as "Robeco Global Conservative High Dividend Equities" in marketing material for Investors.

See Section 3.1 for a more detailed description of all Fees and Expenses.

January 2023 70 / 1075

c) Robeco Sustainable Global Stars Equities

Investment policy

Objective

The aim of the Sub-fund is to provide long term capital growth while at the same time aiming for a better sustainability profile compared to the Benchmark by promoting certain ESG (i.e. Environmental, Social and corporate Governance) characteristics and integrating sustainability risks in the investment process. The Sub-fund also aims for an improved environmental footprint compared to the Benchmark.

Strategy

The Sub-fund will take exposure of at least two-thirds of its total assets to equities of companies all over the world. The Sub-fund will take exposure of at least two-thirds of its total assets to equities of companies that mainly operate in mature economies (developed markets). The Sub-fund's portfolio has a focused, concentrated portfolio with a small number of larger bets.

The Sub-fund promotes environmental and/or social characteristics within the meaning of Article 8 of the Regulation (EU) 2019/2088 of 27 November 2019 on sustainability-related disclosures in the financial sector. The Sub-fund strives for economic results, while at the same time taking into account environmental, social and governance characteristics which are further explained in Appendix VIII.

The Sub-fund is actively managed. The majority of stocks selected will be components of the Benchmark, but stocks outside the Benchmark may be selected too. The Sub-fund can deviate substantially from the weightings of the Benchmark. The Sub-fund aims to outperform the Benchmark over the long run, whilst still controlling relative risk through the applications of limits (on currencies) to the extent of deviation from the Benchmark. This will consequently limit the deviation of the performance relative to the Benchmark.

The Benchmark is a broad market weighted index that is not consistent with the environmental, social and governance characteristics promoted by the Sub-fund.

Financial Instruments and Investment Restrictions

With due consideration given to the investment restrictions and to the extent permitted by the applicable legislation, the Sub-fund may invest in equities, convertible bonds, bonds, units of UCITS and/or other UCIs and derivatives to achieve the investment goals of the Sub-fund.

The Sub-fund may also invest in money market instruments, bank deposits (other than deposits at sight) and other eligible liquid assets for treasury purposes and in case of unfavourable market conditions.

The Sub-fund may hold up to 20% of its net assets in ancillary liquid assets (bank deposits at sight, such as cash held in current accounts). Under exceptionally unfavourable market conditions and if justified in the interest of the Shareholders, the Sub-fund may temporarily exceed the aforementioned limit for investment in ancillary liquid assets and other liquid instruments.

Exchange traded and over-the-counter derivatives are permitted, including but not limited to futures, swaps and currency forwards. Whilst the Sub-fund may use derivatives extensively for investment purposes as well as for hedging and efficient portfolio management, it does not intend to utilize derivatives extensively for such purposes. The Sub-fund does not however use a specific derivatives strategy but will use derivatives non-extensively for investment purposes in accordance with its investment policies and for efficiently managing the investments of the Sub-fund.

The Sub-fund will not invest directly in:

- options, and
- swaptions.

Currency

The Sub-fund aims to align the currency exposure of the Sub-fund with the Benchmark including through the use of derivatives.

Profile of the typical Investor

The Sub-fund is suitable for Investors who want ESG considerations to be integrated as binding element in the investment process, but also to make a contribution to an environmental objective e.g. environmental footprint reduction, in addition to creating returns. This Sub-fund is suitable for Investors who see funds as a convenient way of participating in capital market developments. It is also suitable for informed and/or experienced Investors wishing to attain defined investment objectives. The Sub-fund does not provide a capital guarantee. The Investor must be able to accept volatility. This Sub-fund is suitable for Investors who can afford to set aside the capital for at least 5-

January 2023 71 / 1075

7 years. It can accommodate the investment objective of capital growth, income and/or portfolio diversification.

Please note that such information is provided for reference only and Investors should consider their own circumstances, including without limitation, their own risk tolerance level, financial circumstance, investment objective etc., before making any investment decisions. If in doubt, Investors should seek professional advice.

Risk profile of the Sub-fund

The investments in equity of companies may involve risks (for example linked to transferable securities and stock markets), such as exchange rates and volatility risks. The Sub-fund's investments are subject to market fluctuations. No assurance can, therefore, be given that the Sub-fund's investment objective will be achieved. It cannot be guaranteed either that the value of a Share in the Sub-fund will not fall below its value at the time of acquisition.

The sustainability risk profile can be split into different sustainability risk sources and expressed using five categories, ranging from (1) very low risk till (5) very high risk. The risk classification relates to both the probability and potential negative impact of sustainability risk on the portfolio return. The classification relates to the portfolio only: there is no comparison to any benchmark.

Robeco distinguishes between sustainability risk of companies and governments. For companies, there is a total risk classification, a classification of environmental risks, a classification of social risks, and a classification of governance risk. The classifications are based on a variety of Environmental, Social, and Governance (ESG) issues provided by a third party that is specialized in the assessment of sustainability risks. The classification provides an indication of the probability and potential impact of an ESG event in the period of one year.

Company Risk	Very Low	Low	Medium	High	Very High
Sustainability Risk (Overall)		Χ			
Environmental Risk	Χ				
Social Risk		Χ			
Governance Risk		Χ			

Robeco makes use of a climate risk metric provided by a third party specialized in climate risk. Based on a 1.5-degrees decarbonization pathway, the potential impact of climate transition risk is estimated. This is a reflection of the potential decarbonization costs for the next 80 years, of which the heavy point is estimated to be approximately in 15 years. This impact on return is compared to the market risk profile of the fund and turned into risk classification.

Company Risk	Very Low	Low	Medium	High	Very High
Climate Transition Risk	Χ				

Climate change leads to extreme weather events that may have a negative economic impact on investments. Based on a climate risk model provided by a third party specialized in climate risk, the physical risks that the portfolio is most vulnerable to are assessed. This Sub-fund's primary physical risks are (1) Extreme Heat, (2) Coastal Flooding, and (3) Tropical Cyclone.

Climate risk models are complex and surrounded by a high degree of uncertainty as result of assumptions and availability of data. As result, a change in the methodology may lead to a change in the risk classification. The climate risk model assesses the potential costs for decarbonizing for companies. Active policies and ambitions of companies are not taken into account contrary to the 'ESG' scores that focus on policies and ambitions.

Risk considerations for the Sub-fund

Investors should note that, in addition to the above mentioned risks, the Sub-fund may use derivatives as part of its investment strategy and such investments are inherently volatile and the Sub-fund could potentially be exposed to additional risks and costs should the market move

January 2023 72 / 1075

against it. Such market conditions could mean that Investors could, in certain circumstances, face minimal or no returns, or may even suffer a loss on such investments.

The investment risk will be measured using quantitative techniques. The investment risk of using derivatives is also incorporated in these quantitative techniques. For more information regarding e.g. the exposure calculation method, the maximum leverage or the expected levels of leverage as a result of the use of derivatives as well as a brief explanation as to the basis for such calculation, please consult APPENDIX III — RISK MANAGEMENT PROCESS.

Base currency

EUR

Type of Currency Hedged Share Classes (H) Portfolio Hedge

Issue date

10 November 2008

Share Classes	Management fee	Service fee	Туре	Performance Fee portion	
Regular share classes					
Class A	1.50%	0.16%	Accumulating	15%	
Class AH	1.50%	0.16%	Accumulating	15%	
Class A1	1.50%	0.16%	Distributing	15%	
Class A1H	1.50%	0.16%	Distributing	15%	
Class B	1.25%	0.16%	Distributing	15%	
Class BH	1.25%	0.16%	Distributing	15%	
Class D	1.25%	0.16%	Accumulating	15%	
Class DH	1.25%	0.16%	Accumulating	15%	
Class DL	1.50%	0.16%	Accumulating	N/A	
Class D2	1.50%	0.16%	Accumulating	15%	
Class D2H	1.50%	0.16%	Accumulating	15%	
Class D3	1.50%	0.16%	Distributing	15%	
Class D3H	1.50%	0.16%	Distributing	15%	
Class E	1.25%	0.16%	Distributing	15%	
Class EH	1.25%	0.16%	Distributing	15%	
Class M	2.25%	0.16%	Accumulating	15%	
Class MH	2.25%	0.16%	Accumulating	15%	
Class M2	2.50%	0.16%	Accumulating	15%	
Class M2H	2.50%	0.16%	Accumulating	15%	
Class M3	2.50%	0.16%	Distributing	15%	
Class M3H	2.50%	0.16%	Distributing	15%	
Privileged share classes					
Class C	0.63%	0.16%	Distributing	15%	
Class CH	0.63%	0.16%	Distributing	15%	
Class Cx	0.63%	0.16%	Distributing	15%	
Class CxH	0.63%	0.16%	Distributing	15%	
Class F	0.63%	0.16%	Accumulating	15%	
Class FH	0.63%	0.16%	Accumulating	15%	
Class FL	0.83%	0.16%	Accumulating	N/A	
Class G	0.63%	0.16%	Distributing	15%	
Class GH	0.63%	0.16%	Distributing	15%	
Institutional share classes					
Class I	0.68%	0.12%	Accumulating	15%	
Class IH	0.68%	0.12%	Accumulating	15%	
Class IL	0.88%	0.12%	Accumulating	N/A	
Class IB	0.68%	0.12%	Distributing	15%	
Class IBx	0.68%	0.12%	Distributing	15%	
Class IBH	0.68%	0.12%	Distributing	15%	
Class IBxH	0.68%	0.12%	Distributing	15%	
Class IE	0.68%	0.12%	Distributing	15%	
Class K	0.88%	0.12%	Accumulating	N/A	
Class KH	0.88%	0.12%	Accumulating	N/A	
Class KE	0.88%	0.12%	Distributing	N/A	

January 2023 73 / 1075



Class Z	0.00%	0.00%	Accumulating	N/A	
Class ZH	0.00%	0.00%	Accumulating	N/A	
Class ZB	0.00%	0.00%	Distributing	N/A	
Class ZBH	0.00%	0.00%	Distributing	N/A	

In addition, the Management Company is entitled to charge a Performance Fee to the applicable Share Classes of this Sub-fund. The Index is the MSCI World Index-net.

For further details, please consult Section 3.1 Fees and Expenses and APPENDIX $V-PERFORMANCE\ FEE$. Please see above the Performance Fee portion.

January 2023 74 / 1075

d) Robeco Emerging Stars Equities

Investment policy

Objective

The aim of the Sub-fund is to provide long term capital growth while at the same time promoting certain ESG (i.e. Environmental, Social and corporate Governance) characteristics and integrating sustainability risks in the investment process.

Strategy

The Sub-fund will take exposure of at least two thirds of its total assets to equities of companies incorporated or exercising a preponderant part of their economic activities in Emerging Countries. The Robeco Emerging Stars Equities portfolio has a focused, concentrated portfolio with a small number of larger bets.

The Sub-fund promotes environmental and/or social characteristics within the meaning of Article 8 of the Regulation (EU) 2019/2088 of 27 November 2019 on sustainability-related disclosures in the financial sector. The Sub-fund strives for economic results, while at the same time taking into account environmental, social and governance characteristics which are further explained in Appendix VIII.

The Sub-fund is actively managed. The majority of stocks selected will be components of the Benchmark, but stocks outside the Benchmark may be selected too. The Sub-fund can deviate substantially from the weightings of the Benchmark. The Sub-fund aims to outperform the Benchmark over the long run, whilst still controlling relative risk through the applications of limits (on VaR Ratio) to the extent of deviation from the Benchmark. This will consequently limit the deviation of the performance relative to the Benchmark.

The Benchmark is a broad market weighted index that is not consistent with the environmental, social and governance characteristics promoted by the Sub-fund.

Financial Instruments and Investment Restrictions With due consideration given to the investment restrictions and to the extent permitted by the applicable legislation, the Sub-fund may invest in equities, convertible bonds, bonds, units of UCITS and/or other UCIs and derivatives to achieve the investment goals of the Sub-fund.

The Sub-fund may also invest in money market instruments, bank deposits (other than deposits at sight) and other eligible liquid assets for treasury purposes and in case of unfavourable market conditions.

The Sub-fund may hold up to 20% of its net assets in ancillary liquid assets (bank deposits at sight, such as cash held in current accounts). Under exceptionally unfavourable market conditions and if justified in the interest of the Shareholders, the Sub-fund may temporarily exceed the aforementioned limit for investment in ancillary liquid assets and other liquid instruments.

Except for a maximum of 10% of its net assets (as permitted by investment restriction I (2) in Appendix II), the Sub-fund will (without limiting the possibility to invest in compliance with its investment policy in assets referred to under investment restrictions I (1) c), d), e) and f)) only invest in transferable securities and money market instruments traded or listed on markets falling under investment restrictions I (1) a) and b).

For the purpose of gaining exposure to shares of companies of the People's Republic of China ("PRC") listed in China, the Sub-fund may invest up to 30% of its net assets in China A-shares (via RQFII and/or QFII and/or Stock Connect programmes) and China B-shares issued by companies in the PRC and listed on PRC stock exchanges. At least one month's prior notice will be given to Investors if the Sub-fund intends to invest more than 30% of its net assets in China A-shares and China B-shares and the Prospectus will be updated accordingly.

Exchange traded and over-the-counter derivatives are permitted, including but not limited to futures, swaps and currency forwards. Whilst the Sub-fund may use derivatives extensively for investment purposes as well as for hedging and efficient portfolio management, it does not intend to utilize derivatives extensively for such purposes. The Sub-fund does not however use a specific derivatives strategy but will use derivatives non-extensively for investment purposes in accordance with its investment policies and for efficiently managing the investments of the Sub-fund.

The Sub-fund will not invest directly in:

- options, and
- swaptions.

January 2023 75 / 1075



Currency

The Sub-fund is exposed to the exchange rate movements of the currencies in which the assets of the Sub-fund are denominated. For the management of the Sub-fund, expectations of currency returns will be taken into consideration when making country allocations/stock selection decisions.

Profile of the typical Investor

The Sub-fund is suitable for Investors who seek ESG considerations to be integrated as binding element in the investment process, while still seeking optimum returns. This Sub-fund is suitable for Investors who see funds as a convenient way of participating in capital market developments. It is also suitable for informed and/or experienced Investors wishing to attain defined investment objectives. The Sub-fund does not provide a capital guarantee. The Investor must be able to accept substantial volatility. This Subfund is suitable for Investors who can afford to set aside the capital for at least 5-7 years. It can accommodate the investment objective of capital growth, income and/or portfolio diversification.

Please note that such information is provided for reference only and Investors should consider their own circumstances, including without limitation, their own risk tolerance level, financial circumstance, investment objective etc., before making any investment decisions. If in doubt, Investors should seek professional advice.

Risk profile of the Sub-fund

In emerging and less developed markets the legal, judicial and regulatory infrastructure is still developing and there may be legal uncertainty both for local market participants and their overseas counterparts. Some markets may carry higher risks for Investors who should therefore ensure that, before investing, they understand the risks involved and are satisfied that despite the substantial risk of loss of investment, their investment is suitable as part of their portfolio.

This Sub-fund might invest in China A-shares. Investments in China A-shares carry increased risks, most notably liquidity and credit risks. For further information on these risks, Investors should refer to the heading "Chinese markets risks" under "Section 4 – Risk Considerations" above.

Also, the investments in equity of companies may involve risks (for example linked to transferable securities and stock markets), such as exchange rates and volatility risks. The Sub-fund's investments are subject to market fluctuations. No assurance can, therefore, be given that the Sub-fund's investment objective will be achieved. It cannot be guaranteed either that the value of a Share in the Sub-fund will not fall below its value at the time of acquisition.

The sustainability risk profile can be split into different sustainability risk sources and expressed using five categories, ranging from (1) very low risk till (5) very high risk. The risk classification relates to both the probability and potential negative impact of sustainability risk on the portfolio return. The classification relates to the portfolio only: there is no comparison to any benchmark.

Robeco distinguishes between sustainability risk of companies and governments. For companies, there is a total risk classification, a classification of environmental risks, a classification of social risks, and a classification of governance risk. The classifications are based on a variety of Environmental, Social, and Governance (ESG) issues provided by a third party that is specialized in the assessment of sustainability risks. The classification provides an indication of the probability and potential impact of an ESG event in the period of one year.

Company Risk	Very Low	Low	Medium	High	Very High
Sustainability Risk (Overall)			X		
Environmental Risk		Χ			
Social Risk			X		
Governance Risk			Χ		

Robeco makes use of a climate risk metric provided by a third party specialized in climate risk. Based on a 1.5-degrees decarbonization pathway, the potential impact of climate transition risk is estimated. This is a reflection of the potential decarbonization costs for the next 80 years, of which the heavy point is estimated to be approximately in 15 years. This impact on return is compared to the market risk profile of the fund and turned into risk classification.

January 2023 76 / 1075

Company Risk	Very Low	Low	Medium	High	Very High
Climate Transition Risk	Χ				

Climate change leads to extreme weather events that may have a negative economic impact on investments. Based on a climate risk model provided by a third party specialized in climate risk, the physical risks that the portfolio is most vulnerable to are assessed. This Sub-fund's primary physical risks are (1) Coastal Flooding, (2) Extreme Heat, and (3) Tropical Cyclone.

Climate risk models are complex and surrounded by a high degree of uncertainty as result of assumptions and availability of data. As result, a change in the methodology may lead to a change in the risk classification. The climate risk model assesses the potential costs for decarbonizing for companies. Active policies and ambitions of companies are not taken into account contrary to the 'ESG' scores that focus on policies and ambitions.

Risk considerations for the Subfund Investors should note that, in addition to the above mentioned risks, the Sub-fund may use derivatives as part of its investment strategy and such investments are inherently volatile and the Sub-fund could potentially be exposed to additional risks and costs should the market move against it. Such market conditions could mean that Investors could, in certain circumstances, face minimal or no returns, or may even suffer a loss on such investments.

The investment risk will be measured using quantitative techniques. The investment risk of using derivatives is also incorporated in these quantitative techniques. For more information regarding e.g. the exposure calculation method, the maximum leverage or the expected levels of leverage as a result of the use of derivatives as well as a brief explanation as to the basis for such calculation, please consult APPENDIX III — RISK MANAGEMENT PROCESS.

Base currency

EUR

Type of Currency Hedged Share Classes (H) Portfolio Hedge

Issue date

2 November 2006

Share Classes	Management fee	Service fee	Туре	Performance Fee portion	
Regular share classes					
Class A	1.50%	0.20%	Accumulating	15%	
Class AH	1.50%	0.20%	Accumulating	15%	
Class A1	1.50%	0.20%	Distributing	15%	
Class A1H	1.50%	0.20%	Distributing	15%	
Class B	1.50%	0.20%	Distributing	15%	
Class BH	1.50%	0.20%	Distributing	15%	
Class D	1.50%	0.20%	Accumulating	15%	
Class DH	1.50%	0.20%	Accumulating	15%	
Class DL	1.75%	0.20%	Accumulating	N/A	
Class D2	1.75%	0.20%	Accumulating	15%	
Class D2H	1.75%	0.20%	Accumulating	15%	
Class D3	1.75%	0.20%	Distributing	15%	
Class D3H	1.75%	0.20%	Distributing	15%	
Class E	1.50%	0.20%	Distributing	15%	
Class EH	1.50%	0.20%	Distributing	15%	
Class M	2.00%	0.20%	Accumulating	15%	
Class MH	2.00%	0.20%	Accumulating	15%	
Class ML	2.00%	0.20%	Accumulating	N/A	
Class M2	2.50%	0.20%	Accumulating	15%	
Class M2H	2.50%	0.20%	Accumulating	15%	
Class M3	2.50%	0.20%	Distributing	15%	
Class M3H	2.50%	0.20%	Distributing	15%	

January 2023 77 / 1075

Privileged share class	ses				
Class C	0.80%	0.20%	Distributing	15%	
Class CH	0.80%	0.20%	Distributing	15%	
Class Cx	0.80%	0.20%	Distributing	15%	
Class CxH	0.80%	0.20%	Distributing	15%	
Class F	0.80%	0.20%	Accumulating	15%	
Class FH	0.80%	0.20%	Accumulating	15%	
Class FL	0.98%	0.20%	Accumulating	N/A	
Class G	0.80%	0.20%	Distributing	15%	
Class GH	0.80%	0.20%	Distributing	15%	
Institutional share cla	asses				
Class I	0.80%	0.16%	Accumulating	15%	
Class IH	0.80%	0.16%	Accumulating	15%	
Class IL	1.00%	0.16%	Accumulating	N/A	
Class IHL	1.00%	0.16%	Accumulating	N/A	
Class IB	0.80%	0.16%	Distributing	15%	
Class IBx	0.80%	0.16%	Distributing	15%	
Class IBH	0.80%	0.16%	Distributing	15%	
Class IBxH	0.80%	0.16%	Distributing	15%	
Class IE	0.80%	0.16%	Distributing	15%	
Class K	0.52%	0.16%	Accumulating	N/A	
Class KH	0.52%	0.16%	Accumulating	N/A	
Class KE	0.52%	0.16%	Distributing	N/A	
Class Z	0.00%	0.00%	Accumulating	N/A	
Class ZH	0.00%	0.00%	Accumulating	N/A	
Class ZB	0.00%	0.00%	Distributing	N/A	
Class ZBH	0.00%	0.00%	Distributing	N/A	

In addition, the Management Company is entitled to charge a Performance Fee to the applicable Share Classes of the Sub-fund. The Index is the MSCI Emerging Markets Standard Index-net. For further details, please consult Section 3.1 Fees and Expenses and APPENDIX V — PERFORMANCE FEE. Please see above the Performance Fee portion.

January 2023 78 / 1075

e) Robeco Emerging Markets Equities

Investment policy

Objective

The aim of the Sub-fund is to provide long term capital growth while at the same time promoting certain ESG (i.e. Environmental, Social and corporate Governance) characteristics and integrating sustainability risks in the investment process.

Strategy

The Sub-fund will take exposure of at least two-thirds of the total assets of the Sub-fund to equities of companies incorporated or exercising a preponderant part of their economic activities in Emerging Countries.

The Sub-fund promotes environmental and/or social characteristics within the meaning of Article 8 of the Regulation (EU) 2019/2088 of 27 November 2019 on sustainability-related disclosures in the financial sector. The Sub-fund strives for economic results, while at the same time taking into account environmental, social and governance characteristics which are further explained in Appendix VIII.

The Sub-fund is actively managed. The majority of stocks selected will be components of the Benchmark, but stocks outside the Benchmark may be selected too. The Sub-fund can deviate substantially from the weightings of the Benchmark. The Sub-fund aims to outperform the Benchmark over the long run, whilst still controlling relative risk through the applications of limits (on countries and sectors) to the extent of deviation from the Benchmark. This will consequently limit the deviation of the performance relative to the Benchmark.

The Benchmark is a broad market weighted index that is not consistent with the environmental, social and governance characteristics promoted by the Sub-fund.

Financial Instruments and Investment Restrictions With due consideration given to the investment restrictions and to the extent permitted by the applicable legislation, the Sub-fund may invest in equities, convertible bonds, securities issued and/or guaranteed by government, public or local authority with a minimum rating of investment grade or higher, non-government bonds and derivatives to achieve the investment goals of the Sub-fund.

The Sub-fund may also invest in money market instruments, bank deposits (other than deposits at sight) and other eligible liquid assets for treasury purposes and in case of unfavourable market conditions.

The Sub-fund may hold up to 20% of its net assets in ancillary liquid assets (bank deposits at sight, such as cash held in current accounts). Under exceptionally unfavourable market conditions and if justified in the interest of the Shareholders, the Sub-fund may temporarily exceed the aforementioned limit for investment in ancillary liquid assets and other liquid instruments.

Except for a maximum of 10% of its net assets (as permitted by investment restriction I (2) in Appendix II), the Sub-fund will (without limiting the possibility to invest in compliance with its investment policy in assets referred to under investment restrictions I (1) c), d), e) and f)) only invest in transferable securities and money market instruments traded or listed on markets falling under investment restrictions I (1) a) and b).

For the purpose of gaining exposure to shares of companies of the People's Republic of China ("PRC") listed in China, the Sub-fund may invest up to 20% of its net assets in China A-shares (via RQFII and/or QFII and/or Stock Connect programmes) and China B-shares issued by companies in the PRC and listed on PRC stock exchanges. At least one month's prior notice will be given to Investors if the Sub-fund intends to invest more than 20% of its net assets in China A-shares and China B-shares and the Prospectus will be updated accordingly.

The Sub-fund may invest up to 10% of its total assets in other UCIs and/or UCITS that may be managed by an Affiliated Entity and/or Shares in Sub-funds of the Company.

Exchange traded and over-the-counter derivatives are permitted, including but not limited to futures, swaps and currency forwards. Whilst the Sub-fund may use derivatives extensively for investment purposes as well as for hedging and efficient portfolio management, it does not intend to utilize derivatives extensively for such purposes. The Sub-fund does not however use a specific derivatives strategy but will use derivatives non-extensively for investment purposes in accordance with its investment policies and for efficiently managing the investments of the Sub-fund.

The Sub-fund will not invest directly in:

options, and

January 2023 79 / 1075

- swaptions.

Currency

The Sub-fund is exposed to the exchange rate movements of the currencies in which the assets of the Sub-fund are denominated. For the management of the Sub-fund, expectations of currency returns will be taken into consideration when making country allocations/stock selection decisions.

Profile of the typical Investor

The Sub-fund is suitable for Investors who seek ESG considerations to be integrated as binding element in the investment process, while still seeking optimum returns. This Sub-fund is suitable for Investors who see funds as a convenient way of participating in capital market developments. It is also suitable for informed and/or experienced Investors wishing to attain defined investment objectives. The Sub-fund does not provide a capital guarantee. The Investor must be able to accept substantial volatility. This Subfund is suitable for Investors who can afford to set aside the capital for at least 5-7 years. It can accommodate the investment objective of capital growth, income and/or portfolio diversification.

Please note that such information is provided for reference only and Investors should consider their own circumstances, including without limitation, their own risk tolerance level, financial circumstance, investment objective etc., before making any investment decisions. If in doubt, Investors should seek professional advice.

Risk profile of the Sub-fund

In emerging and less developed markets the legal, judicial and regulatory infrastructure is still developing and there may be legal uncertainty both for local market participants and their overseas counterparts. Some markets may carry higher risks for Investors who should therefore ensure that, before investing, they understand the risks involved and are satisfied that despite the substantial risk of loss of investment, their investment is suitable as part of their portfolio.

This Sub-fund might invest in China A-shares. Investments in China A-shares carry increased risks, most notably liquidity and credit risks. For further information on these risks, Investors should refer to the heading "Chinese markets risks" under "Section 4 – Risk Considerations" above.

Also, the investments in equity of companies may involve risks (for example linked to transferable securities and stock markets), such as exchange rates and volatility risks. The Sub-fund's investments are subject to market fluctuations. No assurance can, therefore, be given that the Sub-fund's investment objective will be achieved. It cannot be guaranteed either that the value of a Share in the Sub-fund will not fall below its value at the time of acquisition.

The sustainability risk profile can be split into different sustainability risk sources and expressed using five categories, ranging from (1) very low risk till (5) very high risk. The risk classification relates to both the probability and potential negative impact of sustainability risk on the portfolio return. The classification relates to the portfolio only: there is no comparison to any benchmark.

Robeco distinguishes between sustainability risk of companies and governments. For companies, there is a total risk classification, a classification of environmental risks, a classification of social risks, and a classification of governance risk. The classifications are based on a variety of Environmental, Social, and Governance (ESG) issues provided by a third party that is specialized in the assessment of sustainability risks. The classification provides an indication of the probability and potential impact of an ESG event in the period of one year.

Company Risk	Very Low	Low	Medium	High	Very High
Sustainability Risk (Overall)			Χ		
Environmental Risk		Χ			
Social Risk			Χ		
Governance Risk			Χ		

Robeco makes use of a climate risk metric provided by a third party specialized in climate risk. Based on a 1.5-degrees decarbonization pathway, the potential impact of climate transition risk is estimated. This is a reflection of the potential decarbonization costs for the next 80 years, of which the heavy point is

January 2023 80 / 1075

estimated to be approximately in 15 years. This impact on return is compared to the market risk profile of the fund and turned into risk classification.

Company Risk	Very Low	Low	Medium	High	Very High
Climate Transition Risk	Χ				

Climate change leads to extreme weather events that may have a negative economic impact on investments. Based on a climate risk model provided by a third party specialized in climate risk, the physical risks that the portfolio is most vulnerable to are assessed. This Sub-fund's primary physical risks are (1) Coastal Flooding, (2) Extreme Heat, and (3) Tropical Cyclone.

Climate risk models are complex and surrounded by a high degree of uncertainty as result of assumptions and availability of data. As result, a change in the methodology may lead to a change in the risk classification. The climate risk model assesses the potential costs for decarbonizing for companies. Active policies and ambitions of companies are not taken into account contrary to the 'ESG' scores that focus on policies and ambitions.

Risk considerations for the Subfund Investors should note that, in addition to the above mentioned risks, the Sub-fund may use derivatives as part of its investment strategy and such investments are inherently volatile and the Sub-fund could potentially be exposed to additional risks and costs should the market move against it. Such market conditions could mean that Investors could, in certain circumstances, face minimal or no returns, or may even suffer a loss on such investments.

The investment risk will be measured using quantitative techniques. The investment risk of using derivatives is also incorporated in these quantitative techniques. For more information regarding e.g. the exposure calculation method, the maximum leverage or the expected levels of leverage as a result of the use of derivatives as well as a brief explanation as to the basis for such calculation, please consult APPENDIX III — RISK MANAGEMENT PROCESS.

Base currency

EUR

Type of Currency Hedged Share Classes (H) Portfolio Hedge

Issue date

17 April 1998

Share Classes	Management fee	Service fee	Туре	Performance Fee portion	
Regular share clas	ses				
Class A	1.75%	0.20%	Accumulating	N/A	
Class AH	1.75%	0.20%	Accumulating	N/A	
Class A1	1.75%	0.20%	Distributing	N/A	
Class A1H	1.75%	0.20%	Distributing	N/A	
Class B	1.50%	0.20%	Distributing	N/A	
Class Bx	1.50%	0.20%	Distributing	N/A	
Class D	1.50%	0.20%	Accumulating	N/A	
Class DH	1.50%	0.20%	Accumulating	N/A	
Class D2	1.75%	0.20%	Accumulating	N/A	
Class D2H	1.75%	0.20%	Accumulating	N/A	
Class D3	1.75%	0.20%	Distributing	N/A	
Class D3H	1.75%	0.20%	Distributing	N/A	
Class E	1.50%	0.20%	Distributing	N/A	
Class EH	1.50%	0.20%	Distributing	N/A	
Class M	2.00%	0.20%	Accumulating	N/A	
Class MB	2.00%	0.20%	Distributing	N/A	
Class MBx	2.00%	0.20%	Distributing	N/A	
Class MBxH	2.00%	0.20%	Distributing	N/A	
Class MH	2.00%	0.20%	Accumulating	N/A	

January 2023 81 / 1075

Class M2	2.50%	0.20%	Accumulating	N/A	
Class M2H	2.50%	0.20%	Accumulating	N/A	
Class M3	2.50%	0.20%	Distributina	N/A	
Class M3H	2.50%	0.20%	Distributina	N/A	
Privileged share classes				·	
Class C	0.80%	0.20%	Distributing	N/A	
Class CH	0.80%	0.20%	Distributing	N/A	
Class Cx	0.80%	0.20%	Distributing	N/A	
Class CxH	0.80%	0.20%	Distributing	N/A	
Class F	0.80%	0.20%	Accumulating	N/A	
Class FH	0.80%	0.20%	Accumulating	N/A	
Class G	0.80%	0.20%	Distributing	N/A	
Class GH	0.80%	0.20%	Distributing	N/A	
Institutional share class	ses				
Class I	0.80%	0.16%	Accumulating	N/A	
Class IH	0.80%	0.16%	Accumulating	N/A	
Class IB	0.80%	0.16%	Distributing	N/A	
Class IBx	0.80%	0.16%	Distributing	N/A	
Class IBH	0.80%	0.16%	Distributing	N/A	
Class IBxH	0.80%	0.16%	Distributing	N/A	
Class IE	0.80%	0.16%	Distributing	N/A	
Class IM	1.00%	0.16%	Accumulating	N/A	
Class IMB	1.00%	0.16%	Distributing	N/A	
Class IMH	1.00%	0.16%	Accumulating	N/A	
Class J	0.80%	0.16%	Accumulating	N/A	
Class Z	0.00%	0.00%	Accumulating	N/A	
Class ZH	0.00%	0.00%	Accumulating	N/A	
Class ZB	0.00%	0.00%	Distributing	N/A	
Class ZBH	0.00%	0.00%	Distributing	N/A	

See Section 3.1 for a more detailed description of all Fees and Expenses.

January 2023 82 / 1075

f) Robeco QI Emerging Markets Active Equities

Investment policy

Objective

The aim of the Sub-fund is to provide long term capital growth while at the same time aiming for a better sustainability profile compared to the Benchmark by promoting certain ESG (i.e. Environmental, Social and corporate Governance) characteristics and integrating sustainability risks in the investment process.

Strategy

The Sub-fund will take exposure of at least two-thirds of its total assets to equities of companies incorporated or exercising a preponderant part of their economic activities in Emerging Countries or other countries that are included in the Benchmark (MSCI Emerging Markets Standard Index).

The Sub-fund promotes environmental and/or social characteristics within the meaning of Article 8 of the Regulation (EU) 2019/2088 of 27 November 2019 on sustainability-related disclosures in the financial sector. The Sub-fund strives for economic results, while at the same time taking into account environmental, social and governance characteristics which are further explained in Appendix VIII.

The Sub-fund is actively managed. The Sub-fund uses a quantitative stock selection strategy which ranks stocks on their expected future relative performance using three factors: a strategy focusing on stocks with an attractive valuation (Value); a strategy focusing on stocks of companies with a medium term attractive performance trend (Momentum); and a strategy focusing on high quality equities, e.g. equity of companies with strong balance sheets and high profitability (Quality). The majority of stocks selected through this approach will be components of the Benchmark, but stocks outside the Benchmark may be selected too. The Sub-fund can deviate from the weightings of the Benchmark. Highly ranked stocks are overweighted against the Benchmark, whereas low-ranked stocks are underweighted, resulting in a well-diversified portfolio. The Sub-fund aims to outperform the Benchmark over the long run, whilst still controlling relative risk through the applications of limits (on countries and sectors) to the extent of deviation from the Benchmark. This will consequently limit the deviation of the performance relative to the Benchmark.

The Benchmark is a broad market weighted index that is not consistent with the environmental, social and governance characteristics promoted by the Sub-fund.

Financial Instruments and Investment Restrictions With due consideration given to the investment restrictions and to the extent permitted by the applicable legislation, the Sub-fund may invest in equities, convertible bonds, bonds and derivatives to achieve the investment goals of the Sub-fund.

The Sub-fund may also invest in money market instruments, bank deposits (other than deposits at sight) and other eligible liquid assets for treasury purposes and in case of unfavourable market conditions.

The Sub-fund may hold up to 20% of its net assets in ancillary liquid assets (bank deposits at sight, such as cash held in current accounts). Under exceptionally unfavourable market conditions and if justified in the interest of the Shareholders, the Sub-fund may temporarily exceed the aforementioned limit for investment in ancillary liquid assets and other liquid instruments.

For the purpose of gaining exposure to shares of companies of the People's Republic of China ("PRC") listed in China, the Sub-fund may invest up to 30% of its net assets in China A-shares (via RQFII and/or QFII and/or Stock Connect programmes) and China B-shares issued by companies in the PRC and listed on PRC stock exchanges. At least one month's prior notice will be given to Investors if the Sub-fund intends to invest more than 30% of its net assets in China A-shares and China B-shares and the Prospectus will be updated accordingly.

The Sub-fund may invest up to 10% of its total assets in other UCIs and/or UCITS that may be managed by an Affiliated Entity and/or Shares in Sub-funds of the Company.

Exchange traded and over-the-counter derivatives are permitted, including but not limited to futures, swaps and currency forwards. Whilst the Sub-fund may use derivatives extensively for investment purposes as well as for hedging and efficient portfolio management, it does not intend to utilize derivatives extensively for such purposes. The Sub-fund does not however use a specific derivatives strategy but will use derivatives non-extensively for investment purposes in accordance with its investment policies and for efficiently managing the investments of the Sub-fund.

The Sub-fund will not invest directly in:

- options, and

January 2023 83 / 1075

- swaptions.

Currency

The Sub-fund is exposed to the exchange rate movements of the currencies in which the assets of the Sub-fund are denominated.

Profile of the typical Investor

The Sub-fund is suitable for Investors who seek ESG considerations to be integrated as binding element in the investment process, while still seeking optimum returns. This Sub-fund is suitable for Investors who see funds as a convenient way of participating in capital market developments. It is also suitable for informed and/or experienced Investors wishing to attain defined investment objectives. The Sub-fund does not provide a capital guarantee. The Investor must be able to accept substantial volatility. This Subfund is suitable for Investors who can afford to set aside the capital for at least 5-7 years. It can accommodate the investment objective of capital growth, income and/or portfolio diversification.

Please note that such information is provided for reference only and Investors should consider their own circumstances, including without limitation, their own risk tolerance level, financial circumstance, investment objective etc., before making any investment decisions. If in doubt, Investors should seek professional advice.

Risk profile of the Sub-fund

In emerging and less developed markets the legal, judicial and regulatory infrastructure is still developing and there may be legal uncertainty both for local market participants and their overseas counterparts. Some markets may carry higher risks for Investors who should therefore ensure that, before investing, they understand the risks involved and are satisfied that despite the substantial risk of loss of investment, their investment is suitable as part of their portfolio.

This Sub-fund might invest in China A-shares. Investments in China A-shares carry increased risks, most notably liquidity and credit risks. For further information on these risks, Investors should refer to the heading "Chinese markets risks" under "Section 4 – Risk Considerations" above.

Also, the investments in equity of companies may involve risks (for example linked to transferable securities and stock markets), such as exchange rates and volatility risks. The Sub-fund's investments are subject to market fluctuations. No assurance can, therefore, be given that the Sub-fund's investment objective will be achieved. It cannot be guaranteed either that the value of a Share in the Sub-fund will not fall below its value at the time of acquisition.

The sustainability risk profile can be split into different sustainability risk sources and expressed using five categories, ranging from (1) very low risk till (5) very high risk. The risk classification relates to both the probability and potential negative impact of sustainability risk on the portfolio return. The classification relates to the portfolio only: there is no comparison to any benchmark.

Robeco distinguishes between sustainability risk of companies and governments. For companies, there is a total risk classification, a classification of environmental risks, a classification of social risks, and a classification of governance risk. The classifications are based on a variety of Environmental, Social, and Governance (ESG) issues provided by a third party that is specialized in the assessment of sustainability risks. The classification provides an indication of the probability and potential impact of an ESG event in the period of one year.

Company Risk	Very Low	Low	Medium	High	Very High
Sustainability Risk (Overall)			Χ		
Environmental Risk		Χ			
Social Risk			Χ		
Governance Risk			Χ		

Robeco makes use of a climate risk metric provided by a third party specialized in climate risk. Based on a 1.5-degrees decarbonization pathway, the potential impact of climate transition risk is estimated. This is a reflection of the potential decarbonization costs for the next 80 years, of which the heavy point is estimated to be approximately in 15 years. This impact on return is compared to the market risk profile of the fund and turned into risk classification.

January 2023 84 / 1075

Company Risk	Very Low	Low	Medium	High	Very High
Climate Transition Risk			Х		

Climate change leads to extreme weather events that may have a negative economic impact on investments. Based on a climate risk model provided by a third party specialized in climate risk, the physical risks that the portfolio is most vulnerable to are assessed. This Sub-fund's primary physical risks are (1) Extreme Heat, (2) Coastal Flooding, and (3) Tropical Cyclone.

Climate risk models are complex and surrounded by a high degree of uncertainty as result of assumptions and availability of data. As result, a change in the methodology may lead to a change in the risk classification. The climate risk model assesses the potential costs for decarbonizing for companies. Active policies and ambitions of companies are not taken into account contrary to the 'ESG' scores that focus on policies and ambitions.

Risk considerations for the Subfund Investors should note that, in addition to the above mentioned risks, the Sub-fund may use derivatives as part of its investment strategy and such investments are inherently volatile and the Sub-fund could potentially be exposed to additional risks and costs should the market move against it. Such market conditions could mean that Investors could, in certain circumstances, face minimal or no returns, or may even suffer a loss on such investments.

The investment risk will be measured using quantitative techniques. The investment risk of using derivatives is also incorporated in these quantitative techniques. For more information regarding e.g. the exposure calculation method, the maximum leverage or the expected levels of leverage as a result of the use of derivatives as well as a brief explanation as to the basis for such calculation, please consult APPENDIX III — RISK MANAGEMENT PROCESS.

Base currency

EUR

Type of Currency Hedged Share Classes (H) Portfolio Hedge

Issue date

29 January 2008

Share Classes	Management fee	Service fee	Туре	Performance Fee
				portion
Regular share classes	. =			
Class A	1.50%	0.20%	Accumulating	N/A
Class AH	1.50%	0.20%	Accumulating	N/A
Class A1	1.50%	0.20%	Distributing	N/A
Class A1H	1.50%	0.20%	Distributing	N/A
Class B	1.25%	0.20%	Distributing	N/A
Class BH	1.25%	0.20%	Distributing	N/A
Class Bx	1.25%	0.20%	Distributing	N/A
Class D	1.25%	0.20%	Accumulating	N/A
Class DH	1.25%	0.20%	Accumulating	N/A
Class D2	1.50%	0.20%	Accumulating	N/A
Class D2H	1.50%	0.20%	Accumulating	N/A
Class D3	1.50%	0.20%	Distributing	N/A
Class D3H	1.50%	0.20%	Distributing	N/A
Class DL	1.75%	0.20%	Accumulating	N/A
Class E	1.25%	0.20%	Distributing	N/A
Class EH	1.25%	0.20%	Distributing	N/A
Class M	2.00%	0.20%	Accumulating	N/A
Class MH	2.00%	0.20%	Accumulating	N/A
Class M2	2.50%	0.20%	Accumulating	N/A
Class M2H	2.50%	0.20%	Accumulating	N/A
Class M3	2.50%	0.20%	Distributing	N/A
Class M3H	2.50%	0.20%	Distributing	N/A

January 2023 85 / 1075

	2 2 2 2 4	51		
		i i i i i i i i i i i i i i i i i i i		
0.60%	0.20%	Distributing	N/A	
0.60%	0.20%	Distributing	N/A	
0.60%	0.20%	Distributing	N/A	
0.60%	0.20%	Accumulating	N/A	
0.60%	0.20%	Accumulating	N/A	
0.60%	0.20%	Distributing	N/A	
0.60%	0.20%	Distributing	N/A	
es				
0.60%	0.16%	Accumulating	N/A	
0.60%	0.16%	Accumulating	N/A	
0.60%	0.16%	Distributing	N/A	
0.60%	0.16%	Distributing	N/A	
0.60%	0.16%	Distributing	N/A	
0.60%	0.16%	Distributing	N/A	
0.60%	0.16%	Distributing	N/A	
0.60%	0.16%	Distributing	N/A	
0.00%	0.00%	Accumulating	N/A	
0.00%	0.00%	Accumulating	N/A	
0.00%	0.00%	Distributing	N/A	•
0.00%	0.00%	Distributing	N/A	
	0.60% 0.60% 0.60% 0.60% 0.60% 0.60% 0.60% 0.60% 0.60% 0.60% 0.60% 0.060% 0.00% 0.00%	0.60% 0.20% 0.60% 0.20% 0.60% 0.20% 0.60% 0.20% 0.60% 0.20% 0.60% 0.20% 0.60% 0.20% 0.60% 0.16% 0.60% 0.16% 0.60% 0.16% 0.60% 0.16% 0.60% 0.16% 0.60% 0.16% 0.60% 0.16% 0.60% 0.16% 0.60% 0.16% 0.00% 0.16% 0.00% 0.00% 0.00% 0.00% 0.00% 0.00% 0.00% 0.00%	0.60% 0.20% Distributing 0.60% 0.20% Distributing 0.60% 0.20% Distributing 0.60% 0.20% Accumulating 0.60% 0.20% Distributing 0.60% 0.20% Distributing 0.60% 0.20% Distributing 0.60% 0.16% Accumulating 0.60% 0.16% Accumulating 0.60% 0.16% Distributing 0.60% 0.06% Distributing	0.60% 0.20% Distributing N/A 0.60% 0.20% Distributing N/A 0.60% 0.20% Distributing N/A 0.60% 0.20% Accumulating N/A 0.60% 0.20% Distributing N/A 0.60% 0.20% Distributing N/A 0.60% 0.20% Distributing N/A 0.60% 0.16% Accumulating N/A 0.60% 0.16% Accumulating N/A 0.60% 0.16% Distributing N/A 0.60% 0.16% Distr

See Section 3.1 for a more detailed description of all Fees and Expenses.

January 2023 86 / 1075

g) Robeco QI Global Momentum Equities

Investment policy

Objective

The aim of the Sub-fund is to provide long term capital growth while at the same time aiming for a better sustainability profile compared to the Benchmark by promoting certain ESG (i.e. Environmental, Social and corporate Governance) characteristics and integrating sustainability risks in the investment process.

Strategy

The Sub-fund will take exposure of at least two-thirds of its total assets to equities of companies that mainly operate in economies all over the world). Momentum stands for the focus on medium term trends for equities. In selecting stocks, a systematic and disciplined approach is used in which the attractiveness of stocks is assessed on both fundamental and technical variables, which are then interpreted by quantitative models.

The Sub-fund promotes environmental and/or social characteristics within the meaning of Article 8 of the Regulation (EU) 2019/2088 of 27 November 2019 on sustainability-related disclosures in the financial sector. The Sub-fund strives for economic results, while at the same time taking into account environmental, social and governance characteristics which are further explained in Appendix VIII.

The Sub-fund is actively managed. The majority of stocks selected will be components of the Benchmark, but stocks outside the Benchmark may be selected too. The Sub-fund can deviate from the weightings of the Benchmark. The Sub-fund aims to outperform the Benchmark over the long run, whilst still controlling relative risk through the applications of limits (on countries, sectors and issuers) to the extent of deviation from the Benchmark. This will consequently limit the deviation of the performance relative to the Benchmark.

The Benchmark is a broad market weighted index that is not consistent with the environmental, social and governance characteristics promoted by the Sub-fund.

Financial Instruments and Investment Restrictions With due consideration given to the investment restrictions and to the extent permitted by the applicable legislation, the Sub-fund may invest in equities, convertible bonds, bonds, units of UCITS and/or other UCIs and derivatives to achieve the investment goals of the Sub-fund.

The Sub-fund may also invest in money market instruments, bank deposits (other than deposits at sight) and other eligible liquid assets for treasury purposes and in case of unfavourable market conditions.

The Sub-fund may hold up to 20% of its net assets in ancillary liquid assets (bank deposits at sight, such as cash held in current accounts). Under exceptionally unfavourable market conditions and if justified in the interest of the Shareholders, the Sub-fund may temporarily exceed the aforementioned limit for investment in ancillary liquid assets and other liquid instruments.

For the purpose of gaining exposure to shares of companies of the People's Republic of China ("PRC") listed in China, the Sub-fund may invest up to 10% of its net assets in China A-shares (via RQFII and/or QFII and/or Stock Connect programmes) and China B-shares issued by companies in the PRC and listed on PRC stock exchanges. At least one month's prior notice will be given to Investors if the Sub-fund intends to invest more than 10% of its net assets in China A-shares and China B-shares and the Prospectus will be updated accordingly.

Exchange traded and over-the-counter derivatives are permitted, including but not limited to futures, swaps and currency forwards. Whilst the Sub-fund may use derivatives extensively for investment purposes as well as for hedging and efficient portfolio management, it does not intend to utilize derivatives extensively for such purposes. The Sub-fund does not however use a specific derivatives strategy but will use derivatives non-extensively for investment purposes in accordance with its investment policies and for efficiently managing the investments of the Sub-fund.

The Sub-fund will not invest directly in:

- options, and
- swaptions.

Currency

The Sub-fund is exposed to the exchange rate movements of the currencies in which the assets of the Sub-fund are denominated.

January 2023 87 / 1075

Profile of the typical Investor

The Sub-fund is suitable for Investors who seek ESG considerations to be integrated as binding element in the investment process, while still seeking optimum returns. This Sub-fund is suitable for Investors who see funds as a convenient way of participating in capital market developments. It is also suitable for informed and/or experienced Investors wishing to attain defined investment objectives. The Sub-fund does not provide a capital guarantee. The Investor must be able to accept volatility. This Sub-fund is suitable for Investors who can afford to set aside the capital for at least 5-7 years. It can accommodate the investment objective of capital growth, income and/or portfolio diversification.

Please note that such information is provided for reference only and Investors should consider their own circumstances, including without limitation, their own risk tolerance level, financial circumstance, investment objective etc., before making any investment decisions. If in doubt, Investors should seek professional advice.

Risk profile of the Sub-fund

In emerging and less developed markets the legal, judicial and regulatory infrastructure is still developing and there may be legal uncertainty both for local market participants and their overseas counterparts. Some markets may carry higher risks for Investors who should therefore ensure that, before investing, they understand the risks involved and are satisfied that despite the substantial risk of loss of investment, their investment is suitable as part of their portfolio.

This Sub-fund might invest in China A-shares. Investments in China A-shares carry increased risks, most notably liquidity and credit risks. For further information on these risks, Investors should refer to the heading "Chinese markets risks" under "Section 4 — Risk Considerations" above.

Also, the investments in equity of companies may involve risks (for example linked to transferable securities and stock markets), such as exchange rates and volatility risks. The Sub-fund's investments are subject to market fluctuations. No assurance can, therefore, be given that the Sub-fund's investment objective will be achieved. It cannot be guaranteed either that the value of a Share in the Sub-fund will not fall below its value at the time of acquisition.

The sustainability risk profile can be split into different sustainability risk sources and expressed using five categories, ranging from (1) very low risk till (5) very high risk. The risk classification relates to both the probability and potential negative impact of sustainability risk on the portfolio return. The classification relates to the portfolio only: there is no comparison to any benchmark.

Robeco distinguishes between sustainability risk of companies and governments. For companies, there is a total risk classification, a classification of environmental risks, a classification of social risks, and a classification of governance risk. The classifications are based on a variety of Environmental, Social, and Governance (ESG) issues provided by a third party that is specialized in the assessment of sustainability risks. The classification provides an indication of the probability and potential impact of an ESG event in the period of one year.

Company Risk	Very Low	Low	Medium	High	Very High
Sustainability Risk (Overall)		Χ			
Environmental Risk		Χ			
Social Risk			Χ		
Governance Risk		Χ			

Robeco makes use of a climate risk metric provided by a third party specialized in climate risk. Based on a 1.5-degrees decarbonization pathway, the potential impact of climate transition risk is estimated. This is a reflection of the potential decarbonization costs for the next 80 years, of which the heavy point is estimated to be approximately in 15 years. This impact on return is compared to the market risk profile of the fund and turned into risk classification.

Company Risk	Very Low	Low	Medium	High	Very High
Climate Transition Risk		Х			

January 2023 88 / 1075

Climate change leads to extreme weather events that may have a negative economic impact on investments. Based on a climate risk model provided by a third party specialized in climate risk, the physical risks that the portfolio is most vulnerable to are assessed. This Sub-fund's primary physical risks are (1) Extreme Heat, (2) Coastal Flooding, and (3) Tropical Cyclone.

Climate risk models are complex and surrounded by a high degree of uncertainty as result of assumptions and availability of data. As result, a change in the methodology may lead to a change in the risk classification. The climate risk model assesses the potential costs for decarbonizing for companies. Active policies and ambitions of companies are not taken into account contrary to the 'ESG' scores that focus on policies and ambitions.

Risk considerations for the Sub-fund

Investors should note that, in addition to the above mentioned risks, the Sub-fund may use derivatives as part of its investment strategy and such investments are inherently volatile and the Sub-fund could potentially be exposed to additional risks and costs should the market move against it. Such market conditions could mean that Investors could, in certain circumstances, face minimal or no returns, or may even suffer a loss on such investments.

The investment risk will be measured using quantitative techniques. The investment risk of using derivatives is also incorporated in these quantitative techniques. For more information regarding e.g. the exposure calculation method, the maximum leverage or the expected levels of leverage as a result of the use of derivatives as well as a brief explanation as to the basis for such calculation, please consult APPENDIX III - RISK MANAGEMENT PROCESS.

Base currency

EUR

Type of Currency Hedged Share Classes (H) Portfolio Hedge

Issue date

22 August 2012

Share Classes	Management fee	Service fee	Туре	Performance Fee	
				portion	
Regular share classes					
Class A	1.50%	0.16%	Accumulating	N/A	
Class AH	1.50%	0.16%	Accumulating	N/A	
Class A1	1.50%	0.16%	Distributing	N/A	
Class A1H	1.50%	0.16%	Distributing	N/A	
Class B	1.00%	0.16%	Distributing	N/A	
Class BH	1.00%	0.16%	Distributing	N/A	
Class D	1.00%	0.16%	Accumulating	N/A	
Class DH	1.00%	0.16%	Accumulating	N/A	
Class D2	1.50%	0.16%	Accumulating	N/A	
Class D2H	1.50%	0.16%	Accumulating	N/A	
Class D3	1.50%	0.16%	Distributing	N/A	
Class D3H	1.50%	0.16%	Distributing	N/A	
Class E	1.00%	0.16%	Distributing	N/A	
Class EH	1.00%	0.16%	Distributing	N/A	
Class M	2.25%	0.16%	Accumulating	N/A	
Class MH	2.25%	0.16%	Accumulating	N/A	
Class M2	2.50%	0.16%	Accumulating	N/A	
Class M2H	2.50%	0.16%	Accumulating	N/A	
Class M3	2.50%	0.16%	Distributing	N/A	
Class M3H	2.50%	0.16%	Distributing	N/A	
Privileged share classes			.,		
Class C	0.50%	0.16%	Distributing	N/A	
Class CH	0.50%	0.16%	Distributing	N/A	
Class Cx	0.50%	0.16%	Distributing	N/A	
Class CxH	0.50%	0.16%	Distributing	N/A	
Class F	0.50%	0.16%	Accumulating	N/A	
Class FH	0.50%	0.16%	Accumulating	N/A	
Class G	0.50%	0.16%	Distributing	N/A	

January 2023 89 / 1075

Class GH	0.50%	0.16%	Distributing	N/A	
Institutional share classes					
Class I	0.55%	0.12%	Accumulating	N/A	
Class IH	0.55%	0.12%	Accumulating	N/A	
Class IB	0.55%	0.12%	Distributing	N/A	
Class IBx	0.55%	0.12%	Distributing	N/A	
Class IBH	0.55%	0.12%	Distributing	N/A	
Class IBxH	0.55%	0.12%	Distributing	N/A	
Class IE	0.55%	0.12%	Distributing	N/A	
Class Z	0.00%	0.00%	Accumulating	N/A	
Class ZH	0.00%	0.00%	Accumulating	N/A	
Class ZB	0.00%	0.00%	Distributing	N/A	
Class ZBH	0.00%	0.00%	Distributing	N/A	

See Section 3.1 for a more detailed description of all Fees and Expenses.

January 2023 90 / 1075

h) Robeco QI Global Developed Sustainable Enhanced Index Equities

Investment policy

Objective

The aim of the Sub-fund is to provide long term capital growth while at the same time aiming for a better sustainability profile compared to the Benchmark by promoting certain ESG (i.e. Environmental, Social and corporate Governance) characteristics and integrating sustainability risks in the investment process. The Sub-fund also aims for an improved environmental footprint compared to the Benchmark.

Strategy

The Sub-fund will take exposure of at least two-thirds of its total assets to equities of companies that mainly operate in mature economies (developed markets). The Sub-fund's strategy allows for the expression of both positive and negative views on companies by overweighting and underweighting stocks in the MSCI World Index.

The Sub-fund promotes environmental and/or social characteristics within the meaning of Article 8 of the Regulation (EU) 2019/2088 of 27 November 2019 on sustainability-related disclosures in the financial sector. The Sub-fund strives for economic results, while at the same time taking into account environmental, social and governance characteristics which are further explained in Appendix VIII.

The Sub-fund is actively managed. The Sub-fund has a well-diversified portfolio with a relative large number of relative small over- and under weights. The majority of stocks selected through this approach will be components of the Benchmark, but stocks outside the Benchmark may be selected too. The Sub-fund can deviate from the weightings of the Benchmark to a limited extent. The Sub-fund aims to outperform the Benchmark over the long run, whilst still controlling relative risk through the applications of limits (on currencies, countries and sectors) to the extent of deviation from the Benchmark. This will consequently limit the deviation of the performance relative to the Benchmark.

The Benchmark is a broad market weighted index that is not consistent with the environmental, social and governance characteristics promoted by the Sub-fund.

Financial Instruments and Investment Restrictions With due consideration given to the investment restrictions and to the extent permitted by the applicable legislation, the Sub-fund may invest in equities, convertible bonds, bonds, units of UCITS and/or other UCIs and derivatives to achieve the investment goals of the Sub-fund.

The Sub-fund may also invest in money market instruments, bank deposits (other than deposits at sight) and other eligible liquid assets for treasury purposes and in case of unfavourable market conditions.

The Sub-fund may hold up to 20% of its net assets in ancillary liquid assets (bank deposits at sight, such as cash held in current accounts). Under exceptionally unfavourable market conditions and if justified in the interest of the Shareholders, the Sub-fund may temporarily exceed the aforementioned limit for investment in ancillary liquid assets and other liquid instruments.

Exchange traded and over-the-counter derivatives are permitted, including but not limited to futures, swaps and currency forwards. Whilst the Sub-fund may use derivatives extensively for investment purposes as well as for hedging and efficient portfolio management, it does not intend to utilize derivatives extensively for such purposes. The Sub-fund does not however use a specific derivatives strategy but will use derivatives non-extensively for investment purposes in accordance with its investment policies and for efficiently managing the investments of the Sub-fund.

The Sub-fund will not invest directly in:

- options, and
- swaptions.

Currency

The Sub-fund is exposed to the exchange rate movements of the currencies in which the assets of the Sub-fund are denominated.

Profile of the typical Investor

The Sub-fund is suitable for Investors who want ESG considerations to be integrated as binding element in the investment process, but also to make a contribution to an environmental objective e.g. environmental footprint reduction, in addition to creating returns. It is also suitable for informed and/or experienced Investors wishing to attain defined investment objectives. The Sub-fund does not provide a capital guarantee. The Investor must be able to accept volatility. This Sub-fund is suitable for Investors who can afford to set aside the capital for at least 5-7 years. It can accommodate the

January 2023 91 / 1075

investment objective of capital growth, income and/or portfolio diversification.

Please note that such information is provided for reference only and Investors should consider their own circumstances, including without limitation, their own risk tolerance level, financial circumstance, investment objective etc., before making any investment decisions. If in doubt, Investors should seek professional advice.

Risk profile of the Sub-fund

The investments in equity of companies may involve risks (for example linked to transferable securities and stock markets), such as exchange rates and volatility risks. The Sub-fund's investments are subject to market fluctuations. No assurance can, therefore, be given that the Sub-fund's investment objective will be achieved. It cannot be guaranteed either that the value of a Share in the Sub-fund will not fall below its value at the time of acquisition.

The sustainability risk profile can be split into different sustainability risk sources and expressed using five categories, ranging from (1) very low risk till (5) very high risk. The risk classification relates to both the probability and potential negative impact of sustainability risk on the portfolio return. The classification relates to the portfolio only: there is no comparison to any benchmark.

Robeco distinguishes between sustainability risk of companies and governments. For companies, there is a total risk classification, a classification of environmental risks, a classification of social risks, and a classification of governance risk. The classifications are based on a variety of Environmental, Social, and Governance (ESG) issues provided by a third party that is specialized in the assessment of sustainability risks. The classification provides an indication of the probability and potential impact of an ESG event in the period of one year.

Company Risk	Very Low	Low	Medium	High	Very High
Sustainability Risk (Overall)		Χ			
Environmental Risk	Χ				
Social Risk			Χ		
Governance Risk		Χ			

Robeco makes use of a climate risk metric provided by a third party specialized in climate risk. Based on a 1.5-degrees decarbonization pathway, the potential impact of climate transition risk is estimated. This is a reflection of the potential decarbonization costs for the next 80 years, of which the heavy point is estimated to be approximately in 15 years. This impact on return is compared to the market risk profile of the fund and turned into risk classification.

Company Risk	Very Low	Low	Medium	High	Very High
Climate Transition Risk	Χ				

Climate change leads to extreme weather events that may have a negative economic impact on investments. Based on a climate risk model provided by a third party specialized in climate risk, the physical risks that the portfolio is most vulnerable to are assessed. This Sub-fund's primary physical risks are (1) Extreme Heat, (2) Coastal Flooding, and (3) Tropical Cyclone.

Climate risk models are complex and surrounded by a high degree of uncertainty as result of assumptions and availability of data. As result, a change in the methodology may lead to a change in the risk classification. The climate risk model assesses the potential costs for decarbonizing for companies. Active policies and ambitions of companies are not taken into account contrary to the 'ESG' scores that focus on policies and ambitions.

Risk considerations for the Sub-fund

Investors should note that, in addition to the above mentioned risks, the Sub-fund may use derivatives as part of its investment strategy and such investments are inherently volatile and the Sub-fund could potentially be exposed to additional risks and costs should the market move against it. Such market conditions could mean that Investors could, in certain circumstances, face minimal or no returns, or may even suffer a loss on such investments.

January 2023 92 / 1075

The investment risk will be measured using quantitative techniques. The investment risk of using derivatives is also incorporated in these quantitative techniques. For more information regarding e.g. the exposure calculation method, the maximum leverage or the expected levels of leverage as a result of the use of derivatives as well as a brief explanation as to the basis for such calculation, please consult APPENDIX III — RISK MANAGEMENT PROCESS.

Base currency

EUR

Type of Currency Hedged Share Classes (H) Portfolio Hedge

Issue date

29 October 2013

Share Classes	Management fee	Service fee	Туре	Performance Fee portion	
Regular share classes					
Class B	0.50%	0.16%	Distributing	N/A	
Class BH	0.50%	0.16%	Distributing	N/A	
Class D	0.50%	0.16%	Accumulating	N/A	
Class DH	0.50%	0.16%	Accumulating	N/A	
Class E	0.50%	0.16%	Distributing	N/A	
Class EH	0.50%	0.16%	Distributing	N/A	
Class M	1.00%	0.16%	Accumulating	N/A	
Class MH	1.00%	0.16%	Accumulating	N/A	
Class M2	2.50%	0.16%	Accumulating	N/A	
Class M2H	2.50%	0.16%	Accumulating	N/A	
Class M3	2.50%	0.16%	Distributing	N/A	_
Class M3H	2.50%	0.16%	Distributing	N/A	
Privileged share classes					
Class C	0.25%	0.16%	Distributing	N/A	
Class CH	0.25%	0.16%	Distributing	N/A	
Class Cx	0.25%	0.16%	Distributing	N/A	
Class CxH	0.25%	0.16%	Distributing	N/A	
Class F	0.25%	0.16%	Accumulating	N/A	
Class FH	0.25%	0.16%	Accumulating	N/A	
Class G	0.25%	0.16%	Distributing	N/A	
Class GH	0.25%	0.16%	Distributing	N/A	
Institutional share classes					
Class I	0.25%	0.12%	Accumulating	N/A	
Class IH	0.25%	0.12%	Accumulating	N/A	
Class IB	0.25%	0.12%	Distributing	N/A	
Class IBx	0.25%	0.12%	Distributing	N/A	
Class IBH	0.25%	0.12%	Distributing	N/A	
Class IBxH	0.25%	0.12%	Distributing	N/A	
Class IE	0.25%	0.12%	Distributing	N/A	
Class IEH	0.25%	0.12%	Distributing	N/A	
Class Z	0.00%	0.00%	Accumulating	N/A	
Class ZH	0.00%	0.00%	Accumulating	N/A	
Class ZB	0.00%	0.00%	Distributing	N/A	
Class ZBH	0.00%	0.00%	Distributing	N/A	

See Section 3.1 for a more detailed description of all Fees and Expenses.

January 2023 93 / 1075

i) Robeco QI Emerging Markets Enhanced Index Equities

Investment policy

Objective

The aim of the Sub-fund is to provide long term capital growth while at the same time aiming for a better sustainability profile compared to the Benchmark by promoting certain ESG (i.e. Environmental, Social and corporate Governance) characteristics and integrating sustainability risks in the investment process.

Strategy

The Sub-fund will take exposure of at least two-thirds of its total assets to equities of companies incorporated or exercising a preponderant part of their economic activities in Emerging Countries.

The Sub-fund is actively managed. The Sub-fund uses a quantitative stock selection strategy which ranks stocks on their expected future relative performance using three factors: a strategy focusing on stocks with an attractive valuation (Value); a strategy focusing on stocks of companies with a medium term attractive performance trend (Momentum); and a strategy focusing on high quality equities, e.g. equity of companies with strong balance sheets and high profitability (Quality). The majority of stocks selected through this approach will be components of the Benchmark, but stocks outside the Benchmark may be selected too.

The Sub-fund promotes environmental and/or social characteristics within the meaning of Article 8 of the Regulation (EU) 2019/2088 of 27 November 2019 on sustainability-related disclosures in the financial sector. The Sub-fund strives for economic results, while at the same time taking into account environmental, social and governance characteristics which are further explained in Appendix VIII.

The Sub-fund can deviate from the weightings of the Benchmark to a limited extent. Highly ranked stocks are overweighted against the Benchmark, whereas low-ranked stocks are underweighted, resulting in a well-diversified portfolio with a low tracking error relative to the Benchmark of the Sub-fund. The Sub-fund aims to outperform the Benchmark over the long run, whilst still controlling relative risk through the applications of limits (on countries and sectors) to the extent of deviation from the Benchmark. This will consequently limit the deviation of the performance relative to the Benchmark.

The Benchmark is a broad market weighted index that is not consistent with the environmental, social and governance characteristics promoted by the Sub-fund.

Financial Instruments and Investment Restrictions With due consideration given to the investment restrictions and to the extent permitted by the applicable legislation, the Sub-fund may invest in equities, convertible bonds, bonds and derivatives to achieve the investment goals of the Sub-fund.

The Sub-fund may also invest in money market instruments, bank deposits (other than deposits at sight) and other eligible liquid assets for treasury purposes and in case of unfavourable market conditions.

The Sub-fund may hold up to 20% of its net assets in ancillary liquid assets (bank deposits at sight, such as cash held in current accounts). Under exceptionally unfavourable market conditions and if justified in the interest of the Shareholders, the Sub-fund may temporarily exceed the aforementioned limit for investment in ancillary liquid assets and other liquid instruments.

For the purpose of gaining exposure to shares of companies of the People's Republic of China ("PRC") listed in China, the Sub-fund may invest up to 30% of its net assets in China A-shares (via RQFII and/or QFII and/or Stock Connect programmes) and China B-shares issued by companies in the PRC and listed on PRC stock exchanges. At least one month's prior notice will be given to Investors if the Sub-fund intends to invest more than 30% of its net assets in China A-shares and China B-shares and the Prospectus will be updated accordingly.

The Sub-fund may invest up to 10% of its total assets in other UCIs and/or UCITS that may be managed by an Affiliated Entity and/or Shares in Sub-funds of the Company.

Exchange traded and over-the-counter derivatives are permitted, including but not limited to futures, swaps and currency forwards. Whilst the Sub-fund may use derivatives extensively for investment purposes as well as for hedging and efficient portfolio management, it does not intend to utilize derivatives extensively for such purposes. The Sub-fund does not however use a specific derivatives strategy but will use derivatives non-extensively for investment purposes in accordance with its investment policies and for efficiently managing the investments of the Sub-fund.

The Sub-fund will not invest directly in:

- options, and

January 2023 94 / 1075

- swaptions.

Currency

The Sub-fund is exposed to the exchange rate movements of the currencies in which the assets of the Sub-fund are denominated.

Profile of the typical Investor

The Sub-fund is suitable for Investors who seek ESG considerations to be integrated as binding element in the investment process, while still seeking optimum returns. This Sub-fund is suitable for Investors who see funds as a convenient way of participating in capital market developments. It is also suitable for informed and/or experienced Investors wishing to attain defined investment objectives. The Sub-fund does not provide a capital guarantee. The Investor must be able to accept substantial volatility. This Sub-fund is suitable for Investors who can afford to set aside the capital for at least 5-7 years. It can accommodate the investment objective of capital growth, income and/or portfolio diversification.

Please note that such information is provided for reference only and Investors should consider their own circumstances, including without limitation, their own risk tolerance level, financial circumstance, investment objective etc., before making any investment decisions. If in doubt, Investors should seek professional advice.

Risk profile of the Sub-fund

In emerging and less developed markets the legal, judicial and regulatory infrastructure is still developing and there may be legal uncertainty both for local market participants and their overseas counterparts. Some markets may carry higher risks for Investors who should therefore ensure that, before investing, they understand the risks involved and are satisfied that despite the substantial risk of loss of investment, their investment is suitable as part of their portfolio.

This Sub-fund might invest in China A-shares. Investments in China A-shares carry increased risks, most notably liquidity and credit risks. For further information on these risks, Investors should refer to the heading "Chinese markets risks" under "Section 4 – Risk Considerations" above.

The investments in equity of companies may involve risks (for example linked to transferable securities and stock markets), such as exchange rates and volatility risks. The Sub-fund's investments are subject to market fluctuations. No assurance can, therefore, be given that the Sub-fund's investment objective will be achieved. It cannot be guaranteed either that the value of a Share in the Sub-fund will not fall below its value at the time of acquisition.

The sustainability risk profile can be split into different sustainability risk sources and expressed using five categories, ranging from (1) very low risk till (5) very high risk. The risk classification relates to both the probability and potential negative impact of sustainability risk on the portfolio return. The classification relates to the portfolio only: there is no comparison to any benchmark.

Robeco distinguishes between sustainability risk of companies and governments. For companies, there is a total risk classification, a classification of environmental risks, a classification of social risks, and a classification of governance risk. The classifications are based on a variety of Environmental, Social, and Governance (ESG) issues provided by a third party that is specialized in the assessment of sustainability risks. The classification provides an indication of the probability and potential impact of an ESG event in the period of one year.

Company Risk	Very Low	Low	Medium	High	Very High
Sustainability Risk (Overall)			X		
Environmental Risk		Χ			
Social Risk			Χ		
Governance Risk			Χ		

Robeco makes use of a climate risk metric provided by a third party specialized in climate risk. Based on a 1.5-degrees decarbonization pathway, the potential impact of climate transition risk is estimated. This is a reflection of the potential decarbonization costs for the next 80 years, of which the heavy point is estimated to be approximately in 15 years. This impact on return is compared to the market risk profile of the fund and turned into risk classification.

January 2023 95 / 1075

Company Risk	Very Low	Low	Medium	High	Very High
Climate Transition Risk			Χ		

Climate change leads to extreme weather events that may have a negative economic impact on investments. Based on a climate risk model provided by a third party specialized in climate risk, the physical risks that the portfolio is most vulnerable to are assessed. This Sub-fund's primary physical risks are (1) Coastal Flooding, (2) Extreme Heat, and (3) Tropical Cyclone.

Climate risk models are complex and surrounded by a high degree of uncertainty as result of assumptions and availability of data. As result, a change in the methodology may lead to a change in the risk classification. The climate risk model assesses the potential costs for decarbonizing for companies. Active policies and ambitions of companies are not taken into account contrary to the 'ESG' scores that focus on policies and ambitions.

Risk considerations for the Subfund Investors should note that, in addition to the above mentioned risks, the Sub-fund may use derivatives as part of its investment strategy and such investments are inherently volatile and the Sub-fund could potentially be exposed to additional risks and costs should the market move against it. Such market conditions could mean that Investors could, in certain circumstances, face minimal or no returns, or may even suffer a loss on such investments.

The investment risk will be measured using quantitative techniques. The investment risk of using derivatives is also incorporated in these quantitative techniques. For more information regarding e.g. the exposure calculation method, the maximum leverage or the expected levels of leverage as a result of the use of derivatives as well as a brief explanation as to the basis for such calculation, please consult APPENDIX III — RISK MANAGEMENT PROCESS.

Base currency	USD
Type of Currency Hedged Share Classes (H)	Portfolio Hedge
Issue date	28 March 2012
Cut-off time	Cut-off time, as described in Section 2.3 "Issue of Shares" and Section 2.5 "Redemption of Shares", is 9:00 CET the Valuation Day preceding the Valuation Day for which the order is made.

Settlement Day Settlement for subscriptions, as described in section 2.3 "Issue of Shares", must be made on the second Settlement Day after the Valuation Day.

Share Classes	Management fee	Service fee	Туре	Performance Fee
Regular share classes				
Class D	0.70%	0.20%	Accumulating	N/A
Class DH	0.70%	0.20%	Accumulating	N/A
Class E	0.70%	0.20%	Distributing	N/A
Class EH	0.70%	0.20%	Distributing	N/A
Class M	1.30%	0.20%	Accumulating	N/A
Class MH	1.30%	0.20%	Accumulating	N/A
Class M2	2.50%	0.20%	Accumulating	N/A
Class M2H	2.50%	0.20%	Accumulating	N/A
Class M3	2.50%	0.20%	Distributing	N/A
Class M3H	2.50%	0.20%	Distributing	N/A
Privileged share classes				
Class C	0.35%	0.20%	Distributing	N/A
Class CH	0.35%	0.20%	Distributing	N/A
Class Cx	0.35%	0.20%	Distributing	N/A
Class CxH	0.35%	0.20%	Distributing	N/A
Class F	0.35%	0.20%	Accumulating	N/A
Class FH	0.35%	0.20%	Accumulating	N/A

January 2023 96 / 1075

Class G	0.35%	0.20%	Distributina	N/A	
Class GH	0.35%	0.20%	Distributing	N/A	
Institutional share class	sses			·	
Class I	0.35%	0.16%	Accumulating	N/A	
Class IH	0.35%	0.16%	Accumulating	N/A	
Class IB	0.35%	0.16%	Distributing	N/A	
Class IBx	0.35%	0.16%	Distributing	N/A	
Class IBH	0.35%	0.16%	Distributing	N/A	
Class IBxH	0.35%	0.16%	Distributing	N/A	
Class IE	0.35%	0.16%	Distributing	N/A	
Class IEH	0.35%	0.16%	Distributing	N/A	
Class Z	0.00%	0.00%	Accumulating	N/A	
Class ZH	0.00%	0.00%	Accumulating	N/A	
Class ZB	0.00%	0.00%	Distributing	N/A	
Class ZBH	0.00%	0.00%	Distributing	N/A	_

See Section 3.1 for a more detailed description of all Fees and Expenses.

January 2023 97 / 1075

i) Robeco QI Emerging Conservative Equities

Investment policy

Objective

The aim of the Sub-fund is to provide long term capital growth while at the same time aiming for a better sustainability profile compared to the Benchmark by promoting certain ESG (i.e. Environmental, Social and corporate Governance) characteristics and integrating sustainability risks in the investment process.

Strategy

The Sub-fund will take exposure of at least two-thirds of the total assets of the Sub-fund to equities of companies incorporated or exercising a preponderant part of their economic activities in Emerging Countries. The Sub-fund will focus on investing in equities that show lower expected volatility than average emerging equity. Conservative stands for the focus on equity with lower expected volatility.

The Sub-fund promotes environmental and/or social characteristics within the meaning of Article 8 of the Regulation (EU) 2019/2088 of 27 November 2019 on sustainability-related disclosures in the financial sector. The Sub-fund strives for economic results, while at the same time taking into account environmental, social and governance characteristics which are further explained in Appendix VIII.

The Sub-fund is actively managed. The majority of stocks selected will be components of the Benchmark, but stocks outside the Benchmark may be selected too. The Sub-fund can deviate substantially from the weightings of the Benchmark. The Sub-fund aims to achieve returns equal to, or greater than, those on the Benchmark with lower expected downside risk, whilst still controlling relative risk through the applications of limits (on countries and sectors) to the extent of deviation from the Benchmark.

The Benchmark is a broad market weighted index that is not consistent with all the environmental, social and governance characteristics promoted by the Sub-fund

Financial Instruments and Investment Restrictions With due consideration given to the investment restrictions and to the extent permitted by the applicable legislation, the Sub-fund may invest in equities, convertible bonds, securities issued and/or guaranteed by government, public or local authority with a minimum rating of investment grade, non-government bonds, units of UCITS and/or other UCIs and derivatives to achieve the investment goals of the Sub-fund.

The Sub-fund may also invest in money market instruments, bank deposits (other than deposits at sight) and other eliqible liquid assets for treasury purposes and in case of unfavourable market conditions.

The Sub-fund may hold up to 20% of its net assets in ancillary liquid assets (bank deposits at sight, such as cash held in current accounts). Under exceptionally unfavourable market conditions and if justified in the interest of the Shareholders, the Sub-fund may temporarily exceed the aforementioned limit for investment in ancillary liquid assets and other liquid instruments.

Except for a maximum of 10% of its net assets (as permitted by investment restriction I (2) in Appendix II), the Sub-fund will (without limiting the possibility to invest in compliance with its investment policy in assets referred to under investment restrictions I (1) c), d), e) and f)) only invest in transferable securities and money market instruments traded or listed on markets falling under investment restrictions I (1) a) and b).

For the purpose of gaining exposure to shares of companies of the People's Republic of China ("PRC") listed in China, the Sub-fund may invest up to 30% of its net assets in China A-shares (via RQFII and/or QFII and/or Stock Connect programmes) and China B-shares issued by companies in the PRC and listed on PRC stock exchanges. At least one month's prior notice will be given to Investors if the Sub-fund intends to invest more than 30% of its net assets in China A-shares and China B-shares and the Prospectus will be updated accordingly.

Exchange traded and over-the-counter derivatives are permitted, including but not limited to futures, swaps and currency forwards. Whilst the Sub-fund may use derivatives extensively for investment purposes as well as for hedging and efficient portfolio management, it does not intend to utilize derivatives extensively for such purposes. The Sub-fund does not however use a specific derivatives strategy but will use derivatives non-extensively for investment purposes in accordance with its investment policies and for efficiently managing the investments of the Sub-fund.

The Sub-fund will not invest directly in:

- options, and
- swaptions.

January 2023 98 / 1075



Currency

The Sub-fund is exposed to the exchange rate movements of the currencies in which the assets of the Sub-fund are denominated.

Profile of the typical Investor

The Sub-fund is suitable for Investors who seek ESG considerations to be integrated as binding element in the investment process, while still seeking optimum returns. This Sub-fund is suitable for Investors who see funds as a convenient way of participating in capital market developments. It is also suitable for informed and/or experienced Investors wishing to attain defined investment objectives. The Sub-fund does not provide a capital guarantee. The Investor must be able to accept substantial volatility. This Subfund is suitable for Investors who can afford to set aside the capital for at least 5-7 years. It can accommodate the investment objective of capital growth, income and/or portfolio diversification.

Please note that such information is provided for reference only and Investors should consider their own circumstances, including without limitation, their own risk tolerance level, financial circumstance, investment objective etc., before making any investment decisions. If in doubt, Investors should seek professional advice.

Risk profile o the Sub-fund

In emerging and less developed markets the legal, judicial and regulatory infrastructure is still developing and there may be legal uncertainty both for local market participants and their overseas counterparts. Some markets may carry higher risks for Investors who should therefore ensure that, before investing, they understand the risks involved and are satisfied that despite the substantial risk of loss of investment, their investment is suitable as part of their portfolio.

This Sub-fund might invest in China A-shares. Investments in China A-shares carry increased risks, most notably liquidity and credit risks. For further information on these risks, Investors should refer to the heading "Chinese markets risks" under "Section 4 — Risk Considerations" above.

Also, the investments in equity of companies may involve risks (for example linked to transferable securities and stock markets), such as exchange rates and volatility risks. The Sub-fund's investments are subject to market fluctuations. No assurance can, therefore, be given that the Sub-fund's investment objective will be achieved. It cannot be guaranteed either that the value of a Share in the Sub-fund will not fall below its value at the time of acquisition.

The sustainability risk profile can be split into different sustainability risk sources and expressed using five categories, ranging from (1) very low risk till (5) very high risk. The risk classification relates to both the probability and potential negative impact of sustainability risk on the portfolio return. The classification relates to the portfolio only: there is no comparison to any benchmark.

Robeco distinguishes between sustainability risk of companies and governments. For companies, there is a total risk classification, a classification of environmental risks, a classification of social risks, and a classification of governance risk. The classifications are based on a variety of Environmental, Social, and Governance (ESG) issues provided by a third party that is specialized in the assessment of sustainability risks. The classification provides an indication of the probability and potential impact of an ESG event in the period of one year.

Company Risk	Very Low	Low	Medium	High	Very High
Sustainability Risk (Overall)			Χ		
Environmental Risk		Χ			
Social Risk			Χ		
Governance Risk			Χ		

Robeco makes use of a climate risk metric provided by a third party specialized in climate risk. Based on a 1.5-degrees decarbonization pathway, the potential impact of climate transition risk is estimated. This is a reflection of the potential decarbonization costs for the next 80 years, of which the heavy point is estimated to be approximately in 15 years. This impact on return is compared to the market risk profile of the fund and turned into risk classification.

January 2023 99 / 1075

Company Risk	Very Low	Low	Medium	High	Very High
Climate Transition Risk			Χ		

Climate change leads to extreme weather events that may have a negative economic impact on investments. Based on a climate risk model provided by a third party specialized in climate risk, the physical risks that the portfolio is most vulnerable to are assessed. This Sub-fund's primary physical risks are (1) Coastal Flooding, (2) Extreme Heat, and (3) Tropical Cyclone.

Climate risk models are complex and surrounded by a high degree of uncertainty as result of assumptions and availability of data. As result, a change in the methodology may lead to a change in the risk classification. The climate risk model assesses the potential costs for decarbonizing for companies. Active policies and ambitions of companies are not taken into account contrary to the 'ESG' scores that focus on policies and ambitions.

Risk considerations for the Sub-fund

Investors should note that, in addition to the above mentioned risks, the Sub-fund may use derivatives as part of its investment strategy and such investments are inherently volatile and the Sub-fund could potentially be exposed to additional risks and costs should the market move against it. Such market conditions could mean that Investors could, in certain circumstances, face minimal or no returns, or may even suffer a loss on such investments.

The investment risk will be measured using quantitative techniques. The investment risk of using derivatives is also incorporated in these quantitative techniques. For more information regarding e.g. the exposure calculation method, the maximum leverage or the expected levels of leverage as a result of the use of derivatives as well as a brief explanation as to the basis for such calculation, please consult APPENDIX III — RISK MANAGEMENT PROCESS.

Base currency

USD

Type of Currency Hedged Share Classes (H) Portfolio Hedge

Issue date

14 February 2011

Share Classes	Management fee	Service fee	Туре	Performance Fee	
Regular share classes					
Class A	1.50%	0.20%	Accumulating	N/A	
Class AH	1.50%	0.20%	Accumulating	N/A	
Class A1	1.50%	0.20%	Distributing	N/A	
Class A1H	1.50%	0.20%	Distributing	N/A	
Class B*	1.25%	0.20%	Distributing	N/A	
Class Ba*	1.25%	0.20%	Distributing	N/A	
Class BH*	1.25%	0.20%	Distributing	N/A	
Class BaH*	1.25%	0.20%	Distributing	N/A	
Class Bx*	1.25%	0.20%	Distributing	N/A	
Class BxH*	1.25%	0.20%	Distributing	N/A	
Class D	1.25%	0.20%	Accumulating	N/A	
Class DH	1.25%	0.20%	Accumulating	N/A	
Class D2	1.50%	0.20%	Accumulating	N/A	
Class D2H	1.50%	0.20%	Accumulating	N/A	
Class D3	1.50%	0.20%	Distributing	N/A	
Class D3H	1.50%	0.20%	Distributing	N/A	
Class E*	1.25%	0.20%	Distributing	N/A	
Class EH*	1.25%	0.20%	Distributing	N/A	
Class M	2.00%	0.20%	Accumulating	N/A	
Class MH	2.00%	0.20%	Accumulating	N/A	
Class M2	2.50%	0.20%	Accumulating	N/A	
Class M2H	2.50%	0.20%	Accumulating	N/A	
Class M3	2.50%	0.20%	Distributing	N/A	
Class M3H	2.50%	0.20%	Distributing	N/A	

January 2023 100 / 1075

Privileged share class	es				
Class C*	0.63%	0.20%	Distributing	N/A	
Class CH*	0.63%	0.20%	Distributing	N/A	
Class Cx	0.63%	0.20%	Distributing	N/A	
Class CxH	0.63%	0.20%	Distributing	N/A	
Class F	0.63%	0.20%	Accumulating	N/A	
Class FH	0.63%	0.20%	Accumulating	N/A	
Class G*	0.63%	0.20%	Distributing	N/A	
Class GH*	0.63%	0.20%	Distributing	N/A	
Institutional share cla	sses				
Class I	0.68%	0.16%	Accumulating	N/A	
Class IH	0.68%	0.16%	Accumulating	N/A	
Class IB	0.68%	0.16%	Distributing	N/A	
Class IBx	0.68%	0.16%	Distributing	N/A	
Class IBH	0.68%	0.16%	Distributing	N/A	
Class IBxH	0.68%	0.16%	Distributing	N/A	
Class IE	0.68%	0.16%	Distributing	N/A	
Class IEH	0.68%	0.16%	Distributing	N/A	
Class Z	0.00%	0.00%	Accumulating	N/A	
Class ZH	0.00%	0.00%	Accumulating	N/A	
Class ZB	0.00%	0.00%	Distributing	N/A	
Class ZBH	0.00%	0.00%	Distributing	N/A	

^{*}For promotional purposes, these Share Classes may be referred to as "Robeco Emerging Conservative High Dividend Equities" in marketing material for Investors.

See Section 3.1 for a more detailed description of all Fees and Expenses.

January 2023 101 / 1075

k) Robeco QI Global Value Equities

Investment policy

Objective

The aim of the Sub-fund is to provide long term capital growth while at the same time aiming for a better sustainability profile compared to the Benchmark by promoting certain ESG (i.e. Environmental, Social and corporate Governance) characteristics and integrating sustainability risks in the investment process.

Strategy

The Sub-fund will take exposure of at least two-thirds of its total assets to equities of companies all over the world. Value stands for selecting companies with an attractive valuation in a disciplined way.

The Sub-fund promotes environmental and/or social characteristics within the meaning of Article 8 of the Regulation (EU) 2019/2088 of 27 November 2019 on sustainability-related disclosures in the financial sector. The Sub-fund strives for economic results, while at the same time taking into account environmental, social and governance characteristics which are further explained in Appendix VIII.

The Sub-fund is actively managed. The majority of stocks selected will be components of the Benchmark, but stocks outside the Benchmark may be selected too. The Sub-fund can deviate from the weightings of the Benchmark. The Sub-fund aims to outperform the Benchmark over the long run, whilst still controlling relative risk through the applications of limits (on countries, sectors and issuers) to the extent of deviation from the Benchmark. This will consequently limit the deviation of the performance relative to the Benchmark.

The Benchmark is a broad market weighted index that is not consistent with the environmental, social and governance characteristics promoted by the Sub-fund.

Financial Instruments and Investment Restrictions With due consideration given to the investment restrictions and to the extent permitted by the applicable legislation, the Sub-fund may invest in equities, convertible bonds, bonds, units of UCITS and/or other UCIs and derivatives to achieve the investment goals of the Sub-fund.

The Sub-fund may also invest in money market instruments, bank deposits (other than deposits at sight) and other eligible liquid assets for treasury purposes and in case of unfavourable market conditions.

The Sub-fund may hold up to 20% of its net assets in ancillary liquid assets (bank deposits at sight, such as cash held in current accounts). Under exceptionally unfavourable market conditions and if justified in the interest of the Shareholders, the Sub-fund may temporarily exceed the aforementioned limit for investment in ancillary liquid assets and other liquid instruments.

In selecting stocks, a systematic and disciplined approach is used in which the attractiveness of stocks is assessed on both fundamental and technical variables, which are then interpreted by quantitative models.

For the purpose of gaining exposure to shares of companies of the People's Republic of China ("PRC") listed in China, the Sub-fund may invest up to 10% of its net assets in China A-shares (via RQFII and/or QFII and/or Stock Connect programmes) and China B-shares issued by companies in the PRC and listed on PRC stock exchanges. At least one month's prior notice will be given to Investors if the Sub-fund intends to invest more than 10% of its net assets in China A-shares and China B-shares and the Prospectus will be updated accordingly.

Exchange traded and over-the-counter derivatives are permitted, including but not limited to futures, swaps and currency forwards. Whilst the Sub-fund may use derivatives extensively for investment purposes as well as for hedging and efficient portfolio management, it does not intend to utilize derivatives extensively for such purposes. The Sub-fund does not however use a specific derivatives strategy but will use derivatives non-extensively for investment purposes in accordance with its investment policies and for efficiently managing the investments of the Sub-fund.

The Sub-fund will not invest directly in:

- options, and
- swaptions.

Currency

The Sub-fund is exposed to the exchange rate movements of the currencies in which the assets of the Sub-fund are denominated.

January 2023 102 / 1075

Profile of the typical Investor

The Sub-fund is suitable for Investors who seek ESG considerations to be integrated as binding element in the investment process, while still seeking optimum returns. This Sub-fund is suitable for Investors who see funds as a convenient way of participating in capital market developments. It is also suitable for informed and/or experienced Investors wishing to attain defined investment objectives. The Sub-fund does not provide a capital guarantee. The Investor must be able to accept volatility. This Sub-fund is suitable for Investors who can afford to set aside the capital for at least 5-7 years. It can accommodate the investment objective of capital growth, income and/or portfolio diversification.

Please note that such information is provided for reference only and Investors should consider their own circumstances, including without limitation, their own risk tolerance level, financial circumstance, investment objective etc., before making any investment decisions. If in doubt, Investors should seek professional advice.

Risk profile of the Sub-fund

In emerging and less developed markets the legal, judicial and regulatory infrastructure is still developing and there may be legal uncertainty both for local market participants and their overseas counterparts. Some markets may carry higher risks for Investors who should therefore ensure that, before investing, they understand the risks involved and are satisfied that despite the substantial risk of loss of investment, their investment is suitable as part of their portfolio.

This Sub-fund might invest in China A-shares. Investments in China A-shares carry increased risks, most notably liquidity and credit risks. For further information on these risks, Investors should refer to the heading "Chinese markets risks" under "Section 4 — Risk Considerations" above.

Also, the investments in equity of companies may involve risks (for example linked to transferable securities and stock markets), such as exchange rates and volatility risks. The Sub-fund's investments are subject to market fluctuations. No assurance can, therefore, be given that the Sub-fund's investment objective will be achieved. It cannot be guaranteed either that the value of a Share in the Sub-fund will not fall below its value at the time of acquisition.

The sustainability risk profile can be split into different sustainability risk sources and expressed using five categories, ranging from (1) very low risk till (5) very high risk. The risk classification relates to both the probability and potential negative impact of sustainability risk on the portfolio return. The classification relates to the portfolio only: there is no comparison to any benchmark.

Robeco distinguishes between sustainability risk of companies and governments. For companies, there is a total risk classification, a classification of environmental risks, a classification of social risks, and a classification of governance risk. The classifications are based on a variety of Environmental, Social, and Governance (ESG) issues provided by a third party that is specialized in the assessment of sustainability risks. The classification provides an indication of the probability and potential impact of an ESG event in the period of one year.

Company Risk	Very Low	Low	Medium	High	Very High
Sustainability Risk (Overall)			Χ		
Environmental Risk		Χ			
Social Risk			Χ		
Governance Risk			Х		

Robeco makes use of a climate risk metric provided by a third party specialized in climate risk. Based on a 1.5-degrees decarbonization pathway, the potential impact of climate transition risk is estimated. This is a reflection of the potential decarbonization costs for the next 80 years, of which the heavy point is estimated to be approximately in 15 years. This impact on return is compared to the market risk profile of the fund and turned into risk classification.

Company Risk	Very Low	Low	Medium	High	Very High
Climate Transition Risk	Х				

January 2023 103 / 1075

Climate change leads to extreme weather events that may have a negative economic impact on investments. Based on a climate risk model provided by a third party specialized in climate risk, the physical risks that the portfolio is most vulnerable to are assessed. This Sub-fund's primary physical risks are (1) Extreme Heat, (2) Coastal Flooding, and (3) Tropical Cyclone.

Climate risk models are complex and surrounded by a high degree of uncertainty as result of assumptions and availability of data. As result, a change in the methodology may lead to a change in the risk classification. The climate risk model assesses the potential costs for decarbonizing for companies. Active policies and ambitions of companies are not taken into account contrary to the 'ESG' scores that focus on policies and ambitions.

Risk considerations for the Sub-fund

Investors should note that, in addition to the above mentioned risks, the Sub-fund may use derivatives as part of its investment strategy and such investments are inherently volatile and the Sub-fund could potentially be exposed to additional risks and costs should the market move against it. Such market conditions could mean that Investors could, in certain circumstances, face minimal or no returns, or may even suffer a loss on such investments.

The investment risk will be measured using quantitative techniques. The investment risk of using derivatives is also incorporated in these quantitative techniques. For more information regarding e.g. the exposure calculation method, the maximum leverage or the expected levels of leverage as a result of the use of derivatives as well as a brief explanation as to the basis for such calculation, please consult APPENDIX III — RISK MANAGEMENT PROCESS.

Base currency

EUR

Type of Currency Hedged Share Classes (H)

Portfolio Hedge

Issue date

13 December 2013

Share Classes	Management fee	Service fee	Туре	Performance Fee	
Regular share classes					
Class A	1.50%	0.16%	Accumulating	N/A	
Class AH	1.50%	0.16%	Accumulating	N/A	
Class A1	1.50%	0.16%	Distributing	N/A	
Class A1H	1.50%	0.16%	Distributing	N/A	
Class B	1.00%	0.16%	Distributing	N/A	
Class BH	1.00%	0.16%	Distributing	N/A	
Class D	1.00%	0.16%	Accumulating	N/A	
Class DH	1.00%	0.16%	Accumulating	N/A	
Class D2	1.50%	0.16%	Accumulating	N/A	
Class D2H	1.50%	0.16%	Accumulating	N/A	
Class D3	1.50%	0.16%	Distributing	N/A	
Class D3H	1.50%	0.16%	Distributing	N/A	
Class E	1.00%	0.16%	Distributing	N/A	
Class EH	1.00%	0.16%	Distributing	N/A	
Class M	2.25%	0.16%	Accumulating	N/A	
Class MH	2.25%	0.16%	Accumulating	N/A	
Class M2	2.50%	0.16%	Accumulating	N/A	
Class M2H	2.50%	0.16%	Accumulating	N/A	
Class M3	2.50%	0.16%	Distributing	N/A	
Class M3H	2.50%	0.16%	Distributing	N/A	
Privileged share classes			<u> </u>		
Class C	0.50%	0.16%	Distributing	N/A	
Class CH	0.50%	0.16%	Distributing	N/A	
Class Cx	0.50%	0.16%	Distributing	N/A	
Class CxH	0.50%	0.16%	Distributing	N/A	
Class F	0.50%	0.16%	Accumulating	N/A	
Class FH	0.50%	0.16%	Accumulating	N/A	
Class G	0.50%	0.16%	Distributing	N/A	
Class GH	0.50%	0.16%	Distributing	N/A	

January 2023 104 / 1075

Institutional share class	ses				
Class I	0.55%	0.12%	Accumulating	N/A	
Class IH	0.55%	0.12%	Accumulating	N/A	
Class IB	0.55%	0.12%	Distributing	N/A	
Class IBx	0.55%	0.12%	Distributing	N/A	
Class IBH	0.55%	0.12%	Distributing	N/A	
Class IBxH	0.55%	0.12%	Distributing	N/A	
Class IE	0.55%	0.12%	Distributing	N/A	
Class Z	0.00%	0.00%	Accumulating	N/A	
Class ZH	0.00%	0.00%	Accumulating	N/A	
Class ZB	0.00%	0.00%	Distributing	N/A	•
Class ZBH	0.00%	0.00%	Distributing	N/A	•

See Section 3.1 for a more detailed description of all Fees and Expenses.

January 2023 105 / 1075

I) Robeco QI Global Developed Multi-Factor Equities

Investment policy

Objective

The aim of the Sub-fund is to provide long term capital growth while at the same time aiming for a better sustainability profile compared to the Benchmark by promoting certain ESG (i.e. Environmental, Social and corporate Governance) characteristics and integrating sustainability risks in the investment process.

Strategy

The Sub-fund will take exposure of at least two-thirds of its total assets to equities of companies that mainly operate in mature economies (developed markets) all over the world. The Sub-fund focuses on offering exposure to multiple factors such as but not limited to, a strategy focusing on equity with a low level of expected risk (Low volatility); a strategy focusing on stocks with an attractive valuation (Value); a strategy focusing on stocks of companies with a medium term attractive performance trend (Momentum); and a strategy focusing on high quality equities, e.g. equity of companies with strong balance sheets and high profitability (Quality). The Sub-fund invests systematically in companies exposed to these factors in a diversified way. In selecting stocks, a systematic and disciplined approach is used in which the attractiveness of stocks is assessed on both fundamental and technical variables, which are then interpreted by quantitative models.

The Sub-fund promotes environmental and/or social characteristics within the meaning of Article 8 of the Regulation (EU) 2019/2088 of 27 November 2019 on sustainability-related disclosures in the financial sector. The Sub-fund strives for economic results, while at the same time taking into account environmental, social and governance characteristics which are further explained in Appendix VIII.

The Sub-fund is actively managed. The majority of the stocks selected will be components of the Benchmark, but stocks outside the Benchmark may be selected too. The Management Company may use its discretion to invest in companies or sectors not included in the Benchmark based upon the outcome of a proprietary quantitative model.

The Sub-fund can deviate substantially from the weightings of the Benchmark. The investment strategy aims to offer a better risk-adjusted return than the Benchmark over the long run whilst still controlling relative risk through the application of limits (on countries, sectors and issuers) to limit the extent of deviation from the Benchmark (see APPENDIX III — RISK MANAGEMENT PROCESS). This will consequently limit the deviation of the performance relative to the Benchmark.

The Benchmark is a broad market weighted index that is not consistent with the environmental, social and governance characteristics promoted by the Sub-fund.

Financial Instruments and Investment Restrictions With due consideration given to the investment restrictions and to the extent permitted by the applicable legislation, the Sub-fund may invest in equities, convertible bonds, bonds, units of UCITS and/or other UCIs and derivatives to achieve the investment goals of the Sub-fund.

The Sub-fund may also invest in money market instruments, bank deposits (other than deposits at sight) and other eligible liquid assets for treasury purposes and in case of unfavourable market conditions.

The Sub-fund may hold up to 20% of its net assets in ancillary liquid assets (bank deposits at sight, such as cash held in current accounts). Under exceptionally unfavourable market conditions and if justified in the interest of the Shareholders, the Sub-fund may temporarily exceed the aforementioned limit for investment in ancillary liquid assets and other liquid instruments.

Exchange traded and over-the-counter derivatives are permitted, including but not limited to futures, swaps and currency forwards. Whilst the Sub-fund may use derivatives extensively for investment purposes as well as for hedging and efficient portfolio management, it does not intend to utilize derivatives extensively for such purposes. The Sub-fund does not however use a specific derivatives strategy but will use derivatives non-extensively for investment purposes in accordance with its investment policies and for efficiently managing the investments of the Sub-fund.

The Sub-fund will not invest directly in:

- options, and
- swaptions.

Currency

The Sub-fund is exposed to the exchange rate movements of the currencies in which the assets of the Sub-fund are denominated.

January 2023 106 / 1075

Profile of the typical Investor

The Sub-fund is suitable for Investors who seek ESG considerations to be integrated as binding element in the investment process, while still seeking optimum returns. This Sub-fund is suitable for Investors who see funds as a convenient way of participating in capital market developments. It is also suitable for informed and/or experienced Investors wishing to attain defined investment objectives. The Sub-fund does not provide a capital guarantee. The Investor must be able to accept volatility. This Sub-fund is suitable for Investors who can afford to set aside the capital for at least 5-7 years. It can accommodate the investment objective of capital growth, income and/or portfolio diversification.

Please note that such information is provided for reference only and Investors should consider their own circumstances, including without limitation, their own risk tolerance level, financial circumstance, investment objective etc., before making any investment decisions. If in doubt, Investors should seek professional advice.

Risk profile of the Sub-fund

The investments in equity of companies may involve risks (for example linked to transferable securities and stock markets), such as exchange rates and volatility risks. The Sub-fund's investments are subject to market fluctuations. No assurance can, therefore, be given that the Sub-fund's investment objective will be achieved. It cannot be guaranteed either that the value of a Share in the Sub-fund will not fall below its value at the time of acquisition.

The sustainability risk profile can be split into different sustainability risk sources and expressed using five categories, ranging from (1) very low risk till (5) very high risk. The risk classification relates to both the probability and potential negative impact of sustainability risk on the portfolio return. The classification relates to the portfolio only: there is no comparison to any benchmark.

Robeco distinguishes between sustainability risk of companies and governments. For companies, there is a total risk classification, a classification of environmental risks, a classification of social risks, and a classification of governance risk. The classifications are based on a variety of Environmental, Social, and Governance (ESG) issues provided by a third party that is specialized in the assessment of sustainability risks. The classification provides an indication of the probability and potential impact of an ESG event in the period of one year.

Company Risk	Very Low	Low	Medium	High	Very High
Sustainability Risk (Overall)		Χ			
Environmental Risk	Χ				
Social Risk			X		
Governance Risk		Χ			

Robeco makes use of a climate risk metric provided by a third party specialized in climate risk. Based on a 1.5-degrees decarbonization pathway, the potential impact of climate transition risk is estimated. This is a reflection of the potential decarbonization costs for the next 80 years, of which the heavy point is estimated to be approximately in 15 years. This impact on return is compared to the market risk profile of the fund and turned into risk classification.

Company Risk	Very Low	Low	Medium	High	Very High
Climate Transition Risk	Χ				

Climate change leads to extreme weather events that may have a negative economic impact on investments. Based on a climate risk model provided by a third party specialized in climate risk, the physical risks that the portfolio is most vulnerable to are assessed. This Sub-fund's primary physical risks are (1) Extreme Heat, (2) Coastal Flooding, and (3) Tropical Cyclone.

Climate risk models are complex and surrounded by a high degree of uncertainty as result of assumptions and availability of data. As result, a change in the methodology may lead to a change in the risk classification. The climate risk model assesses the potential costs for decarbonizing for

January 2023 107 / 1075

companies. Active policies and ambitions of companies are not taken into account contrary to the 'ESG' scores that focus on policies and ambitions.

Risk considerations for the Sub-fund

Investors should note that, in addition to the above mentioned risks, the Sub-fund may use derivatives as part of its investment strategy and such investments are inherently volatile and the Sub-fund could potentially be exposed to additional risks and costs should the market move against it. Such market conditions could mean that Investors could, in certain circumstances, face minimal or no returns, or may even suffer a loss on such investments.

The investment risk will be measured using quantitative techniques. The investment risk of using derivatives is also incorporated in these quantitative techniques. For more information regarding e.g. the exposure calculation method, the maximum leverage or the expected levels of leverage as a result of the use of derivatives as well as a brief explanation as to the basis for such calculation, please consult APPENDIX III — RISK MANAGEMENT PROCESS.

Base currency

EUR

Type of Currency Hedged Share Classes (H) Portfolio Hedge

Issue date

17 September 2015

Share Classes Management fee Service Regular share classes 1.50% 0.16% Class A 1.50% 0.16% Class AH 1.50% 0.16% Class A1 1.50% 0.16% Class B 1.00% 0.16% Class BH 1.00% 0.16% Class D 1.00% 0.16% Class DH 1.00% 0.16% Class D2 1.50% 0.16% Class D2H 1.50% 0.16% Class D3 1.50% 0.16% Class D3 1.50% 0.16% Class B4 1.00% 0.16% Class B5 1.00% 0.16% Class B6 1.00% 0.16% Class B7 1.50% 0.16% Class B7 1.50% 0.16% Class B7 1.50% 0.16% Class M 2.25% 0.16% Class M1 2.25% 0.16% Class M2 2.50% 0.16%	% Accumulating N/A % Accumulating N/A % Distributing N/A
Class A 1.50% 0.169 Class AH 1.50% 0.169 Class A1 1.50% 0.169 Class A1H 1.50% 0.169 Class B 1.00% 0.169 Class BH 1.00% 0.169 Class D 1.00% 0.169 Class DH 1.00% 0.169 Class D2 1.50% 0.169 Class D2H 1.50% 0.169 Class D3 1.50% 0.169 Class D3H 1.50% 0.169 Class E 1.00% 0.169 Class BH 1.00% 0.169 Class BH 1.00% 0.169 Class M 2.25% 0.169 Class M2 2.50% 0.169 Class M2H 2.50% 0.169 Class M3 2.50% 0.169 Class M3H 2.50% 0.169 Class M3H 2.50% 0.169	6 Accumulating N/A 6 Distributing N/A
Class AH 1.50% 0.169 Class A1 1.50% 0.169 Class A1H 1.50% 0.169 Class B 1.00% 0.169 Class BH 1.00% 0.169 Class D 1.00% 0.169 Class DH 1.00% 0.169 Class D2 1.50% 0.169 Class D2H 1.50% 0.169 Class D3 1.50% 0.169 Class D3H 1.50% 0.169 Class E 1.00% 0.169 Class BH 1.00% 0.169 Class M 2.25% 0.169 Class MH 2.25% 0.169 Class M2 2.50% 0.169 Class M3 2.50% 0.169 Class M3H 2.50% 0.169 Privileged share classes 0.169	6 Accumulating N/A 6 Distributing N/A
Class A1 1.50% 0.169 Class A1H 1.50% 0.169 Class B 1.00% 0.169 Class BH 1.00% 0.169 Class D 1.00% 0.169 Class DH 1.00% 0.169 Class D2 1.50% 0.169 Class D2H 1.50% 0.169 Class D3 1.50% 0.169 Class D3H 1.50% 0.169 Class E 1.00% 0.169 Class B 1.00% 0.169 Class M 2.25% 0.169 Class MH 2.25% 0.169 Class M2 2.50% 0.169 Class M3H 2.50% 0.169 Class M3H 2.50% 0.169 Privileged share classes	6 Distributing N/A
Class A1H 1.50% 0.169 Class B 1.00% 0.169 Class BH 1.00% 0.169 Class D 1.00% 0.169 Class DH 1.00% 0.169 Class D2 1.50% 0.169 Class D2H 1.50% 0.169 Class D3 1.50% 0.169 Class D3H 1.50% 0.169 Class E 1.00% 0.169 Class EH 1.00% 0.169 Class M 2.25% 0.169 Class M2 2.50% 0.169 Class M2H 2.50% 0.169 Class M3 2.50% 0.169 Class M3H 2.50% 0.169 Privileged share classes 0.169	% Distributing N/A % Distributing N/A % Distributing N/A
Class B 1.00% 0.169 Class BH 1.00% 0.169 Class D 1.00% 0.169 Class DH 1.00% 0.169 Class D2 1.50% 0.169 Class D3H 1.50% 0.169 Class D3H 1.50% 0.169 Class E 1.00% 0.169 Class EH 1.00% 0.169 Class MH 2.25% 0.169 Class M2 2.50% 0.169 Class M2H 2.50% 0.169 Class M3 2.50% 0.169 Class M3H 2.50% 0.169 Privileged share classes 0.169	% Distributing N/A % Distributing N/A
Class BH 1.00% 0.169 Class D 1.00% 0.169 Class DH 1.00% 0.169 Class D2 1.50% 0.169 Class D3H 1.50% 0.169 Class D3H 1.50% 0.169 Class E 1.00% 0.169 Class BH 1.00% 0.169 Class M 2.25% 0.169 Class MH 2.25% 0.169 Class M2 2.50% 0.169 Class M3H 2.50% 0.169 Class M3H 2.50% 0.169 Privileged share classes 0.169	% Distributing N/A
Class D 1.00% 0.169 Class DH 1.00% 0.169 Class D2 1.50% 0.169 Class D2H 1.50% 0.169 Class D3 1.50% 0.169 Class D3H 1.50% 0.169 Class E 1.00% 0.169 Class BH 1.00% 0.169 Class M 2.25% 0.169 Class MH 2.25% 0.169 Class M2 2.50% 0.169 Class M3H 2.50% 0.169 Class M3H 2.50% 0.169 Privileged share classes 0.169	
Class DH 1.00% 0.169 Class D2 1.50% 0.169 Class D2H 1.50% 0.169 Class D3 1.50% 0.169 Class D3H 1.50% 0.169 Class E 1.00% 0.169 Class EH 1.00% 0.169 Class M 2.25% 0.169 Class MH 2.25% 0.169 Class M2 2.50% 0.169 Class M3H 2.50% 0.169 Class M3H 2.50% 0.169 Privileged share classes 0.169	% Accumulating N/A
Class D2 1.50% 0.169 Class D2H 1.50% 0.169 Class D3 1.50% 0.169 Class D3H 1.50% 0.169 Class E 1.00% 0.169 Class EH 1.00% 0.169 Class M 2.25% 0.169 Class MH 2.25% 0.169 Class M2 2.50% 0.169 Class M3H 2.50% 0.169 Class M3H 2.50% 0.169 Privileged share classes 0.169	
Class D2H 1.50% 0.169 Class D3 1.50% 0.169 Class D3H 1.50% 0.169 Class E 1.00% 0.169 Class EH 1.00% 0.169 Class M 2.25% 0.169 Class MH 2.25% 0.169 Class M2 2.50% 0.169 Class M2H 2.50% 0.169 Class M3 2.50% 0.169 Class M3H 2.50% 0.169 Privileged share classes	% Accumulating N/A
Class D3 1.50% 0.169 Class D3H 1.50% 0.169 Class E 1.00% 0.169 Class EH 1.00% 0.169 Class M 2.25% 0.169 Class MH 2.25% 0.169 Class M2 2.50% 0.169 Class M2H 2.50% 0.169 Class M3 2.50% 0.169 Class M3H 2.50% 0.169 Privileged share classes 0.169	
Class D3H 1.50% 0.169 Class E 1.00% 0.169 Class EH 1.00% 0.169 Class M 2.25% 0.169 Class MH 2.25% 0.169 Class M2 2.50% 0.169 Class M2H 2.50% 0.169 Class M3 2.50% 0.169 Class M3H 2.50% 0.169 Privileged share classes	
Class E 1.00% 0.169 Class EH 1.00% 0.169 Class M 2.25% 0.169 Class MH 2.25% 0.169 Class M2 2.50% 0.169 Class M2H 2.50% 0.169 Class M3 2.50% 0.169 Class M3H 2.50% 0.169 Privileged share classes 0.169	
Class EH 1.00% 0.16% Class M 2.25% 0.16% Class MH 2.25% 0.16% Class M2 2.50% 0.16% Class M2H 2.50% 0.16% Class M3 2.50% 0.16% Class M3H 2.50% 0.16% Privileged share classes 0.16%	
Class M 2.25% 0.16% Class MH 2.25% 0.16% Class M2 2.50% 0.16% Class M2H 2.50% 0.16% Class M3 2.50% 0.16% Class M3H 2.50% 0.16% Privileged share classes 0.16%	% Distributing N/A
Class MH 2.25% 0.16% Class M2 2.50% 0.16% Class M2H 2.50% 0.16% Class M3 2.50% 0.16% Class M3H 2.50% 0.16% Privileged share classes	% Distributing N/A
Class M2 2.50% 0.16% Class M2H 2.50% 0.16% Class M3 2.50% 0.16% Class M3H 2.50% 0.16% Privileged share classes 0.16%	% Accumulating N/A
Class M2 2.50% 0.16% Class M2H 2.50% 0.16% Class M3 2.50% 0.16% Class M3H 2.50% 0.16% Privileged share classes 0.16%	% Accumulating N/A
Class M3 2.50% 0.16% Class M3H 2.50% 0.16% Privileged share classes	% Accumulating N/A
Class M3 2.50% 0.16% Class M3H 2.50% 0.16% Privileged share classes	% Accumulating N/A
Privileged share classes	% Distributing N/A
	% Distributing N/A
Class C 0.50% 0.169	·
	% Distributing N/A
Class CH 0.50% 0.169	% Distributing N/A
Class Cx 0.50% 0.169	
Class CxH 0.50% 0.169	
Class F 0.50% 0.169	% Accumulating N/A
Class FH 0.50% 0.169	% Accumulating N/A
Class G 0.50% 0.169	% Distributing N/A
Class GH 0.50% 0.169	
Institutional share classes	<u>U</u>
Class I 0.55% 0.12%	% Accumulating N/A
Class IH 0.55% 0.12%	% Accumulating N/A
Class IB 0.55% 0.12%	
Class IBx 0.55% 0.129	
Class IBH 0.55% 0.129	
Class IBxH 0.55% 0.129	% Distributing N/A
Class IE 0.55% 0.12%	% Distributing N/A % Distributing N/A
Class Z 0.00% 0.009	% Distributing N/A % Distributing N/A % Distributing N/A % Distributing N/A

January 2023 108 / 1075



Class ZH	0.00%	0.00%	Accumulating	N/A	
Class ZB	0.00%	0.00%	Distributing	N/A	
Class ZBH	0.00%	0.00%	Distributing	N/A	

See Section 3.1 for a more detailed description of all Fees and Expenses.

January 2023 109 / 1075

m) Robeco QI Emerging Markets Sustainable Active Equities

Investment policy

Objective

The aim of the Sub-fund is to provide long term capital growth while at the same time aiming for a better sustainability profile compared to the Benchmark by promoting certain ESG (i.e. Environmental, Social and corporate Governance) characteristics and integrating sustainability risks in the investment process. The Sub-fund also aims for an improved environmental footprint compared to the Benchmark.

Strategy

The Sub-fund will take exposure of at least two-thirds of its total assets to equities or depository receipts of large cap companies incorporated or exercising a preponderant part of their economic activities in Emerging Countries or other countries that are included in the Benchmark (MSCI Emerging Markets Standard Index Net).

The Sub-fund promotes environmental and/or social characteristics within the meaning of Article 8 of the Regulation (EU) 2019/2088 of 27 November 2019 on sustainability-related disclosures in the financial sector. The Sub-fund strives for economic results, while at the same time taking into account environmental, social and governance characteristics which are further explained in Appendix VIII.

The Sub-fund is actively managed. The Sub-fund uses a quantitative stock selection strategy which ranks stocks on their expected future relative performance using a strategy focusing on stocks with an attractive valuation (Value); a strategy focusing on stocks of companies with a medium term attractive performance trend (Momentum); and a strategy focusing on high quality equities, e.g. equity of companies with strong balance sheets and high profitability (Quality). The majority of stocks selected through this approach will be components of the Benchmark, but stocks outside the Benchmark may be selected too. The Sub-fund can deviate from the weightings of the Benchmark. Highly ranked stocks are overweighted against the Benchmark, whereas low-ranked stocks are underweighted, resulting in a well-diversified portfolio. The Sub-fund selects the most attractive stocks out of approximately 600 liquid emerging markets stocks, based on market capitalization and trading volume, with lower trading costs. The Sub-fund aims to outperform the Benchmark over the long run, whilst still controlling relative risk through the applications of limits (on countries and sectors) to the extent of deviation from the Benchmark. This will consequently limit the deviation of the performance relative to the Benchmark.

The Benchmark is a broad market weighted index that is not consistent with the environmental, social and governance characteristics promoted by the Sub-fund.

Financial Instruments and Investment Restrictions With due consideration given to the investment restrictions and to the extent permitted by the applicable legislation, the Sub-fund may invest in equities, convertible bonds, bonds, units of UCITS and/or other UCIs and derivatives to achieve the investment goals of the Sub-fund.

The Sub-fund may also invest in money market instruments, bank deposits (other than deposits at sight) and other eligible liquid assets for treasury purposes and in case of unfavourable market conditions.

The Sub-fund may hold up to 20% of its net assets in ancillary liquid assets (bank deposits at sight, such as cash held in current accounts). Under exceptionally unfavourable market conditions and if justified in the interest of the Shareholders, the Sub-fund may temporarily exceed the aforementioned limit for investment in ancillary liquid assets and other liquid instruments.

Exchange traded and over-the-counter derivatives are permitted, including but not limited to futures, swaps and currency forwards. Whilst the Sub-fund may use derivatives extensively for investment purposes as well as for hedging and efficient portfolio management, it does not intend to utilize derivatives extensively for such purposes. The Sub-fund does not however use a specific derivatives strategy but will use derivatives non-extensively for investment purposes in accordance with its investment policies and for efficiently managing the investments of the Sub-fund.

For the purpose of gaining exposure to shares of companies of the People's Republic of China ("PRC") listed in China, the Sub-fund may invest up to 30% of its net assets in China A-shares (via RQFII and/or QFII and/or Stock Connect programmes) and China B-shares issued by companies in the PRC and listed on PRC stock exchanges. At least one month's prior notice will be given to Investors if the Sub-fund intends to invest more than 30% of its net assets in China A-shares and China B-shares and the Prospectus will be updated accordingly.

The Sub-fund will not invest directly in:

options, and

January 2023 110 / 1075



- swaptions.

Currency

The Sub-fund is exposed to the exchange rate movements of the currencies in which the assets of the Sub-fund are denominated.

Profile of the typical Investor

The Sub-fund is suitable for Investors who want ESG considerations to be integrated as binding element in the investment process, but also to make a contribution to an environmental objective e.g. environmental footprint reduction, in addition to creating returns. It is also suitable for informed and/or experienced Investors wishing to attain defined investment objectives. The Sub-fund does not provide a capital guarantee. The Investor must be able to accept substantial volatility. This Sub-fund is suitable for Investors who can afford to set aside the capital for at least 5-7 years. It can accommodate the investment objective of capital growth, income and/or portfolio diversification.

Please note that such information is provided for reference only and Investors should consider their own circumstances, including without limitation, their own risk tolerance level, financial circumstance, investment objective etc., before making any investment decisions. If in doubt, Investors should seek professional advice.

Risk profile of the Sub-fund

In emerging and less developed markets the legal, judicial and regulatory infrastructure is still developing and there may be legal uncertainty both for local market participants and their overseas counterparts. Some markets may carry higher risks for Investors who should therefore ensure that, before investing, they understand the risks involved and are satisfied that despite the substantial risk of loss of investment, their investment is suitable as part of their portfolio.

This Sub-fund might invest in China A-shares. Investments in China A-shares carry increased risks, most notably liquidity and credit risks. For further information on these risks, Investors should refer to the heading "Chinese markets risks" under "Section 4 – Risk Considerations" above.

The investments in equity of companies may involve risks (for example linked to transferable securities and stock markets), such as exchange rates and volatility risks. The Sub-fund's investments are subject to market fluctuations. No assurance can, therefore, be given that the Sub-fund's investment objective will be achieved. It cannot be guaranteed either that the value of a Share in the Sub-fund will not fall below its value at the time of acquisition.

The sustainability risk profile can be split into different sustainability risk sources and expressed using five categories, ranging from (1) very low risk till (5) very high risk. The risk classification relates to both the probability and potential negative impact of sustainability risk on the portfolio return. The classification relates to the portfolio only: there is no comparison to any benchmark.

Robeco distinguishes between sustainability risk of companies and governments. For companies, there is a total risk classification, a classification of environmental risks, a classification of social risks, and a classification of governance risk. The classifications are based on a variety of Environmental, Social, and Governance (ESG) issues provided by a third party that is specialized in the assessment of sustainability risks. The classification provides an indication of the probability and potential impact of an ESG event in the period of one year.

Company Risk	Very Low	Low	Medium	High	Very High
Sustainability Risk (Overall)			Χ		
Environmental Risk		Χ			
Social Risk			Χ		
Governance Risk			Х		

Robeco makes use of a climate risk metric provided by a third party specialized in climate risk. Based on a 1.5-degrees decarbonization pathway, the potential impact of climate transition risk is estimated. This is a reflection of the potential decarbonization costs for the next 80 years, of which the heavy point is estimated to be approximately in 15 years. This impact on return is compared to the market risk profile of the fund and turned into risk classification.

January 2023 111 / 1075

Company Risk	Very Low	Low	Medium	High	Very High
Climate Transition Risk		Χ			

Climate change leads to extreme weather events that may have a negative economic impact on investments. Based on a climate risk model provided by a third party specialized in climate risk, the physical risks that the portfolio is most vulnerable to are assessed. This Sub-fund's primary physical risks are (1) Extreme Heat, (2) Coastal Flooding, and (3) Tropical Cyclone.

Climate risk models are complex and surrounded by a high degree of uncertainty as result of assumptions and availability of data. As result, a change in the methodology may lead to a change in the risk classification. The climate risk model assesses the potential costs for decarbonizing for companies. Active policies and ambitions of companies are not taken into account contrary to the 'ESG' scores that focus on policies and ambitions.

Risk considerations for the Subfund

Classes (H)

Investors should note that, in addition to the above mentioned risks, the Sub-fund may use derivatives as part of its investment strategy and such investments are inherently volatile and the Sub-fund could potentially be exposed to additional risks and costs should the market move against it. Such market conditions could mean that Investors could, in certain circumstances, face minimal or no returns, or may even suffer a loss on such investments.

The investment risk will be measured using quantitative techniques. The investment risk of using derivatives is also incorporated in these quantitative techniques. For more information regarding e.g. the exposure calculation method, the maximum leverage or the expected levels of leverage as a result of the use of derivatives as well as a brief explanation as to the basis for such calculation, please consult APPENDIX III — RISK MANAGEMENT PROCESS.

Base currency	USD
Type of Currency Hedged Share	Portfolio Hedge

Issue date 10 December 2014

Share Classes	Management fee	Service fee	Туре	Performance Fee	
Regular share classes	S				
Class A	1.50%	0.20%	Accumulating	N/A	
Class AH	1.50%	0.20%	Accumulating	N/A	
Class A1	1.50%	0.20%	Distributing	N/A	
Class A1H	1.50%	0.20%	Distributing	N/A	
Class B	1.25%	0.20%	Distributing	N/A	
Class BH	1.25%	0.20%	Distributing	N/A	
Class Bx	1.25%	0.20%	Distributing	N/A	
Class BxH	1.25%	0.20%	Distributing	N/A	
Class D	1.25%	0.20%	Accumulating	N/A	
Class DH	1.25%	0.20%	Accumulating	N/A	
Class D2	1.50%	0.20%	Accumulating	N/A	
Class D2H	1.50%	0.20%	Accumulating	N/A	
Class D3	1.50%	0.20%	Distributing	N/A	
Class D3H	1.50%	0.20%	Distributing	N/A	
Class E	1.25%	0.20%	Distributing	N/A	
Class EH	1.25%	0.20%	Distributing	N/A	
Class M	2.25%	0.20%	Accumulating	N/A	
Class MH	2.25%	0.20%	Accumulating	N/A	
Class M2	2.50%	0.20%	Accumulating	N/A	
Class M2H	2.50%	0.20%	Accumulating	N/A	
Class M3	2.50%	0.20%	Distributing	N/A	
Class M3H	2.50%	0.20%	Distributing	N/A	

January 2023 112 / 1075

Privileged share class	ses				
Class C	0.60%	0.20%	Distributing	N/A	
Class CH	0.60%	0.20%	Distributing	N/A	
Class Cx	0.60%	0.20%	Distributing	N/A	
Class CxH	0.60%	0.20%	Distributing	N/A	
Class F	0.60%	0.20%	Accumulating	N/A	
Class FH	0.60%	0.20%	Accumulating	N/A	
Class G	0.60%	0.20%	Distributing	N/A	
Class GH	0.60%	0.20%	Distributing	N/A	
Institutional share cla	asses				
Class I	0.60%	0.16%	Accumulating	N/A	
Class IH	0.60%	0.16%	Accumulating	N/A	
Class IB	0.60%	0.16%	Distributing	N/A	
Class IBx	0.60%	0.16%	Distributing	N/A	
Class IBH	0.60%	0.16%	Distributing	N/A	
Class IBxH	0.60%	0.16%	Distributing	N/A	
Class IE	0.60%	0.16%	Distributing	N/A	
Class IEH	0.60%	0.16%	Distributing	N/A	
Class Z	0.00%	0.00%	Accumulating	N/A	•
Class ZH	0.00%	0.00%	Accumulating	N/A	•
Class ZB	0.00%	0.00%	Distributing	N/A	•
Class ZBH	0.00%	0.00%	Distributing	N/A	•

See Section 3.1 for a more detailed description of all Fees and Expenses.

January 2023 113 / 1075

n) Robeco QI Global Developed Conservative Equities

Investment policy

Objective

The aim of the Sub-fund is to provide long term capital growth while at the same time aiming for a better sustainability profile compared to the Benchmark by promoting certain ESG (i.e. Environmental, Social and corporate Governance) characteristics and integrating sustainability risks in the investment process.

Strategy

The Sub-fund will take exposure of at least two-thirds of its total assets to equities of companies that mainly operate in mature economies (developed markets) all over the world. The Sub-fund will focus on investing in equities that show lower expected volatility than average global equity. Conservative stands for the focus on equity with lower expected volatility.

The Sub-fund promotes environmental and/or social characteristics within the meaning of Article 8 of the Regulation (EU) 2019/2088 of 27 November 2019 on sustainability-related disclosures in the financial sector. The Sub-fund strives for economic results, while at the same time taking into account environmental, social and governance characteristics which are further explained in Appendix VIII.

The Sub-fund is actively managed. The majority of stocks selected will be components of the Benchmark, but stocks outside the Benchmark may be selected too. The Sub-fund can deviate substantially from the weightings of the Benchmark. The Sub-fund aims to achieve returns equal to, or greater than, those on the Benchmark with lower expected downside risk, whilst still controlling relative risk through the applications of limits (on countries and sectors) to the extent of deviation from the Benchmark.

The Benchmark is a broad market weighted index that is not consistent with the environmental, social and governance characteristics promoted by the Sub-fund.

Financial Instruments and Investment Restrictions

With due consideration given to the investment restrictions and to the extent permitted by the applicable legislation, the Sub-fund may invest in equities, convertible bonds, securities issued and/or guaranteed by government, public or local authority with a minimum rating of investment grade, non-government bonds, units of UCITS and/or other UCIs and derivatives to achieve the investment goals of the Sub-fund.

The Sub-fund may also invest in money market instruments, bank deposits (other than deposits at sight) and other eligible liquid assets for treasury purposes and in case of unfavourable market conditions.

The Sub-fund may hold up to 20% of its net assets in ancillary liquid assets (bank deposits at sight, such as cash held in current accounts). Under exceptionally unfavourable market conditions and if justified in the interest of the Shareholders, the Sub-fund may temporarily exceed the aforementioned limit for investment in ancillary liquid assets and other liquid instruments.

Exchange traded and over-the-counter derivatives are permitted, including but not limited to futures, swaps and currency forwards. Whilst the Sub-fund may use derivatives extensively for investment purposes as well as for hedging and efficient portfolio management, it does not intend to utilize derivatives extensively for such purposes. The Sub-fund does not however use a specific derivatives strategy but will use derivatives non-extensively for investment purposes in accordance with its investment policies and for efficiently managing the investments of the Sub-fund.

The Sub-fund will not invest directly in:

- options, and
- swaptions.

Currency

The Sub-fund is exposed to the exchange rate movements of the currencies in which the assets of the Sub-fund are denominated.

Profile of the typical Investor

The Sub-fund is suitable for Investors who seek ESG considerations to be integrated as binding element in the investment process, while still seeking optimum returns. This Sub-fund is suitable for Investors who see funds as a convenient way of participating in capital market developments. It is also suitable for informed and/or experienced Investors wishing to attain defined investment objectives. The Sub-fund does not provide a capital guarantee. The Investor must be able to accept volatility. This Sub-fund is suitable for Investors who can afford to set aside the capital for at least 5-

January 2023 114 / 1075



7 years. It can accommodate the investment objective of capital growth, income and/or portfolio diversification.

Please note that such information is provided for reference only and Investors should consider their own circumstances, including without limitation, their own risk tolerance level, financial circumstance, investment objective etc., before making any investment decisions. If in doubt, Investors should seek professional advice.

Risk profile of the Sub-fund

The investments in equity of companies may involve risks (for example linked to transferable securities and stock markets), such as exchange rates and volatility risks. The Sub-fund's investments are subject to market fluctuations. No assurance can, therefore, be given that the Sub-fund's investment objective will be achieved. It cannot be guaranteed either that the value of a Share in the Sub-fund will not fall below its value at the time of acquisition.

The sustainability risk profile can be split into different sustainability risk sources and expressed using five categories, ranging from (1) very low risk till (5) very high risk. The risk classification relates to both the probability and potential negative impact of sustainability risk on the portfolio return. The classification relates to the portfolio only: there is no comparison to any benchmark.

Robeco distinguishes between sustainability risk of companies and governments. For companies, there is a total risk classification, a classification of environmental risks, a classification of social risks, and a classification of governance risk. The classifications are based on a variety of Environmental, Social, and Governance (ESG) issues provided by a third party that is specialized in the assessment of sustainability risks. The classification provides an indication of the probability and potential impact of an ESG event in the period of one year.

Company Risk	Very Low	Low	Medium	High	Very High
Sustainability Risk (Overall)		Χ			
Environmental Risk	Χ				
Social Risk			Χ		
Governance Risk		Χ			

Robeco makes use of a climate risk metric provided by a third party specialized in climate risk. Based on a 1.5-degrees decarbonization pathway, the potential impact of climate transition risk is estimated. This is a reflection of the potential decarbonization costs for the next 80 years, of which the heavy point is estimated to be approximately in 15 years. This impact on return is compared to the market risk profile of the fund and turned into risk classification.

Company Risk	Very Low	Low	Medium	High	Very High
Climate Transition Risk		Χ			

Climate change leads to extreme weather events that may have a negative economic impact on investments. Based on a climate risk model provided by a third party specialized in climate risk, the physical risks that the portfolio is most vulnerable to are assessed. This Sub-fund's primary physical risks are (1) Extreme Heat, (2) Coastal Flooding, and (3) Tropical Cyclone.

Climate risk models are complex and surrounded by a high degree of uncertainty as result of assumptions and availability of data. As result, a change in the methodology may lead to a change in the risk classification. The climate risk model assesses the potential costs for decarbonizing for companies. Active policies and ambitions of companies are not taken into account contrary to the 'ESG' scores that focus on policies and ambitions.

Risk considerations for the Sub-fund

Investors should note that, in addition to the above mentioned risks, the Sub-fund may use derivatives as part of its investment strategy and such investments are inherently volatile and the Sub-fund could potentially be exposed to additional risks and costs should the market move

January 2023 115 / 1075

against it. Such market conditions could mean that Investors could, in certain circumstances, face minimal or no returns, or may even suffer a loss on such investments.

The investment risk will be measured using quantitative techniques. The investment risk of using derivatives is also incorporated in these quantitative techniques. For more information regarding e.g. the exposure calculation method, the maximum leverage or the expected levels of leverage as a result of the use of derivatives as well as a brief explanation as to the basis for such calculation, please consult APPENDIX III — RISK MANAGEMENT PROCESS.

Base currency

EUR

Type of Currency Hedged Share Classes (H)

Portfolio Hedge

Issue date	17 September 2015				
Share Classes	Management fee	Service fee	Туре	Performance Fee	
Regular share class	es				
Class A	1.50%	0.16%	Accumulating	N/A	
Class AH	1.50%	0.16%	Accumulating	N/A	
Class A1	1.50%	0.16%	Distributing	N/A	
Class A1H	1.50%	0.16%	Distributing	N/A	
Class B*	0.80%	0.16%	Distributing	N/A	
Class Ba*	0.80%	0.16%	Distributing	N/A	
Class BH*	0.80%	0.16%	Distributing	N/A	
Class BaH*	0.80%	0.16%	Distributing	N/A	
Class D	0.80%	0.16%	Accumulating	N/A	
Class DH	0.80%	0.16%	Accumulating	N/A	
Class D2	1.50%	0.16%	Accumulating	N/A	
Class D2H	1.50%	0.16%	Accumulating	N/A	
Class D3	1.50%	0.16%	Distributina	N/A	
Class D3H	1.50%	0.16%	Distributing	N/A	
Class E*	0.80%	0.16%	Distributing	N/A	
Class EH*	0.80%	0.16%	Distributing	N/A	
Class M	2.25%	0.16%	Accumulating	N/A	
Class MH	2.25%	0.16%	Accumulating	N/A	
Class M2	2.50%	0.16%	Accumulating	N/A	
Class M2H	2.50%	0.16%	Accumulating	N/A	
Class M3	2.50%	0.16%	Distributing	N/A	
Class M3H	2.50%	0.16%	Distributing	N/A	
Privileged share cla		0.1070	Distributing	14/71	
Class C*	0.50%	0.16%	Distributing	N/A	
Class CH*	0.50%	0.16%	Distributing	N/A	
Class Cx	0.50%	0.16%	Distributing	N/A	
Class CxH	0.50%	0.16%	Distributing	N/A	
Class F	0.50%	0.16%	Accumulating	N/A	
Class FH	0.50%	0.16%	Accumulating	N/A	
Class G*	0.50%	0.16%	Distributing	N/A	
Class GH*	0.50%	0.16%	Distributing	N/A	
Institutional share of		0.1070	Distributing	IN/ A	
Class I	0.45%	0.12%	Accumulating	N/A	
Class IH	0.45%	0.12%	Accumulating	N/A	
Class IB	0.45%	0.12%	Distributing	N/A	
Class lbx	0.45%	0.12%	Distributing	N/A	
Class IBH	0.45%	0.12%	Distributing	N/A	
Class IbxH	0.45%	0.12%	Distributing	N/A N/A	
Class IDXH Class IE	0.45%	0.12%	Distributing	N/A	
	0.45%	0.12%		N/A N/A	
Class Z Class ZH	0.00%	0.00%	Accumulating	N/A N/A	
Class ZB		0.00%	Accumulating		
	0.00%		Distributing	N/A	
Class ZBH	0.00%	0.00%	Distributing	N/A	

January 2023 116 / 1075



*For promotional purposes, these Share Classes may be referred to as "Robeco Global Developed Conservative High Dividend Equities" in marketing material for Investors.

See Section 3.1 for a more detailed description of all Fees and Expenses.

January 2023 117 / 1075

o) Robeco QI Global Developed Active Equities

Investment policy

Objective

The Sub-fund aims to provide long term capital growth while at the same time aiming for a better sustainability profile compared to the Benchmark by promoting certain ESG (i.e. Environmental, Social and corporate Governance) characteristics and integrating sustainability risks in the investment process.

Strategy

The aim of the Sub-fund is to provide long term capital growth by taking exposure of at least two thirds of the total assets of the Sub-fund to equities of companies that mainly operate in mature economies (developed markets).

The Sub-fund promotes environmental and/or social characteristics within the meaning of Article 8 of the Regulation (EU) 2019/2088 of 27 November 2019 on sustainability-related disclosures in the financial sector. The Sub-fund strives for economic results, while at the same time taking into account environmental, social and governance characteristics which are further explained in Appendix VIII.

The Sub-fund is actively managed. The Sub-fund uses a quantitative stock selection strategy which ranks stocks on their expected future relative performance using three factors: a strategy focusing on stocks with an attractive valuation (Value); a strategy focusing on stocks of companies with a medium term attractive performance trend (Momentum); and a strategy focusing on high quality equities, e.g. equity of companies with strong balance sheets and high profitability (Quality). The majority of stocks selected through this approach will be components of the Benchmark, but stocks outside the Benchmark may be selected too. The Sub-fund can deviate from the weightings of the Benchmark. Highly ranked stocks are overweighted against the Benchmark, whereas low-ranked stocks are underweighted, resulting in a well-diversified portfolio. The Sub-fund aims to outperform the Benchmark over the long run, whilst still controlling relative risk through the applications of limits (on currencies, countries and sectors) to the extent of deviation from the Benchmark. This will consequently limit the deviation of the performance relative to the Benchmark.

The Benchmark is a broad market weighted index that is not consistent with the environmental, social and governance characteristics promoted by the Sub-fund.

Financial instruments and Investment Restrictions With due consideration given to the investment restrictions and to the extent permitted by the applicable legislation, the Sub-fund may invest in equities, convertible bonds, securities issued and/or guaranteed by government, public or local authority with a minimum rating of investment grade, non-government bonds, money market instruments, units of UCITS and/or other UCIs and derivatives to achieve the investment goals of the Sub-fund.

The Sub-fund may also invest in money market instruments, bank deposits (other than deposits at sight) and other eligible liquid assets for treasury purposes and in case of unfavourable market conditions.

The Sub-fund may hold up to 20% of its net assets in ancillary liquid assets (bank deposits at sight, such as cash held in current accounts). Under exceptionally unfavourable market conditions and if justified in the interest of the Shareholders, the Sub-fund may temporarily exceed the aforementioned limit for investment in ancillary liquid assets and other liquid instruments.

Exchange traded and over-the-counter derivatives are permitted, including but not limited to futures, swaps and currency forwards. Whilst the Sub-fund may use derivatives extensively for investment purposes as well as for hedging and efficient portfolio management, it does not intend to utilize derivatives extensively for such purposes. The Sub-fund does not however use a specific derivatives strategy but will use derivatives non-extensively for investment purposes in accordance with its investment policies and for efficiently managing the investments of the Sub-fund.

The Sub-fund will not invest directly in:

- options, and
- swaptions.

Currency

The Sub-fund is exposed to the exchange rate movements of the currencies in which the assets of the Sub-fund are denominated.

January 2023 118 / 1075

Profile of the typical Investor

The Sub-fund is suitable for Investors who seek ESG considerations to be integrated as binding element in the investment process, while still seeking optimum returns. This Sub-fund is suitable for Investors who see funds as a convenient way of participating in capital market developments. It is also suitable for informed and/or experienced Investors wishing to attain defined investment objectives. The Sub-fund does not provide a capital guarantee. The Investor must be able to accept volatility. This Sub-fund is suitable for Investors who can afford to set aside the capital for at least 5-7 years. It can accommodate the investment objective of capital growth, income and/or portfolio diversification.

Please note that such information is provided for reference only and Investors should consider their own circumstances, including without limitation, their own risk tolerance level, financial circumstance, investment objective etc., before making any investment decisions. If in doubt, Investors should seek professional advice.

Risk profile of the Sub-fund

The investments in equity of companies may involve risks (for example linked to transferable securities and stock markets), such as exchange rates and volatility risks. The Sub-fund's investments are subject to market fluctuations. No assurance can, therefore, be given that the Sub-fund's investment objective will be achieved. It cannot be guaranteed either that the value of a Share in the Sub-fund will not fall below its value at the time of acquisition.

The sustainability risk profile can be split into different sustainability risk sources and expressed using five categories, ranging from (1) very low risk till (5) very high risk. The risk classification relates to both the probability and potential negative impact of sustainability risk on the portfolio return. The classification relates to the portfolio only: there is no comparison to any benchmark.

Robeco distinguishes between sustainability risk of companies and governments. For companies, there is a total risk classification, a classification of environmental risks, a classification of social risks, and a classification of governance risk. The classifications are based on a variety of Environmental, Social, and Governance (ESG) issues provided by a third party that is specialized in the assessment of sustainability risks. The classification provides an indication of the probability and potential impact of an ESG event in the period of one year.

Company Risk	Very Low	Low	Medium	High	Very High
Sustainability Risk (Overall)			Χ		
Environmental Risk	Χ				
Social Risk			X		
Governance Risk		Χ			

Robeco makes use of a climate risk metric provided by a third party specialized in climate risk. Based on a 1.5-degrees decarbonization pathway, the potential impact of climate transition risk is estimated. This is a reflection of the potential decarbonization costs for the next 80 years, of which the heavy point is estimated to be approximately in 15 years. This impact on return is compared to the market risk profile of the fund and turned into risk classification.

Company Risk	Very Low	Low	Medium	High	Very High
Climate Transition Risk	Χ				

Climate change leads to extreme weather events that may have a negative economic impact on investments. Based on a climate risk model provided by a third party specialized in climate risk, the physical risks that the portfolio is most vulnerable to are assessed. This Sub-fund's primary physical risks are (1) Extreme Heat, (2) Coastal Flooding, and (3) Tropical Cyclone.

Climate risk models are complex and surrounded by a high degree of uncertainty as result of assumptions and availability of data. As result, a change in the methodology may lead to a change in the risk classification. The climate risk model assesses the potential costs for decarbonizing for

January 2023 119 / 1075

companies. Active policies and ambitions of companies are not taken into account contrary to the 'ESG' scores that focus on policies and ambitions.

Risk considerations for the Sub-fund

Investors should note that, in addition to the above mentioned risks, the Sub-fund may use derivatives as part of its investment strategy and such investments are inherently volatile and the Sub-fund could potentially be exposed to additional risks and costs should the market move against it. Such market conditions could mean that Investors could, in certain circumstances, face minimal or no returns, or may even suffer a loss on such investments.

The investment risk will be measured using quantitative techniques. The investment risk of using derivatives is also incorporated in these quantitative techniques. For more information regarding e.g. the exposure calculation method, the maximum leverage or the expected levels of leverage as a result of the use of derivatives as well as a brief explanation as to the basis for such calculation, please consult APPENDIX III — RISK MANAGEMENT PROCESS.

Base currency

EUR

Type of Currency Hedged Share Classes (H)

Portfolio Hedge

Issue date

2 March 2018

Share Classes	Management fee	Service fee	Туре	Performance Fee	
Regular Share Classes					
Class B	1.00%	0.16%	Distributing	N/A	
Class BH	1.00%	0.16%	Distributing	N/A	
Class Bx	1.00%	0.16%	Distributing	N/A	
Class BxH	1.00%	0.16%	Distributing	N/A	
Class D	1.00%	0.16%	Accumulating	N/A	
Class DH	1.00%	0.16%	Accumulating	N/A	
Class D2	1.50%	0.16%	Accumulating	N/A	
Class D2H	1.50%	0.16%	Accumulating	N/A	
Class D3	1.50%	0.16%	Distributing	N/A	
Class D3H	1.50%	0.16%	Distributing	N/A	
Class E	1.00%	0.16%	Distributing	N/A	
Class EH	1.00%	0.16%	Distributing	N/A	
Class M	2.25%	0.16%	Accumulating	N/A	
Class MH	2.25%	0.16%	Accumulating	N/A	
Class M2	2.50%	0.16%	Accumulating	N/A	
Class M2H	2.50%	0.16%	Accumulating	N/A	
Class M3	2.50%	0.16%	Distributing	N/A	
Class M3H	2.50%	0.16%	Distributing	N/A	
Privileged Share Classes					
Class C	0.50%	0.16%	Distributing	N/A	
Class CH	0.50%	0.16%	Distributing	N/A	
Class Cx	0.50%	0.16%	Distributing	N/A	
Class CxH	0.50%	0.16%	Distributing	N/A	
Class F	0.50%	0.16%	Accumulating	N/A	
Class FH	0.50%	0.16%	Accumulating	N/A	
Class G	0.50%	0.16%	Distributing	N/A	
Class GH	0.50%	0.16%	Distributing	N/A	
Institutional Share Classes					
Class I	0.55%	0.12%	Accumulating	N/A	
Class IH	0.55%	0.12%	Accumulating	N/A	
Class IB	0.55%	0.12%	Distributing	N/A	
Class IBx	0.55%	0.12%	Distributing	N/A	
Class IBH	0.55%	0.12%	Distributing	N/A	
Class IBxH	0.55%	0.12%	Distributing	N/A	
Class IE	0.55%	0.12%	Distributing	N/A	
Class Z	0.00%	0.00%	Accumulating	N/A	

January 2023 120 / 1075



Class ZH	0.00%	0.00%	Accumulating	N/A	
Class ZB	0.00%	0.00%	Distributing	N/A	
Class ZBH	0.00%	0.00%	Distributing	N/A	

See Section 3.1 for a more detailed description of all Fees and Expenses.

January 2023 121 / 1075

p) Robeco QI Customized Emerging Markets Enhanced Index Equities I

Investment policy

Objective

The Sub-fund aims to provide long term capital growth while at the same time aiming for a better sustainability profile compared to the Benchmark by promoting certain ESG (i.e. Environmental, Social and corporate Governance) characteristics and integrating sustainability risks in the investment process.

Strategy

The Sub-fund will take exposure of at least two-thirds of its total assets to equities of companies incorporated or exercising a preponderant part of their economic activities in Emerging Countries.

The Sub-fund promotes environmental and/or social characteristics within the meaning of Article 8 of the Regulation (EU) 2019/2088 of 27 November 2019 on sustainability-related disclosures in the financial sector. The Sub-fund strives for economic results, while at the same time taking into account environmental, social and governance characteristics which are further explained in Appendix VIII.

The Sub-fund is actively managed. The Sub-fund uses a quantitative stock selection strategy which ranks stocks on their expected future relative performance using three factors: a strategy focusing on stocks with an attractive valuation (Value); a strategy focusing on stocks of companies with a medium term attractive performance trend (Momentum); and a strategy focusing on high quality equities, e.g. equity of companies with strong balance sheets and high profitability (Quality). The majority of stocks selected through this approach will be components of the Benchmark, but stocks outside the Benchmark may be selected too. The Sub-fund can deviate from the weightings of the Benchmark to a limited extent. Highly ranked stocks are overweighted against the Benchmark, whereas low-ranked stocks are underweighted, resulting in a well-diversified portfolio with a low tracking error relative to the Benchmark of the Sub-fund. The Sub-fund aims to outperform the Benchmark over the long run, whilst still controlling relative risk through the applications of limits (on countries and sectors) to the extent of deviation from the Benchmark. This will consequently limit the deviation of the performance relative to the Benchmark.

The Benchmark is a broad market weighted index that is not consistent with the environmental, social and governance characteristics promoted by the Sub-fund.

Financial Instruments and Investment Restrictions With due consideration given to the investment restrictions and to the extent permitted by the applicable legislation, the Sub-fund may invest in equities, convertible bonds, bonds, units of UCITS and/or other UCIs and derivatives to achieve the investment goals of the Sub-fund.

The Sub-fund may also invest in money market instruments, bank deposits (other than deposits at sight) and other eligible liquid assets for treasury purposes and in case of unfavourable market conditions.

The Sub-fund may hold up to 20% of its net assets in ancillary liquid assets (bank deposits at sight, such as cash held in current accounts). Under exceptionally unfavourable market conditions and if justified in the interest of the Shareholders, the Sub-fund may temporarily exceed the aforementioned limit for investment in ancillary liquid assets and other liquid instruments.

For the purpose of gaining exposure to shares of companies of the People's Republic of China ("PRC") listed in China, the Sub-fund may invest up to 30% of its net assets in China A-shares (via RQFII and/or QFII and/or Stock Connect programmes) and China B-shares issued by companies in the PRC and listed on PRC stock exchanges. At least one month's prior notice will be given to Investors if the Sub-fund intends to invest more than 30% of its net assets in China A-shares and China B-shares and the Prospectus will be updated accordingly.

Exchange traded and over-the-counter derivatives are permitted, including but not limited to futures, swaps and currency forwards. Whilst the Sub-fund may use derivatives extensively for investment purposes as well as for hedging and efficient portfolio management, it does not intend to utilize derivatives extensively for such purposes. The Sub-fund does not however use a specific derivatives strategy but will use derivatives non-extensively for investment purposes in accordance with its investment policies and for efficiently managing the investments of the Sub-fund.

The Sub-fund will not invest directly in:

- options, and
- swaptions.

January 2023 122 / 1075



Currency

The Sub-fund is exposed to the exchange rate movements of the currencies in which the assets of the Sub-fund are denominated.

Profile of the typical Investor

The Sub-fund is suitable for Investors who seek ESG considerations to be integrated as binding element in the investment process, while still seeking optimum returns. This Sub-fund is suitable for Investors who see funds as a convenient way of participating in capital market developments. It is also suitable for informed and/or experienced Investors wishing to attain defined investment objectives. The Sub-fund does not provide a capital guarantee. The Investor must be able to accept volatility. This Sub-fund is suitable for Investors who can afford to set aside the capital for at least 5-7 years. It can accommodate the investment objective of capital growth, income and/or portfolio diversification.

Please note that such information is provided for reference only and Investors should consider their own circumstances, including without limitation, their own risk tolerance level, financial circumstance, investment objective etc., before making any investment decisions. If in doubt, Investors should seek professional advice.

Risk profile of the Sub-fund

In emerging and less developed markets the legal, judicial and regulatory infrastructure is still developing and there may be legal uncertainty both for local market participants and their overseas counterparts. Some markets may carry higher risks for Investors who should therefore ensure that, before investing, they understand the risks involved and are satisfied that despite the substantial risk of loss of investment, their investment is suitable as part of their portfolio.

The investments in equity of companies may involve risks (for example linked to transferable securities and stock markets), such as exchange rates and volatility risks. The Sub-fund's investments are subject to market fluctuations. No assurance can, therefore, be given that the Sub-fund's investment objective will be achieved. It cannot be guaranteed either that the value of a Share in the Sub-fund will not fall below its value at the time of acquisition.

This Sub-fund might invest in China A-shares. Investments in China A-shares carry increased risks, most notably liquidity and credit risks. For further information on these risks, Investors should refer to the heading "Chinese markets risks" under "Section 4 – Risk Considerations" above.

The sustainability risk profile can be split into different sustainability risk sources and expressed using five categories, ranging from (1) very low risk till (5) very high risk. The risk classification relates to both the probability and potential negative impact of sustainability risk on the portfolio return. The classification relates to the portfolio only: there is no comparison to any benchmark.

Robeco distinguishes between sustainability risk of companies and governments. For companies, there is a total risk classification, a classification of environmental risks, a classification of social risks, and a classification of governance risk. The classifications are based on a variety of Environmental, Social, and Governance (ESG) issues provided by a third party that is specialized in the assessment of sustainability risks. The classification provides an indication of the probability and potential impact of an ESG event in the period of one year.

Company Risk	Very Low	Low	Medium	High	Very High
Sustainability Risk (Overall)			X		
Environmental Risk		Χ			
Social Risk			X		
Governance Risk			Χ		

Robeco makes use of a climate risk metric provided by a third party specialized in climate risk. Based on a 1.5-degrees decarbonization pathway, the potential impact of climate transition risk is estimated. This is a reflection of the potential decarbonization costs for the next 80 years, of which the heavy point is estimated to be approximately in 15 years. This impact on return is compared to the market risk profile of the fund and turned into risk classification.

January 2023 123 / 1075

Company Risk	Very Low	Low	Medium	High	Very High
Climate Transition Risk		Х			

Climate change leads to extreme weather events that may have a negative economic impact on investments. Based on a climate risk model provided by a third party specialized in climate risk, the physical risks that the portfolio is most vulnerable to are assessed. This Sub-fund's primary physical risks are (1) Coastal Flooding, (2) Extreme Heat, and (3) Tropical Cyclone.

Climate risk models are complex and surrounded by a high degree of uncertainty as result of assumptions and availability of data. As result, a change in the methodology may lead to a change in the risk classification. The climate risk model assesses the potential costs for decarbonizing for companies. Active policies and ambitions of companies are not taken into account contrary to the 'ESG' scores that focus on policies and ambitions.

Risk considerations for the Sub-fund

Investors should note that, in addition to the above mentioned risks, the Sub-fund may use derivatives as part of its investment strategy and such investments are inherently volatile and the Sub-fund could potentially be exposed to additional risks and costs should the market move against it. Such market conditions could mean that Investors could, in certain circumstances, face minimal or no returns, or may even suffer a loss on such investments.

The investment risk will be measured using quantitative techniques. The investment risk of using derivatives is also incorporated in these quantitative techniques. For more information regarding e.g. the exposure calculation method, the maximum leverage or the expected levels of leverage as a result of the use of derivatives as well as a brief explanation as to the basis for such calculation, please consult APPENDIX III — RISK MANAGEMENT PROCESS.

Base currency	USD
Type of Currency Hedged Share Classes (H)	Portfolio Hedge
Issue date	20 December 2016
Cut-off time	Cut-off time, as described in Section 2.3 "Issue of Shares" and Section 2.5 "Redemption of Shares", is 9:00 CET the Valuation Day preceding the Valuation Day for which the order is made.

Settlement Day

Settlement for subscriptions, as described in section 2.3 "Issue of Shares", must be made on the second Settlement Day after the Valuation Day

Share Classes	Management fee	Service fee	Туре	Performance Fee
Regular Share Classes				
Class B	0.60%	0.20%	Distributing	N/A
Class BH	0.60%	0.20%	Distributing	N/A
Class Bx	0.60%	0.20%	Distributing	N/A
Class BxH	0.60%	0.20%	Distributing	N/A
Class D	0.60%	0.20%	Accumulating	N/A
Class DH	0.60%	0.20%	Accumulating	N/A
Class D2	1.50%	0.20%	Accumulating	N/A
Class D2H	1.50%	0.20%	Accumulating	N/A
Class D3	1.50%	0.20%	Distributing	N/A
Class D3H	1.50%	0.20%	Distributing	N/A
Class E	0.60%	0.20%	Distributing	N/A
Class EH	0.60%	0.20%	Distributing	N/A
Class M	2.25%	0.20%	Accumulating	N/A
Class MH	2.25%	0.20%	Accumulating	N/A
Class M2	2.50%	0.20%	Accumulating	N/A
Class M2H	2.50%	0.20%	Accumulating	N/A
Class M3	2.50%	0.20%	Distributing	N/A
Class M3H	2.50%	0.20%	Distributing	N/A

January 2023 124 / 1075

Privileged Share Classes					
Class C	0.30%	0.20%	Distributing	N/A	
Class CH	0.30%	0.20%	Distributing	N/A	
Class Cx	0.30%	0.20%	Distributing	N/A	
Class CxH	0.30%	0.20%	Distributing	N/A	
Class F	0.30%	0.20%	Accumulating	N/A	
Class FH	0.30%	0.20%	Accumulating	N/A	
Class G	0.30%	0.20%	Distributing	N/A	
Class GH	0.30%	0.20%	Distributing	N/A	
Institutional Share Classes					
Class I	0.35%	0.16%	Accumulating	N/A	
Class IH	0.35%	0.16%	Accumulating	N/A	
Class IB	0.35%	0.16%	Distributing	N/A	
Class IBx	0.35%	0.16%	Distributing	N/A	
Class IBH	0.35%	0.16%	Distributing	N/A	
Class IBxH	0.35%	0.16%	Distributing	N/A	
Class IE	0.35%	0.16%	Distributing	N/A	
Class Z	0.00%	0.00%	Accumulating	N/A	
Class ZH	0.00%	0.00%	Accumulating	N/A	
Class ZB	0.00%	0.00%	Distributing	N/A	
Class ZBH	0.00%	0.00%	Distributing	N/A	

See Section 3.1 for a more detailed description of all Fees and Expenses.

January 2023 125 / 1075

q) Robeco QI Global Quality Equities

Investment policy

Objective

The aim of the Sub-fund is to provide long term capital growth while at the same time aiming for a better sustainability profile compared to the Benchmark by promoting certain ESG (i.e. Environmental, Social and corporate Governance) characteristics and integrating sustainability risks in the investment process.

Strategy

The Sub-fund will take exposure of at least two-thirds of its total assets to equities of companies all over the world. Investments may be made in emerging or less developed markets as well as in mature economies (developed markets). "Quality" stands for the focus on high quality equities, e.g. equity of companies with strong balance sheets and high profitability. In selecting stocks, a systematic and disciplined approach is used in which the attractiveness of stocks is assessed on both fundamental and technical variables, which are then interpreted by quantitative models.

The Sub-fund promotes environmental and/or social characteristics within the meaning of Article 8 of the Regulation (EU) 2019/2088 of 27 November 2019 on sustainability-related disclosures in the financial sector. The Sub-fund strives for economic results, while at the same time taking into account environmental, social and governance characteristics which are further explained in Appendix VIII.

The Sub-fund is actively managed. The majority of stocks selected will be components of the Benchmark, but stocks outside the Benchmark may be selected too. The Sub-fund can deviate from the weightings of the Benchmark. The Sub-fund aims to outperform the Benchmark over the long run, whilst still controlling relative risk through the applications of limits (on countries, currencies, sectors and issuers) to the extent of deviation from the Benchmark. This will consequently limit the deviation of the performance relative to the Benchmark.

The Benchmark is a broad market weighted index that is not consistent with the environmental, social and governance characteristics promoted by the Sub-fund.

Financial Instruments and Investment Restrictions With due consideration given to the investment restrictions and to the extent permitted by the applicable legislation, the Sub-fund may invest in equities, convertible bonds, bonds, units of UCITS and/or other UCIs and derivatives to achieve the investment goals of the Sub-fund.

The Sub-fund may also invest in money market instruments, bank deposits (other than deposits at sight) and other eligible liquid assets for treasury purposes and in case of unfavourable market conditions.

The Sub-fund may hold up to 20% of its net assets in ancillary liquid assets (bank deposits at sight, such as cash held in current accounts). Under exceptionally unfavourable market conditions and if justified in the interest of the Shareholders, the Sub-fund may temporarily exceed the aforementioned limit for investment in ancillary liquid assets and other liquid instruments.

For the purpose of gaining exposure to shares of companies of the People's Republic of China ("PRC") listed in China, the Sub-fund may invest up to 10% of its net assets in China A-shares (via RQFII and/or QFII and/or Stock Connect programmes) and China B-shares issued by companies in the PRC and listed on PRC stock exchanges. At least one month's prior notice will be given to Investors if the Sub-fund intends to invest more than 10% of its net assets in China A-shares and China B-shares and the Prospectus will be updated accordingly.

Exchange traded and over-the-counter derivatives are permitted, including but not limited to futures, swaps and currency forwards. Whilst the Sub-fund may use derivatives extensively for investment purposes as well as for hedging and efficient portfolio management, it does not intend to utilize derivatives extensively for such purposes. The Sub-fund does not however use a specific derivatives strategy but will use derivatives non-extensively for investment purposes in accordance with its investment policies and for efficiently managing the investments of the Sub-fund.

The Sub-fund will not invest directly in:

- options, and
- swaptions.

Currency

The Sub-fund is exposed to the exchange rate movements of the currencies in which the assets of the Sub-fund are denominated.

January 2023 126 / 1075

Profile of the typical Investor

The Sub-fund is suitable for Investors who seek ESG considerations to be integrated as binding element in the investment process, while still seeking optimum returns. This Sub-fund is suitable for Investors who see funds as a convenient way of participating in capital market developments. It is also suitable for informed and/or experienced Investors wishing to attain defined investment objectives. The Sub-fund does not provide a capital guarantee. The Investor must be able to accept volatility. This Sub-fund is suitable for Investors who can afford to set aside the capital for at least 5-7 years. It can accommodate the investment objective of capital growth, income and/or portfolio diversification.

Please note that such information is provided for reference only and Investors should consider their own circumstances, including without limitation, their own risk tolerance level, financial circumstance, investment objective etc., before making any investment decisions. If in doubt, Investors should seek professional advice.

Risk profile of the Sub-fund

In emerging and less developed markets the legal, judicial and regulatory infrastructure is still developing and there may be legal uncertainty both for local market participants and their overseas counterparts. Some markets may carry higher risks for Investors who should therefore ensure that, before investing, they understand the risks involved and are satisfied that despite the substantial risk of loss of investment, their investment is suitable as part of their portfolio.

This Sub-fund might invest in China A-shares. Investments in China A-shares carry increased risks, most notably liquidity and credit risks. For further information on these risks, Investors should refer to the heading "Chinese markets risks" under "Section 4 — Risk Considerations" above.

Also, the investments in equity of companies may involve risks (for example linked to transferable securities and stock markets), such as exchange rates and volatility risks. The Sub-fund's investments are subject to market fluctuations. No assurance can, therefore, be given that the Sub-fund's investment objective will be achieved. It cannot be guaranteed either that the value of a Share in the Sub-fund will not fall below its value at the time of acquisition.

The sustainability risk profile can be split into different sustainability risk sources and expressed using five categories, ranging from (1) very low risk till (5) very high risk. The risk classification relates to both the probability and potential negative impact of sustainability risk on the portfolio return. The classification relates to the portfolio only: there is no comparison to any benchmark.

Robeco distinguishes between sustainability risk of companies and governments. For companies, there is a total risk classification, a classification of environmental risks, a classification of social risks, and a classification of governance risk. The classifications are based on a variety of Environmental, Social, and Governance (ESG) issues provided by a third party that is specialized in the assessment of sustainability risks. The classification provides an indication of the probability and potential impact of an ESG event in the period of one year.

Company Risk	Very Low	Low	Medium	High	Very High
Sustainability Risk (Overall)		Χ			
Environmental Risk	Χ				
Social Risk			Χ		
Governance Risk		Χ			

Robeco makes use of a climate risk metric provided by a third party specialized in climate risk. Based on a 1.5-degrees decarbonization pathway, the potential impact of climate transition risk is estimated. This is a reflection of the potential decarbonization costs for the next 80 years, of which the heavy point is estimated to be approximately in 15 years. This impact on return is compared to the market risk profile of the fund and turned into risk classification.

Company Risk	Very Low	Low	Medium	High	Very High
Climate Transition Risk	Х				

January 2023 127 / 1075

Climate change leads to extreme weather events that may have a negative economic impact on investments. Based on a climate risk model provided by a third party specialized in climate risk, the physical risks that the portfolio is most vulnerable to are assessed. This Sub-fund's primary physical risks are (1) Extreme Heat, (2) Coastal Flooding, and (3) Tropical Cyclone.

Climate risk models are complex and surrounded by a high degree of uncertainty as result of assumptions and availability of data. As result, a change in the methodology may lead to a change in the risk classification. The climate risk model assesses the potential costs for decarbonizing for companies. Active policies and ambitions of companies are not taken into account contrary to the 'ESG' scores that focus on policies and ambitions.

Risk considerations for the Sub-fund

Investors should note that, in addition to the above mentioned risks, the Sub-fund may use derivatives as part of its investment strategy and such investments are inherently volatile and the Sub-fund could potentially be exposed to additional risks and costs should the market move against it. Such market conditions could mean that Investors could, in certain circumstances, face minimal or no returns, or may even suffer a loss on such investments.

The investment risk will be measured using quantitative techniques. The investment risk of using derivatives is also incorporated in these quantitative techniques. For more information regarding e.g. the exposure calculation method, the maximum leverage or the expected levels of leverage as a result of the use of derivatives as well as a brief explanation as to the basis for such calculation, please consult APPENDIX III — RISK MANAGEMENT PROCESS.

Base currency

EUR

Type of Currency Hedged Share Classes (H)

Portfolio Hedge

Issue date

13 December 2016

Share Classes	Management fee	Service fee	Туре	Performance Fee	
Regular share classes					
Class A	1.50%	0.16%	Accumulating	N/A	
Class AH	1.50%	0.16%	Accumulating	N/A	
Class A1	1.50%	0.16%	Distributing	N/A	
Class A1H	1.50%	0.16%	Distributing	N/A	
Class B	1.00%	0.16%	Distributing	N/A	
Class BH	1.00%	0.16%	Distributing	N/A	
Class D	1.00%	0.16%	Accumulating	N/A	
Class DH	1.00%	0.16%	Accumulating	N/A	
Class D2	1.50%	0.16%	Accumulating	N/A	
Class D2H	1.50%	0.16%	Accumulating	N/A	
Class D3	1.50%	0.16%	Distributing	N/A	
Class D3H	1.50%	0.16%	Distributing	N/A	
Class E	1.00%	0.16%	Distributing	N/A	
Class EH	1.00%	0.16%	Distributing	N/A	
Class M	2.25%	0.16%	Accumulating	N/A	
Class MH	2.25%	0.16%	Accumulating	N/A	
Class M2	2.50%	0.16%	Accumulating	N/A	
Class M2H	2.50%	0.16%	Accumulating	N/A	
Class M3	2.50%	0.16%	Distributing	N/A	
Class M3H	2.50%	0.16%	Distributing	N/A	
Privileged share classes					
Class C	0.50%	0.16%	Distributing	N/A	
Class CH	0.50%	0.16%	Distributing	N/A	
Class Cx	0.50%	0.16%	Distributing	N/A	
Class CxH	0.50%	0.16%	Distributing	N/A	
Class F	0.50%	0.16%	Accumulating	N/A	
Class FH	0.50%	0.16%	Accumulating	N/A	
Class G	0.50%	0.16%	Distributing	N/A	
Class GH	0.50%	0.16%	Distributing	N/A	

January 2023 128 / 1075

Institutional share clas	ses				
Class I	0.55%	0.12%	Accumulating	N/A	
Class IH	0.55%	0.12%	Accumulating	N/A	
Class IB	0.55%	0.12%	Distributing	N/A	
Class IBx	0.55%	0.12%	Distributing	N/A	
Class IBH	0.55%	0.12%	Distributing	N/A	
Class IBxH	0.55%	0.12%	Distributing	N/A	
Class IE	0.55%	0.12%	Distributing	N/A	
Class Z	0.00%	0.00%	Accumulating	N/A	
Class ZH	0.00%	0.00%	Accumulating	N/A	
Class ZB	0.00%	0.00%	Distributing	N/A	
Class ZBH	0.00%	0.00%	Distributing	N/A	

See Section 3.1 for a more detailed description of all Fees and Expenses.

January 2023 129 / 1075

r) RobecoSAM QI Global SDG & Climate Conservative Equities

Investment policy

Objective

The Sub-fund has as its sustainable investment objectives to advance the United Nations Sustainable Development Goals (UN SDGs) by investing in companies whose business models and operational practices are aligned with targets defined by the 17 UN SDGs, and to contribute to keeping the maximum global temperature rise well-below 2°C by reducing the carbon footprint of the portfolio in line with the MSCI All Country World Climate Paris Aligned Index. In addition to pursuing the sustainable investment objective, the Sub-fund at the same time aims to provide long term capital growth.

Strategy

The Sub-fund will take exposure of at least two-thirds of its total assets to equities of companies all over the world. The Sub-fund will focus on investing in equities that show lower expected volatility than average global equity. Conservative stands for the focus on equity with lower expected volatility.

The Sub-fund has sustainable investment as its objective, within the meaning of Article 9 of the Regulation (EU) 2019/2088 of 27 November 2019 on sustainability-related disclosures in the financial sector. The Sub-fund takes explicitly into account the contribution of a company to the UN SDGs. The portfolio is built on the basis of the eligible investment universe and an internally developed SDG framework for mapping and measuring SDG contributions, about which more information can be obtained via the website www.robeco.com/si. The Sub-fund strives for economic results, while at the same time pursuing sustainable investment objectives which are further explained in Appendix VIII.

The Sub-fund is actively managed. The majority of stocks selected will be components of the MSCI All Country World Index, but stocks outside the Benchmark may be selected too. The Sub-fund can deviate substantially from the weightings of the Benchmark. The Sub-fund aims to achieve returns equal to, or greater than, those on the Benchmark with lower expected downside risk, whilst still controlling relative risk through the applications of limits (on countries and sectors) to the extent of deviation from the Benchmark.

The Benchmark is a broad market weighted index that is not consistent with the sustainable investment objectives pursued by the Sub-fund.

The Sub-fund will use the MSCI All Country World Climate Paris Aligned Index to monitor the carbon profile of the Sub-fund in line with the Paris Agreement requirements on greenhouse gas emission reduction. The MSCI All Country World Climate Paris Aligned Index is consistent with the low carbon sustainable investment objective of the Sub-fund. It differs from a broad market index in that the latter does not take into account in its methodology any criteria for alignment with the Paris Agreement on greenhouse gas emission reduction and related exclusions. The methodology used for the calculation of the index can be found on the website of the index administrator (MSCI).

Financial Instruments and Investment Restrictions With due consideration given to the investment restrictions and to the extent permitted by the applicable legislation, the Sub-fund may invest in equities, convertible bonds, securities issued and/or guaranteed by government, public or local authority with a minimum rating of investment grade, non-government bonds, units of UCITS and/or other UCIs and derivatives to achieve the investment goals of the Sub-fund.

The Sub-fund may also invest in money market instruments, bank deposits (other than deposits at sight) and other eligible liquid assets for treasury purposes and in case of unfavourable market conditions.

The Sub-fund may hold up to 20% of its net assets in ancillary liquid assets (bank deposits at sight, such as cash held in current accounts). Under exceptionally unfavourable market conditions and if justified in the interest of the Shareholders, the Sub-fund may temporarily exceed the aforementioned limit for investment in ancillary liquid assets and other liquid instruments.

For the purpose of gaining exposure to shares of companies of the People's Republic of China ("PRC") listed in China, the Sub-fund may invest up to 30% of its net assets in China A-shares (via RQFII and/or QFII and/or Stock Connect programmes) and China B-shares issued by companies in the PRC and listed on PRC stock exchanges. At least one month's prior notice will be given to Investors if the Sub-fund intends to invest more than 30% of its net assets in China A-shares and China B-shares and the Prospectus will be updated accordingly.

January 2023 130 / 1075

Whilst the Sub-fund may use derivatives for hedging and liquidity management (including the usage to manage currency and market exposures in a cost-effective manner), it does not intend to utilize derivatives extensively for such purposes. The Sub-fund will use derivatives non-extensively in accordance with its investment policies and for efficiently managing the investments of the Sub-fund.

The Sub-fund will not invest directly in:

- options, and
- swaptions.

Currency

The Sub-fund is exposed to the exchange rate movements of the currencies in which the assets of the Sub-fund are denominated.

Profile of the typical Investor

The Sub-fund is suitable for Investors who want their investment to fully contribute to an environmental or social objective. It is also suitable for informed and/or experienced Investors wishing to attain defined investment objectives. The Sub-fund does not provide a capital guarantee. The Investor must be able to accept volatility. This Sub-fund is suitable for Investors who can afford to set aside the capital for at least 5-7 years. It can accommodate the investment objective of capital growth, income and/or portfolio diversification.

Please note that such information is provided for reference only and Investors should consider their own circumstances, including without limitation, their own risk tolerance level, financial circumstance, investment objective etc., before making any investment decisions. If in doubt, Investors should seek professional advice.

Risk profile of the Sub-fund

In emerging and less developed markets the legal, judicial and regulatory infrastructure are still developing and there may be legal uncertainty both for local market participants and their overseas counterparts. Some markets may carry higher risks for Investors who should therefore ensure that, before investing, they understand the risks involved and are satisfied that despite the substantial risk of loss of investment, their investment is suitable as part of their portfolio.

This Sub-fund might invest in China A-shares. Investments in China A-shares carry increased risks, most notably liquidity and credit risks. For further information on these risks, Investors should refer to the heading "Chinese markets risks" under "Section 4 — Risk Considerations" above.

The investments in equity of companies may involve risks (for example linked to transferable securities and stock markets), such as exchange rates and volatility risks. The Sub-fund's investments are subject to market fluctuations. No assurance can, therefore, be given that the Sub-fund's investment objective will be achieved. It cannot be guaranteed either that the value of a Share in the Sub-fund will not fall below its value at the time of acquisition.

The sustainability risk profile can be split into different sustainability risk sources and expressed using five categories, ranging from (1) very low risk till (5) very high risk. The risk classification relates to both the probability and potential negative impact of sustainability risk on the portfolio return. The classification relates to the portfolio only: there is no comparison to any benchmark.

Robeco distinguishes between sustainability risk of companies and governments. For companies, there is a total risk classification, a classification of environmental risks, a classification of social risks, and a classification of governance risk. The classifications are based on a variety of Environmental, Social, and Governance (ESG) issues provided by a third party that is specialized in the assessment of sustainability risks. The classification provides an indication of the probability and potential impact of an ESG event in the period of one year.

Company Risk	Very Low	Low	Medium	High	Very High
Sustainability Risk (Overall)		Χ			
Environmental Risk	X				
Social Risk			Χ		
Governance Risk		Χ			

January 2023 131 / 1075

Robeco makes use of a climate risk metric provided by a third party specialized in climate risk. Based on a 1.5-degrees decarbonization pathway, the potential impact of climate transition risk is estimated. This is a reflection of the potential decarbonization costs for the next 80 years, of which the heavy point is estimated to be approximately in 15 years. This impact on return is compared to the market risk profile of the fund and turned into risk classification.

Company Risk	Very Low	Low	Medium	High	Very High
Climate Transition Risk	Χ				

Climate change leads to extreme weather events that may have a negative economic impact on investments. Based on a climate risk model provided by a third party specialized in climate risk, the physical risks that the portfolio is most vulnerable to are assessed. This Sub-fund's primary physical risks are (1) Extreme Heat, (2) Coastal Flooding, and (3) Tropical Cyclone.

Climate risk models are complex and surrounded by a high degree of uncertainty as result of assumptions and availability of data. As result, a change in the methodology may lead to a change in the risk classification. The climate risk model assesses the potential costs for decarbonizing for companies. Active policies and ambitions of companies are not taken into account contrary to the 'ESG' scores that focus on policies and ambitions.

Risk considerations for the Sub-fund

Investors should note that, in addition to the above mentioned risks, the Sub-fund may use derivatives as part of its investment strategy and such investments are inherently volatile and the Sub-fund could potentially be exposed to additional risks and costs should the market move against it. Such market conditions could mean that Investors could, in certain circumstances, face minimal or no returns, or may even suffer a loss on such investments.

The investment risk will be measured using quantitative techniques. The investment risk of using derivatives is also incorporated in these quantitative techniques. For more information regarding e.g. the exposure calculation method, the maximum leverage or the expected levels of leverage as a result of the use of derivatives as well as a brief explanation as to the basis for such calculation, please consult APPENDIX III — RISK MANAGEMENT PROCESS.

Base currency

Type of Currency Hedged Share Classes (H) Portfolio Hedge

EUR

Issue date 13 December 2016

Share Classes	Management fee	Service fee	Type	Performance Fee	
Regular share classes			71.		
Class A	1.50%	0.16%	Accumulating	N/A	
Class AH	1.50%	0.16%	Accumulating	N/A	
Class A1	1.50%	0.16%	Distributing	N/A	
Class A1H	1.50%	0.16%	Distributing	N/A	
Class B	0.80%	0.16%	Distributing	N/A	
Class Ba	0.80%	0.16%	Distributing	N/A	
Class BH	0.80%	0.16%	Distributing	N/A	
Class BaH	0.80%	0.16%	Distributing	N/A	
Class D	0.80%	0.16%	Accumulating	N/A	
Class DH	0.80%	0.16%	Accumulating	N/A	
Class D2	1.50%	0.16%	Accumulating	N/A	
Class D2H	1.50%	0.16%	Accumulating	N/A	
Class D3	1.50%	0.16%	Distributing	N/A	
Class D3H	1.50%	0.16%	Distributing	N/A	
Class E	0.80%	0.16%	Distributing	N/A	
Class EH	0.80%	0.16%	Distributing	N/A	•
Class M	2.25%	0.16%	Accumulating	N/A	

January 2023 132 / 1075

Class MH	2.25%	0.16%	Accumulating	N/A	
Class M2	2.50%	0.16%	Accumulating	N/A	
Class M2H	2.50%	0.16%	Accumulating	N/A	
Class M3	2.50%	0.16%	Distributing	N/A	
Class M3H	2.50%	0.16%	Distributing	N/A	
Privileged share classes					
Class C	0.40%	0.16%	Distributing	N/A	
Class CH	0.40%	0.16%	Distributing	N/A	
Class Cx	0.40%	0.16%	Distributing	N/A	
Class CxH	0.40%	0.16%	Distributing	N/A	
Class F	0.40%	0.16%	Accumulating	N/A	
Class FH	0.40%	0.16%	Accumulating	N/A	
Class G	0.40%	0.16%	Distributing	N/A	
Class GH	0.40%	0.16%	Distributing	N/A	
Institutional share classe	S				
Class I	0.45%	0.12%	Accumulating	N/A	
Class IH	0.45%	0.12%	Accumulating	N/A	
Class IB	0.45%	0.12%	Distributing	N/A	
Class IBx	0.45%	0.12%	Distributing	N/A	
Class IBH	0.45%	0.12%	Distributing	N/A	
Class IBxH	0.45%	0.12%	Distributing	N/A	
Class IE	0.45%	0.12%	Distributing	N/A	
Class Z	0.00%	0.00%	Accumulating	N/A	
Class ZH	0.00%	0.00%	Accumulating	N/A	
Class ZB	0.00%	0.00%	Distributing	N/A	
Class ZBH	0.00%	0.00%	Distributing	N/A	

See Section 3.1 for a more detailed description of all Fees and Expenses.

January 2023 133 / 1075

s) Robeco QI Global Developed Enhanced Index Equities

Investment policy

Objective

The Sub-fund aims to provide long term capital growth while at the same time aiming for a better sustainability profile compared to the Benchmark by promoting certain ESG (i.e. Environmental, Social and corporate Governance) characteristics and integrating sustainability risks in the investment process.

Strategy

The aim of the Sub-fund is to provide long term capital growth by taking exposure of at least two thirds of its total assets to equities of companies that mainly operate in mature economies (developed markets) all over the world.

The Sub-fund promotes environmental and/or social characteristics within the meaning of Article 8 of the Regulation (EU) 2019/2088 of 27 November 2019 on sustainability-related disclosures in the financial sector. The Sub-fund strives for economic results, while at the same time taking into account environmental, social and governance characteristics which are further explained in Appendix VIII.

The Sub-fund is actively managed. The Sub-fund uses a quantitative stock selection strategy which ranks stocks on their expected future relative performance using three factors: a strategy focusing on stocks with an attractive valuation (Value); a strategy focusing on stocks of companies with a medium term attractive performance trend (Momentum); and a strategy focusing on high quality equities, e.g. equity of companies with strong balance sheets and high profitability (Quality). The majority of stocks selected through this approach will be components of the Benchmark, but stocks outside the Benchmark may be selected too. The Sub-fund can deviate from the weightings of the Benchmark to a limited extent. Highly ranked stocks are overweighted against the Benchmark, whereas low-ranked stocks are underweighted, resulting in a well-diversified portfolio with a low tracking error relative to the Benchmark of the Sub-fund. The Sub-fund aims to outperform the Benchmark over the long run, whilst still controlling relative risk through the applications of limits (on currencies, countries and sectors) to the extent of deviation from the Benchmark. This will consequently limit the deviation of the performance relative to the Benchmark.

The Benchmark is a broad market weighted index that is not consistent with the environmental, social and governance characteristics promoted by the Sub-fund.

Financial Instruments and Investment Restrictions With due consideration given to the investment restrictions and to the extent permitted by the applicable legislation, the Sub-fund may invest in equities, convertible bonds, securities issued and/or guaranteed by government, public or local authority with a minimum rating of investment grade, non-government bonds, units of UCITS and/or other UCIs and derivatives to achieve the investment goals of the Sub-fund.

The Sub-fund may also invest in money market instruments, bank deposits (other than deposits at sight) and other eligible liquid assets for treasury purposes and in case of unfavourable market conditions.

The Sub-fund may hold up to 20% of its net assets in ancillary liquid assets (bank deposits at sight, such as cash held in current accounts). Under exceptionally unfavourable market conditions and if justified in the interest of the Shareholders, the Sub-fund may temporarily exceed the aforementioned limit for investment in ancillary liquid assets and other liquid instruments.

Exchange traded and over-the-counter derivatives are permitted, including but not limited to futures, swaps and currency forwards. Whilst the Sub-fund may use derivatives extensively for investment purposes as well as for hedging and efficient portfolio management, it does not intend to utilize derivatives extensively for such purposes. The Sub-fund does not however use a specific derivatives strategy but will use derivatives non-extensively for investment purposes in accordance with its investment policies and for efficiently managing the investments of the Sub-fund.

The Sub-fund will not invest directly in:

- options, and
- swaptions.

Currency

The Sub-fund is exposed to the exchange rate movements of the currencies in which the assets of the Sub-fund are denominated.

January 2023 134 / 1075

Profile of the typical Investor

The Sub-fund is suitable for Investors who seek ESG considerations to be integrated as binding element in the investment process, while still seeking optimum returns. This Sub-fund is suitable for Investors who see funds as a convenient way of participating in capital market developments. It is also suitable for informed and/or experienced Investors wishing to attain defined investment objectives. The Sub-fund does not provide a capital guarantee. The Investor must be able to accept volatility. This Sub-fund is suitable for Investors who can afford to set aside the capital for at least 5-7 years. It can accommodate the investment objective of capital growth, income and/or portfolio diversification.

Please note that such information is provided for reference only and Investors should consider their own circumstances, including without limitation, their own risk tolerance level, financial circumstance, investment objective etc., before making any investment decisions. If in doubt, Investors should seek professional advice.

Risk profile of the Sub-fund

The investments in equity of companies may involve risks (for example linked to transferable securities and stock markets), such as exchange rates and volatility risks. The Sub-fund's investments are subject to market fluctuations. No assurance can, therefore, be given that the Sub-fund's investment objective will be achieved. It cannot be guaranteed either that the value of a Share in the Sub-fund will not fall below its value at the time of acquisition.

For further information on these risks, Investors should refer to the heading "Chinese markets risks" under "Section 4 – Risk Considerations" above.

The sustainability risk profile can be split into different sustainability risk sources and expressed using five categories, ranging from (1) very low risk till (5) very high risk. The risk classification relates to both the probability and potential negative impact of sustainability risk on the portfolio return. The classification relates to the portfolio only: there is no comparison to any benchmark.

Robeco distinguishes between sustainability risk of companies and governments. For companies, there is a total risk classification, a classification of environmental risks, a classification of social risks, and a classification of governance risk. The classifications are based on a variety of Environmental, Social, and Governance (ESG) issues provided by a third party that is specialized in the assessment of sustainability risks. The classification provides an indication of the probability and potential impact of an ESG event in the period of one year.

Company Risk	Very Low	Low	Medium	High	Very High
Sustainability Risk (Overall)			Χ		
Environmental Risk		Χ			
Social Risk			Χ		
Governance Risk		Χ			

Robeco makes use of a climate risk metric provided by a third party specialized in climate risk. Based on a 1.5-degrees decarbonization pathway, the potential impact of climate transition risk is estimated. This is a reflection of the potential decarbonization costs for the next 80 years, of which the heavy point is estimated to be approximately in 15 years. This impact on return is compared to the market risk profile of the fund and turned into risk classification.

Company Risk	Very Low	Low	Medium	High	Very High
Climate Transition Risk		Χ			

Climate change leads to extreme weather events that may have a negative economic impact on investments. Based on a climate risk model provided by a third party specialized in climate risk, the physical risks that the portfolio is most vulnerable to are assessed. This Sub-fund's primary physical risks are (1) Extreme Heat, (2) Coastal Flooding, and (3) Tropical Cyclone.

January 2023 135 / 1075

Climate risk models are complex and surrounded by a high degree of uncertainty as result of assumptions and availability of data. As result, a change in the methodology may lead to a change in the risk classification. The climate risk model assesses the potential costs for decarbonizing for companies. Active policies and ambitions of companies are not taken into account contrary to the 'ESG' scores that focus on policies and ambitions.

Risk considerations for the Sub-fund

Investors should note that, in addition to the above mentioned risks, the Sub-fund may use derivatives as part of its investment strategy and such investments are inherently volatile and the Sub-fund could potentially be exposed to additional risks and costs should the market move against it. Such market conditions could mean that Investors could, in certain circumstances, face minimal or no returns, or may even suffer a loss on such investments.

The investment risk will be measured using quantitative techniques. The investment risk of using derivatives is also incorporated in these quantitative techniques. For more information regarding e.g. the exposure calculation method, the maximum leverage or the expected levels of leverage as a result of the use of derivatives as well as a brief explanation as to the basis for such calculation, please consult APPENDIX III — RISK MANAGEMENT PROCESS.

Base currency

EUR

Type of Currency Hedged Share Classes (H) Portfolio Hedge

Issue date

15 September 2017

Share Classes	Management fee	Service fee	Туре	Performance Fee	
Regular Share Classes					
Class A	1.50%	0.16%	Accumulating	N/A	
Class AH	1.50%	0.16%	Accumulating	N/A	
Class A1	1.50%	0.16%	Distributing	N/A	
Class A1H	1.50%	0.16%	Distributing	N/A	
Class B	0.50%	0.16%	Distributing	N/A	
Class BH	0.50%	0.16%	Distributing	N/A	
Class Bx	0.50%	0.16%	Distributing	N/A	
Class BxH	0.50%	0.16%	Distributing	N/A	
Class D	0.50%	0.16%	Accumulating	N/A	
Class DH	0.50%	0.16%	Accumulating	N/A	
Class D2	1.50%	0.16%	Accumulating	N/A	
Class D2H	1.50%	0.16%	Accumulating	N/A	
Class D3	1.50%	0.16%	Distributing	N/A	
Class D3H	1.50%	0.16%	Distributing	N/A	
Class E	0.50%	0.16%	Distributing	N/A	
Class EH	0.50%	0.16%	Distributing	N/A	
Class M	2.25%	0.16%	Accumulating	N/A	
Class MH	2.25%	0.16%	Accumulating	N/A	
Class M2	2.50%	0.16%	Accumulating	N/A	
Class M2H	2.50%	0.16%	Accumulating	N/A	
Class M3	2.50%	0.16%	Distributing	N/A	
Class M3H	2.50%	0.16%	Distributing	N/A	
Privileged Share Classes					
Class C	0.25%	0.16%	Distributing	N/A	
Class CH	0.25%	0.16%	Distributing	N/A	
Class Cx	0.25%	0.16%	Distributing	N/A	
Class CxH	0.25%	0.16%	Distributing	N/A	
Class F	0.25%	0.16%	Accumulating	N/A	
Class FH	0.25%	0.16%	Accumulating	N/A	
Class G	0.25%	0.16%	Distributing	N/A	
Class GH	0.25%	0.16%	Distributing	N/A	
Institutional Share Classes					
Class I	0.25%	0.12%	Accumulating	N/A	
Class IH	0.25%	0.12%	Accumulating	N/A	
Class IB	0.25%	0.12%	Distributing	N/A	

January 2023 136 / 1075

Class IBx	0.25%	0.12%	Distributing	N/A	
Class IBH	0.25%	0.12%	Distributing	N/A	
Class IBxH	0.25%	0.12%	Distributing	N/A	
Class IE	0.25%	0.12%	Distributing	N/A	
Class Z	0.00%	0.00%	Accumulating	N/A	
Class ZH	0.00%	0.00%	Accumulating	N/A	
Class ZB	0.00%	0.00%	Distributing	N/A	
Class ZBH	0.00%	0.00%	Distributing	N/A	

See Section 3.1 for a more detailed description of all Fees and Expenses.

January 2023 137 / 1075

t) Robeco Sustainable Emerging Stars Equities

Investment policy

Objective

The aim of the Sub-fund is to provide long term capital growth while at the same time aiming for a better sustainability profile compared to the Benchmark by promoting certain ESG (i.e. Environmental, Social and corporate Governance) characteristics and integrating sustainability risks in the investment process. The Sub-fund also aims for an improved environmental footprint compared to the Benchmark.

Strategy

The aim of the Sub-fund is to provide long term capital growth by taking exposure of at least two-thirds of the total assets of the Sub-fund to equities of companies incorporated or exercising a preponderant part of their economic activities in Emerging Countries. The Sub-fund's portfolio has a focused, concentrated portfolio with a small number of larger bets.

The Sub-fund promotes environmental and/or social characteristics within the meaning of Article 8 of the Regulation (EU) 2019/2088 of 27 November 2019 on sustainability-related disclosures in the financial sector. The Sub-fund strives for economic results, while at the same time taking into account environmental, social and governance characteristics which are further explained in Appendix VIII.

The Sub-fund is actively managed. The majority of stocks selected will be components of the Benchmark, but stocks outside the Benchmark may be selected too. The Sub-fund can deviate substantially from the weightings of the Benchmark. The Sub-fund aims to outperform the Benchmark over the long run, whilst still controlling relative risk through the applications of limits (on VaR Ratio) to the extent of deviation from the Benchmark. This will consequently limit the deviation of the performance relative to the Benchmark.

The Benchmark is a broad market weighted index that is not consistent with the environmental, social and governance characteristics promoted by the Sub-fund.

Financial Instruments and Investment Restrictions With due consideration given to the investment restrictions and to the extent permitted by the applicable legislation, the Sub-fund may invest in equities, convertible bonds, securities issued and/or guaranteed by government, public or local authority with a minimum rating of investment grade or higher, non-government bonds and derivatives to achieve the investment goals of the Sub-fund.

The Sub-fund may also invest in money market instruments, bank deposits (other than deposits at sight) and other eliqible liquid assets for treasury purposes and in case of unfavourable market conditions.

The Sub-fund may hold up to 20% of its net assets in ancillary liquid assets (bank deposits at sight, such as cash held in current accounts). Under exceptionally unfavourable market conditions and if justified in the interest of the Shareholders, the Sub-fund may temporarily exceed the aforementioned limit for investment in ancillary liquid assets and other liquid instruments.

Except for a maximum of 10% of its net assets (as permitted by investment restriction I (2) in Appendix II), the Sub-fund will (without limiting the possibility to invest in compliance with its investment policy in assets referred to under investment restrictions I (1) c), d), e) and f)) only invest in transferable securities and money market instruments traded or listed on markets falling under investment restrictions I (1) a) and b).

For the purpose of gaining exposure to shares of companies of the People's Republic of China ("PRC") listed in China, the Sub-fund may invest up to 30% of its net assets in China A-shares (via RQFII and/or QFII and/or Stock Connect programmes) and China B-shares issued by companies in the PRC and listed on PRC stock exchanges. At least one month's prior notice will be given to Investors if the Sub-fund intends to invest more than 30% of its net assets in China A-shares and China B-shares and the Prospectus will be updated accordingly.

The Sub-fund may invest up to 10% of its total assets in other UCIs and/or UCITS that may be managed by an Affiliated Entity and/or Shares in Sub-funds of the Company.

Exchange traded and over-the-counter derivatives are permitted, including but not limited to futures, swaps and currency forwards. Whilst the Sub-fund may use derivatives extensively for investment purposes as well as for hedging and efficient portfolio management, it does not intend to utilize derivatives extensively for such purposes. The Sub-fund does not however use a specific derivatives strategy but will use derivatives non-extensively for investment purposes in accordance with its investment policies and for efficiently managing the investments of the Sub-fund.

January 2023 138 / 1075

The Sub-fund will not invest directly in:

- options, and
- swaptions.

Currency

The Sub-fund is exposed to the exchange rate movements of the currencies in which the assets of the Sub-fund are denominated. For the management of the Sub-fund, expectations of currency returns will be taken into consideration when making country allocations/stock selection decisions.

Profile of the typical Investor

The Sub-fund is suitable for Investors who want ESG considerations to be integrated as binding element in the investment process, but also to make a contribution to an environmental objective e.g. environmental footprint reduction, in addition to creating returns. It is also suitable for more informed and/or experienced Investors wishing to attain defined investment objectives. The Sub-fund does not provide a capital guarantee. The Investor must be able to accept substantial volatility. This Sub-fund is suitable for Investors who can afford to set aside the capital for at least 5-7 years. It is designed to accommodate the investment objective of building up capital growth, income and/or portfolio diversification.

Please note that such information is provided for reference only and Investors should consider their own circumstances, including without limitation, their own risk tolerance level, financial circumstance, investment objective etc., before making any investment decisions. If in doubt, Investors should seek professional advice.

Risk profile of the Sub-fund

In emerging and less developed markets the legal, judicial and regulatory infrastructure is still developing and there may be legal uncertainty both for local market participants and their overseas counterparts. Some markets may carry higher risks for Investors who should therefore ensure that, before investing, they understand the risks involved and are satisfied that despite the substantial risk of loss of investment, their investment is suitable as part of their portfolio.

This Sub-fund might invest in China A-shares. Investments in China A-shares carry increased risks, most notably liquidity and credit risks. For further information on these risks, Investors should refer to the heading "Chinese markets risks" under "Section 4 — Risk Considerations" above.

Also, the investments in equity of companies may involve risks (for example linked to transferable securities and stock markets), such as exchange rates and volatility risks. The Sub-fund's investments are subject to market fluctuations. No assurance can, therefore, be given that the Sub-fund's investment objective will be achieved. It cannot be guaranteed either that the value of a Share in the Sub-fund will not fall below its value at the time of acquisition.

The sustainability risk profile can be split into different sustainability risk sources and expressed using five categories, ranging from (1) very low risk till (5) very high risk. The risk classification relates to both the probability and potential negative impact of sustainability risk on the portfolio return. The classification relates to the portfolio only: there is no comparison to any benchmark.

Robeco distinguishes between sustainability risk of companies and governments. For companies, there is a total risk classification, a classification of environmental risks, a classification of social risks, and a classification of governance risk. The classifications are based on a variety of Environmental, Social, and Governance (ESG) issues provided by a third party that is specialized in the assessment of sustainability risks. The classification provides an indication of the probability and potential impact of an ESG event in the period of one year.

Company Risk	Very Low	Low	Medium	High	Very High
Sustainability Risk (Overall)			Χ		
Environmental Risk		Χ			
Social Risk		Χ			
Governance Risk			Χ		

Robeco makes use of a climate risk metric provided by a third party specialized in climate risk. Based on a 1.5-degrees decarbonization pathway, the potential impact of climate transition risk is estimated. This is a reflection of the potential decarbonization costs for the next 80 years, of which the heavy point is

January 2023 139 / 1075

estimated to be approximately in 15 years. This impact on return is compared to the market risk profile of the fund and turned into risk classification.

Company Risk	Very Low	Low	Medium	High	Very High
Climate Transition Risk	Χ				

Climate change leads to extreme weather events that may have a negative economic impact on investments. Based on a climate risk model provided by a third party specialized in climate risk, the physical risks that the portfolio is most vulnerable to are assessed. This Sub-fund's primary physical risks are (1) Coastal Flooding, (2) Extreme Heat, and (3) Tropical Cyclone.

Climate risk models are complex and surrounded by a high degree of uncertainty as result of assumptions and availability of data. As result, a change in the methodology may lead to a change in the risk classification. The climate risk model assesses the potential costs for decarbonizing for companies. Active policies and ambitions of companies are not taken into account contrary to the 'ESG' scores that focus on policies and ambitions.

Risk considerations for the Subfund Investors should note that, in addition to the above mentioned risks, the Sub-fund may use derivatives as part of its investment strategy and such investments are inherently volatile and the Sub-fund could potentially be exposed to additional risks and costs should the market move against it. Such market conditions could mean that Investors could, in certain circumstances, face minimal or no returns, or may even suffer a loss on such investments.

The investment risk will be measured using quantitative techniques. The investment risk of using derivatives is also incorporated in these quantitative techniques. For more information regarding e.g. the exposure calculation method, the maximum leverage or the expected levels of leverage as a result of the use of derivatives as well as a brief explanation as to the basis for such calculation, please consult APPENDIX III — RISK MANAGEMENT PROCESS.

Base currency

EUR

Type of Currency Hedged Share Classes (H) Portfolio Hedge

Issue date

5 September 2019

Share Classes	Management fee	Service fee	Туре	Performance Fee portion	
Regular share class	sses				
Class A	1.50%	0.20%	Accumulating	15%	
Class AH	1.50%	0.20%	Accumulating	15%	
Class A1	1.50%	0.20%	Distributing	15%	
Class A1H	1.50%	0.20%	Distributing	15%	
Class B	1.50%	0.20%	Distributing	15%	
Class BH	1.50%	0.20%	Distributing	15%	
Class D	1.50%	0.20%	Accumulating	15%	
Class DH	1.50%	0.20%	Accumulating	15%	
Class DL	1.75%	0.20%	Accumulating	N/A	
Class D2	1.75%	0.20%	Accumulating	15%	
Class D2H	1.75%	0.20%	Accumulating	15%	
Class D3	1.75%	0.20%	Distributing	15%	
Class D3H	1.75%	0.20%	Distributing	15%	
Class E	1.50%	0.20%	Distributing	15%	
Class EH	1.50%	0.20%	Distributing	15%	
Class M	2.00%	0.20%	Accumulating	15%	
Class MH	2.00%	0.20%	Accumulating	15%	
Class ML	2.00%	0.20%	Accumulating	N/A	
Class M2	2.50%	0.20%	Accumulating	15%	

January 2023 140 / 1075

Class M2H	2.50%	0.20%	Accumulating	15%	
Class M3	2.50%	0.20%	Distributing	15%	
Class M3H	2.50%	0.20%	Distributing	15%	
Privileged share cla		0.2070	Distributing	1370	
Class C	0.80%	0.20%	Distributing	15%	
Class CH	0.80%	0.20%	Distributing	15%	
Class Cx	0.80%	0.20%	Distributing	15%	
Class CxH	0.80%	0.20%	Distributing	15%	
Class F	0.80%	0.20%	Accumulating	15%	
Class FH	0.80%	0.20%	Accumulating	15%	
Class FL	0.98%	0.20%	Accumulating	N/A	
Class G	0.80%	0.20%	Distributing	15%	
Class GH	0.80%	0.20%	Distributing	15%	
Class S	0.80%	0.20%	Accumulating	15%	
Class SH	0.80%	0.20%	Accumulating	15%	
Institutional share		0.2070	riodamaiamig	1070	
Class I	0.80%	0.16%	Accumulating	15%	
Class IH	0.80%	0.16%	Accumulating	15%	
Class IL	1.00%	0.16%	Accumulating	N/A	
Class IHL	1.00%	0.16%	Accumulating	N/A	
Class IB	0.80%	0.16%	Distributing	15%	
Class IBx	0.80%	0.16%	Distributing	15%	
Class IBH	0.80%	0.16%	Distributing	15%	
Class IBxH	0.80%	0.16%	Distributing	15%	
Class IE	0.80%	0.16%	Distributing	15%	
Class K	0.52%	0.16%	Accumulating	N/A	
Class KH	0.52%	0.16%	Accumulating	N/A	
Class KE	0.52%	0.16%	Distributing	N/A	
Class Z	0.00%	0.00%	Accumulating	N/A	
Class ZH	0.00%	0.00%	Accumulating	N/A	
Class ZB	0.00%	0.00%	Distributing	N/A	
Class ZBH	0.00%	0.00%	Distributing	N/A	

In addition, the Management Company is entitled to charge a Performance Fee to the applicable Share Classes of this Sub-fund. The Index is the MSCI Emerging Markets Standard Index-net.

For further details, please consult Section 3.1 Fees and Expenses and APPENDIX V — PERFORMANCE FEE. Please see above the Performance Fee portion.

January 2023 141 / 1075

u) Robeco QI Emerging Markets Sustainable Enhanced Index Equities

Investment policy

Objective

The aim of the Sub-fund is to provide long term capital growth while at the same time aiming for a better sustainability profile compared to the Benchmark by promoting certain ESG (i.e. Environmental, Social and corporate Governance) characteristics and integrating sustainability risks in the investment process. The Sub-fund also aims for an improved environmental footprint compared to the Benchmark.

Strategy

The Sub-fund will take exposure of at least two-thirds of its total assets to equities of companies incorporated or exercising a preponderant part of their economic activities in Emerging Countries.

The Sub-fund is actively managed. The Sub-fund uses a quantitative stock selection strategy which ranks stocks on their expected future relative performance using three factors: a strategy focusing on stocks with an attractive valuation (Value); a strategy focusing on stocks of companies with a medium term attractive performance trend (Momentum); and a strategy focusing on high quality equities, e.g. equity of companies with strong balance sheets and high profitability (Quality). The majority of stocks selected through this approach will be components of the Benchmark, but stocks outside the Benchmark may be selected too.

The Sub-fund promotes environmental and/or social characteristics within the meaning of Article 8 of the Regulation (EU) 2019/2088 of 27 November 2019 on sustainability-related disclosures in the financial sector. The Sub-fund strives for economic results, while at the same time taking into account environmental, social and governance characteristics which are further explained in Appendix VIII.

The Sub-fund can deviate from the weightings of the Benchmark to a limited extent. Highly ranked stocks are overweighted against the Benchmark, whereas low-ranked stocks are underweighted, resulting in a well-diversified portfolio with a low tracking error relative to the Benchmark of the Sub-fund. The Sub-fund aims to outperform the Benchmark over the long run, whilst still controlling relative risk through the applications of limits (on countries and sectors) to the extent of deviation from the Benchmark. This will consequently limit the deviation of the performance relative to the Benchmark.

The Benchmark is a broad market weighted index that is not consistent with the environmental, social and governance characteristics promoted by the Sub-fund.

Financial Instruments and Investment Restrictions With due consideration given to the investment restrictions and to the extent permitted by the applicable legislation, the Sub-fund may invest in equities, convertible bonds, bonds, units of UCITS and/or other UCIs and derivatives to achieve the investment goals of the Sub-fund.

The Sub-fund may also invest in money market instruments, bank deposits (other than deposits at sight) and other eligible liquid assets for treasury purposes and in case of unfavourable market conditions.

The Sub-fund may hold up to 20% of its net assets in ancillary liquid assets (bank deposits at sight, such as cash held in current accounts). Under exceptionally unfavourable market conditions and if justified in the interest of the Shareholders, the Sub-fund may temporarily exceed the aforementioned limit for investment in ancillary liquid assets and other liquid instruments.

For the purpose of gaining exposure to shares of companies of the People's Republic of China ("PRC") listed in China, the Sub-fund may invest up to 30% of its net assets in China A-shares (via RQFII and/or QFII and/or Stock Connect programmes) and China B-shares issued by companies in the PRC and listed on PRC stock exchanges. At least one month's prior notice will be given to Investors if the Subfund intends to invest more than 30% of its net assets in China A-shares and China B-shares and the Prospectus will be updated accordingly.

Exchange traded and over-the-counter derivatives are permitted, including but not limited to futures, swaps and currency forwards. Whilst the Sub-fund may use derivatives extensively for investment purposes as well as for hedging and efficient portfolio management, it does not intend to utilize derivatives extensively for such purposes. The Sub-fund does not however use a specific derivatives strategy but will use derivatives non-extensively for investment purposes in accordance with its investment policies and for efficiently managing the investments of the Sub-fund.

January 2023 142 / 1075

The Sub-fund will not invest directly in:

- options, and
- swaptions.

Currency

The Sub-fund is exposed to the exchange rate movements of the currencies in which the assets of the Sub-fund are denominated.

Profile of the typical Investor

The Sub-fund is suitable for Investors who want ESG considerations to be integrated as binding element in the investment process, but also to make a contribution to an environmental objective e.g. environmental footprint reduction, in addition to creating returns. It is also suitable for informed and/or experienced Investors wishing to attain defined investment objectives. The Sub-fund does not provide a capital guarantee. The Investor must be able to accept volatility. This Sub-fund is suitable for Investors who can afford to set aside the capital for at least 5-7 years. It can accommodate the investment objective of capital growth, income and/or portfolio diversification.

Please note that such information is provided for reference only and Investors should consider their own circumstances, including without limitation, their own risk tolerance level, financial circumstance, investment objective etc., before making any investment decisions. If in doubt, Investors should seek professional advice.

Risk profile of the Sub-fund

In emerging and less developed markets the legal, judicial and regulatory infrastructure is still developing and there may be legal uncertainty both for local market participants and their overseas counterparts. Some markets may carry higher risks for Investors who should therefore ensure that, before investing, they understand the risks involved and are satisfied that despite the substantial risk of loss of investment, their investment is suitable as part of their portfolio.

Also, the investments in equity of companies may involve risks (for example linked to transferable securities and stock markets), such as exchange rates and volatility risks. The Sub-fund's investments are subject to market fluctuations. No assurance can, therefore, be given that the Sub-fund's investment objective will be achieved. It cannot be guaranteed either that the value of a Share in the Sub-fund will not fall below its value at the time of acquisition.

This Sub-fund might invest in China A-shares. Investments in China A-shares carry increased risks, most notably liquidity and credit risks. For further information on these risks, Investors should refer to the heading "Chinese markets risks" under "Section 4 – Risk Considerations" above.

The sustainability risk profile can be split into different sustainability risk sources and expressed using five categories, ranging from (1) very low risk till (5) very high risk. The risk classification relates to both the probability and potential negative impact of sustainability risk on the portfolio return. The classification relates to the portfolio only: there is no comparison to any benchmark.

Robeco distinguishes between sustainability risk of companies and governments. For companies, there is a total risk classification, a classification of environmental risks, a classification of social risks, and a classification of governance risk. The classifications are based on a variety of Environmental, Social, and Governance (ESG) issues provided by a third party that is specialized in the assessment of sustainability risks. The classification provides an indication of the probability and potential impact of an ESG event in the period of one year.

Company Risk	Very Low	Low	Medium	High	Very High
Sustainability Risk (Overall)			X		
Environmental Risk		Χ			
Social Risk			Χ		
Governance Risk			Χ		

Robeco makes use of a climate risk metric provided by a third party specialized in climate risk. Based on a 1.5-degrees decarbonization pathway, the potential impact of climate transition risk is estimated. This is a reflection of the potential decarbonization costs for the next 80 years, of which the heavy point is estimated to be approximately in 15 years. This impact on return is compared to the market risk profile of the fund and turned into risk classification.

January 2023 143 / 1075

Company Risk	Very Low	Low	Medium	High	Very High
Climate Transition Risk		Χ			

Climate change leads to extreme weather events that may have a negative economic impact on investments. Based on a climate risk model provided by a third party specialized in climate risk, the physical risks that the portfolio is most vulnerable to are assessed. This Sub-fund's primary physical risks are (1) Coastal Flooding, (2) Extreme Heat, and (3) Tropical Cyclone.

Climate risk models are complex and surrounded by a high degree of uncertainty as result of assumptions and availability of data. As result, a change in the methodology may lead to a change in the risk classification. The climate risk model assesses the potential costs for decarbonizing for companies. Active policies and ambitions of companies are not taken into account contrary to the 'ESG' scores that focus on policies and ambitions.

Risk considerations for the Sub-fund

Investors should note that, in addition to the above mentioned risks, the Sub-fund may use derivatives as part of its investment strategy and such investments are inherently volatile and the Sub-fund could potentially be exposed to additional risks and costs should the market move against it. Such market conditions could mean that Investors could, in certain circumstances, face minimal or no returns, or may even suffer a loss on such investments.

The investment risk will be measured using quantitative techniques. The investment risk of using derivatives is also incorporated in these quantitative techniques. For more information regarding e.g. the exposure calculation method, the maximum leverage or the expected levels of leverage as a result of the use of derivatives as well as a brief explanation as to the basis for such calculation, please consult APPENDIX III — RISK MANAGEMENT PROCESS.

Base currency	USD
Type of Currency Hedged Share Classes (H)	Portfolio Hedge
Issue date	5 September 2019
Cut-off time	Cut-off time, as described in Section 2.3 "Issue of Shares" and Section 2.5 "Redemption of Shares", is 9:00 CET the Valuation Day preceding the Valuation Day for which the order is made.

Settlement Day

Settlement for subscriptions, as described in section 2.3 "Issue of Shares", must be made on the second Settlement Day after the Valuation Day.

Share Classes	Management fee	Service fee	Туре	Performance Fee portion	
Regular share classes					
Class A	2.50%	0.20%	Accumulating	N/A	
Class AH	2.50%	0.20%	Accumulating	N/A	
Class A1	2.50%	0.20%	Distributing	N/A	
Class A1H	2.50%	0.20%	Distributing	N/A	
Class B	0.70%	0.20%	Distributing	N/A	
Class BH	0.70%	0.20%	Distributing	N/A	
Class D	0.70%	0.20%	Accumulating	N/A	
Class DH	0.70%	0.20%	Accumulating	N/A	
Class D2	1.50%	0.20%	Accumulating	N/A	
Class D2H	1.50%	0.20%	Accumulating	N/A	
Class D3H	1.50%	0.20%	Distributing	N/A	
Class D3H	1.50%	0.20%	Distributing	N/A	
Class E	0.70%	0.20%	Distributing	N/A	
Class EH	0.70%	0.20%	Distributing	N/A	
Class M	2.00%	0.20%	Accumulating	N/A	
Class MH	2.00%	0.20%	Accumulating	N/A	

January 2023 144 / 1075

Class M2	2.50%	0.20%	Accumulating	N/A	
Class M2H	2.50%	0.20%	Accumulating	N/A	
Class M3	2.50%	0.20%	Distributing	N/A	
Class M3H	2.50%	0.20%	Distributing	N/A	
Privileged share classes			.,		
Class C	0.35%	0.20%	Distributing	N/A	
Class CH	0.35%	0.20%	Distributing	N/A	
Class Cx	0.35%	0.20%	Distributing	N/A	
Class CxH	0.35%	0.20%	Distributing	N/A	
Class F	0.35%	0.20%	Accumulating	N/A	
Class FH	0.35%	0.20%	Accumulating	N/A	
Class G	0.35%	0.20%	Distributing	N/A	
Class GH	0.35%	0.20%	Distributing	N/A	
Institutional share classes					
Class I	0.35%	0.16%	Accumulating	N/A	
Class IH	0.35%	0.16%	Accumulating	N/A	
Class IB	0.35%	0.16%	Distributing	N/A	
Class IBx	0.35%	0.16%	Distributing	N/A	
Class IBH	0.35%	0.16%	Distributing	N/A	
Class IBxH	0.35%	0.16%	Distributing	N/A	
Class IE	0.35%	0.16%	Distributing	N/A	
Class IEH	0.35%	0.16%	Distributing	N/A	
Class Z	0.00%	0.00%	Accumulating	N/A	
Class ZH	0.00%	0.00%	Accumulating	N/A	
Class ZB	0.00%	0.00%	Distributing	N/A	
Class ZBH	0.00%	0.00%	Distributing	N/A	

January 2023 145 / 1075

v) RobecoSAM Global SDG Equities

Investment policy

Objective

The Sub-fund has as its sustainable investment objective to advance the United Nations Sustainable Development Goals (UN SDGs) by investing in companies whose business models and operational practices are aligned with targets defined by the 17 UN SDGs. In addition to pursuing the sustainable investment objective, the Sub-fund at the same time aims to provide long term capital growth.

Strategy

The Sub-fund will take exposure of at least two-thirds of its total assets to equities of companies all over the world, which includes companies incorporated or having the major part of their business activities in mature economies (developed markets) as well as in developing economies (emerging markets) and exhibiting a high level of sustainability and which present a positive influence on the United Nations Sustainable Development Goals.

The Sub-fund has sustainable investment as its objective, within the meaning of Article 9 of the Regulation (EU) 2019/2088 of 27 November 2019 on sustainability-related disclosures in the financial sector. The Sub-fund strives for economic results, while at the same time pursuing sustainable investment objectives which are further explained in Appendix VIII. The strategy integrates sustainability criteria as part of the stock picking process and through a theme specific sustainability assessment. The portfolio is built on the basis of the eligible investment universe and an internally developed SDG framework for mapping and measuring SDG contributions, about which more information can be obtained via the website www.robeco.com/si.

The Sub-fund is actively managed. The majority of stocks selected will be components of the benchmark, but stocks outside the benchmark may be selected too. The investment policy is not constrained by a benchmark but the Sub-fund may use a benchmark for comparison purposes. The Sub-fund can deviate substantially from the issuer, country, currency and sector weightings of the benchmark. There are no restrictions on the deviation from the benchmark.

The benchmark is a broad market weighted index that is not consistent with the sustainable objective of the Sub-fund.

Financial Instruments and Investment Restrictions With due consideration given to the investment restrictions and to the extent permitted by the applicable legislation, the Sub-fund may invest in equities, convertible bonds, bonds, units of UCITS and/or other UCIs and derivatives to achieve the investment goals of the Sub-fund.

The Sub-fund may also invest in money market instruments, bank deposits (other than deposits at sight) and other eligible liquid assets for treasury purposes and in case of unfavourable market conditions.

The Sub-fund may hold up to 20% of its net assets in ancillary liquid assets (bank deposits at sight, such as cash held in current accounts). Under exceptionally unfavourable market conditions and if justified in the interest of the Shareholders, the Sub-fund may temporarily exceed the aforementioned limit for investment in ancillary liquid assets and other liquid instruments.

Except for a maximum of 10% of its net assets (as permitted by investment restriction I (2) in Appendix II), the Sub-fund will (without limiting the possibility to invest in compliance with its investment policy in assets referred to under investment restrictions I (1) c), d), e) and f)) only invest in transferable securities and money market instruments traded or listed on markets falling under investment restrictions I (1) a) and b).

For the purpose of gaining exposure to shares of companies of the People's Republic of China ("PRC") listed in China, the Sub-fund may invest up to 10% of its net assets in China A-shares (via RQFII and/or QFII and/or Stock Connect programmes) and China B-shares issued by companies in the PRC and listed on PRC stock exchanges. At least one month's prior notice will be given to Investors if the Sub-fund intends to invest more than 10% of its net assets in China A-shares and China B-shares and the Prospectus will be updated accordingly.

Exchange traded and over-the-counter derivatives are permitted, including but not limited to futures, swaps and currency forwards. Whilst the Sub-fund may use derivatives for hedging and liquidity management (including the usage to manage currency and market exposures in a cost-effective manner), it does not intend to utilize derivatives extensively for such purposes. The Sub-fund will use derivatives non-extensively in accordance with its investment policies and for efficiently managing the investments of the Sub-fund.

January 2023 146 / 1075

The Sub-fund will not invest directly in:

- options, and
- swaptions.

Currency

The Sub-fund is exposed to the exchange rate movements of the currencies in which the assets of the Sub-fund are denominated. For the management of the Sub-fund, expectations of currency returns will be taken into consideration when making country allocations/stock selection decisions.

Profile of the typical Investor

The Sub-fund is suitable for Investors who want their investment to fully contribute to a sustainable investment objective. It is also suitable for informed and/or experienced Investors wishing to attain defined investment objectives. The Sub-fund does not provide a capital guarantee. The Investor must be able to accept volatility. This Sub-fund is suitable for Investors who can afford to set aside the capital for at least 5-7 years. It can accommodate the investment objective of capital growth, income and/or portfolio diversification.

Please note that such information is provided for reference only and Investors should consider their own circumstances, including without limitation, their own risk tolerance level, financial circumstance, investment objective etc., before making any investment decisions. If in doubt, Investors should seek professional advice.

Risk profile of the Sub-fund

In emerging and less developed markets the legal, judicial and regulatory infrastructure is still developing and there may be legal uncertainty both for local market participants and their overseas counterparts. Some markets may carry higher risks for Investors who should therefore ensure that, before investing, they understand the risks involved and are satisfied that despite the substantial risk of loss of investment, their investment is suitable as part of their portfolio.

This Sub-fund might invest in China A-shares. Investments in China A-shares carry increased risks, most notably liquidity and credit risks. For further information on these risks, Investors should refer to the heading "Chinese markets risks" under "Section 4 — Risk Considerations" above.

Also, the investments in equity of companies may involve risks (for example linked to transferable securities and stock markets), such as exchange rates and volatility risks. The Sub-fund's investments are subject to market fluctuations. No assurance can, therefore, be given that the Sub-fund's investment objective will be achieved. It cannot be guaranteed either that the value of a Share in the Sub-fund will not fall below its value at the time of acquisition.

The sustainability risk profile can be split into different sustainability risk sources and expressed using five categories, ranging from (1) very low risk till (5) very high risk. The risk classification relates to both the probability and potential negative impact of sustainability risk on the portfolio return. The classification relates to the portfolio only: there is no comparison to any benchmark.

Robeco distinguishes between sustainability risk of companies and governments. For companies, there is a total risk classification, a classification of environmental risks, a classification of social risks, and a classification of governance risk. The classifications are based on a variety of Environmental, Social, and Governance (ESG) issues provided by a third party that is specialized in the assessment of sustainability risks. The classification provides an indication of the probability and potential impact of an ESG event in the period of one year.

Company Risk	Very Low	Low	Medium	High	Very High
Sustainability Risk (Overall)		Χ			
Environmental Risk	Χ				
Social Risk		Χ			
Governance Risk		Χ			

Robeco makes use of a climate risk metric provided by a third party specialized in climate risk. Based on a 1.5-degrees decarbonization pathway, the potential impact of climate transition risk is estimated. This is a reflection of the potential decarbonization costs for the next 80 years, of which

January 2023 147 / 1075

the heavy point is estimated to be approximately in 15 years. This impact on return is compared to the market risk profile of the fund and turned into risk classification.

Company Risk	Very Low	Low	Medium	High	Very High
Climate Transition Risk	Χ				

Climate change leads to extreme weather events that may have a negative economic impact on investments. Based on a climate risk model provided by a third party specialized in climate risk, the physical risks that the portfolio is most vulnerable to are assessed. This Sub-fund's primary physical risks are (1) Extreme Heat, (2) Coastal Flooding, and (3) Fluvial Flooding.

Climate risk models are complex and surrounded by a high degree of uncertainty as result of assumptions and availability of data. As result, a change in the methodology may lead to a change in the risk classification. The climate risk model assesses the potential costs for decarbonizing for companies. Active policies and ambitions of companies are not taken into account contrary to the 'ESG' scores that focus on policies and ambitions.

Risk considerations for the Sub-fund

Investors should note that, in addition to the above mentioned risks, the Sub-fund may use derivatives as part of its investment strategy and such investments are inherently volatile and the Sub-fund could potentially be exposed to additional risks and costs should the market move against it. Such market conditions could mean that Investors could, in certain circumstances, face minimal or no returns, or may even suffer a loss on such investments.

The investment risk will be measured using quantitative techniques. The investment risk of using derivatives is also incorporated in these quantitative techniques. For more information regarding e.g. the exposure calculation method, the maximum leverage or the expected levels of leverage as a result of the use of derivatives as well as a brief explanation as to the basis for such calculation, please consult APPENDIX III — RISK MANAGEMENT PROCESS.

Portfolio Manager

RIAM is principally responsible for the day-to-day management of the assets of the Sub-fund. It is entitled to delegate part of its investment management duties to Robeco Schweiz AG.

Base currency

EUR

Type of Currency Hedged Share Classes (H)

Portfolio Hedge

Issue date

30 October 2020

Share Classes	Management fee	Service fee	Туре	Performance Fee portion	
Regular share classes					
Class A	1.50%	0.16%	Accumulating	N/A	
Class AH	1.50%	0.16%	Accumulating	N/A	
Class A1	1.50%	0.16%	Distributing	N/A	
Class A1H	1.50%	0.16%	Distributing	N/A	
Class B	1.40%	0.16%	Distributing	N/A	
Class BH	1.40%	0.16%	Distributing	N/A	
Class D	1.40%	0.16%	Accumulating	N/A	
Class DH	1.40%	0.16%	Accumulating	N/A	
Class D2	1.75%	0.16%	Accumulating	N/A	
Class D2H	1.75%	0.16%	Accumulating	N/A	
Class D3	1.75%	0.16%	Distributing	N/A	
Class D3H	1.75%	0.16%	Distributing	N/A	
Class E	1.40%	0.16%	Distributing	N/A	
Class EH	1.40%	0.16%	Distributing	N/A	
Class M	2.25%	0.16%	Accumulating	N/A	
Class MH	2.25%	0.16%	Accumulating	N/A	
Class M2	2.50%	0.16%	Accumulating	N/A	

January 2023 148 / 1075

Class M2H	2.50%	0.16%	Accumulating	N/A	
Class M3	2.50%	0.16%	Distributing	N/A	
Class M3H	2.50%	0.16%	Distributing	N/A	
Privileged share classes					
Class C	0.70%	0.16%	Distributing	N/A	
Class CH	0.70%	0.16%	Distributing	N/A	
Class Cx	0.70%	0.16%	Distributing	N/A	
Class CxH	0.70%	0.16%	Distributing	N/A	
Class F	0.70%	0.16%	Accumulating	N/A	
Class FH	0.70%	0.16%	Accumulating	N/A	
Class G	0.70%	0.16%	Distributing	N/A	
Class GH	0.70%	0.16%	Distributing	N/A	
Class S	0.50%	0.16%	Accumulating	N/A	
Class SH	0.70%	0.16%	Accumulating	N/A	
Institutional share classe	es				
Class I	0.70%	0.12%	Accumulating	N/A	
Class IH	0.70%	0.12%	Accumulating	N/A	
Class IB	0.70%	0.12%	Distributing	N/A	
Class IBx	0.70%	0.12%	Distributing	N/A	
Class IBH	0.70%	0.12%	Distributing	N/A	
Class IBxH	0.70%	0.12%	Distributing	N/A	
Class IE	0.70%	0.12%	Distributing	N/A	
Class Z	0.00%	0.00%	Accumulating	N/A	
Class ZH	0.00%	0.00%	Accumulating	N/A	
Class ZB	0.00%	0.00%	Distributing	N/A	
Class ZBH	0.00%	0.00%	Distributing	N/A	

January 2023 149 / 1075

w) RobecoSAM Global SDG Engagement Equities

Investment policy

Objective

The Sub-fund aims to provide long term capital growth while at the same time promoting certain ESG (i.e. Environmental, Social and corporate Governance) characteristics and integrating sustainability risks in the investment process. A primary objective of the Sub-fund is to drive a clear and measurable improvement in a company's contribution to the United Nations Sustainable Development Goals (UN SDGs) over three to five years. The Sub-fund aims to motivate invested companies to improve their fulfilment of the UN SDGs by actively engaging and having an active dialogue with these companies. In addition to pursuing the sustainable investment objective, the Sub-fund at the same time aims to provide long term capital growth.

Strategy

The Sub-fund will take exposure of at least two-thirds of its total assets to equities of companies all over the world that mainly operate in mature economies (developed markets). The Sub-fund has a focused, concentrated portfolio with a small number of larger bets.

The Sub-fund takes explicitly into account how a company contributes to the UN SDGs. Contribution on the UN SDGs means how the respective company offers products and services and /or promotes trade customs that contribute to achieving the 17 UN SDGs. The Sub-fund will actively engage with the invested companies and have an active dialogue to motivate these companies to improve their fulfilment of the UN SDGs. It does however not intend to acquire a large percentage of outstanding shares with the purpose of enabling the Sub-fund to significantly influence the management of the invested companies.

The Sub-fund promotes environmental and/or social characteristics within the meaning of Article 8 of the Regulation (EU) 2019/2088 of 27 November 2019 on sustainability-related disclosures in the financial sector. The Sub-fund strives for economic results, while at the same time taking into account environmental, social and governance characteristics which are further explained in Appendix VIII.

The strategy integrates sustainability criteria as part of the stock picking process and through a theme specific sustainability assessment. The portfolio is built on the basis of the eligible investment universe and an internally developed SDG framework for mapping and measuring SDG contributions, about which more information can be obtained via the website www.robeco.com/si.

The Sub-fund is actively managed. The investment policy is not constrained by a benchmark but the Sub-fund may use a benchmark for comparison purposes.

The benchmark is a broad market weighted index that is not consistent with the environmental, social and governance characteristics promoted by the Sub-fund.

Financial instruments and Investment Restrictions With due consideration given to the investment restrictions and to the extent permitted by the applicable legislation, the Sub-fund may invest in equities, convertible bonds, bonds and derivatives to achieve the investment goals of the Sub-fund.

The Sub-fund may also invest in money market instruments, bank deposits (other than deposits at sight) and other eligible liquid assets for treasury purposes and in case of unfavourable market conditions.

The Sub-fund may hold up to 20% of its net assets in ancillary liquid assets (bank deposits at sight, such as cash held in current accounts). Under exceptionally unfavourable market conditions and if justified in the interest of the Shareholders, the Sub-fund may temporarily exceed the aforementioned limit for investment in ancillary liquid assets and other liquid instruments.

Exchange traded and over-the-counter derivatives are permitted, including but not limited to futures, swaps and currency forwards. Whilst the Sub-fund may use derivatives extensively for investment purposes as well as for hedging and efficient portfolio management, it does not intend to utilize derivatives extensively for such purposes. The Sub-fund does not however use a specific derivatives strategy but will use derivatives non-extensively for investment purposes in accordance with its investment policies and for efficiently managing the investments of the Sub-fund.

The Sub-fund will not invest directly in:

- options, and
- swaptions.

January 2023 150 / 1075



Currency

The Sub-fund is exposed to the exchange rate movements of the currencies in which the assets of the Sub-fund are denominated. For the management of the Sub-fund, expectations of currency returns will be taken into consideration when making country allocations/stock selection decisions.

Profile of the typical Investor

The Sub-fund is suitable for Investors who seek ESG considerations to be integrated as binding element in the investment process, while still seeking optimum returns. It is also suitable for informed and/or experienced Investors wishing to attain defined investment objectives. The Sub-fund does not provide a capital guarantee. The Investor must be able to accept volatility. This Sub-fund is suitable for Investors who can afford to set aside the capital for at least 5-7 years. It can accommodate the investment objective of capital growth, income and/or portfolio diversification.

Please note that such information is provided for reference only and Investors should consider their own circumstances, including without limitation, their own risk tolerance level, financial circumstance, investment objective etc., before making any investment decisions. If in doubt, Investors should seek professional advice.

Risk profile of the Sub-fund

The investments in equity of companies may involve risks (for example linked to transferable securities and stock markets), such as exchange rates and volatility risks. The Sub-fund's investments are subject to market fluctuations. No assurance can, therefore, be given that the Sub-fund's investment objective will be achieved. It cannot be guaranteed either that the value of a Share in the Sub-fund will not fall below its value at the time of acquisition.

The sustainability risk profile can be split into different sustainability risk sources and expressed using five categories, ranging from (1) very low risk till (5) very high risk. The risk classification relates to both the probability and potential negative impact of sustainability risk on the portfolio return. The classification relates to the portfolio only: there is no comparison to any benchmark.

Robeco distinguishes between sustainability risk of companies and governments. For companies, there is a total risk classification, a classification of environmental risks, a classification of social risks, and a classification of governance risk. The classifications are based on a variety of Environmental, Social, and Governance (ESG) issues provided by a third party that is specialized in the assessment of sustainability risks. The classification provides an indication of the probability and potential impact of an ESG event in the period of one year.

Company Risk	Very Low	Low	Medium	High	Very High
Sustainability Risk (Overall)		Χ			
Environmental Risk	Χ				
Social Risk			X		
Governance Risk		Χ			

Robeco makes use of a climate risk metric provided by a third party specialized in climate risk. Based on a 1.5-degrees decarbonization pathway, the potential impact of climate transition risk is estimated. This is a reflection of the potential decarbonization costs for the next 80 years, of which the heavy point is estimated to be approximately in 15 years. This impact on return is compared to the market risk profile of the fund and turned into risk classification.

Company Risk	Very Low	Low	Medium	High	Very High
Climate Transition Risk	Х				

Climate change leads to extreme weather events that may have a negative economic impact on investments. Based on a climate risk model provided by a third party specialized in climate risk, the physical risks that the portfolio is most vulnerable to are assessed. This Sub-fund's primary physical risks are (1) Coastal Flooding, (2) Extreme Heat, and (3) Extreme Precipitation.

Climate risk models are complex and surrounded by a high degree of uncertainty as result of assumptions and availability of data. As result, a change in the methodology may lead to a change in the risk

January 2023 151 / 1075

classification. The climate risk model assesses the potential costs for decarbonizing for companies. Active policies and ambitions of companies are not taken into account contrary to the 'ESG' scores that focus on policies and ambitions.

Risk considerations for the Subfund Investors should note that, in addition to the above mentioned risks, the Sub-fund may use derivatives as part of its investment strategy and such investments are inherently volatile and the Sub-fund could potentially be exposed to additional risks and costs should the market move against it. Such market conditions could mean that Investors could, in certain circumstances, face minimal or no returns, or may even suffer a loss on such investments.

The investment risk will be measured using quantitative techniques. The investment risk of using derivatives is also incorporated in these quantitative techniques. For more information regarding e.g. the exposure calculation method, the maximum leverage or the expected levels of leverage as a result of the use of derivatives as well as a brief explanation as to the basis for such calculation, please consult APPENDIX III — RISK MANAGEMENT PROCESS.

Base currency

USD

Type of Currency Hedged Share Classes (H) Portfolio Hedge

Issue date

6 July 2021

Share Classes	Management fee	Service fee	Туре	Performance Fee portion	
Regular share classes					
Class A	2.00%	0.16%	Accumulating	N/A	
Class AH	2.00%	0.16%	Accumulating	N/A	
Class A1	2.00%	0.16%	Distributing	N/A	
Class A1H	2.00%	0.16%	Distributing	N/A	
Class B	1.50%	0.16%	Distributing	N/A	
Class BH	1.50%	0.16%	Distributing	N/A	
Class D	1.50%	0.16%	Accumulating	N/A	
Class DH	1.50%	0.16%	Accumulating	N/A	
Class D2	2.00%	0.16%	Accumulating	N/A	
Class D2H	2.00%	0.16%	Accumulating	N/A	
Class D3	2.00%	0.16%	Distributing	N/A	
Class D3H	2.00%	0.16%	Distributing	N/A	
Class E	1.50%	0.16%	Distributing	N/A	
Class EH	1.50%	0.16%	Distributing	N/A	
Class M	2.50%	0.16%	Accumulating	N/A	
Class MH	2.50%	0.16%	Accumulating	N/A	
Class M2	2.50%	0.16%	Accumulating	N/A	
Class M2H	2.50%	0.16%	Accumulating	N/A	
Class M3	2.50%	0.16%	Distributing	N/A	
Class M3H	2.50%	0.16%	Distributing	N/A	
Privileged share class	ses		.,		
Class C	0.75%	0.16%	Distributing	N/A	
Class CH	0.75%	0.16%	Distributing	N/A	
Class Cx	0.75%	0.16%	Distributing	N/A	
Class CxH	0.75%	0.16%	Distributing	N/A	
Class F	0.75%	0.16%	Accumulating	N/A	
Class FH	0.75%	0.16%	Accumulating	N/A	
Class G	0.75%	0.16%	Distributing	N/A	
Class GH	0.75%	0.16%	Distributing	N/A	
Class S	0.75%	0.16%	Accumulating	N/A	
Class SH	0.75%	0.16%	Accumulating	N/A	
Class X	0.75%	0.16%	Accumulating	N/A	
Class XH	0.75%	0.16%	Accumulating	N/A	
Class XG	0.75%	0.16%	Distributing	N/A	
Class XGH	0.47%	0.16%	Distributing	N/A	

January 2023 152 / 1075

Institutional share clas	ses				
Class I	0.75%	0.12%	Accumulating	N/A	
Class IH	0.75%	0.12%	Accumulating	N/A	
Class IB	0.75%	0.12%	Distributing	N/A	
Class IBx	0.75%	0.12%	Distributing	N/A	
Class IBH	0.75%	0.12%	Distributing	N/A	
Class IBxH	0.75%	0.12%	Distributing	N/A	
Class IE	0.75%	0.12%	Distributing	N/A	
Class Y	0.75%	0.12%	Accumulating	N/A	
Class YH	0.75%	0.12%	Accumulating	N/A	
Class YE	0.47%	0.12%	Distributing	N/A	
Class YEH	0.47%	0.12%	Distributing	N/A	
Class Z	0.00%	0.00%	Accumulating	N/A	
Class ZH	0.00%	0.00%	Accumulating	N/A	
Class ZB	0.00%	0.00%	Distributing	N/A	
Class ZBH	0.00%	0.00%	Distributing	N/A	

January 2023 153 / 1075

x) RobecoSAM QI Emerging SDG & Climate Conservative Equities

Investment policy

Objective

The Sub-fund has as its sustainable investment objectives to advance the United Nations Sustainable Development Goals (UN SDGs) by investing in companies whose business models and operational practices are aligned with targets defined by the 17 UN SDGs, and to contribute to keeping the maximum global temperature rise well-below 2°C by reducing the carbon footprint of the portfolio in line with the MSCI Emerging Markets Climate Paris Aligned Index. In addition to pursuing the sustainable investment objective, the Sub-fund at the same time aims to provide long term capital growth.

Strategy

The Sub-fund will take exposure of at least two-thirds of its total assets to equities of companies incorporated or exercising a preponderant part of their economic activities in Emerging Countries. The Subfund will focus on investing in equities that show lower expected volatility than average emerging equity. Conservative stands for the focus on equity with lower expected volatility.

The Sub-fund has sustainable investment as its objective, within the meaning of Article 9 of the Regulation (EU) 2019/2088 of 27 November 2019 on sustainability-related disclosures in the financial sector. The Subfund takes explicitly into account the contribution of a company to the UN SDGs. The portfolio is built on the basis of the eligible investment universe and an internally developed SDG framework for mapping and measuring SDG contributions, about which more information can be obtained via the website www.robeco.com/si. The Sub-fund strives for economic results, while at the same time pursuing sustainable investment objectives which are further explained in Appendix VIII.

The Sub-fund is actively managed. The majority of stocks selected will be components of the MSCI Emerging Markets Index, but stocks outside the Benchmark may be selected too. The Sub-fund can deviate substantially from the weightings of the Benchmark. The Sub-fund aims to achieve returns equal to, or greater than, those on the Benchmark with lower expected downside risk, whilst still controlling relative risk through the applications of limits (on countries and sectors) to the extent of deviation from the Benchmark.

The Benchmark is a broad market weighted index that is not consistent with the sustainable investment objectives pursued by the Sub-fund.

The Sub-fund will use the MSCI Emerging Markets Climate Paris Aligned Index to monitor the carbon profile of the Sub-fund in line with the Paris Agreement requirements on greenhouse gas emission reduction. The MSCI Emerging Markets Climate Paris Aligned Index is consistent with the low carbon sustainable investment objective of the Sub-fund. It differs from a broad market index in that the latter does not take into account in its methodology any criteria for alignment with the Paris Agreement on greenhouse gas emission reduction and related exclusions. The methodology used for the calculation of the index can be found on the website of the index administrator (MSCI).

Financial instruments and Investment Restrictions With due consideration given to the investment restrictions and to the extent permitted by the applicable legislation, the Sub-fund may invest in equities, convertible bonds, securities issued and/or guaranteed by government, public or local authority with a minimum rating of investment grade, non-government bonds, units of UCITS and/or other UCIs and derivatives to achieve the investment goals of the Sub-fund.

The Sub-fund may also invest in money market instruments, bank deposits (other than deposits at sight) and other eligible liquid assets for treasury purposes and in case of unfavourable market conditions.

The Sub-fund may hold up to 20% of its net assets in ancillary liquid assets (bank deposits at sight, such as cash held in current accounts). Under exceptionally unfavourable market conditions and if justified in the interest of the Shareholders, the Sub-fund may temporarily exceed the aforementioned limit for investment in ancillary liquid assets and other liquid instruments.

Except for a maximum of 10% of its net assets (as permitted by investment restriction I (2) in Appendix II), the Sub-fund will (without limiting the possibility to invest in compliance with its investment policy in assets referred to under investment restrictions I (1) c), d), e) and f)) only invest in transferable securities and money market instruments traded or listed on markets falling under investment restrictions I (1) a) and b).

For the purpose of gaining exposure to shares of companies of the People's Republic of China ("PRC") listed in China, the Sub-fund may invest up to 30% of its net assets in China A-shares (via RQFII and/or QFII

January 2023 154 / 1075



and/or Stock Connect programmes) and China B-shares issued by companies in the PRC and listed on PRC stock exchanges. At least one month's prior notice will be given to Investors if the Sub-fund intends to invest more than 30% of its net assets in China A-shares and China B-shares and the Prospectus will be updated accordingly.

Exchange traded and over-the-counter derivatives are permitted, including but not limited to futures, swaps and currency forwards. Whilst the Sub-fund may use derivatives for hedging and liquidity management (including the usage to manage currency and market exposures in a cost-effective manner), it does not intend to utilize derivatives extensively for such purposes. The Sub-fund will use derivatives non-extensively in accordance with its investment policies and for efficiently managing the investments of the Sub-fund.

The Sub-fund will not invest directly in:

- options, and
- swaptions.

Currency

The Sub-fund is exposed to the exchange rate movements of the currencies in which the assets of the Sub-fund are denominated.

Profile of the typical Investor

The Sub-fund is suitable for Investors who want their investment to fully contribute to a sustainable investment objective. It is also suitable for informed and/or experienced Investors wishing to attain defined investment objectives. The Sub-fund does not provide a capital guarantee. The Investor must be able to accept volatility. This Sub-fund is suitable for Investors who can afford to set aside the capital for at least 5-7 years. It can accommodate the investment objective of capital growth, income and/or portfolio diversification.

Please note that such information is provided for reference only and Investors should consider their own circumstances, including without limitation, their own risk tolerance level, financial circumstance, investment objective etc., before making any investment decisions. If in doubt, Investors should seek professional advice.

Risk profile of the Sub-fund

In emerging and less developed markets the legal, judicial and regulatory infrastructure are still developing and there may be legal uncertainty both for local market participants and their overseas counterparts. Some markets may carry higher risks for Investors who should therefore ensure that, before investing, they understand the risks involved and are satisfied that despite the substantial risk of loss of investment, their investment is suitable as part of their portfolio.

This Sub-fund might invest in China A-shares. Investments in China A-shares carry increased risks, most notably liquidity and credit risks. For further information on these risks, Investors should refer to the heading "Chinese markets risks" under "Section 4 Risk Considerations" above.

The investments in equity of companies may involve risks (for example linked to transferable securities and stock markets), such as exchange rates and volatility risks. The Sub-fund's investments are subject to market fluctuations. No assurance can, therefore, be given that the Sub-fund's investment objective will be achieved. It cannot be guaranteed either that the value of a Share in the Sub-fund will not fall below its value at the time of acquisition.

The sustainability risk profile can be split into different sustainability risk sources and expressed using five categories, ranging from (1) very low risk till (5) very high risk. The risk classification relates to both the probability and potential negative impact of sustainability risk on the portfolio return. The classification relates to the portfolio only: there is no comparison to any benchmark.

Robeco distinguishes between sustainability risk of companies and governments. For companies, there is a total risk classification, a classification of environmental risks, a classification of social risks, and a classification of governance risk. The classifications are based on a variety of Environmental, Social, and Governance (ESG) issues provided by a third party that is specialized in the assessment of sustainability risks. The classification provides an indication of the probability and potential impact of an ESG event in the period of one year.

Company Risk	← Lowest			Highest →
Sustainability Risk (Overall)			Χ	
Environmental Risk		Χ		

January 2023 155 / 1075

Social Risk	X
Governance Risk	X

Robeco makes use of a climate risk metric provided by a third party specialized in climate risk. Based on a 1.5-degrees decarbonization pathway, the potential impact of climate transition risk is estimated. This is a reflection of the potential decarbonization costs for the next 80 years, of which the heavy point is estimated to be approximately in 15 years. This impact on return is compared to the market risk profile of the fund and turned into risk classification.

Company Risk	← Lowest	Highest ->
Climate Transition Risk	Х	

Climate change leads to extreme weather events that may have a negative economic impact on investments. Based on a climate risk model provided by a third party specialized in climate risk, the physical risks that the portfolio is most vulnerable to are assessed. This Sub-fund's primary physical risks are (1) Coastal Flooding, (2) Extreme Heat, and (3) Precipitation.

Climate risk models are complex and surrounded by a high degree of uncertainty as result of assumptions and availability of data. As result, a change in the methodology may lead to a change in the risk classification. The climate risk model assesses the potential costs for decarbonizing for companies. Active policies and ambitions of companies are not taken into account contrary to the 'ESG' scores that focus on policies and ambitions.

Risk considerations for the Subfund

Investors should note that, in addition to the above mentioned risks, the Sub-fund may use derivatives as part of its investment strategy and such investments are inherently volatile and the Sub-fund could potentially be exposed to additional risks and costs should the market move against it. Such market conditions could mean that Investors could, in certain circumstances, face minimal or no returns, or may even suffer a loss on such investments.

The investment risk will be measured using quantitative techniques. The investment risk of using derivatives is also incorporated in these quantitative techniques. For more information regarding e.g. the exposure calculation method, the maximum leverage or the expected levels of leverage as a result of the use of derivatives as well as a brief explanation as to the basis for such calculation, please consult APPENDIX III - RISK MANAGEMENT PROCESS.

Base currency	USD
Type of Currency	Portfolio
Hedged Share	

Classes (H)

Hedge

To be determined by the Company Issue date

Share Classes	Management fee	Service fee	Туре	Performance Fee portion	
Regular share classes					
Class A	1.50%	0.20%	Accumulating	N/A	
Class AH	1.50%	0.20%	Accumulating	N/A	
Class A1	1.50%	0.20%	Distributing	N/A	
Class A1H	1.50%	0.20%	Distributing	N/A	
Class B	1.25%	0.20%	Distributing	N/A	
Class Ba	1.25%	0.20%	Distributing	N/A	
Class BH	1.25%	0.20%	Distributing	N/A	
Class BaH	1.25%	0.20%	Distributing	N/A	
Class Bx	1.25%	0.20%	Distributing	N/A	
Class BxH	1.25%	0.20%	Distributing	N/A	
Class D	1.25%	0.20%	Accumulating	N/A	
Class DH	1.25%	0.20%	Accumulating	N/A	

January 2023 156 / 1075

Class D2	1.50%	0.20%	Accumulating	N/A	
Class D2H	1.50%	0.20%	Accumulating	N/A	
Class D3	1.50%	0.20%	Distributing	N/A	
Class D3H	1.50%	0.20%	Distributing	N/A	
Class E	1.25%	0.20%	Distributing	N/A	
Class EH	1.25%	0.20%	Distributing	N/A	
Class M	2.00%	0.20%	Accumulating	N/A	
Class MH	2.00%	0.20%	Accumulating	N/A	
Class M2	2.50%	0.20%	Accumulating	N/A	
Class M2H	2.50%	0.20%	Accumulating	N/A	
Class M3	2.50%	0.20%	Distributing	N/A	
Class M3H	2.50%	0.20%	Distributing	N/A	
Privileged share class	ies				
Class C	0.63%	0.20%	Distributing	N/A	
Class CH	0.63%	0.20%	Distributing	N/A	
Class Cx	0.63%	0.20%	Distributing	N/A	
Class CxH	0.63%	0.20%	Distributing	N/A	
Class F	0.63%	0.20%	Accumulating	N/A	
Class FH	0.63%	0.20%	Accumulating	N/A	
Class G	0.63%	0.20%	Distributing	N/A	
Class GH	0.63%	0.20%	Distributing	N/A	
Class S	0.63%	0.20%	Accumulating	N/A	
Class SH	0.63%	0.20%	Accumulating	N/A	
Class X	0.63%	0.20%	Accumulating	N/A	
Class XH	0.63%	0.20%	Accumulating	N/A	
Institutional share cla					
Class I	0.68%	0.16%	Accumulating	N/A	
Class IH	0.68%	0.16%	Accumulating	N/A	
Class IB	0.68%	0.16%	Distributing	N/A	
Class IBx	0.68%	0.16%	Distributing	N/A	
Class IBH	0.68%	0.16%	Distributing	N/A	
Class IBxH	0.68%	0.16%	Distributing	N/A	
Class IE	0.68%	0.16%	Distributing	N/A	
Class IEH	0.68%	0.16%	Distributing	N/A	
Class Y	0.68%	0.16%	Accumulating	N/A	
Class YH	0.68%	0.16%	Accumulating	N/A	
Class Z	0.00%	0.00%	Accumulating	N/A	
Class ZH	0.00%	0.00%	Accumulating	N/A	
Class ZB	0.00%	0.00%	Distributing	N/A	
Class ZBH	0.00%	0.00%	Distributing	N/A	

January 2023 157 / 1075

y) RobecoSAM QI Global SDG & Climate Multi-Factor Equities

Investment policy

Objective

The Sub-fund has as its sustainable investment objectives to advance the United Nations Sustainable Development Goals (UN SDGs) by investing in companies whose business models and operational practices are aligned with targets defined by the 17 UN SDGs, and to contribute to keeping the maximum global temperature rise well-below 2°C by reducing the carbon footprint of the portfolio in line with the MSCI All Country World Climate Paris Aligned Index. In addition to pursuing the sustainable investment objective, the Sub-fund at the same time aims to provide long term capital growth.

Strategy

The Sub-fund will take exposure of at least two-thirds of its total assets to equities of companies all over the world. The Sub-fund focuses on offering exposure to multiple factors such as but not limited to, a strategy focusing on equity with a low level of expected risk (Low volatility); a strategy focusing on stocks with an attractive valuation (Value); a strategy focusing on stocks of companies with a medium term attractive performance trend (Momentum); and a strategy focusing on high quality equities, e.g. equity of companies with strong balance sheets and high profitability (Quality). The Sub-fund invests systematically in companies exposed to these factors in a diversified way. In selecting stocks, a systematic and disciplined approach is used in which the attractiveness of stocks is assessed on both fundamental and technical variables, which are then interpreted by quantitative models.

The Sub-fund has sustainable investment as its objective, within the meaning of Article 9 of the Regulation (EU) 2019/2088 of 27 November 2019 on sustainability-related disclosures in the financial sector. The Sub-fund takes explicitly into account the contribution of a company to the UN SDGs. The portfolio is built on the basis of the eligible investment universe and an internally developed SDG framework for mapping and measuring SDG contributions, about which more information can be obtained via the website www.robeco.com/si. The Sub-fund strives for economic results, while at the same time pursuing sustainable investment objectives which are further explained in Appendix VIII.

The Sub-fund is actively managed. The majority of the stocks selected will be components of the MSCI All Country World Index, but stocks outside the Benchmark may be selected too. The Management Company may use its discretion to invest in companies or sectors not included in the Benchmark based upon the outcome of a proprietary quantitative model. The Sub-fund can deviate substantially from the weightings of the Benchmark. The investment strategy aims to offer a better risk-adjusted return than the Benchmark over the long run whilst still controlling relative risk through the application of limits (on countries, sectors and issuers) to limit the extent of deviation from the Benchmark (see APPENDIX III — RISK MANAGEMENT PROCESS). This will consequently limit the deviation of the performance relative to the benchmark.

The Benchmark is a broad market weighted index that is not consistent with the sustainable investment objectives pursued by the Sub-fund.

The Sub-fund will use the MSCI All Country World Climate Paris Aligned Index to monitor the carbon profile of the Sub-fund in line with the Paris Agreement requirements on greenhouse gas emission reduction. The MSCI All Country World Climate Paris Aligned Index is consistent with the low carbon sustainable investment objective of the Sub-fund. It differs from a broad market index in that the latter does not take into account in its methodology any criteria for alignment with the Paris Agreement on greenhouse gas emission reduction and related exclusions. The methodology used for the calculation of the index can be found on the website of the index administrator (MSCI).

Financial Instruments and Investment Restrictions With due consideration given to the investment restrictions and to the extent permitted by the applicable legislation, the Sub-fund may invest in equities, convertible bonds, bonds, units of UCITS and/or other UCIs and derivatives to achieve the investment goals of the Sub-fund.

The Sub-fund may also invest in money market instruments, bank deposits (other than deposits at sight) and other eliqible liquid assets for treasury purposes and in case of unfavourable market conditions.

The Sub-fund may hold up to 20% of its net assets in ancillary liquid assets (bank deposits at sight, such as cash held in current accounts). Under exceptionally unfavourable market conditions and if justified in the interest of the Shareholders, the Sub-fund may temporarily exceed the aforementioned limit for investment in ancillary liquid assets and other liquid instruments.

January 2023 158 / 1075



For the purpose of gaining exposure to shares of companies of the People's Republic of China ("PRC") listed in China, the Sub-fund may invest up to 30% of its net assets in China A-shares (via RQFII and/or QFII and/or Stock Connect programmes) and China B-shares issued by companies in the PRC and listed on PRC stock exchanges. At least one month's prior notice will be given to Investors if the Sub-fund intends to invest more than 30% of its net assets in China A-shares and China B-shares and the Prospectus will be updated accordingly.

Exchange traded and over-the-counter derivatives are permitted, including but not limited to futures, swaps and currency forwards. Whilst the Sub-fund may use derivatives for hedging and liquidity management (including the usage to manage currency and market exposures in a cost-effective manner), it does not intend to utilize derivatives extensively for such purposes. The Sub-fund will use derivatives non-extensively in accordance with its investment policies and for efficiently managing the investments of the Sub-fund.

The Sub-fund will not invest directly in:

- options, and
- swaptions.

Currency

The Sub-fund is exposed to the exchange rate movements of the currencies in which the assets of the Sub-fund are denominated.

Profile of the typical Investor

The Sub-fund is suitable for Investors who want their investment to fully contribute to a sustainable investment objective. It is suitable for Investors who accept that the Sub-fund's commitment to contribute to the environmental and/or social objective and the low sustainability risk may materially impact the Sub-fund's returns. It is also suitable for informed and/or experienced Investors wishing to attain defined investment objectives. The Sub-fund does not provide a capital guarantee. The Investor must be able to accept volatility. This Sub-fund is suitable for Investors who can afford to set aside the capital for at least 5-7 years. It can accommodate the investment objective of capital growth, income and/or portfolio diversification.

Please note that such information is provided for reference only and Investors should consider their own circumstances, including without limitation, their own risk tolerance level, financial circumstance, investment objective etc., before making any investment decisions. If in doubt, Investors should seek professional advice.

Risk profile of the Sub-fund

In emerging and less developed markets the legal, judicial and regulatory infrastructure are still developing and there may be legal uncertainty both for local market participants and their overseas counterparts. Some markets may carry higher risks for Investors who should therefore ensure that, before investing, they understand the risks involved and are satisfied that despite the substantial risk of loss of investment, their investment is suitable as part of their portfolio.

This Sub-fund might invest in China A-shares. Investments in China A-shares carry increased risks, most notably liquidity and credit risks. For further information on these risks, Investors should refer to the heading "Chinese markets risks" under "Section 4 Risk Considerations" above.

The investments in equity of companies may involve risks (for example linked to transferable securities and stock markets), such as exchange rates and volatility risks. The Sub-fund's investments are subject to market fluctuations. No assurance can, therefore, be given that the Sub-fund's investment objective will be achieved. It cannot be guaranteed either that the value of a Share in the Sub-fund will not fall below its value at the time of acquisition.

The sustainability risk profile can be split into different sustainability risk sources and expressed using five categories, ranging from (1) very low risk till (5) very high risk. The risk classification relates to both the probability and potential negative impact of sustainability risk on the portfolio return. The classification relates to the portfolio only: there is no comparison to any benchmark.

Robeco distinguishes between sustainability risk of companies and governments. For companies, there is a total risk classification, a classification of environmental risks, a classification of social risks, and a classification of governance risk. The classifications are based on a variety of Environmental, Social, and Governance (ESG) issues provided by a third party that is specialized in the assessment of sustainability risks. The classification provides an indication of the probability and potential impact of an ESG event in the period of one year.

January 2023 159 / 1075

Company Risk	Very Low	Low	Medium	High	Very High
Sustainability Risk (Overall)		Χ			
Environmental Risk	Χ				
Social Risk		Χ			
Governance Risk		Χ			

Robeco makes use of a climate risk metric provided by a third party specialized in climate risk. Based on a 1.5-degrees decarbonization pathway, the potential impact of climate transition risk is estimated. This is a reflection of the potential decarbonization costs for the next 80 years, of which the heavy point is estimated to be approximately in 15 years. This impact on return is compared to the market risk profile of the fund and turned into risk classification.

Company Risk	Very Low	Low	Medium	High	Very High
Climate Transition Risk		Χ			

Climate change leads to extreme weather events that may have a negative economic impact on investments. Based on a climate risk model provided by a third party specialized in climate risk, the physical risks that the portfolio is most vulnerable to are assessed. This Sub-fund's primary physical risks are (1) Extreme Heat, (2) Coastal Flooding, and (3) Tropcal Cyclone.

Climate risk models are complex and surrounded by a high degree of uncertainty as result of assumptions and availability of data. As result, a change in the methodology may lead to a change in the risk classification. The climate risk model assesses the potential costs for decarbonizing for companies. Active policies and ambitions of companies are not taken into account contrary to the 'ESG' scores that focus on policies and ambitions.

Risk considerations for the Subfund Investors should note that, in addition to the above mentioned risks, the Sub-fund may use derivatives as part of its investment strategy and such investments are inherently volatile and the Sub-fund could potentially be exposed to additional risks and costs should the market move against it. Such market conditions could mean that Investors could, in certain circumstances, face minimal or no returns, or may even suffer a loss on such investments.

The investment risk will be measured using quantitative techniques. The investment risk of using derivatives is also incorporated in these quantitative techniques. For more information regarding e.g. the exposure calculation method, the maximum leverage or the expected levels of leverage as a result of the use of derivatives as well as a brief explanation as to the basis for such calculation, please consult APPENDIX III — RISK MANAGEMENT PROCESS.

Base currency

EUR

Type of Currency Hedged Share Classes (H) Portfolio Hedge

Issue date

To be determined by the Company

Share Classes	Management fee	Service fee	Туре	Performance Fee portion
Regular share classes				
Class A	1.50%	0.16%	Accumulating	N/A
Class AH	1.50%	0.16%	Accumulating	N/A
Class A1	1.50%	0.16%	Distributing	N/A
Class A1H	1.50%	0.16%	Distributing	N/A
Class B	1.00%	0.16%	Distributing	N/A
Class BH	1.00%	0.16%	Distributing	N/A
Class D	1.00%	0.16%	Accumulating	N/A

January 2023 160 / 1075

Class D2 1.50% 0.16% Accumulating N/A Class D2H 1.50% 0.16% Distributing N/A Class D3 1.50% 0.16% Distributing N/A Class D3H 1.50% 0.16% Distributing N/A Class EH 1.00% 0.16% Distributing N/A Class EH 1.00% 0.16% Accumulating N/A Class M 2.25% 0.16% Accumulating N/A Class M1 2.25% 0.16% Accumulating N/A Class M2 2.50% 0.16% Accumulating N/A Class M2 2.50% 0.16% Accumulating N/A Class M2H 2.50% 0.16% Distributing N/A Class M3H 2.50% 0.16% Distributing N/A Class C 0.50% 0.16% Distributing N/A Class C 0.50% 0.16% Distributing N/A Class C 0.50% <th>Class DH</th> <th>1.00%</th> <th>0.16%</th> <th>Accumulating</th> <th>N/A</th> <th></th>	Class DH	1.00%	0.16%	Accumulating	N/A	
Class D3 1.50% 0.16% Distributing N/A Class D3H 1.50% 0.16% Distributing N/A Class E 1.00% 0.16% Distributing N/A Class H 1.00% 0.16% Distributing N/A Class M 2.25% 0.16% Accumulating N/A Class MH 2.25% 0.16% Accumulating N/A Class M2 2.50% 0.16% Accumulating N/A Class M2 2.50% 0.16% Accumulating N/A Class M3 2.50% 0.16% Accumulating N/A Class M3 2.50% 0.16% Distributing N/A Class CM 0.50% 0.16% Distributing N/A Class C 0.50% 0.16% Distributing N/A Class CH 0.50% 0.16% Distributing N/A Class CH 0.50% 0.16% Distributing N/A Class F 0.50%	Class D2	1.50%	0.16%	Accumulating	N/A	
Class E	Class D2H	1.50%	0.16%	Accumulating	N/A	
Class E	Class D3	1.50%	0.16%	Distributing	N/A	
Class EH 1.00% 0.16% Distributing N/A Class M 2.25% 0.16% Accumulating N/A Class MH 2.25% 0.16% Accumulating N/A Class M2 2.50% 0.16% Accumulating N/A Class M2H 2.50% 0.16% Distributing N/A Class M3H 2.50% 0.16% Distributing N/A Class M3H 2.50% 0.16% Distributing N/A Class Cases 0.50% 0.16% Distributing N/A Class Ch 0.50% 0.16% Distributing N/A Class Ch 0.50% 0.16% Distributing N/A Class Ch 0.50% 0.16% Distributing N/A Class F 0.50% 0.16% Accumulating N/A Class F 0.50% 0.16% Accumulating N/A Class G 0.50% 0.16% Accumulating N/A Class G 0.50% <td></td> <td>1.50%</td> <td></td> <td></td> <td>N/A</td> <td></td>		1.50%			N/A	
Class M 2.25% 0.16% Accumulating N/A Class MH 2.25% 0.16% Accumulating N/A Class M2 2.50% 0.16% Accumulating N/A Class M2H 2.50% 0.16% Accumulating N/A Class M3 2.50% 0.16% Distributing N/A Class M3H 2.50% 0.16% Distributing N/A Privileged share classes VA Distributing N/A Class C 0.50% 0.16% Distributing N/A Class CH 0.50% 0.16% Distributing N/A Class CA 0.50% 0.16% Distributing N/A Class CA 0.50% 0.16% Distributing N/A Class FH 0.50% 0.16% Accumulating N/A Class G 0.50% 0.16% Distributing N/A Class G 0.50% 0.16% Distributing N/A Class S 0.50% <td< td=""><td>Class E</td><td>1.00%</td><td>0.16%</td><td>Distributing</td><td>N/A</td><td></td></td<>	Class E	1.00%	0.16%	Distributing	N/A	
Class MH 2.25% 0.16% Accumulating N/A Class M2 2.50% 0.16% Accumulating N/A Class M2H 2.50% 0.16% Accumulating N/A Class M3 2.50% 0.16% Distributing N/A Privileged share classes 0.50% 0.16% Distributing N/A Class CH 0.50% 0.16% Distributing N/A Class CH 0.50% 0.16% Distributing N/A Class CA 0.50% 0.16% Distributing N/A Class CA 0.50% 0.16% Distributing N/A Class CA 0.50% 0.16% Distributing N/A Class F 0.50% 0.16% Accumulating N/A Class F 0.50% 0.16% Accumulating N/A Class G 0.50% 0.16% Accumulating N/A Class G 0.50% 0.16% Accumulating N/A Class B <	Class EH	1.00%	0.16%	Distributing	N/A	
Class M2 2.50% 0.16% Accumulating N/A Class M2H 2.50% 0.16% Accumulating N/A Class M3 2.50% 0.16% Distributing N/A Class M3H 2.50% 0.16% Distributing N/A Privileged share classes N/A Distributing N/A Class C 0.50% 0.16% Distributing N/A Class CH 0.50% 0.16% Distributing N/A Class CA 0.50% 0.16% Distributing N/A Class CA 0.50% 0.16% Distributing N/A Class CA 0.50% 0.16% Distributing N/A Class F 0.50% 0.16% Accumulating N/A Class F 0.50% 0.16% Accumulating N/A Class G 0.50% 0.16% Distributing N/A Class G 0.50% 0.16% Accumulating N/A Class B 0.50% <td< td=""><td>Class M</td><td>2.25%</td><td>0.16%</td><td>Accumulating</td><td>N/A</td><td></td></td<>	Class M	2.25%	0.16%	Accumulating	N/A	
Class M2H 2.50% 0.16% Accumulating N/A Class M3 2.50% 0.16% Distributing N/A Class M3H 2.50% 0.16% Distributing N/A Privileged share classes 0.50% 0.16% Distributing N/A Class C 0.50% 0.16% Distributing N/A Class CH 0.50% 0.16% Distributing N/A Class CX 0.50% 0.16% Distributing N/A Class F 0.50% 0.16% Accumulating N/A Class F 0.50% 0.16% Accumulating N/A Class G 0.50% 0.16% Accumulating N/A Class G 0.50% 0.16% Distributing N/A Class G 0.50% 0.16% Accumulating N/A Class G 0.50% 0.16% Accumulating N/A Class G 0.50% 0.16% Accumulating N/A Class SH <td< td=""><td>Class MH</td><td>2.25%</td><td></td><td>Accumulating</td><td>N/A</td><td></td></td<>	Class MH	2.25%		Accumulating	N/A	
Class M3 2.50% 0.16% Distributing N/A Class M3H 2.50% 0.16% Distributing N/A Privileged share classes N/A Distributing N/A Class C 0.50% 0.16% Distributing N/A Class CH 0.50% 0.16% Distributing N/A Class CX 0.50% 0.16% Distributing N/A Class F 0.50% 0.16% Accumulating N/A Class F 0.50% 0.16% Accumulating N/A Class F 0.50% 0.16% Accumulating N/A Class G 0.50% 0.16% Distributing N/A Class G 0.50% 0.16% Distributing N/A Class S 0.50% 0.16% Accumulating N/A Class S 0.50% 0.16% Accumulating N/A Class SH 0.50% 0.16% Accumulating N/A Class I 0.55% 0.1	Class M2	2.50%	0.16%	Accumulating	N/A	
Class M3H 2.50% 0.16% Distributing N/A Privileged share classes 0.50% 0.16% Distributing N/A Class C 0.50% 0.16% Distributing N/A Class CX 0.50% 0.16% Distributing N/A Class CX 0.50% 0.16% Distributing N/A Class F 0.50% 0.16% Accumulating N/A Class F 0.50% 0.16% Accumulating N/A Class G 0.50% 0.16% Distributing N/A Class G 0.50% 0.16% Distributing N/A Class G 0.50% 0.16% Distributing N/A Class G 0.50% 0.16% Accumulating N/A Class S 0.50% 0.16% Accumulating N/A Class S 0.50% 0.16% Accumulating N/A Class X 0.50% 0.16% Accumulating N/A Class B 0.5	Class M2H	2.50%	0.16%	Accumulating	N/A	
Privileged share classes Class C 0.50% 0.16% Distributing N/A Class CH 0.50% 0.16% Distributing N/A Class CX 0.50% 0.16% Distributing N/A Class CXH 0.50% 0.16% Distributing N/A Class F 0.50% 0.16% Accumulating N/A Class FH 0.50% 0.16% Accumulating N/A Class G 0.50% 0.16% Distributing N/A Class G 0.50% 0.16% Distributing N/A Class G 0.50% 0.16% Distributing N/A Class G 0.50% 0.16% Accumulating N/A Class G 0.50% 0.16% Accumulating N/A Class S 0.50% 0.16% Accumulating N/A Class S 0.50% 0.16% Accumulating N/A Class J 0.50% 0.16% Accumulating N/A C	Class M3	2.50%	0.16%	Distributing	N/A	
Class C 0.50% 0.16% Distributing N/A Class CH 0.50% 0.16% Distributing N/A Class Cx 0.50% 0.16% Distributing N/A Class CxH 0.50% 0.16% Distributing N/A Class F 0.50% 0.16% Accumulating N/A Class FH 0.50% 0.16% Accumulating N/A Class G 0.50% 0.16% Distributing N/A Class GH 0.50% 0.16% Distributing N/A Class GH 0.50% 0.16% Distributing N/A Class S 0.50% 0.16% Accumulating N/A Class SH 0.50% 0.16% Accumulating N/A Class SY 0.50% 0.16% Accumulating N/A Class I 0.50% 0.12% Accumulating N/A Class I 0.55% 0.12% Accumulating N/A Class IB 0.55%	Class M3H	2.50%	0.16%	Distributing	N/A	
Class CH 0.50% 0.16% Distributing N/A Class Cx 0.50% 0.16% Distributing N/A Class CxH 0.50% 0.16% Distributing N/A Class F 0.50% 0.16% Accumulating N/A Class FH 0.50% 0.16% Accumulating N/A Class G 0.50% 0.16% Distributing N/A Class GH 0.50% 0.16% Distributing N/A Class SH 0.50% 0.16% Accumulating N/A Class SH 0.50% 0.16% Accumulating N/A Class SH 0.50% 0.16% Accumulating N/A Class J 0.50% 0.16% Accumulating N/A Class J 0.50% 0.16% Accumulating N/A Class J 0.50% 0.12% Accumulating N/A Class I 0.50% 0.12% Accumulating N/A Class IB 0.55%	Privileged share classes			.,		
Class Cx 0.50% 0.16% Distributing N/A Class CxH 0.50% 0.16% Distributing N/A Class F 0.50% 0.16% Accumulating N/A Class FH 0.50% 0.16% Accumulating N/A Class G 0.50% 0.16% Distributing N/A Class GH 0.50% 0.16% Accumulating N/A Class S 0.50% 0.16% Accumulating N/A Class SH 0.50% 0.16% Accumulating N/A Class SH 0.50% 0.16% Accumulating N/A Class SW 0.50% 0.16% Accumulating N/A Class IB 0.50% 0.12% Accumulating N/A Class IB 0.55% 0.12% Accumulating N/A Class IB 0.55% 0.12% Distributing N/A Class IBH 0.55% 0.12% Distributing N/A Class IBH 0.55% <td></td> <td>0.50%</td> <td>0.16%</td> <td>Distributing</td> <td>N/A</td> <td></td>		0.50%	0.16%	Distributing	N/A	
Class Cx 0.50% 0.16% Distributing N/A Class CxH 0.50% 0.16% Distributing N/A Class F 0.50% 0.16% Accumulating N/A Class FH 0.50% 0.16% Accumulating N/A Class G 0.50% 0.16% Distributing N/A Class GH 0.50% 0.16% Accumulating N/A Class S 0.50% 0.16% Accumulating N/A Class SH 0.50% 0.16% Accumulating N/A Class IB 0.50% 0.12% Accumulating N/A Class IB 0.55% 0.12% Accumulating N/A Class IB 0.55% 0.12% Distributing N/A Class IBH 0.55%	Class CH	0.50%	0.16%	Distributing	N/A	
Class F 0.50% 0.16% Accumulating N/A Class FH 0.50% 0.16% Accumulating N/A Class G 0.50% 0.16% Distributing N/A Class GH 0.50% 0.16% Distributing N/A Class GH 0.50% 0.16% Accumulating N/A Class S 0.50% 0.16% Accumulating N/A Class SH 0.50% 0.16% Accumulating N/A Class X 0.50% 0.16% Accumulating N/A Institutional share classes Class II 0.50% 0.12% Accumulating N/A Class IB 0.55% 0.12% Accumulating N/A Class IB 0.55% 0.12% Distributing N/A Class IBx 0.55% 0.12% Distributing N/A Class IBH 0.55% 0.12% Distributing N/A Class IBH 0.55% 0.12% Distributing N/A	Class Cx	0.50%	0.16%		N/A	
Class FH 0.50% 0.16% Accumulating N/A Class G 0.50% 0.16% Distributing N/A Class GH 0.50% 0.16% Distributing N/A Class S 0.50% 0.16% Accumulating N/A Class SH 0.50% 0.16% Accumulating N/A Class SH 0.50% 0.16% Accumulating N/A Class X 0.50% 0.16% Accumulating N/A Class XH 0.50% 0.16% Accumulating N/A Institutional share classes 0.12% Accumulating N/A Class II 0.55% 0.12% Accumulating N/A Class IB 0.55% 0.12% Distributing N/A Class IBx 0.55% 0.12% Distributing N/A Class IBH 0.55% 0.12% Distributing N/A Class IE 0.55% 0.12% Distributing N/A Class IE 0.55%	Class CxH	0.50%	0.16%	Distributing	N/A	<u> </u>
Class G 0.50% 0.16% Distributing N/A Class GH 0.50% 0.16% Distributing N/A Class S 0.50% 0.16% Accumulating N/A Class SH 0.50% 0.16% Accumulating N/A Class X 0.50% 0.16% Accumulating N/A Class XH 0.50% 0.16% Accumulating N/A Institutional share classes 0.12% Accumulating N/A Class I 0.55% 0.12% Accumulating N/A Class IB 0.55% 0.12% Distributing N/A Class IB 0.55% 0.12% Distributing N/A Class IBH 0.55% 0.12% Distributing N/A Class IBH 0.55% 0.12% Distributing N/A Class IBH 0.55% 0.12% Distributing N/A Class IEH 0.55% 0.12% Distributing N/A Class IF 0.55%	Class F	0.50%	0.16%	Accumulating	N/A	
Class GH 0.50% 0.16% Distributing N/A Class S 0.50% 0.16% Accumulating N/A Class SH 0.50% 0.16% Accumulating N/A Class X 0.50% 0.16% Accumulating N/A Class XH 0.50% 0.16% Accumulating N/A Institutional share classes 0.12% Accumulating N/A Class I 0.55% 0.12% Accumulating N/A Class IB 0.55% 0.12% Distributing N/A Class IBs 0.55% 0.12% Distributing N/A Class IBH 0.55% 0.12% Distributing N/A Class IBH 0.55% 0.12% Distributing N/A Class IBH 0.55% 0.12% Distributing N/A Class IE 0.55% 0.12% Distributing N/A Class IE 0.55% 0.12% Distributing N/A Class Y 0.55%	Class FH	0.50%	0.16%	Accumulating	N/A	<u> </u>
Class S 0.50% 0.16% Accumulating N/A Class SH 0.50% 0.16% Accumulating N/A Class X 0.50% 0.16% Accumulating N/A Class XH 0.50% 0.16% Accumulating N/A Institutional share classes Class I 0.50% 0.12% Accumulating N/A Class IH 0.55% 0.12% Accumulating N/A Class IB 0.55% 0.12% Distributing N/A Class IBx 0.55% 0.12% Distributing N/A Class IBH 0.55% 0.12% Distributing N/A Class IBxH 0.55% 0.12% Distributing N/A Class IE 0.55% 0.12% Distributing N/A Class IF 0.55% 0.12% Distributing N/A Class Y 0.55% 0.12% Accumulating N/A Class YH 0.55% 0.12% Accumulating N/A	Class G	0.50%	0.16%		N/A	
Class SH 0.50% 0.16% Accumulating N/A Class X 0.50% 0.16% Accumulating N/A Class XH 0.50% 0.16% Accumulating N/A Institutional share classes N/A Accumulating N/A Class I 0.55% 0.12% Accumulating N/A Class IB 0.55% 0.12% Distributing N/A Class IBx 0.55% 0.12% Distributing N/A Class IBH 0.55% 0.12% Distributing N/A Class IBxH 0.55% 0.12% Distributing N/A Class IE 0.55% 0.12% Distributing N/A Class IEH 0.55% 0.12% Distributing N/A Class YY 0.55% 0.12% Accumulating N/A Class YH 0.55% 0.12% Accumulating N/A Class ZH 0.00% 0.00% Accumulating N/A Class ZB 0.00%	Class GH	0.50%	0.16%	Distributing	N/A	
Class X 0.50% 0.16% Accumulating N/A Class XH 0.50% 0.16% Accumulating N/A Institutional share classes Class I 0.55% 0.12% Accumulating N/A Class IH 0.55% 0.12% Accumulating N/A Class IB 0.55% 0.12% Distributing N/A Class IBX 0.55% 0.12% Distributing N/A Class IBH 0.55% 0.12% Distributing N/A Class IBXH 0.55% 0.12% Distributing N/A Class IE 0.55% 0.12% Distributing N/A Class IEH 0.55% 0.12% Distributing N/A Class YH 0.55% 0.12% Accumulating N/A Class ZH 0.00% 0.00% Accumulating N/A Class ZB 0.00% 0.00% Distributing N/A	Class S	0.50%		Accumulating	N/A	
Class XH 0.50% 0.16% Accumulating N/A Institutional share classes 0.55% 0.12% Accumulating N/A Class IH 0.55% 0.12% Accumulating N/A Class IB 0.55% 0.12% Distributing N/A Class IBx 0.55% 0.12% Distributing N/A Class IBH 0.55% 0.12% Distributing N/A Class IBxH 0.55% 0.12% Distributing N/A Class IE 0.55% 0.12% Distributing N/A Class IEH 0.55% 0.12% Distributing N/A Class YH 0.55% 0.12% Accumulating N/A Class Z 0.00% 0.00% Accumulating N/A Class ZH 0.00% 0.00% Accumulating N/A Class ZB 0.00% 0.00% Distributing N/A	Class SH		0.16%	Accumulating	N/A	
Institutional share classes	Class X	0.50%	0.16%	Accumulating	N/A	
Class I 0.55% 0.12% Accumulating N/A Class IH 0.55% 0.12% Accumulating N/A Class IB 0.55% 0.12% Distributing N/A Class IBX 0.55% 0.12% Distributing N/A Class IBH 0.55% 0.12% Distributing N/A Class IBXH 0.55% 0.12% Distributing N/A Class IE 0.55% 0.12% Distributing N/A Class IEH 0.55% 0.12% Distributing N/A Class Y 0.55% 0.12% Accumulating N/A Class YH 0.55% 0.12% Accumulating N/A Class Z 0.00% 0.00% Accumulating N/A Class ZH 0.00% 0.00% Accumulating N/A Class ZB 0.00% 0.00% Distributing N/A	Class XH	0.50%	0.16%	Accumulating	N/A	
Class IH 0.55% 0.12% Accumulating N/A Class IB 0.55% 0.12% Distributing N/A Class IBx 0.55% 0.12% Distributing N/A Class IBH 0.55% 0.12% Distributing N/A Class IBxH 0.55% 0.12% Distributing N/A Class IE 0.55% 0.12% Distributing N/A Class IEH 0.55% 0.12% Distributing N/A Class Y 0.55% 0.12% Accumulating N/A Class YH 0.55% 0.12% Accumulating N/A Class Z 0.00% 0.00% Accumulating N/A Class ZH 0.00% 0.00% Accumulating N/A Class ZB 0.00% 0.00% Distributing N/A	Institutional share classes					
Class IB 0.55% 0.12% Distributing N/A Class IBx 0.55% 0.12% Distributing N/A Class IBH 0.55% 0.12% Distributing N/A Class IBxH 0.55% 0.12% Distributing N/A Class IE 0.55% 0.12% Distributing N/A Class IEH 0.55% 0.12% Distributing N/A Class Y 0.55% 0.12% Accumulating N/A Class YH 0.55% 0.12% Accumulating N/A Class Z 0.00% 0.00% Accumulating N/A Class ZH 0.00% 0.00% Accumulating N/A Class ZB 0.00% 0.00% Distributing N/A	Class I	0.55%		Accumulating	N/A	
Class IBx 0.55% 0.12% Distributing N/A Class IBH 0.55% 0.12% Distributing N/A Class IBxH 0.55% 0.12% Distributing N/A Class IE 0.55% 0.12% Distributing N/A Class IEH 0.55% 0.12% Distributing N/A Class Y 0.55% 0.12% Accumulating N/A Class YH 0.55% 0.12% Accumulating N/A Class Z 0.00% 0.00% Accumulating N/A Class ZH 0.00% 0.00% Accumulating N/A Class ZB 0.00% 0.00% Distributing N/A	Class IH			Accumulating	N/A	
Class IBH 0.55% 0.12% Distributing N/A Class IBxH 0.55% 0.12% Distributing N/A Class IE 0.55% 0.12% Distributing N/A Class IEH 0.55% 0.12% Distributing N/A Class Y 0.55% 0.12% Accumulating N/A Class YH 0.55% 0.12% Accumulating N/A Class Z 0.00% 0.00% Accumulating N/A Class ZH 0.00% 0.00% Accumulating N/A Class ZB 0.00% 0.00% Distributing N/A	Class IB		0.12%	Distributing	N/A	
Class IBxH 0.55% 0.12% Distributing N/A Class IE 0.55% 0.12% Distributing N/A Class IEH 0.55% 0.12% Distributing N/A Class Y 0.55% 0.12% Accumulating N/A Class YH 0.55% 0.12% Accumulating N/A Class Z 0.00% 0.00% Accumulating N/A Class ZH 0.00% 0.00% Accumulating N/A Class ZB 0.00% 0.00% Distributing N/A	Class IBx			Distributing	N/A	
Class IE 0.55% 0.12% Distributing N/A Class IEH 0.55% 0.12% Distributing N/A Class Y 0.55% 0.12% Accumulating N/A Class YH 0.55% 0.12% Accumulating N/A Class Z 0.00% 0.00% Accumulating N/A Class ZH 0.00% 0.00% Accumulating N/A Class ZB 0.00% 0.00% Distributing N/A	Class IBH			Distributing		
Class IEH 0.55% 0.12% Distributing N/A Class Y 0.55% 0.12% Accumulating N/A Class YH 0.55% 0.12% Accumulating N/A Class Z 0.00% 0.00% Accumulating N/A Class ZH 0.00% 0.00% Accumulating N/A Class ZB 0.00% 0.00% Distributing N/A				Distributing	N/A	
Class Y 0.55% 0.12% Accumulating N/A Class YH 0.55% 0.12% Accumulating N/A Class Z 0.00% 0.00% Accumulating N/A Class ZH 0.00% 0.00% Accumulating N/A Class ZB 0.00% 0.00% Distributing N/A	Class IE			Distributing	N/A	
Class YH 0.55% 0.12% Accumulating N/A Class Z 0.00% 0.00% Accumulating N/A Class ZH 0.00% 0.00% Accumulating N/A Class ZB 0.00% 0.00% Distributing N/A	Class IEH		0.12%	Distributing	N/A	
Class Z 0.00% 0.00% Accumulating N/A Class ZH 0.00% 0.00% Accumulating N/A Class ZB 0.00% 0.00% Distributing N/A				Accumulating		
Class ZH 0.00% 0.00% Accumulating N/A Class ZB 0.00% 0.00% Distributing N/A	Class YH			<u> </u>		
Class ZB 0.00% 0.00% Distributing N/A				Accumulating		
		0.00%				
Class ZBH 0.00% 0.00% Distributing N/A	Class ZB	0.00%	0.00%	Distributing	N/A	
	Class ZBH	0.00%	0.00%	Distributing	N/A	

January 2023 161 / 1075

z) RobecoSAM QI Global SDG & Climate Beta Equities

Investment policy

Objective

The Sub-fund has as its sustainable investment objectives to advance the United Nations Sustainable Development Goals (UN SDGs) by investing in companies whose business models and operational practices are aligned with targets defined by the 17 UN SDGs, and to contribute to keeping the maximum global temperature rise well-below 2°C by reducing the carbon footprint of the portfolio in line with the MSCI All Country World Climate Paris Aligned Index. In addition to pursuing the sustainable investment objective, the Sub-fund at the same time aims to provide long term capital growth.

Strategy

The Sub-fund will take exposure of at least two-thirds of its total assets to equities of companies all over the world. Beta stands for the investment management approach of the Sub-fund that follows the performance of MSCI All Country World Index, allowing for the expression of both positive and negative views on companies by overweighting and underweighting stocks in the MSCI All Country World Index with the sole purpose of pursuing the sustainable investment objectives of the Sub-fund.

The Sub-fund has sustainable investment as its objective, within the meaning of Article 9 of the Regulation (EU) 2019/2088 of 27 November 2019 on sustainability-related disclosures in the financial sector. The Subfund takes explicitly into account the contribution of a company to the UN SDGs. The portfolio is built on the basis of the eligible investment universe and an internally developed SDG framework for mapping and measuring SDG contributions, about which more information can be obtained via the website www.robeco.com/si. The Sub-fund strives for economic results, while at the same time pursuing sustainable investment objectives which are further explained in Appendix VIII.

The Sub-fund is actively managed. The Sub-fund has a well-diversified portfolio with a relative large number of relative small over- and under weights. The majority of stocks selected through this approach will be components of the MSCI All Country World Index, but stocks outside the Benchmark may be selected too. The Sub-fund can deviate from the weightings of the Benchmark to a limited extent. The Sub-fund aims to perform in line with the Benchmark over the long run, whilst still controlling relative risk through the applications of limits (on currencies, countries and sectors) to the extent of deviation from the Benchmark. This will consequently limit the deviation of the performance relative to the Benchmark.

The Benchmark is a broad market weighted index that is not consistent with the sustainable investment objectives pursued by the Sub-fund.

The Sub-fund will use the MSCI All Country World Climate Paris Aligned Index to monitor the carbon profile of the Sub-fund in line with the Paris Agreement requirements on greenhouse gas emission reduction. The MSCI All Country World Climate Paris Aligned Index is consistent with the low carbon sustainable investment objective of the Sub-fund. It differs from a broad market index in that the latter does not take into account in its methodology any criteria for alignment with the Paris Agreement on greenhouse gas emission reduction and related exclusions. The methodology used for the calculation of the index can be found on the website of the index administrator (MSCI).

Financial instruments and Investment Restrictions With due consideration given to the investment restrictions and to the extent permitted by the applicable legislation, the Sub-fund may invest in equities, convertible bonds, securities issued and/or guaranteed by government, public or local authority with a minimum rating of investment grade, non-government bonds, money market instruments, units of UCITS and/or other UCIs and derivatives to achieve the investment goals of the Sub-fund.

The Sub-fund may also invest in money market instruments, bank deposits (other than deposits at sight) and other eligible liquid assets for treasury purposes and in case of unfavourable market conditions.

The Sub-fund may hold up to 20% of its net assets in ancillary liquid assets (bank deposits at sight, such as cash held in current accounts). Under exceptionally unfavourable market conditions and if justified in the interest of the Shareholders, the Sub-fund may temporarily exceed the aforementioned limit for investment in ancillary liquid assets and other liquid instruments.

For the purpose of gaining exposure to shares of companies of the People's Republic of China ("PRC") listed in China, the Sub-fund may invest up to 30% of its net assets in China A-shares (via RQFII and/or QFII and/or Stock Connect programmes) and China B-shares issued by companies in the PRC and listed on PRC stock exchanges. At least one month's prior notice will be given to Investors if the Sub-fund intends to

January 2023 162 / 1075

invest more than 30% of its net assets in China A-shares and China B-shares and the Prospectus will be updated accordingly.

Exchange traded and over-the-counter derivatives are permitted, including but not limited to futures, swaps and currency forwards. Whilst the Sub-fund may use derivatives for hedging and liquidity management (including the usage to manage currency and market exposures in a cost-effective manner), it does not intend to utilize derivatives extensively for such purposes. The Sub-fund will use derivatives non-extensively in accordance with its investment policies and for efficiently managing the investments of the Sub-fund.

The Sub-fund will not invest directly in:

- options, and
- swaptions.

Currency

The Sub-fund is exposed to the exchange rate movements of the currencies in which the assets of the Sub-fund are denominated.

Profile of the typical Investor

The Sub-fund is suitable for Investors who want their investment to fully contribute to a sustainable investment objective. It is also suitable for informed and/or experienced Investors wishing to attain defined investment objectives. The Sub-fund does not provide a capital guarantee. The Investor must be able to accept volatility. This Sub-fund is suitable for Investors who can afford to set aside the capital for at least 5-7 years. It can accommodate the investment objective of capital growth, income and/or portfolio diversification.

Please note that such information is provided for reference only and Investors should consider their own circumstances, including without limitation, their own risk tolerance level, financial circumstance, investment objective etc., before making any investment decisions. If in doubt, Investors should seek professional advice.

Risk profile of the Sub-fund

In emerging and less developed markets the legal, judicial and regulatory infrastructure are still developing and there may be legal uncertainty both for local market participants and their overseas counterparts. Some markets may carry higher risks for Investors who should therefore ensure that, before investing, they understand the risks involved and are satisfied that despite the substantial risk of loss of investment, their investment is suitable as part of their portfolio.

This Sub-fund might invest in China A-shares. Investments in China A-shares carry increased risks, most notably liquidity and credit risks. For further information on these risks, Investors should refer to the heading "Chinese markets risks" under "Section 4 Risk Considerations" above.

The investments in equity of companies may involve risks (for example linked to transferable securities and stock markets), such as exchange rates and volatility risks. The Sub-fund's investments are subject to market fluctuations. No assurance can, therefore, be given that the Sub-fund's investment objective will be achieved. It cannot be guaranteed either that the value of a Share in the Sub-fund will not fall below its value at the time of acquisition.

The sustainability risk profile can be split into different sustainability risk sources and expressed using five categories, ranging from (1) very low risk till (5) very high risk. The risk classification relates to both the probability and potential negative impact of sustainability risk on the portfolio return. The classification relates to the portfolio only: there is no comparison to any benchmark.

Robeco distinguishes between sustainability risk of companies and governments. For companies, there is a total risk classification, a classification of environmental risks, a classification of social risks, and a classification of governance risk. The classifications are based on a variety of Environmental, Social, and Governance (ESG) issues provided by a third party that is specialized in the assessment of sustainability risks. The classification provides an indication of the probability and potential impact of an ESG event in the period of one year.

Company Risk	Very Low	Low	Medium	High	Very High
Sustainability Risk (Overall)		Х			
Environmental Risk	Χ				
Social Risk			Χ		

January 2023 163 / 1075

Governance Risk X

Robeco makes use of a climate risk metric provided by a third party specialized in climate risk. Based on a 1.5-degrees decarbonization pathway, the potential impact of climate transition risk is estimated. This is a reflection of the potential decarbonization costs for the next 80 years, of which the heavy point is estimated to be approximately in 15 years. This impact on return is compared to the market risk profile of the fund and turned into risk classification.

Company Risk	Very Low	Low	Medium	High	Very High
Climate Transition Risk		Χ			

Climate change leads to extreme weather events that may have a negative economic impact on investments. Based on a climate risk model provided by a third party specialized in climate risk, the physical risks that the portfolio is most vulnerable to are assessed. This Sub-fund's primary physical risks are (1) Extreme Heat, (2) Coastal Flooding, and (3) Tropical Cyclone.

Climate risk models are complex and surrounded by a high degree of uncertainty as result of assumptions and availability of data. As result, a change in the methodology may lead to a change in the risk classification. The climate risk model assesses the potential costs for decarbonizing for companies. Active policies and ambitions of companies are not taken into account contrary to the 'ESG' scores that focus on policies and ambitions.

Risk considerations for the Subfund Investors should note that, in addition to the above mentioned risks, the Sub-fund may use derivatives as part of its investment strategy and such investments are inherently volatile and the Sub-fund could potentially be exposed to additional risks and costs should the market move against it. Such market conditions could mean that Investors could, in certain circumstances, face minimal or no returns, or may even suffer a loss on such investments.

The investment risk will be measured using quantitative techniques. The investment risk of using derivatives is also incorporated in these quantitative techniques. For more information regarding e.g. the exposure calculation method, the maximum leverage or the expected levels of leverage as a result of the use of derivatives as well as a brief explanation as to the basis for such calculation, please consult APPENDIX III — RISK MANAGEMENT PROCESS.

Base currency EUR

Type of Currency Hedged Share Classes (H) Portfolio Hedge

Issue date 14 December 2021

Share Classes	Management fee	Service fee	Туре	Performance Fee portion
Regular share classe	S			
Class A	1.50%	0.16%	Accumulating	N/A
Class AH	1.50%	0.16%	Accumulating	N/A
Class A1	1.50%	0.16%	Distributing	N/A
Class A1H	1.50%	0.16%	Distributing	N/A
Class B	0.50%	0.16%	Distributing	N/A
Class BH	0.50%	0.16%	Distributing	N/A
Class D	0.50%	0.16%	Accumulating	N/A
Class DH	0.50%	0.16%	Accumulating	N/A
Class D2	1.50%	0.16%	Accumulating	N/A
Class D2H	1.50%	0.16%	Accumulating	N/A
Class D3	1.50%	0.16%	Distributing	N/A
Class D3H	1.50%	0.16%	Distributing	N/A
Class E	0.50%	0.16%	Distributing	N/A

January 2023 164 / 1075

Class EH Class M Class MH Class M2 Class M2H Class M3 Class M3 Class M3H Privileged share classes	0.50% 1.00% 1.00% 2.50% 2.50% 2.50% 2.50% 0.25%	0.16% 0.16% 0.16% 0.16% 0.16% 0.16% 0.16%	Distributing Accumulating Accumulating Accumulating Accumulating Accumulating Distributing Distributing	N/A N/A N/A N/A N/A N/A N/A	
Class MH Class M2 Class M2H Class M3 Class M3H	1.00% 2.50% 2.50% 2.50% 2.50%	0.16% 0.16% 0.16% 0.16% 0.16%	Accumulating Accumulating Accumulating Distributing	N/A N/A N/A N/A	
Class M2 Class M2H Class M3 Class M3H	2.50% 2.50% 2.50% 2.50%	0.16% 0.16% 0.16% 0.16%	Accumulating Accumulating Distributing	N/A N/A N/A	
Class M2H Class M3 Class M3H	2.50% 2.50% 2.50% 0.25%	0.16% 0.16% 0.16%	Accumulating Distributing	N/A N/A	
Class M3 Class M3H	2.50% 2.50% 0.25%	0.16% 0.16%	Distributing	N/A	
Class M3H	2.50% 0.25%	0.16%	.,		
	0.25%		2.0t2dtg	11771	
T TTTTTO GO G GTTGT G GTGGGGGG		0.16%			
Class C		U.1070	Distributing	N/A	
Class CH	U.Z370	0.16%	Distributing	N/A	
Class Cx	0.25%	0.16%	Distributing	N/A	
Class CxH	0.25%	0.16%	Distributing	N/A	
Class F	0.25%	0.16%	Accumulating	N/A	
Class FH	0.25%	0.16%	Accumulating	N/A	
Class G	0.25%	0.16%	Distributing	N/A	
Class GH	0.25%	0.16%	Distributing	N/A	
Class S	0.25%	0.16%	Accumulating	N/A	
Class SH	0.25%	0.16%	Accumulating	N/A	
Class X	0.25%	0.16%	Accumulating	N/A	
Class XH	0.25%	0.16%	Accumulating	N/A	
Institutional share classe	S		.,		
Class I	0.25%	0.12%	Accumulating	N/A	
Class IH	0.25%	0.12%	Accumulating	N/A	
Class IB	0.25%	0.12%	Distributing	N/A	
Class IBx	0.25%	0.12%	Distributing	N/A	
Class IBH	0.25%	0.12%	Distributing	N/A	
Class IBxH	0.25%	0.12%	Distributing	N/A	
Class IE	0.25%	0.12%	Distributing	N/A	
Class IEH	0.25%	0.12%	Distributing	N/A	
Class IM	0.50%	0.12%	Accumulating	N/A	
Class IMH	0.50%	0.12%	Accumulating	N/A	
Class Y	0.25%	0.12%	Accumulating	N/A	
Class YH	0.25%	0.12%	Accumulating	N/A	
Class Z	0.00%	0.00%	Accumulating	N/A	
Class ZH	0.00%	0.00%	Accumulating	N/A	
Class ZB	0.00%	0.00%	Distributing	N/A	
Class ZBH	0.00%	0.00%	Distributing	N/A	

January 2023 165 / 1075

aa) RobecoSAM QI Emerging SDG & Climate Beta Equities

Investment policy

Objective

The Sub-fund has as its sustainable investment objectives to advance the United Nations Sustainable Development Goals (UN SDGs) by investing in companies whose business models and operational practices are aligned with targets defined by the 17 UN SDGs, and to contribute to keeping the maximum global temperature rise well-below 2°C by reducing the carbon footprint of the portfolio in line with the MSCI Emerging Markets Climate Paris Aligned Index. In addition to pursuing the sustainable investment objective, the Sub-fund at the same time aims to provide long term capital growth.

Strategy

The Sub-fund will take exposure of at least two-thirds of its total assets to equities of companies incorporated or exercising a preponderant part of their economic activities in Emerging Countries. Beta stands for the investment management approach of the Sub-fund that follows the performance of MSCI Emerging Markets Index, allowing for the expression of both positive and negative views on companies by overweighting and underweighting stocks in the MSCI Emerging Markets Index with the sole purpose of pursuing the sustainable investment objectives of the Sub-fund.

The Sub-fund has sustainable investment as its objective, within the meaning of Article 9 of the Regulation (EU) 2019/2088 of 27 November 2019 on sustainability-related disclosures in the financial sector. The Subfund takes explicitly into account the contribution of a company to the UN SDGs. The portfolio is built on the basis of the eligible investment universe and an internally developed SDG framework for mapping and measuring SDG contributions, about which more information can be obtained via the website www.robeco.com/si. The Sub-fund strives for economic results, while at the same time pursuing sustainable investment objectives which are further explained in Appendix VIII.

The Sub-fund is actively managed. The Sub-fund has a well-diversified portfolio with a relative large number of relative small over- and under weights. The majority of stocks selected through this approach will be components of the MSCI Emerging Markets Index, but stocks outside the Benchmark may be selected too. The Sub-fund can deviate from the weightings of the Benchmark to a limited extent. The Sub-fund aims to perform in line with the Benchmark over the long run, whilst still controlling relative risk through the applications of limits (on currencies, countries and sectors) to the extent of deviation from the Benchmark. This will consequently limit the deviation of the performance relative to the Benchmark.

The Benchmark is a broad market weighted index that is not consistent with the sustainable investment objectives pursued by the Sub-fund.

The Sub-fund will use the MSCI Emerging Markets Climate Paris Aligned Index to monitor the carbon profile of the Sub-fund in line with the Paris Agreement requirements on greenhouse gas emission reduction. The MSCI Emerging Markets Climate Paris Aligned Index is consistent with the low carbon sustainable investment objective of the Sub-fund. It differs from a broad market index in that the latter does not take into account in its methodology any criteria for alignment with the Paris Agreement on greenhouse gas emission reduction and related exclusions. The methodology used for the calculation of the index can be found on the website of the index administrator (MSCI).

Financial Instruments and Investment Restrictions With due consideration given to the investment restrictions and to the extent permitted by the applicable legislation, the Sub-fund may invest in equities, convertible bonds, securities issued and/or guaranteed by government, public or local authority with a minimum rating of investment grade, non-government bonds, units of UCITS and/or other UCIs and derivatives to achieve the investment goals of the Sub-fund.

The Sub-fund may also invest in money market instruments, bank deposits (other than deposits at sight) and other eligible liquid assets for treasury purposes and in case of unfavourable market conditions.

The Sub-fund may hold up to 20% of its net assets in ancillary liquid assets (bank deposits at sight, such as cash held in current accounts). Under exceptionally unfavourable market conditions and if justified in the interest of the Shareholders, the Sub-fund may temporarily exceed the aforementioned limit for investment in ancillary liquid assets and other liquid instruments.

For the purpose of gaining exposure to shares of companies of the People's Republic of China ("PRC") listed in China, the Sub-fund may invest up to 30% of its net assets in China A-shares (via RQFII and/or QFII and/or Stock Connect programmes) and China B-shares issued by companies in the PRC and listed on PRC stock exchanges. At least one month's prior notice will be given to Investors if the Sub-fund intends to

January 2023 166 / 1075

invest more than 30% of its net assets in China A-shares and China B-shares and the Prospectus will be updated accordingly.

Exchange traded and over-the-counter derivatives are permitted, including but not limited to futures, swaps and currency forwards. Whilst the Sub-fund may use derivatives for hedging and liquidity management (including the usage to manage currency and market exposures in a cost-effective manner), it does not intend to utilize derivatives extensively for such purposes. The Sub-fund will use derivatives non-extensively in accordance with its investment policies and for efficiently managing the investments of the Sub-fund.

The Sub-fund will not invest directly in:

- options, and
- swaptions.

Currency

The Sub-fund is exposed to the exchange rate movements of the currencies in which the assets of the Sub-fund are denominated.

Profile of the typical Investor

The Sub-fund is suitable for Investors who want their investment to fully contribute to a sustainable investment objective. It is also suitable for informed and/or experienced Investors wishing to attain defined investment objectives. The Sub-fund does not provide a capital guarantee. The Investor must be able to accept volatility. This Sub-fund is suitable for Investors who can afford to set aside the capital for at least 5-7 years. It can accommodate the investment objective of capital growth, income and/or portfolio diversification.

Please note that such information is provided for reference only and Investors should consider their own circumstances, including without limitation, their own risk tolerance level, financial circumstance, investment objective etc., before making any investment decisions. If in doubt, Investors should seek professional advice.

Risk profile of the Sub-fund

In emerging and less developed markets the legal, judicial and regulatory infrastructure are still developing and there may be legal uncertainty both for local market participants and their overseas counterparts. Some markets may carry higher risks for Investors who should therefore ensure that, before investing, they understand the risks involved and are satisfied that despite the substantial risk of loss of investment, their investment is suitable as part of their portfolio.

This Sub-fund might invest in China A-shares. Investments in China A-shares carry increased risks, most notably liquidity and credit risks. For further information on these risks, Investors should refer to the heading "Chinese markets risks" under "Section 4 Risk Considerations" above.

The investments in equity of companies may involve risks (for example linked to transferable securities and stock markets), such as exchange rates and volatility risks. The Sub-fund's investments are subject to market fluctuations. No assurance can, therefore, be given that the Sub-fund's investment objective will be achieved. It cannot be guaranteed either that the value of a Share in the Sub-fund will not fall below its value at the time of acquisition.

The sustainability risk profile can be split into different sustainability risk sources and expressed using five categories, ranging from (1) very low risk till (5) very high risk. The risk classification relates to both the probability and potential negative impact of sustainability risk on the portfolio return. The classification relates to the portfolio only: there is no comparison to any benchmark.

Robeco distinguishes between sustainability risk of companies and governments. For companies, there is a total risk classification, a classification of environmental risks, a classification of social risks, and a classification of governance risk. The classifications are based on a variety of Environmental, Social, and Governance (ESG) issues provided by a third party that is specialized in the assessment of sustainability risks. The classification provides an indication of the probability and potential impact of an ESG event in the period of one year.

Company Risk	←Lowest		Highest →
Sustainability Risk (Overall)		Χ	
Environmental Risk	Χ		

January 2023 167 / 1075

Social Risk	Χ
Governance Risk	Х

Robeco makes use of a climate risk metric provided by a third party specialized in climate risk. Based on a 1.5-degrees decarbonization pathway, the potential impact of climate transition risk is estimated. This is a reflection of the potential decarbonization costs for the next 80 years, of which the heavy point is estimated to be approximately in 15 years. This impact on return is compared to the market risk profile of the fund and turned into risk classification.

Company Risk	← Lowest	Highest →
Climate Transition Risk	X	

Climate change leads to extreme weather events that may have a negative economic impact on investments. Based on a climate risk model provided by a third party specialized in climate risk, the physical risks that the portfolio is most vulnerable to are assessed. This Sub-fund's primary physical risks are (1) Extreme Heat, (2) Coastal Flooding, and (3) Tropical Cyclone.

Climate risk models are complex and surrounded by a high degree of uncertainty as result of assumptions and availability of data. As result, a change in the methodology may lead to a change in the risk classification. The climate risk model assesses the potential costs for decarbonizing for companies. Active policies and ambitions of companies are not taken into account contrary to the 'ESG' scores that focus on policies and ambitions.

Risk considerations for the Subfund Investors should note that, in addition to the above mentioned risks, the Sub-fund may use derivatives as part of its investment strategy and such investments are inherently volatile and the Sub-fund could potentially be exposed to additional risks and costs should the market move against it. Such market conditions could mean that Investors could, in certain circumstances, face minimal or no returns, or may even suffer a loss on such investments.

The investment risk will be measured using quantitative techniques. The investment risk of using derivatives is also incorporated in these quantitative techniques. For more information regarding e.g. the exposure calculation method, the maximum leverage or the expected levels of leverage as a result of the use of derivatives as well as a brief explanation as to the basis for such calculation, please consult APPENDIX III — RISK MANAGEMENT PROCESS.

Base currency	USD

Type of Currency Hedged Share Classes (H) Portfolio Hedge

Issue date To be determined by the Company

Share Classes	Management fee	Service fee	Туре	Performance Fee portion
Regular share classes				
Class A	2.50%	0.20%	Accumulating	N/A
Class AH	2.50%	0.20%	Accumulating	N/A
Class A1	2.50%	0.20%	Distributing	N/A
Class A1H	2.50%	0.20%	Distributing	N/A
Class B	0.70%	0.20%	Distributing	N/A
Class BH	0.70%	0.20%	Distributing	N/A
Class D	0.70%	0.20%	Accumulating	N/A
Class DH	0.70%	0.20%	Accumulating	N/A
Class D2	1.50%	0.20%	Accumulating	N/A
Class D2H	1.50%	0.20%	Accumulating	N/A
Class D3	1.50%	0.20%	Distributing	N/A
Class D3H	1.50%	0.20%	Distributing	N/A

January 2023 168 / 1075

Class E	0.70%	0.20%	Distributina	N/A	
Class EH	0.70%	0.20%	Distributing	N/A	
Class M	2.00%	0.20%	Accumulating	N/A	
Class MH	2.00%	0.20%	Accumulating	N/A	
Class M2	2.50%	0.20%	Accumulating	N/A	
Class M2H	2.50%	0.20%	Accumulating	N/A	
Class M3	2.50%	0.20%	Distributing	N/A	
Class M3H	2.50%	0.20%	Distributing	N/A	
Privileged share classes				·	
Class C	0.35%	0.20%	Distributina	N/A	
Class CH	0.35%	0.20%	Distributing	N/A	
Class Cx	0.35%	0.20%	Distributing	N/A	
Class CxH	0.35%	0.20%	Distributing	N/A	
Class F	0.35%	0.20%	Accumulating	N/A	
Class FH	0.35%	0.20%	Accumulating	N/A	
Class G	0.35%	0.20%	Distributing	N/A	
Class GH	0.35%	0.20%	Distributing	N/A	
Class S	0.35%	0.20%	Accumulating	N/A	
Class SH	0.35%	0.20%	Accumulating	N/A	
Class X	0.35%	0.20%	Accumulating	N/A	
Class XH	0.35%	0.20%	Accumulating	N/A	
Institutional share classes			.,		
Class I	0.35%	0.16%	Accumulating	N/A	
Class IH	0.35%	0.16%	Accumulating	N/A	
Class IB	0.35%	0.16%	Distributing	N/A	
Class IBx	0.35%	0.16%	Distributing	N/A	
Class IBH	0.35%	0.16%	Distributing	N/A	
Class IBxH	0.35%	0.16%	Distributing	N/A	
Class IE	0.35%	0.16%	Distributing	N/A	
Class IEH	0.35%	0.16%	Distributing	N/A	
Class Y	0.35%	0.16%	Accumulating	N/A	
Class YH	0.35%	0.16%	Accumulating	N/A	
Class Z	0.00%	0.00%	Accumulating	N/A	
Class ZH	0.00%	0.00%	Accumulating	N/A	
Class ZB	0.00%	0.00%	Distributing	N/A	
Class ZBH	0.00%	0.00%	Distributing	N/A	
			**		

See Section 3.1 for a more detailed description of all Fees and Expenses.

January 2023 169 / 1075

bb) Robeco Quantum Equities

Investment policy

Objective

The aim of the Sub-fund is to provide long term capital growth while at the same time aiming for a better sustainability profile compared to the Benchmark by promoting certain ESG (i.e. Environmental, Social and corporate Governance) characteristics and integrating sustainability risks in the investment process.

Strategy

The Sub-fund will take exposure of at least two-thirds of its total assets to equities of companies that mainly operate in mature economies (developed markets) all over the world. The Sub-fund invests systematically in companies exposed to short-term mispricing in a diversified way. In selecting stocks, a systematic and disciplined approach is used in which the attractiveness of stocks is assessed on both technical and sentiment variables, which are then interpreted by quantitative models. 'Quantum' stands for the investment management approach of the Sub-fund that incorporates novel datasets, machine learning techniques and smart algorithms but under which trades are ultimately implemented by the Investment Manager.

The Sub-fund promotes environmental and/or social characteristics within the meaning of Article 8 of the Regulation (EU) 2019/2088 of 27 November 2019 on sustainability-related disclosures in the financial sector. The Sub-fund strives for economic results, while at the same time taking into account environmental, social and governance characteristics which are further explained in Appendix VIII.

The Sub-fund is actively managed. The majority of stocks selected will be components of the Benchmark, but stocks outside the Benchmark may be selected too. The Sub-fund can deviate from the weightings of the Benchmark. The Sub-fund aims to outperform the Benchmark over the long run, whilst still controlling relative risk through the applications of limits (on countries, sectors and issuers) to the extent of deviation from the Benchmark. This will consequently limit the deviation of the performance relative to the Benchmark.

The Benchmark is a broad market weighted index that is not consistent with the environmental, social and governance characteristics promoted by the Sub-fund.

Financial instruments and Investment Restrictions

With due consideration given to the investment restrictions and to the extent permitted by the applicable legislation, the Sub-fund may invest in equities, convertible bonds, bonds, units of UCITS and/or other UCIs and derivatives to achieve the investment goals of the Sub-fund.

The Sub-fund may also invest in money market instruments, bank deposits (other than deposits at sight) and other eligible liquid assets for treasury purposes and in case of unfavourable market conditions.

The Sub-fund may hold up to 20% of its net assets in ancillary liquid assets (bank deposits at sight, such as cash held in current accounts). Under exceptionally unfavourable market conditions and if justified in the interest of the Shareholders, the Sub-fund may temporarily exceed the aforementioned limit for investment in ancillary liquid assets and other liquid instruments.

Exchange traded and over-the-counter derivatives are permitted, including but not limited to futures, swaps and currency forwards. Whilst the Sub-fund may use derivatives extensively for investment purposes as well as for hedging and efficient portfolio management, it does not intend to utilize derivatives extensively for such purposes. The Sub-fund does not however use a specific derivatives strategy but will use derivatives non-extensively for investment purposes in accordance with its investment policies and for efficiently managing the investments of the Sub-fund.

The Sub-fund will not invest directly in:

- options, and
- swaptions.

Currency

The Sub-fund is exposed to the exchange rate movements of the currencies in which the assets of the Sub-fund are denominated.

January 2023 170 / 1075

Profile of the typical Investor

The Sub-fund is suitable for Investors who seek ESG considerations to be integrated as binding element in the investment process, while still seeking optimum returns. This Sub-fund is suitable for Investors who see funds as a convenient way of participating in capital market developments. It is also suitable for informed and/or experienced Investors wishing to attain defined investment objectives. The Sub-fund does not provide a capital guarantee. The Investor must be able to accept volatility. This Sub-fund is suitable for Investors who can afford to set aside the capital for at least 5-7 years. It can accommodate the investment objective of capital growth, income and/or portfolio diversification.

Please note that such information is provided for reference only and Investors should consider their own circumstances, including without limitation, their own risk tolerance level, financial circumstance, investment objective etc., before making any investment decisions. If in doubt, Investors should seek professional advice.

Risk profile of the Sub-fund

The investments in equity of companies may involve risks (for example linked to transferable securities and stock markets), such as exchange rates and volatility risks. The Sub-fund's investments are subject to market fluctuations. No assurance can, therefore, be given that the Sub-fund's investment objective will be achieved. It cannot be guaranteed either that the value of a Share in the Sub-fund will not fall below its value at the time of acquisition.

The sustainability risk profile can be split into different sustainability risk sources and expressed using five categories, ranging from (1) very low risk till (5) very high risk. The risk classification relates to both the probability and potential negative impact of sustainability risk on the portfolio return. The classification relates to the portfolio only: there is no comparison to any benchmark.

Robeco distinguishes between sustainability risk of companies and governments. For companies, there is a total risk classification, a classification of environmental risks, a classification of social risks, and a classification of governance risk. The classifications are based on a variety of Environmental, Social, and Governance (ESG) issues provided by a third party that is specialized in the assessment of sustainability risks. The classification provides an indication of the probability and potential impact of an ESG event in the period of one year.

Company Risk	← Lowest			Highest →
Sustainability Risk (Overall)			Χ	
Environmental Risk		Χ		
Social Risk			Χ	
Governance Risk		Χ		

Robeco makes use of a climate risk metric provided by a third party specialized in climate risk. Based on a 1.5-degrees decarbonization pathway, the potential impact of climate transition risk is estimated. This is a reflection of the potential decarbonization costs for the next 80 years, of which the heavy point is estimated to be approximately in 15 years. This impact on return is compared to the market risk profile of the fund and turned into risk classification.

Company Risk	←Lowest	Highest ->
Climate Transition Risk	X	

Climate change leads to extreme weather events that may have a negative economic impact on investments. Based on a climate risk model provided by a third party specialized in climate risk, the physical risks that the portfolio is most vulnerable to are assessed. This Sub-fund's primary physical risks are (1) Extreme Heat, (2) Coastal Flooding, and (3) Fluvial Flooding.

Climate risk models are complex and surrounded by a high degree of uncertainty as result of assumptions and availability of data. As result, a change in the methodology may lead to a change in the risk classification. The climate risk model assesses the potential costs for decarbonizing for companies. Active policies and ambitions of companies are not taken into account contrary to the 'ESG' scores that focus on policies and ambitions.

January 2023 171 / 1075

Risk considerations for the Subfund Investors should note that, in addition to the above mentioned risks, the Sub-fund may use derivatives as part of its investment strategy and such investments are inherently volatile and the Sub-fund could potentially be exposed to additional risks and costs should the market move against it. Such market conditions could mean that Investors could, in certain circumstances, face minimal or no returns, or may even suffer a loss on such investments.

The investment risk will be measured using quantitative techniques. The investment risk of using derivatives is also incorporated in these quantitative techniques. For more information regarding e.g. the exposure calculation method, the maximum leverage or the expected levels of leverage as a result of the use of derivatives as well as a brief explanation as to the basis for such calculation, please consult APPENDIX III — RISK MANAGEMENT PROCESS.

Base currency

EUR

Type of Currency Hedged Share Classes (H) Portfolio Hedge

Issue date

To be determined by the Company

Share Classes	Management fee	Service fee	Туре	Performance Fee portion
Regular share classes				
Class A	1.50%	0.16%	Accumulating	N/A
Class AH	1.50%	0.16%	Accumulating	N/A
Class A1	1.50%	0.16%	Distributing	N/A
Class A1H	1.50%	0.16%	Distributing	N/A
Class B	1.00%	0.16%	Distributing	N/A
Class BH	1.00%	0.16%	Distributing	N/A
Class Bx	1.00%	0.16%	Distributing	N/A
Class BxH	1.00%	0.16%	Distributing	N/A
Class D	1.00%	0.16%	Accumulating	N/A
Class DH	1.00%	0.16%	Accumulating	N/A
Class D2	1.50%	0.16%	Accumulating	N/A
Class D2H	1.50%	0.16%	Accumulating	N/A
Class D3	1.50%	0.16%	Distributing	N/A
Class D3H	1.50%	0.16%	Distributing	N/A
Class E	1.00%	0.16%	Distributing	N/A
Class EH	1.00%	0.16%	Distributing	N/A
Class M	2.25%	0.16%	Accumulating	N/A
Class MH	2.25%	0.16%	Accumulating	N/A
Class M2	2.50%	0.16%	Accumulating	N/A
Class M2H	2.50%	0.16%	Accumulating	N/A
Class M3	2.50%	0.16%	Distributing	N/A
Class M3H	2.50%	0.16%	Distributing	N/A
Privileged share class	es		y	
Class C	0.50%	0.16%	Distributing	N/A
Class CH	0.50%	0.16%	Distributing	N/A
Class Cx	0.50%	0.16%	Distributing	N/A
Class CxH	0.50%	0.16%	Distributing	N/A
Class F	0.50%	0.16%	Accumulating	N/A
Class FH	0.50%	0.16%	Accumulating	N/A
Class G	0.50%	0.16%	Distributing	N/A
Class GH	0.50%	0.16%	Distributing	N/A
Class S	0.50%	0.16%	Accumulating	N/A
Class SH	0.50%	0.16%	Accumulating	N/A
Class X	0.50%	0.16%	Accumulating	N/A
Class XH	0.50%	0.16%	Accumulating	N/A
Institutional share cla				•
Class I	0.55%	0.12%	Accumulating	N/A
Class IH	0.55%	0.12%	Accumulating	N/A

January 2023 172 / 1075

0.55%	0.12%	Distributing	N/A
0.55%	0.12%	Distributing	N/A
0.55%	0.12%	Distributing	N/A
0.55%	0.12%	Distributing	N/A
0.55%	0.12%	Distributing	N/A
0.55%	0.12%	Distributing	N/A
0.55%	0.12%	Accumulating	N/A
0.55%	0.12%	Distributing	N/A
0.55%	0.12%	Accumulating	N/A
0.00%	0.00%	Accumulating	N/A
0.00%	0.00%	Accumulating	N/A
0.00%	0.00%	Accumulating	N/A
0.00%	0.00%	Accumulating	N/A
0.00%	0.00%	Distributing	N/A
0.00%	0.00%	Distributing	N/A
	0.55% 0.55% 0.55% 0.55% 0.55% 0.55% 0.55% 0.55% 0.05% 0.00% 0.00% 0.00% 0.00%	0.55% 0.12% 0.55% 0.12% 0.55% 0.12% 0.55% 0.12% 0.55% 0.12% 0.55% 0.12% 0.55% 0.12% 0.55% 0.12% 0.55% 0.12% 0.00% 0.00% 0.00% 0.00% 0.00% 0.00% 0.00% 0.00% 0.00% 0.00% 0.00% 0.00% 0.00% 0.00% 0.00% 0.00%	0.55% 0.12% Distributing 0.55% 0.12% Accumulating 0.55% 0.12% Distributing 0.55% 0.12% Accumulating 0.00% 0.00% Distributing

January 2023 173 / 1075

2. Regional & Country Equity Sub-funds

a) Robeco Asia-Pacific Equities

Investment policy

Objective

The aim of the Sub-fund is to provide long term capital growth while at the same time promoting certain ESG (i.e. Environmental, Social and corporate Governance) characteristics and integrating sustainability risks in the investment process.

Strategy

The Sub-fund will take exposure of at least two thirds of its total assets to equities of companies incorporated in Asia, Australia or New Zealand, or exercising a preponderant part of their economic activities in that region.

The Sub-fund promotes environmental and/or social characteristics within the meaning of Article 8 of the Regulation (EU) 2019/2088 of 27 November 2019 on sustainability-related disclosures in the financial sector. The Sub-fund strives for economic results, while at the same time taking into account environmental, social and governance characteristics which are further explained in Appendix VIII.

The Sub-fund is actively managed. The majority of stocks selected will be components of the Benchmark, but stocks outside the Benchmark may be selected too. The Sub-fund can deviate substantially from the weightings of the Benchmark. The Sub-fund aims to outperform the Benchmark over the long run, whilst still controlling relative risk through the applications of limits (on countries and sectors) to the extent of deviation from the Benchmark. This will consequently limit the deviation of the performance relative to the Benchmark.

The Benchmark is a broad market weighted index that is not consistent with the environmental, social and governance characteristics promoted by the Sub-fund.

Financial Instruments and Investment Restrictions With due consideration given to the investment restrictions and to the extent permitted by the applicable legislation, the Sub-fund may invest in equities, convertible bonds, bonds, units of UCITS and/or other UCIs and derivatives to achieve the investment goals of the Sub-fund.

The Sub-fund may also invest in money market instruments, bank deposits (other than deposits at sight) and other eligible liquid assets for treasury purposes and in case of unfavourable market conditions.

The Sub-fund may hold up to 20% of its net assets in ancillary liquid assets (bank deposits at sight, such as cash held in current accounts). Under exceptionally unfavourable market conditions and if justified in the interest of the Shareholders, the Sub-fund may temporarily exceed the aforementioned limit for investment in ancillary liquid assets and other liquid instruments.

For the purpose of gaining exposure to shares of companies of the People's Republic of China ("PRC") listed in China, the Sub-fund may invest up to 20% of its net assets in China A-shares (via RQFII and/or QFII and/or Stock Connect programmes) and China B-shares issued by companies in the PRC and listed on PRC stock exchanges. At least one month's prior notice will be given to Investors if the Sub-fund intends to invest more than 20% of its net assets in China A-shares and China B-shares and the Prospectus will be updated accordingly.

Exchange traded and over-the-counter derivatives are permitted, including but not limited to futures, swaps and currency forwards. Whilst the Sub-fund may use derivatives extensively for investment purposes as well as for hedging and efficient portfolio management, it does not intend to utilize derivatives extensively for such purposes. The Sub-fund does not however use a specific derivatives strategy but will use derivatives non-extensively for investment purposes in accordance with its investment policies and for efficiently managing the investments of the Sub-fund.

The Sub-fund will not invest directly in:

- options, and
- swaptions.

Currency

The Sub-fund is exposed to the exchange rate movements of the currencies in which the assets of the Sub-fund are denominated. The Sub-fund may take active currency positions including through the use of derivatives. The active currency positions will cause the Sub-fund to deviate from the weights of the respective currencies in the relevant Benchmark.

January 2023 174 / 1075

Profile of the typical Investor

The Sub-fund is suitable for Investors who seek ESG considerations to be integrated as binding element in the investment process, while still seeking optimum returns. This Sub-fund is suitable for Investors who see funds as a convenient way of participating in capital market developments. It is also suitable for informed and/or experienced Investors wishing to attain defined investment objectives. The Sub-fund does not provide a capital guarantee. The Investor must be able to accept volatility. This Sub-fund is suitable for Investors who can afford to set aside the capital for at least 5-7 years. It can accommodate the investment objective of capital growth, income and/or portfolio diversification.

Please note that such information is provided for reference only and Investors should consider their own circumstances, including without limitation, their own risk tolerance level, financial circumstance, investment objective etc., before making any investment decisions. If in doubt, Investors should seek professional advice.

Risk profile of the Sub-fund

In emerging and less developed markets the legal, judicial and regulatory infrastructure is still developing and there may be legal uncertainty both for local market participants and their overseas counterparts. Some markets may carry higher risks for Investors who should therefore ensure that, before investing, they understand the risks involved and are satisfied that despite the substantial risk of loss of investment, their investment is suitable as part of their portfolio.

This Sub-fund might invest in China A-shares. Investments in China A-shares carry increased risks, most notably liquidity and credit risks. For further information on these risks, Investors should refer to the heading "Chinese markets risks" under "Section 4 — Risk Considerations" above.

The investments in equity of companies may involve risks (for example linked to transferable securities and stock markets), such as exchange rates and volatility risks. The Sub-fund's investments are subject to market fluctuations. No assurance can, therefore, be given that the Sub-fund's investment objective will be achieved. It cannot be guaranteed either that the value of a Share in the Sub-fund will not fall below its value at the time of acquisition.

The sustainability risk profile can be split into different sustainability risk sources and expressed using five categories, ranging from (1) very low risk till (5) very high risk. The risk classification relates to both the probability and potential negative impact of sustainability risk on the portfolio return. The classification relates to the portfolio only: there is no comparison to any benchmark.

Robeco distinguishes between sustainability risk of companies and governments. For companies, there is a total risk classification, a classification of environmental risks, a classification of social risks, and a classification of governance risk. The classifications are based on a variety of Environmental, Social, and Governance (ESG) issues provided by a third party that is specialized in the assessment of sustainability risks. The classification provides an indication of the probability and potential impact of an ESG event in the period of one year.

Company Risk	Very Low	Low	Medium	High	Very High
Sustainability Risk (Overall)			Χ		
Environmental Risk		Χ			
Social Risk			X		
Governance Risk			Χ		

Robeco makes use of a climate risk metric provided by a third party specialized in climate risk. Based on a 1.5-degrees decarbonization pathway, the potential impact of climate transition risk is estimated. This is a reflection of the potential decarbonization costs for the next 80 years, of which the heavy point is estimated to be approximately in 15 years. This impact on return is compared to the market risk profile of the fund and turned into risk classification.

Company Risk	Very Low	Low	Medium	High	Very High
Climate Transition Risk	Χ				

January 2023 175 / 1075

Climate change leads to extreme weather events that may have a negative economic impact on investments. Based on a climate risk model provided by a third party specialized in climate risk, the physical risks that the portfolio is most vulnerable to are assessed. This Sub-fund's primary physical risks are (1) Coastal Flooding, (2) Extreme Heat, and (3) Tropical Cyclone.

Climate risk models are complex and surrounded by a high degree of uncertainty as result of assumptions and availability of data. As result, a change in the methodology may lead to a change in the risk classification. The climate risk model assesses the potential costs for decarbonizing for companies. Active policies and ambitions of companies are not taken into account contrary to the 'ESG' scores that focus on policies and ambitions.

Risk considerations for the Sub-fund

Investors should note that, in addition to the above mentioned risks, the Sub-fund may use derivatives as part of its investment strategy and such investments are inherently volatile and the Sub-fund could potentially be exposed to additional risks and costs should the market move against it. Such market conditions could mean that Investors could, in certain circumstances, face minimal or no returns, or may even suffer a loss on such investments.

The investment risk will be measured using quantitative techniques. The investment risk of using derivatives is also incorporated in these quantitative techniques. For more information regarding e.g. the exposure calculation method, the maximum leverage or the expected levels of leverage as a result of the use of derivatives as well as a brief explanation as to the basis for such calculation, please consult APPENDIX III — RISK MANAGEMENT PROCESS.

Portfolio Manager

The Management Company has appointed Robeco Hong Kong Ltd. as Portfolio Manager. Robeco Hong Kong Ltd. is in charge of the day-to-day management of the assets of the Sub-fund. The agreement with Robeco Hong Kong Ltd. shall terminate immediately on termination of the Management Company Services Agreement.

Base currency

EUR

Type of Currency Hedged Share Classes (H)

Portfolio Hedge

Issue date

17 April 1998

Share Classes	Management fee	Service fee	Туре	Performance Fee portion	
Regular share classes					
Class A	1.75%	0.20%	Accumulating	N/A	
Class AH	1.75%	0.20%	Accumulating	N/A	
Class A1	1.75%	0.20%	Distributing	N/A	_
Class A1H	1.75%	0.20%	Distributing	N/A	
Class B	1.50%	0.20%	Distributing	N/A	
Class BH	1.50%	0.20%	Distributing	N/A	
Class D	1.50%	0.20%	Accumulating	N/A	
Class DH	1.50%	0.20%	Accumulating	N/A	
Class D2	1.75%	0.20%	Accumulating	N/A	
Class D2H	1.75%	0.20%	Accumulating	N/A	
Class D3	1.75%	0.20%	Distributing	N/A	
Class D3H	1.75%	0.20%	Distributing	N/A	
Class E	1.50%	0.20%	Distributing	N/A	
Class EH	1.50%	0.20%	Distributing	N/A	_
Class M	2.00%	0.20%	Accumulating	N/A	
Class MB	2.00%	0.20%	Distributing	N/A	_
Class MBH	2.00%	0.20%	Distributing	N/A	
Class MBx	2.00%	0.20%	Distributing	N/A	
Class MBxH	2.00%	0.20%	Distributing	N/A	
Class MH	2.00%	0.20%	Accumulating	N/A	
Class M2	2.50%	0.20%	Accumulating	N/A	
Class M2H	2.50%	0.20%	Accumulating	N/A	
Class M3	2.50%	0.20%	Distributing	N/A	
Class M3H	2.50%	0.20%	Distributing	N/A	

January 2023 176 / 1075

Privileged share classes					
Class C	0.75%	0.20%	Distributing	N/A	
Class CH	0.75%	0.20%	Distributing	N/A	
Class Cx	0.75%	0.20%	Distributing	N/A	
Class CxH	0.75%	0.20%	Distributing	N/A	
Class F	0.75%	0.20%	Accumulating	N/A	
Class FH	0.75%	0.20%	Accumulating	N/A	
Class G	0.75%	0.20%	Distributing	N/A	
Class GH	0.75%	0.20%	Distributing	N/A	
Institutional share classes					
Class I	0.80%	0.16%	Accumulating	N/A	
Class IH	0.80%	0.16%	Accumulating	N/A	
Class IB	0.80%	0.16%	Distributing	N/A	
Class IBx	0.80%	0.16%	Distributing	N/A	
Class IBH	0.80%	0.16%	Distributing	N/A	
Class IBxH	0.80%	0.16%	Distributing	N/A	
Class IE	0.80%	0.16%	Distributing	N/A	
Class IM	1.00%	0.16%	Accumulating	N/A	
Class IMB	1.00%	0.16%	Distributing	N/A	
Class IMH	1.00%	0.16%	Accumulating	N/A	
Class Z	0.00%	0.00%	Accumulating	N/A	
Class ZH	0.00%	0.00%	Accumulating	N/A	•
Class ZB	0.00%	0.00%	Distributing	N/A	•
Class ZBH	0.00%	0.00%	Distributing	N/A	•

January 2023 177 / 1075

b) Robeco Sustainable European Stars Equities

Investment policy

Objective

The aim of the Sub-fund is to provide long term capital growth while at the same time aiming for a better sustainability profile compared to the Benchmark by promoting certain ESG (i.e. Environmental, Social and corporate Governance) characteristics and integrating sustainability risks in the investment process. The Sub-fund also aims for an improved environmental footprint compared to the Benchmark.

Strategy

The Sub-fund will invest at least three-quarters of its total assets in equities of companies which incorporated in the European Union, the UK or certain countries of the European Economic Area (please consult Appendix II "Investment Restrictions" for more detailed information) and show an elevated degree of sustainability. The Sub-fund will take exposure of at least three-quarters of its total assets in equities of companies that mainly operate in mature economies (developed markets).

The Sub-fund promotes environmental and/or social characteristics within the meaning of Article 8 of the Regulation (EU) 2019/2088 of 27 November 2019 on sustainability-related disclosures in the financial sector. The Sub-fund strives for economic results, while at the same time taking into account environmental, social and governance characteristics which are further explained in Appendix VIII.

The Sub-fund is actively managed. The majority of the stocks selected through this approach will be components of the Benchmark, but stocks outside the Benchmark may be selected too. The Management Company may use its discretion to invest in companies or sectors not included in the Benchmark based upon opportunities found through fundamental or proprietary ESG research. The Sub-fund can deviate substantially from the weightings of the Benchmark. The investment strategy aims to outperform the Benchmark over the long run whilst applying market risk limits (on countries, currencies and sectors) that limit the extent of deviation from the Benchmark (see APPENDIX III — RISK MANAGEMENT PROCESS).

The Benchmark is a broad market weighted index that is not consistent with the environmental, social and governance characteristics promoted by the Sub-fund.

Financial Instruments and Investment Restrictions With due consideration given to the investment restrictions and to the extent permitted by the applicable legislation, the Sub-fund may invest in equities, convertible bonds, bonds, units of UCITS and/or other UCIs and derivatives to achieve the investment goals of the Sub-fund.

The Sub-fund may also invest in money market instruments, bank deposits (other than deposits at sight) and other eligible liquid assets for treasury purposes and in case of unfavourable market conditions.

The Sub-fund may hold up to 20% of its net assets in ancillary liquid assets (bank deposits at sight, such as cash held in current accounts). Under exceptionally unfavourable market conditions and if justified in the interest of the Shareholders, the Sub-fund may temporarily exceed the aforementioned limit for investment in ancillary liquid assets and other liquid instruments.

Exchange traded and over-the-counter derivatives are permitted, including but not limited to futures, swaps and currency forwards. Whilst the Sub-fund may use derivatives extensively for investment purposes as well as for hedging and efficient portfolio management, it does not intend to utilize derivatives extensively for such purposes. The Sub-fund does not however use a specific derivatives strategy but will use derivatives non-extensively for investment purposes in accordance with its investment policies and for efficiently managing the investments of the Sub-fund.

The Sub-fund will not invest directly in:

- options, and
- swaptions.

Currency

The Sub-fund is exposed to the exchange rate movements of the currencies in which the assets of the Sub-fund are denominated. For the management of the Sub-fund, expectations of currency returns will be taken into consideration when making country allocations/stock selection decisions.

Profile of the typical Investor

The Sub-fund is suitable for Investors who want ESG considerations to be integrated as binding element in the investment process, but also to make a contribution to an environmental objective e.g. environmental footprint reduction, in addition to creating returns. It is also suitable for informed and/or experienced Investors wishing to attain defined investment objectives. The Sub-fund does not provide a capital guarantee. The Investor must be able to accept volatility. This Sub-fund is suitable for Investors

January 2023 178 / 1075

who can afford to set aside the capital for at least 5-7 years. It can accommodate the investment objective of capital growth, income and/or portfolio diversification.

Please note that such information is provided for reference only and Investors should consider their own circumstances, including without limitation, their own risk tolerance level, financial circumstance, investment objective etc., before making any investment decisions. If in doubt, Investors should seek professional advice.

Risk profile of the Sub-fund

The investments in equity of companies may involve risks (for example linked to transferable securities and stock markets), such as exchange rates and volatility risks. The Sub-fund's investments are subject to market fluctuations. No assurance can, therefore, be given that the Sub-fund's investment objective will be achieved. It cannot be guaranteed either that the value of a Share in the Sub-fund will not fall below its value at the time of acquisition.

The sustainability risk profile can be split into different sustainability risk sources and expressed using five categories, ranging from (1) very low risk till (5) very high risk. The risk classification relates to both the probability and potential negative impact of sustainability risk on the portfolio return. The classification relates to the portfolio only: there is no comparison to any benchmark.

Robeco distinguishes between sustainability risk of companies and governments. For companies, there is a total risk classification, a classification of environmental risks, a classification of social risks, and a classification of governance risk. The classifications are based on a variety of Environmental, Social, and Governance (ESG) issues provided by a third party that is specialized in the assessment of sustainability risks. The classification provides an indication of the probability and potential impact of an ESG event in the period of one year.

Company Risk	Very Low	Low	Medium	High	Very High
Sustainability Risk (Overall)		Χ			
Environmental Risk	Χ				
Social Risk		Χ			
Governance Risk		Χ			

Robeco makes use of a climate risk metric provided by a third party specialized in climate risk. Based on a 1.5-degrees decarbonization pathway, the potential impact of climate transition risk is estimated. This is a reflection of the potential decarbonization costs for the next 80 years, of which the heavy point is estimated to be approximately in 15 years. This impact on return is compared to the market risk profile of the fund and turned into risk classification.

Company Risk	Very Low	Low	Medium	High	Very High
Climate Transition Risk	Χ				

Climate change leads to extreme weather events that may have a negative economic impact on investments. Based on a climate risk model provided by a third party specialized in climate risk, the physical risks that the portfolio is most vulnerable to are assessed. This Sub-fund's primary physical risks are (1) Extreme Heat, (2) Coastal Flooding, and (3) Extreme Precipitation.

Climate risk models are complex and surrounded by a high degree of uncertainty as result of assumptions and availability of data. As result, a change in the methodology may lead to a change in the risk classification. The climate risk model assesses the potential costs for decarbonizing for companies. Active policies and ambitions of companies are not taken into account contrary to the 'ESG' scores that focus on policies and ambitions.

Risk considerations for the Subfund Investors should note that, in addition to the above mentioned risks, the Sub-fund may use derivatives as part of its investment strategy and such investments are inherently volatile and the Sub-fund could potentially be exposed to additional risks and costs should the market move against

January 2023 179 / 1075

it. Such market conditions could mean that Investors could, in certain circumstances, face minimal or no returns, or may even suffer a loss on such investments.

The investment risk will be measured using quantitative techniques. The investment risk of using derivatives is also incorporated in these quantitative techniques. For more information regarding e.g. the exposure calculation method, the maximum leverage or the expected levels of leverage as a result of the use of derivatives as well as a brief explanation as to the basis for such calculation, please consult APPENDIX III — RISK MANAGEMENT PROCESS.

Portfolio Manager

The Management Company has appointed Robeco Schweiz AG as Portfolio Manager. Robeco Schweiz AG is in charge of the day-to-day management of the assets of the Sub-fund. The agreement with Robeco Schweiz AG shall terminate immediately on termination of the Management Company Services Agreement.

Type of
Currency
Hedged Share

Portfolio Hedge

EUR

Classes (H)

Issue date 17 April 1998

Share Classes	Management fee	Service fee	Туре	Performance Fee portion
Regular share class				
Class A	1.50%	0.16%	Accumulating	N/A
Class AH	1.50%	0.16%	Accumulating	N/A
Class A1	1.50%	0.16%	Distributing	N/A
Class A1H	1.50%	0.16%	Distributing	N/A
Class B	1.25%	0.16%	Distributing	N/A
Class BH	1.25%	0.16%	Distributing	N/A
Class D	1.25%	0.16%	Accumulating	N/A
Class DH	1.25%	0.16%	Accumulating	N/A
Class D2	1.50%	0.16%	Accumulating	N/A
Class D2H	1.50%	0.16%	Accumulating	N/A
Class D3	1.50%	0.16%	Distributing	N/A
Class D3H	1.50%	0.16%	Distributing	N/A
Class E	1.25%	0.16%	Distributing	N/A
Class EH	1.25%	0.16%	Distributing	N/A
Class M	2.25%	0.16%	Accumulating	N/A
Class MH	2.25%	0.16%	Accumulating	N/A
Class M2	2.50%	0.16%	Accumulating	N/A
Class M2H	2.50%	0.16%	Accumulating	N/A
Class M3	2.50%	0.16%	Distributing	N/A
Class M3H	2.50%	0.16%	Distributing	N/A
Privileged share cl	asses			
Class C	0.63%	0.16%	Distributing	N/A
Class CH	0.63%	0.16%	Distributing	N/A
Class Cx	0.63%	0.16%	Distributing	N/A
Class CxH	0.63%	0.16%	Distributing	N/A
Class F	0.63%	0.16%	Accumulating	N/A
Class FH	0.63%	0.16%	Accumulating	N/A
Class G	0.63%	0.16%	Distributing	N/A
Class GH	0.63%	0.16%	Distributing	N/A
Institutional share	classes			
Class I	0.70%	0.12%	Accumulating	N/A
Class IH	0.70%	0.12%	Accumulating	N/A
Class IB	0.70%	0.12%	Distributing	N/A
Class IBx	0.70%	0.12%	Distributing	N/A
Class IBH	0.70%	0.12%	Distributing	N/A
Class IBxH	0.70%	0.12%	Distributing	N/A
Class IE	0.70%	0.12%	Distributing	N/A
Class Z	0.00%	0.00%	Accumulating	N/A

January 2023 180 / 1075

Class ZH	0.00%	0.00%	Accumulating	N/A	
Class ZB	0.00%	0.00%	Distributing	N/A	
Class ZBH	0.00%	0.00%	Distributing	N/A	

See Section 3.1 for a more detailed description of all Fees and Expenses.

January 2023 181 / 1075

c) Robeco QI European Conservative Equities

Investment policy

Objective

The aim of the Sub-fund is to provide long term capital growth while at the same time aiming for a better sustainability profile compared to the Benchmark by promoting certain ESG (i.e. Environmental, Social and corporate Governance) characteristics and integrating sustainability risks in the investment process.

Strategy

The Sub-fund will take exposure of at least two-thirds of its total assets to equities of companies incorporated or exercising a preponderant part of their economic activities in Europe. The Sub-fund will focus on investing in equities that show lower volatility than average European equity. Conservative stands for the focus on equity with low volatility.

The Sub-fund promotes environmental and/or social characteristics within the meaning of Article 8 of the Regulation (EU) 2019/2088 of 27 November 2019 on sustainability-related disclosures in the financial sector. The Sub-fund strives for economic results, while at the same time taking into account environmental, social and governance characteristics which are further explained in Appendix VIII.

The Sub-fund is actively managed. The majority of stocks selected will be components of the Benchmark, but stocks outside the Benchmark may be selected too. The Sub-fund can deviate substantially from the weightings of the Benchmark. The Sub-fund aims to achieve returns equal to, or greater than, those on the Benchmark with lower expected downside risk, whilst still controlling relative risk through the applications of limits (on countries and sectors) to the extent of deviation from the Benchmark.

The Benchmark is a broad market weighted index that is not consistent with the environmental, social and governance characteristics promoted by the Sub-fund.

Financial Instruments and Investment Restrictions With due consideration given to the investment restrictions and to the extent permitted by the applicable legislation, the Sub-fund may invest in equities, convertible bonds, bonds, units of UCITS and/or other UCIs and derivatives to achieve the investment goals of the Sub-fund.

The Sub-fund may also invest in money market instruments, bank deposits (other than deposits at sight) and other eligible liquid assets for treasury purposes and in case of unfavourable market conditions.

The Sub-fund may hold up to 20% of its net assets in ancillary liquid assets (bank deposits at sight, such as cash held in current accounts). Under exceptionally unfavourable market conditions and if justified in the interest of the Shareholders, the Sub-fund may temporarily exceed the aforementioned limit for investment in ancillary liquid assets and other liquid instruments.

Exchange traded and over-the-counter derivatives are permitted, including but not limited to futures, swaps and currency forwards. Whilst the Sub-fund may use derivatives extensively for investment purposes as well as for hedging and efficient portfolio management, it does not intend to utilize derivatives extensively for such purposes. The Sub-fund does not however use a specific derivatives strategy but will use derivatives non-extensively for investment purposes in accordance with its investment policies and for efficiently managing the investments of the Sub-fund.

The Sub-fund will not invest directly in:

- options, and
- swaptions.

Currency

The Sub-fund is exposed to the exchange rate movements of the currencies in which the assets of the Sub-fund are denominated. For the management of the Sub-fund, expectations of currency returns will be taken into consideration when making country allocations/stock selection decisions.

January 2023 182 / 1075



Profile of the typical Investor

The Sub-fund is suitable for Investors who seek ESG considerations to be integrated as binding element in the investment process, while still seeking optimum returns. This Sub-fund is suitable for Investors who see funds as a convenient way of participating in capital market developments. It is also suitable for informed and/or experienced Investors wishing to attain defined investment objectives. The Sub-fund does not provide a capital guarantee. The Investor must be able to accept volatility. This Sub-fund is suitable for Investors who can afford to set aside the capital for at least 5-7 years. It can accommodate the investment objective of capital growth, income and/or portfolio diversification.

Please note that such information is provided for reference only and Investors should consider their own circumstances, including without limitation, their own risk tolerance level, financial circumstance, investment objective etc., before making any investment decisions. If in doubt, Investors should seek professional advice.

Risk profile of the Sub-fund

The investments in equity of companies may involve risks (for example linked to transferable securities and stock markets), such as exchange rates and volatility risks. The Sub-fund's investments are subject to market fluctuations. No assurance can, therefore, be given that the Sub-fund's investment objective will be achieved. It cannot be guaranteed either that the value of a Share in the Sub-fund will not fall below its value at the time of acquisition.

The sustainability risk profile can be split into different sustainability risk sources and expressed using five categories, ranging from (1) very low risk till (5) very high risk. The risk classification relates to both the probability and potential negative impact of sustainability risk on the portfolio return. The classification relates to the portfolio only: there is no comparison to any benchmark.

Robeco distinguishes between sustainability risk of companies and governments. For companies, there is a total risk classification, a classification of environmental risks, a classification of social risks, and a classification of governance risk. The classifications are based on a variety of Environmental, Social, and Governance (ESG) issues provided by a third party that is specialized in the assessment of sustainability risks. The classification provides an indication of the probability and potential impact of an ESG event in the period of one year.

Company Risk	Very Low	Low	Medium	High	Very High
Sustainability Risk (Overall)		Χ			
Environmental Risk		Χ			
Social Risk			X		
Governance Risk		Χ			

Robeco makes use of a climate risk metric provided by a third party specialized in climate risk. Based on a 1.5-degrees decarbonization pathway, the potential impact of climate transition risk is estimated. This is a reflection of the potential decarbonization costs for the next 80 years, of which the heavy point is estimated to be approximately in 15 years. This impact on return is compared to the market risk profile of the fund and turned into risk classification.

Company Risk	Very Low	Low	Medium	High	Very High
Climate Transition Risk		Χ			

Climate change leads to extreme weather events that may have a negative economic impact on investments. Based on a climate risk model provided by a third party specialized in climate risk, the physical risks that the portfolio is most vulnerable to are assessed. This Sub-fund's primary physical risks are (1) Extreme Heat, (2) Coastal Flooding, and (3) Tropical Cyclone.

Climate risk models are complex and surrounded by a high degree of uncertainty as result of assumptions and availability of data. As result, a change in the methodology may lead to a change in the risk classification. The climate risk model assesses the potential costs for decarbonizing for companies. Active

January 2023 183 / 1075

policies and ambitions of companies are not taken into account contrary to the 'ESG' scores that focus on policies and ambitions.

Risk considerations for the Subfund Investors should note that, in addition to the above mentioned risks, the Sub-fund may use derivatives as part of its investment strategy and such investments are inherently volatile and the Sub-fund could potentially be exposed to additional risks and costs should the market move against it. Such market conditions could mean that Investors could, in certain circumstances, face minimal or no returns, or may even suffer a loss on such investments.

The investment risk will be measured using quantitative techniques. The investment risk of using derivatives is also incorporated in these quantitative techniques. For more information regarding e.g. the exposure calculation method, the maximum leverage or the expected levels of leverage as a result of the use of derivatives as well as a brief explanation as to the basis for such calculation, please consult APPENDIX III — RISK MANAGEMENT PROCESS.

Base currency

EUR

Type of Currency Hedged Share Classes (H) Portfolio Hedge

Issue date

7 August 2007

Share Classes	Management fee	Service fee	Туре	Performance Fee portion	
Regular share cla					
Class A	1.50%	0.16%	Accumulating	N/A	
Class AH	1.50%	0.16%	Accumulating	N/A	
Class A1	1.50%	0.16%	Distributing	N/A	
Class A1H	1.50%	0.16%	Distributing	N/A	
Class B*	0.80%	0.16%	Distributing	N/A	
Class Ba*	0.80%	0.16%	Distributing	N/A	
Class BH*	0.80%	0.16%	Distributing	N/A	
Class BaH*	0.80%	0.16%	Distributing	N/A	
Class D	0.80%	0.16%	Accumulating	N/A	
Class DH	0.80%	0.16%	Accumulating	N/A	
Class D2	1.50%	0.16%	Accumulating	N/A	
Class D2H	1.50%	0.16%	Accumulating	N/A	
Class D3	1.50%	0.16%	Distributing	N/A	
Class D3H	1.50%	0.16%	Distributing	N/A	
Class E*	0.80%	0.16%	Distributing	N/A	
Class EH*	0.80%	0.16%	Distributing	N/A	
Class M	1.50%	0.16%	Accumulating	N/A	
Class MBx	1.50%	0.16%	Distributing	N/A	
Class MBxH	1.50%	0.16%	Distributing	N/A	
Class MH	1.50%	0.16%	Accumulating	N/A	
Class M2	1.75%	0.16%	Accumulating	N/A	
Class M2H	2.50%	0.16%	Accumulating	N/A	
Class M3	2.50%	0.16%	Distributing	N/A	
Class M3H	2.50%	0.16%	Distributing	N/A	
Privileged share					
Class C*	0.40%	0.16%	Distributing	N/A	
Class CH*	0.40%	0.16%	Distributing	N/A	
Class Cx	0.40%	0.16%	Distributing	N/A	
Class CxH	0.40%	0.16%	Distributing	N/A	
Class F	0.40%	0.16%	Accumulating	N/A	
Class F	0.40%	0.16%	Accumulating	N/A	
Class G*	0.40%	0.16%	Distributing	N/A	
Class GH*	0.40%	0.16%	Distributing	N/A	
Institutional shar					
Class I	0.45%	0.12%	Accumulating	N/A	
Class IH	0.45%	0.12%	Accumulating	N/A	

January 2023 184 / 1075

Class IB	0.45%	0.12%	Distributing	N/A	
Class IBx	0.45%	0.12%	Distributing	N/A	
Class IBH	0.45%	0.12%	Distributing	N/A	
Class IBxH	0.45%	0.12%	Distributing	N/A	
Class IE	0.45%	0.12%	Distributing	N/A	
Class IEH	0.45%	0.12%	Distributing	N/A	
Class IM	0.80%	0.12%	Accumulating	N/A	
Class IMH	0.80%	0.12%	Accumulating	N/A	
Class IMB	0.80%	0.12%	Distributing	N/A	
Class Z	0.00%	0.00%	Accumulating	N/A	
Class ZH	0.00%	0.00%	Accumulating	N/A	
Class ZB	0.00%	0.00%	Distributing	N/A	
Class ZBH	0.00%	0.00%	Distributing	N/A	

^{*}For promotional purposes, these Share Classes may be referred to as "Robeco European Conservative High Dividend Equities" in marketing material for Investors.

See Section 3.1 for a more detailed description of all Fees and Expenses.

January 2023 185 / 1075

d) Robeco QI US Conservative Equities

Investment policy

Objective

The aim of the Sub-fund is to provide long term capital growth while at the same time aiming for a better sustainability profile compared to the Benchmark by promoting certain ESG (i.e. Environmental, Social and corporate Governance) characteristics and integrating sustainability risks in the investment process.

Strategy

The Sub-fund will take exposure of at least two-thirds of the total assets of the Sub-fund to equities of companies incorporated or exercising a preponderant part of their economic activities in the United States. The Sub-fund will focus on investing in equities that show lower volatility than average US equity. Conservative stands for the focus on equity with low volatility.

The Sub-fund promotes environmental and/or social characteristics within the meaning of Article 8 of the Regulation (EU) 2019/2088 of 27 November 2019 on sustainability-related disclosures in the financial sector. The Sub-fund strives for economic results, while at the same time taking into account environmental, social and governance characteristics which are further explained in Appendix VIII.

The Sub-fund is actively managed. The majority of stocks selected will be components of the Benchmark, but stocks outside the Benchmark may be selected too. The Sub-fund can deviate substantially from the weightings of the Benchmark. The Sub-fund aims to achieve returns equal to, or greater than, those on the Benchmark with lower expected downside risk, whilst still controlling relative risk through the applications of limits (on countries and sectors) to the extent of deviation from the Benchmark.

The Benchmark is a broad market weighted index that is not consistent with the environmental, social and governance characteristics promoted by the Sub-fund.

Financial Instruments and Investment Restrictions With due consideration given to the investment restrictions and to the extent permitted by the applicable legislation, the Sub-fund may invest in equities, convertible bonds, bonds, units of UCITS and/or other UCIs and derivatives to achieve the investment goals of the Sub-fund.

The Sub-fund may also invest in money market instruments, bank deposits (other than deposits at sight) and other eligible liquid assets for treasury purposes and in case of unfavourable market conditions.

The Sub-fund may hold up to 20% of its net assets in ancillary liquid assets (bank deposits at sight, such as cash held in current accounts). Under exceptionally unfavourable market conditions and if justified in the interest of the Shareholders, the Sub-fund may temporarily exceed the aforementioned limit for investment in ancillary liquid assets and other liquid instruments.

Exchange traded and over-the-counter derivatives are permitted, including but not limited to futures, swaps and currency forwards. Whilst the Sub-fund may use derivatives extensively for investment purposes as well as for hedging and efficient portfolio management, it does not intend to utilize derivatives extensively for such purposes. The Sub-fund does not however use a specific derivatives strategy but will use derivatives non-extensively for investment purposes in accordance with its investment policies and for efficiently managing the investments of the Sub-fund.

The Sub-fund will not invest directly in:

- options, and
- swaptions.

Currency

The Sub-fund is exposed to the exchange rate movements of the currencies in which the assets of the Sub-fund are denominated.

Profile of the typical Investor

The Sub-fund is suitable for Investors who seek ESG considerations to be integrated as binding element in the investment process, while still seeking optimum returns. This Sub-fund is suitable for Investors who see funds as a convenient way of participating in capital market developments. It is also suitable for informed and/or experienced Investors wishing to attain defined investment objectives. The Sub-fund does not provide a capital guarantee. The Investor must be able to accept volatility. This Sub-fund is suitable for Investors who can afford to set aside the capital for at least 5-7 years. It can accommodate the investment objective of capital growth, income and/or portfolio diversification.

January 2023 186 / 1075

Please note that such information is provided for reference only and Investors should consider their own circumstances, including without limitation, their own risk tolerance level, financial circumstance, investment objective etc., before making any investment decisions. If in doubt, Investors should seek professional advice.

Risk profile of the Sub-fund

The investments in equity of companies may involve risks (for example linked to transferable securities and stock markets), such as exchange rates and volatility risks. The Sub-fund's investments are subject to market fluctuations. No assurance can, therefore, be given that the Sub-fund's investment objective will be achieved. It cannot be guaranteed either that the value of a Share in the Sub-fund will not fall below its value at the time of acquisition.

The sustainability risk profile can be split into different sustainability risk sources and expressed using five categories, ranging from (1) very low risk till (5) very high risk. The risk classification relates to both the probability and potential negative impact of sustainability risk on the portfolio return. The classification relates to the portfolio only: there is no comparison to any benchmark.

Robeco distinguishes between sustainability risk of companies and governments. For companies, there is a total risk classification, a classification of environmental risks, a classification of social risks, and a classification of governance risk. The classifications are based on a variety of Environmental, Social, and Governance (ESG) issues provided by a third party that is specialized in the assessment of sustainability risks. The classification provides an indication of the probability and potential impact of an ESG event in the period of one year.

Company Risk	Very Low	Low	Medium	High	Very High
Sustainability Risk (Overall)		Χ			
Environmental Risk	Χ				
Social Risk			Χ		
Governance Risk		Χ			

Robeco makes use of a climate risk metric provided by a third party specialized in climate risk. Based on a 1.5-degrees decarbonization pathway, the potential impact of climate transition risk is estimated. This is a reflection of the potential decarbonization costs for the next 80 years, of which the heavy point is estimated to be approximately in 15 years. This impact on return is compared to the market risk profile of the fund and turned into risk classification.

Company Risk	Very Low	Low	Medium	High	Very High
Climate Transition Risk		Χ			

Climate change leads to extreme weather events that may have a negative economic impact on investments. Based on a climate risk model provided by a third party specialized in climate risk, the physical risks that the portfolio is most vulnerable to are assessed. This Sub-fund's primary physical risks are (1) Extreme Heat, (2) Coastal Flooding, and (3) Tropical Cyclone.

Climate risk models are complex and surrounded by a high degree of uncertainty as result of assumptions and availability of data. As result, a change in the methodology may lead to a change in the risk classification. The climate risk model assesses the potential costs for decarbonizing for companies. Active policies and ambitions of companies are not taken into account contrary to the 'ESG' scores that focus on policies and ambitions.

Risk considerations for the Sub-fund

Investors should note that, in addition to the above mentioned risks, the Sub-fund may use derivatives as part of its investment strategy and such investments are inherently volatile and the Sub-fund could potentially be exposed to additional risks and costs should the market move against it. Such market conditions could mean that Investors could, in certain circumstances, face minimal or no returns, or may even suffer a loss on such investments.

January 2023 187 / 1075

The investment risk will be measured using quantitative techniques. The investment risk of using derivatives is also incorporated in these quantitative techniques. For more information regarding e.g. the exposure calculation method, the maximum leverage or the expected levels of leverage as a result of the use of derivatives as well as a brief explanation as to the basis for such calculation, please consult APPENDIX III — RISK MANAGEMENT PROCESS.

Base currency USD

Type of Currency Hedged Share Classes (H) Portfolio Hedge

Issue date 28 March 2014

Share Classes	Management fee	Service fee	Туре	Performance Fee portion	
Regular share classes					
Class A	1.50%	0.16%	Accumulating	N/A	
Class AH	1.50%	0.16%	Accumulating	N/A	
Class A1*	1.50%	0.16%	Distributing	N/A	
Class A1H*	1.50%	0.16%	Distributing	N/A	
Class B*	0.80%	0.16%	Distributing	N/A	
Class Ba*	0.80%	0.16%	Distributing	N/A	
Class BH*	0.80%	0.16%	Distributing	N/A	
Class BaH*	0.80%	0.16%	Distributing	N/A	
Class Bx*	0.80%	0.16%	Distributing	N/A	
Class BxH*	0.80%	0.16%	Distributing	N/A	
Class D	0.80%	0.16%	Accumulating	N/A	
Class DH	0.80%	0.16%	Accumulating	N/A	
Class D2	1.50%	0.16%	Accumulating	N/A	
Class D2H	1.50%	0.16%	Accumulating	N/A	
Class D3	1.50%	0.16%	Distributing	N/A	
Class D3H	1.50%	0.16%	Distributing	N/A	
Class E	0.80%	0.16%	Distributing	N/A	
Class EH	0.80%	0.16%	Distributing	N/A	
Class M	2.25%	0.16%	Accumulating	N/A	
Class MH	2.25%	0.16%	Accumulating	N/A	
Class M2	1.75%	0.16%	Accumulating	N/A	
Class M2H	2.50%	0.16%	Accumulating	N/A	
Class M3	2.50%	0.16%	Distributing	N/A	
Class M3H	2.50%	0.16%	Distributing	N/A	
Privileged share classes					
Class C*	0.40%	0.16%	Distributing	N/A	
Class CH*	0.40%	0.16%	Distributing	N/A	
Class Cx	0.40%	0.16%	Distributing	N/A	
Class CxH	0.40%	0.16%	Distributing	N/A	
			<u> </u>		
Class F	0.40% 0.40%	0.16%	Accumulating	N/A	
Class FH		0.16%	Accumulating	N/A	
Class G* Class GH*	0.40% 0.40%	0.16% 0.16%	Distributing	N/A N/A	
Institutional share classes	0.40%	0.10%	Distributing	IV/ A	
Class I	0.55%	0.12%	Accumulating	N/A	
Class IH	0.55% 0.55%	0.12%	Accumulating Accumulating	N/A N/A	
Class IB	0.55%	0.12%	Distributing	N/A N/A	
Class IBx	0.55%	0.12%	Distributing	N/A N/A	
Class IBH	0.55%	0.12%	Distributing	N/A	
Class IBxH	0.55%	0.12%	Distributing	N/A N/A	
Class IE	0.55%	0.12%	Distributing	N/A N/A	
Class Z	0.00%	0.12%	Accumulating	N/A N/A	
Class ZH	0.00%	0.00%	Accumulating	N/A N/A	
Class ZB	0.00%	0.00%	Distributing	N/A N/A	
Class ZBH	0.00%	0.00%	Distributing	N/A N/A	
UIGOS EDI I	0.00%	0.0070	Distributing	IV/ /\	

January 2023 188 / 1075



*For promotional purposes, these Share Classes may be referred to as "Robeco US Conservative High Dividend Equities" in marketing material for Investors.

See Section 3.1 for a more detailed description of all Fees and Expenses.

January 2023 189 / 1075

e) Robeco BP US Premium Equities

Investment policy

Objective

The aim of the Sub-fund is to provide long term capital growth while at the same time promoting certain ESG (i.e. Environmental, Social and corporate Governance) characteristics and integrating sustainability risks in the investment process.

Strategy

The Sub-fund will invest at least two-thirds of its total assets to equities of companies incorporated or exercising a preponderant part of their economic activities in the United States. The Sub-fund will focus on investing in companies that are undervalued and combine attractive valuation with a catalyst for change. These companies can be both large caps as well as midcaps and small caps.

The Sub-fund could use a covered-call strategy to generate additional income. Investors should be aware that the use of derivatives may result in increased volatility of the price of the Shares. The Sub-fund promotes environmental and/or social characteristics within the meaning of Article 8 of the Regulation (EU) 2019/2088 of 27 November 2019 on sustainability-related disclosures in the financial sector. The Sub-fund strives for economic results, while at the same time taking into account environmental, social and governance characteristics which are further explained in Appendix VIII.

The Sub-fund is actively managed. The majority of stocks selected will be components of the benchmark, but stocks outside the benchmark may be selected too. The investment policy is not constrained by a benchmark but the Sub-fund may use a benchmark for comparison purposes. The Sub-fund can deviate substantially from the issuer, country and sector weightings of the benchmark. There are no restrictions on the deviation from the benchmark.

The benchmark is a broad market weighted index that is not consistent with the environmental, social and governance characteristics promoted by the Sub-fund.

Financial Instruments and Investment Restrictions With due consideration given to the investment restrictions and to the extent permitted by the applicable legislation, the Sub-fund may invest in equities, convertible bonds, bonds, units of UCITS and/or other UCIs and derivatives to achieve the investment goals of the Sub-fund.

The Sub-fund may also invest in money market instruments, bank deposits (other than deposits at sight) and other eligible liquid assets for treasury purposes and in case of unfavourable market conditions.

The Sub-fund may hold up to 20% of its net assets in ancillary liquid assets (bank deposits at sight, such as cash held in current accounts). Under exceptionally unfavourable market conditions and if justified in the interest of the Shareholders, the Sub-fund may temporarily exceed the aforementioned limit for investment in ancillary liquid assets and other liquid instruments.

Exchange traded and over-the-counter derivatives are permitted, including but not limited to futures, swaps, options and currency forwards. Whilst the Sub-fund may use derivatives extensively for investment purposes as well as for hedging and efficient portfolio management, it does not intend to utilize derivatives extensively for such purposes. The Sub-fund does not however use a specific derivatives strategy but will use derivatives non-extensively for investment purposes in accordance with its investment policies and for efficiently managing the investments of the Sub-fund.

Currency

The Sub-fund is exposed to the exchange rate movements of the currencies in which the assets of the Sub-fund are denominated.

Profile of the typical Investor

The Sub-fund is suitable for Investors who seek ESG considerations to be integrated as binding element in the investment process, while still seeking optimum returns. This Sub-fund is suitable for Investors who see funds as a convenient way of participating in capital market developments. It is also suitable for informed and/or experienced Investors wishing to attain defined investment objectives. The Sub-fund does not provide a capital guarantee. The Investor must be able to accept volatility. This Sub-fund is suitable for Investors who can afford to set aside the capital for at least 5-7 years. It can accommodate the investment objective of capital growth, income and/or portfolio diversification.

Please note that such information is provided for reference only and Investors should consider their own circumstances, including without limitation, their own risk tolerance level, financial

January 2023 190 / 1075



circumstance, investment objective etc., before making any investment decisions. If in doubt, Investors should seek professional advice.

Risk profile of the Sub-fund

The Sub-fund has exposure to a single country market, which increases potential volatility. The investments in equity of companies may involve risks (for example linked to transferable securities and stock markets), such as exchange rates and volatility risks. The Sub-fund's investments are subject to market fluctuations. No assurance can, therefore, be given that the Sub-fund's investment objective will be achieved. It cannot be guaranteed either that the value of a Share in the Sub-fund will not fall below its value at the time of acquisition.

The sustainability risk profile can be split into different sustainability risk sources and expressed using five categories, ranging from (1) very low risk till (5) very high risk. The risk classification relates to both the probability and potential negative impact of sustainability risk on the portfolio return. The classification relates to the portfolio only: there is no comparison to any benchmark.

Robeco distinguishes between sustainability risk of companies and governments. For companies, there is a total risk classification, a classification of environmental risks, a classification of social risks, and a classification of governance risk. The classifications are based on a variety of Environmental, Social, and Governance (ESG) issues provided by a third party that is specialized in the assessment of sustainability risks. The classification provides an indication of the probability and potential impact of an ESG event in the period of one year.

Company Risk	Very Low	Low	Medium	High	Very High
Sustainability Risk (Overall)			Χ		
Environmental Risk		Χ			
Social Risk			Χ		
Governance Risk			Х		

Robeco makes use of a climate risk metric provided by a third party specialized in climate risk. Based on a 1.5-degrees decarbonization pathway, the potential impact of climate transition risk is estimated. This is a reflection of the potential decarbonization costs for the next 80 years, of which the heavy point is estimated to be approximately in 15 years. This impact on return is compared to the market risk profile of the fund and turned into risk classification.

Company Risk	Very Low	Low	Medium	High	Very High
Climate Transition Risk	Х				

Climate change leads to extreme weather events that may have a negative economic impact on investments. Based on a climate risk model provided by a third party specialized in climate risk, the physical risks that the portfolio is most vulnerable to are assessed. This Sub-fund's primary physical risks are (1) Extreme Heat, (2) Coastal Flooding, and (3) Tropical Cyclone.

Climate risk models are complex and surrounded by a high degree of uncertainty as result of assumptions and availability of data. As result, a change in the methodology may lead to a change in the risk classification. The climate risk model assesses the potential costs for decarbonizing for companies. Active policies and ambitions of companies are not taken into account contrary to the 'ESG' scores that focus on policies and ambitions.

Risk considerations for the Sub-fund

Investors should note that, in addition to the above mentioned risks, the Sub-fund may use derivatives as part of its investment strategy and such investments are inherently volatile and the Sub-fund could potentially be exposed to additional risks and costs should the market move against it. Such market conditions could mean that Investors could, in certain circumstances, face minimal or no returns, or may even suffer a loss on such investments.

The investment risk will be measured using quantitative techniques. The investment risk of using derivatives is also incorporated in these quantitative techniques. For more information regarding e.g. the exposure calculation method, the maximum leverage or the expected levels of leverage as

January 2023 191 / 1075

	a result of the use of derivatives as well as a brief explanation as to the basis for such calculation, please consult APPENDIX III — RISK MANAGEMENT PROCESS.
Portfolio Manager	The Management Company has appointed Boston Partners Global Investors Inc. as Portfolio Manager. Boston Partners Global Investors Inc. is in charge of the day-to-day management of the assets of the Sub-fund. The agreement with Boston Partners Global Investors Inc. shall terminate immediately on termination of the Management Company Services Agreement. The reference to "BP" in the name of the Sub-fund is to "Boston Partners" which is a short name of Boston Partners Global Investors Inc.
Base currency	USD
Type of Currency Hedged Share Classes (H)	NAV Hedge

Issue date 3 October 2005

Share Classes	Management fee	Service fee	Туре	Performance Fee portion	
Regular share classes					
Class A	1.75%	0.16%	Accumulating	N/A	
Class AH	1.75%	0.16%	Accumulating	N/A	
Class A1	1.75%	0.16%	Distributing	N/A	
Class A1H	1.75%	0.16%	Distributing	N/A	
Class B	1.50%	0.16%	Distributing	N/A	
Class BH	1.50%	0.16%	Distributing	N/A	
Class D	1.50%	0.16%	Accumulating	N/A	
Class DH	1.50%	0.16%	Accumulating	N/A	
Class D2	1.75%	0.16%	Accumulating	N/A	
Class D2H	1.75%	0.16%	Accumulating	N/A	
Class D3	1.75%	0.16%	Distributing	N/A	
Class D3H	1.75%	0.16%	Distributing	N/A	
Class E	1.50%	0.16%	Distributing	N/A	
Class EH	1.50%	0.16%	Distributing	N/A	
Class M	2.00%	0.16%	Accumulating	N/A	
Class MB	2.00%	0.16%	Distributing	N/A	
Class MBx	2.00%	0.16%	Distributing	N/A	
Class MBxH	2.00%	0.16%	Distributing	N/A	
Class MH	2.00%	0.16%	Accumulating	N/A	
Class M2	2.25%	0.16%	Accumulating	N/A	
Class M2H	2.25%	0.16%	Accumulating	N/A	
Class M3	2.25%	0.16%	Distributing	N/A	
Class M3H	2.25%	0.16%	Distributing	N/A	
Privileged share classes					
Class C	0.75%	0.16%	Distributing	N/A	
Class CH	0.75%	0.16%	Distributing	N/A	
Class Cx	0.75%	0.16%	Distributing	N/A	
Class CxH	0.75%	0.16%	Distributing	N/A	
Class F	0.75%	0.16%	Accumulating	N/A	
Class FH	0.75%	0.16%	Accumulating	N/A	
Class G	0.75%	0.16%	Distributing	N/A	
Class GH	0.75%	0.16%	Distributing	N/A	
Class X	0.60%	0.16%	Accumulating	N/A	
Class XH	0.60%	0.16%	Accumulating	N/A	
Institutional share classes					
Class I	0.70%	0.12%	Accumulating	N/A	
Class IH	0.70%	0.12%	Accumulating	N/A	
Class IB	0.70%	0.12%	Distributing	N/A	
Class IBx	0.70%	0.12%	Distributing	N/A	
Class IBH	0.70%	0.12%	Distributing	N/A	
Class IBxH	0.70%	0.12%	Distributing	N/A	<u> </u>

January 2023 192 / 1075

Class IE	0.70%	0.12%	Distributing	N/A	
Class IEH	0.70%	0.12%	Distributing	N/A	
Class IM	1.00%	0.12%	Accumulating	N/A	
Class IMB	1.00%	0.12%	Distributing	N/A	
Class IMH	1.00%	0.12%	Accumulating	N/A	
Class K	0.70%	0.12%	Accumulating	N/A	
Class KH	0.70%	0.12%	Accumulating	N/A	
Class KE	0.70%	0.12%	Distributing	N/A	
Class Y	0.60%	0.12%	Accumulating	N/A	
Class YH	0.60%	0.12%	Accumulating	N/A	
Class Z	0.00%	0.00%	Accumulating	N/A	
Class ZH	0.00%	0.00%	Accumulating	N/A	
Class ZB	0.00%	0.00%	Distributing	N/A	
Class ZBH	0.00%	0.00%	Distributing	N/A	

See Section 3.1 for a more detailed description of all Fees and Expenses.

January 2023 193 / 1075

f) Robeco Chinese Equities

Investment policy

Objective

The aim of the Sub-fund is to provide long term capital growth while at the same time promoting certain ESG (i.e. Environmental, Social and corporate Governance) characteristics and integrating sustainability risks in the investment process.

Strategy

The Sub-fund will take exposure of at least two-thirds of its total assets to equities of companies incorporated or exercising a preponderant part of their economic activities in China.

The Sub-fund promotes environmental and/or social characteristics within the meaning of Article 8 of the Regulation (EU) 2019/2088 of 27 November 2019 on sustainability-related disclosures in the financial sector. The Sub-fund strives for economic results, while at the same time taking into account environmental, social and governance characteristics which are further explained in Appendix VIII.

The Sub-fund is actively managed. The majority of stocks selected will be components of the benchmark, but stocks outside the benchmark may be selected too. The investment policy is not constrained by a benchmark but the Sub-fund may use a benchmark for comparison purposes. The Sub-fund can deviate substantially from the issuer, country and sector weightings of the benchmark. There are no restrictions on the deviation from the benchmark.

The benchmark is a broad market weighted index that is not consistent with the environmental, social and governance characteristics promoted by the Sub-fund.

Financial Instruments and Investment Restrictions With due consideration given to the investment restrictions and to the extent permitted by the applicable legislation, the Sub-fund may invest in equities, convertible bonds, bonds, units of UCITS and/or other UCIs and derivatives to achieve the investment goals of the Sub-fund.

The Sub-fund may also invest in money market instruments, bank deposits (other than deposits at sight) and other eligible liquid assets for treasury purposes and in case of unfavourable market conditions.

The Sub-fund may hold up to 20% of its net assets in ancillary liquid assets (bank deposits at sight, such as cash held in current accounts). Under exceptionally unfavourable market conditions and if justified in the interest of the Shareholders, the Sub-fund may temporarily exceed the aforementioned limit for investment in ancillary liquid assets and other liquid instruments.

Except for a maximum of 10% of its net assets (as permitted by investment restriction I (2) in Appendix II), the Sub-fund will (without limiting the possibility to invest in compliance with its investment policy in assets referred to under investment restrictions I (1) c), d), e) and f)) only invest in transferable securities and money market instruments traded or listed on markets falling under investment restrictions I (1) a) and b).

For the purpose of gaining exposure to shares of companies of the People's Republic of China ("PRC") listed in China, the Sub-fund may invest up to 30% of its net assets in China A-shares (via RQFII and/or QFII and/or Stock Connect programmes) and China B-shares issued by companies in the PRC and listed on PRC stock exchanges. At least one month's prior notice will be given to Investors if the Sub-fund intends to invest 30% or more of its net assets in China A-shares and China B-shares and the Prospectus will be updated accordingly.

The Sub-fund may invest up to 10% of its total assets in other UCIs and/or UCITS that may be managed by an Affiliated Entity and/or Shares in Sub-funds of the Company.

Exchange traded and over-the-counter derivatives are permitted, including but not limited to futures, swaps and currency forwards. Whilst the Sub-fund may use derivatives extensively for investment purposes as well as for hedging and efficient portfolio management, it does not intend to utilize derivatives extensively for such purposes. The Sub-fund does not however use a specific derivatives strategy but will use derivatives non-extensively for investment purposes in accordance with its investment policies and for efficiently managing the investments of the Sub-fund.

The Sub-fund will not invest directly in:

- options, and
- swaptions.

January 2023 194 / 1075



Currency

The Sub-fund is exposed to the exchange rate movements of the currencies in which the assets of the Sub-fund are denominated.

Profile of the typical Investor

The Sub-fund is suitable for Investors who seek ESG considerations to be integrated as binding element in the investment process, while still seeking optimum returns. This Sub-fund is suitable for Investors who see funds as a convenient way of participating in capital market developments. It is also suitable for informed and/or experienced Investors wishing to attain defined investment objectives. The Sub-fund does not provide a capital guarantee. The Investor must be able to accept substantial volatility. This Subfund is suitable for Investors who can afford to set aside the capital for at least 5-7 years. It can accommodate the investment objective of capital growth, income and/or portfolio diversification.

Please note that such information is provided for reference only and Investors should consider their own circumstances, including without limitation, their own risk tolerance level, financial circumstance, investment objective etc., before making any investment decisions. If in doubt, Investors should seek professional advice.

Risk profile of the Sub-fund

The Sub-fund has exposure to a single country market, which increases potential volatility. In emerging and less developed markets the legal, judicial and regulatory infrastructure is still developing and there may be legal uncertainty both for local market participants and their overseas counterparts. Some markets may carry higher risks for Investors who should therefore ensure that, before investing, they understand the risks involved and are satisfied that despite the substantial risk of loss of investment, their investment is suitable as part of their portfolio.

This Sub-fund might invest in China A-shares. Investments in China A-shares carry increased risks, most notably liquidity and credit risks. For further information on these risks, Investors should refer to the heading "Chinese markets risks" under "Section 4 – Risk Considerations" above.

Also, the investments in equity of companies may involve risks (for example linked to transferable securities and stock markets), such as exchange rates and volatility risks. The Sub-fund's investments are subject to market fluctuations. No assurance can, therefore, be given that the Sub-fund's investment objective will be achieved. It cannot be guaranteed either that the value of a Share in the Sub-fund will not fall below its value at the time of acquisition.

The sustainability risk profile can be split into different sustainability risk sources and expressed using five categories, ranging from (1) very low risk till (5) very high risk. The risk classification relates to both the probability and potential negative impact of sustainability risk on the portfolio return. The classification relates to the portfolio only: there is no comparison to any benchmark.

Robeco distinguishes between sustainability risk of companies and governments. For companies, there is a total risk classification, a classification of environmental risks, a classification of social risks, and a classification of governance risk. The classifications are based on a variety of Environmental, Social, and Governance (ESG) issues provided by a third party that is specialized in the assessment of sustainability risks. The classification provides an indication of the probability and potential impact of an ESG event in the period of one year.

Company Risk	Very Low	Low	Medium	High	Very High
Sustainability Risk (Overall)			Χ		
Environmental Risk		Χ			
Social Risk			X		
Governance Risk			Χ		

Robeco makes use of a climate risk metric provided by a third party specialized in climate risk. Based on a 1.5-degrees decarbonization pathway, the potential impact of climate transition risk is estimated. This is a reflection of the potential decarbonization costs for the next 80 years, of which the heavy point is estimated to be approximately in 15 years. This impact on return is compared to the market risk profile of the fund and turned into risk classification.

January 2023 195 / 1075

Company Risk	Very Low	Low	Medium	High	Very High
Climate Transition Risk	Χ				

Climate change leads to extreme weather events that may have a negative economic impact on investments. Based on a climate risk model provided by a third party specialized in climate risk, the physical risks that the portfolio is most vulnerable to are assessed. This Sub-fund's primary physical risks are (1) Extreme Heat, (2) Coastal Flooding, and (3) Tropical Cyclone.

Climate risk models are complex and surrounded by a high degree of uncertainty as result of assumptions and availability of data. As result, a change in the methodology may lead to a change in the risk classification. The climate risk model assesses the potential costs for decarbonizing for companies. Active policies and ambitions of companies are not taken into account contrary to the 'ESG' scores that focus on policies and ambitions.

Risk considerations for the Subfund Investors should note that, in addition to the above mentioned risks, the Sub-fund may use derivatives as part of its investment strategy and such investments are inherently volatile and the Sub-fund could potentially be exposed to additional risks and costs should the market move against it. Such market conditions could mean that Investors could, in certain circumstances, face minimal or no returns, or may even suffer a loss on such investments.

The investment risk will be measured using quantitative techniques. The investment risk of using derivatives is also incorporated in these quantitative techniques. For more information regarding e.g. the exposure calculation method, the maximum leverage or the expected levels of leverage as a result of the use of derivatives as well as a brief explanation as to the basis for such calculation, please consult APPENDIX III — RISK MANAGEMENT PROCESS.

Portfolio Manager The Management Company has appointed Robeco Hong Kong Ltd. as Portfolio Manager. Following such appointment, Robeco Hong Kong Ltd. is in charge of the day-to-day management of the assets of the Subfund. The agreement with Robeco Hong Kong Ltd. shall terminate immediately on the termination of the Management Company Services Agreement.

Base currency

EUR

Type of Currency Hedged Share Classes (H) Portfolio Hedge

Issue date

7 June 2004

Share Classes	Management fee	Service fee	Туре	Performance Fee	
				portion	
Regular share classes					
Class A	1.75%	0.20%	Accumulating	N/A	
Class AH	1.75%	0.20%	Accumulating	N/A	
Class A1	1.75%	0.20%	Distributing	N/A	
Class A1H	1.75%	0.20%	Distributing	N/A	
Class B	1.60%	0.20%	Distributing	N/A	
Class BH	1.60%	0.20%	Distributing	N/A	
Class D	1.60%	0.20%	Accumulating	N/A	
Class DH	1.60%	0.20%	Accumulating	N/A	
Class D2	1.75%	0.20%	Accumulating	N/A	
Class D2H	1.75%	0.20%	Accumulating	N/A	
Class D3	1.75%	0.20%	Distributing	N/A	
Class D3H	1.75%	0.20%	Distributing	N/A	
Class E	1.60%	0.20%	Distributing	N/A	
Class EH	1.60%	0.20%	Distributing	N/A	
Class M	2.00%	0.20%	Accumulating	N/A	
Class MB	2.00%	0.20%	Distributing	N/A	
Class MBH	2.00%	0.20%	Distributing	N/A	

January 2023 196 / 1075

Class MBx	2.00%	0.20%	Distributina	N/A
Class MBxH	2.00%	0.20%	Distributing	N/A
Class MH	2.00%	0.20%	Accumulating	N/A
Class M2	2.50%	0.20%	Accumulating	N/A
Class M2H	2.50%	0.20%	Accumulating	N/A
Class M3	2.50%	0.20%	Distributina	N/A
Class M3H	2.50%	0.20%	Distributing	N/A
Privileged share classes			<u> </u>	
Class C	0.80%	0.20%	Distributing	N/A
Class CH	0.80%	0.20%	Distributing	N/A
Class Cx	0.80%	0.20%	Distributing	N/A
Class CxH	0.80%	0.20%	Distributing	N/A
Class F	0.80%	0.20%	Accumulating	N/A
Class FH	0.80%	0.20%	Accumulating	N/A
Class G	0.80%	0.20%	Distributing	N/A
Class GH	0.80%	0.20%	Distributing	N/A
Institutional share classes				
Class I	0.85%	0.16%	Accumulating	N/A
Class IH	0.85%	0.16%	Accumulating	N/A
Class IB	0.85%	0.16%	Distributing	N/A
Class IBx	0.85%	0.16%	Distributing	N/A
Class IBH	0.85%	0.16%	Distributing	N/A
Class IBxH	0.85%	0.16%	Distributing	N/A
Class IE	0.85%	0.16%	Distributing	N/A
Class IM	1.00%	0.16%	Accumulating	N/A
Class IMB	1.00%	0.16%	Distributing	N/A
Class IMH	1.00%	0.16%	Accumulating	N/A
Class Z	0.00%	0.00%	Accumulating	N/A
Class ZH	0.00%	0.00%	Accumulating	N/A
Class ZB	0.00%	0.00%	Distributing	N/A
Class ZBH	0.00%	0.00%	Distributina	N/A

See Section 3.1 for a more detailed description of all Fees and Expenses.

January 2023 197 / 1075

g) Robeco Indian Equities

Investment policy

Objective

The aim of the Sub-fund is to provide long term capital growth while at the same time promoting certain ESG (i.e. Environmental, Social and corporate Governance) characteristics and integrating sustainability risks in the investment process.

Strategy

The Sub-fund will take exposure of at least two-thirds of its total assets to equities of companies incorporated or exercising a preponderant part of their economic activities in India.

The Sub-fund promotes environmental and/or social characteristics within the meaning of Article 8 of the Regulation (EU) 2019/2088 of 27 November 2019 on sustainability-related disclosures in the financial sector. The Sub-fund strives for economic results, while at the same time taking into account environmental, social and governance characteristics which are further explained in Appendix VIII.

The Sub-fund is actively managed. The majority of stocks selected will be components of the Benchmark, but stocks outside the Benchmark may be selected too. The Sub-fund can deviate substantially from the weightings of the Benchmark. The Sub-fund aims to outperform the Benchmark over the long run, whilst still controlling relative risk through the applications of limits (on countries, currencies and sectors) to the extent of deviation from the Benchmark. This will consequently limit the deviation of the performance relative to the Benchmark.

The Benchmark is a broad market weighted index that is not consistent with the environmental, social and governance characteristics promoted by the Sub-fund.

Financial Instruments and Investment Restrictions With due consideration given to the investment restrictions and to the extent permitted by the applicable legislation, the Sub-fund may invest in equities, convertible bonds, bonds, units of UCITS and/or other UCIs and derivatives to achieve the investment goals of the Sub-fund.

The Sub-fund may also invest in money market instruments, bank deposits (other than deposits at sight) and other eligible liquid assets for treasury purposes and in case of unfavourable market conditions.

The Sub-fund may hold up to 20% of its net assets in ancillary liquid assets (bank deposits at sight, such as cash held in current accounts). Under exceptionally unfavourable market conditions and if justified in the interest of the Shareholders, the Sub-fund may temporarily exceed the aforementioned limit for investment in ancillary liquid assets and other liquid instruments.

Except for a maximum of 10% of its net assets (as permitted by investment restriction I (2) in Appendix II), the Sub-fund will (without limiting the possibility to invest in compliance with its investment policy in assets referred to under investment restrictions I (1) c), d), e) and f)) only invest in transferable securities and money market instruments traded or listed on markets falling under investment restrictions I (1) a) and b).

Exchange traded and over-the-counter derivatives are permitted, including but not limited to futures, swaps and currency forwards. Whilst the Sub-fund may use derivatives extensively for investment purposes as well as for hedging and efficient portfolio management, it does not intend to utilize derivatives extensively for such purposes. The Sub-fund does not however use a specific derivatives strategy but will use derivatives non-extensively for investment purposes in accordance with its investment policies and for efficiently managing the investments of the Sub-fund.

The Sub-fund will not invest directly in:

- options, and
- swaptions.

Currency

The Sub-fund is exposed to the exchange rate movements of the currencies in which the assets of the Sub-fund are denominated.

Profile of the typical Investor

The Sub-fund is suitable for Investors who seek ESG considerations to be integrated as binding element in the investment process, while still seeking optimum returns. This Sub-fund is suitable for Investors who see funds as a convenient way of participating in capital market developments. It is also suitable for informed and/or experienced Investors wishing to attain defined investment objectives. The Sub-fund does not provide a capital guarantee. The Investor must be able to accept substantial volatility. This Subfund is suitable for Investors who can afford to set aside the capital for at least 5-7 years. It can

January 2023 198 / 1075



accommodate the investment objective of capital growth, income and/or portfolio diversification.

Please note that such information is provided for reference only and Investors should consider their own circumstances, including without limitation, their own risk tolerance level, financial circumstance, investment objective etc., before making any investment decisions. If in doubt, Investors should seek professional advice.

Risk profile of the Sub-fund

In emerging and less developed markets like India, the legal, judicial and regulatory infrastructure is still developing and there may be legal uncertainty both for local market participants and their overseas counterparts. These markets may carry higher risks for Investors who should therefore ensure that, before investing, they understand the risks involved and are satisfied that despite the substantial risk of loss of investment, their investment is suitable as part of their portfolio.

Also, the investments in equity of companies may involve risks (for example linked to transferable securities and stock markets), such as exchange rates and volatility risks. The Sub-fund's investments are subject to market fluctuations. No assurance can, therefore, be given that the Sub-fund's investment objective will be achieved. It cannot be guaranteed either that the value of a share in the Sub-fund will not fall below its value at the time of acquisition.

The sustainability risk profile can be split into different sustainability risk sources and expressed using five categories, ranging from (1) very low risk till (5) very high risk. The risk classification relates to both the probability and potential negative impact of sustainability risk on the portfolio return. The classification relates to the portfolio only: there is no comparison to any benchmark.

Robeco distinguishes between sustainability risk of companies and governments. For companies, there is a total risk classification, a classification of environmental risks, a classification of social risks, and a classification of governance risk. The classifications are based on a variety of Environmental, Social, and Governance (ESG) issues provided by a third party that is specialized in the assessment of sustainability risks. The classification provides an indication of the probability and potential impact of an ESG event in the period of one year.

Company Risk	Very Low	Low	Medium	High	Very High
Sustainability Risk (Overall)			Χ		
Environmental Risk		Χ			
Social Risk			Χ		
Governance Risk			Χ		

Robeco makes use of a climate risk metric provided by a third party specialized in climate risk. Based on a 1.5-degrees decarbonization pathway, the potential impact of climate transition risk is estimated. This is a reflection of the potential decarbonization costs for the next 80 years, of which the heavy point is estimated to be approximately in 15 years. This impact on return is compared to the market risk profile of the fund and turned into risk classification.

Company Risk	Very Low	Low	Medium	High	Very High
Climate Transition Risk		Χ			

Climate change leads to extreme weather events that may have a negative economic impact on investments. Based on a climate risk model provided by a third party specialized in climate risk, the physical risks that the portfolio is most vulnerable to are assessed. This Sub-fund's primary physical risks are (1) Coastal Flooding, (2) Extreme Precipitation, and (3) Fluvial Flooding.

Climate risk models are complex and surrounded by a high degree of uncertainty as result of assumptions and availability of data. As result, a change in the methodology may lead to a change in the risk classification. The climate risk model assesses the potential costs for decarbonizing for companies. Active

January 2023 199 / 1075

policies and ambitions of companies are not taken into account contrary to the 'ESG' scores that focus on policies and ambitions.

Risk considerations for the Subfund Investors should note that, in addition to the above mentioned risks, the Sub-fund may use derivatives as part of its investment strategy and such investments are inherently volatile and the Sub-fund could potentially be exposed to additional risks and costs should the market move against it. Such market conditions could mean that Investors could, in certain circumstances, face minimal or no returns, or may even suffer a loss on such investments.

The investment risk will be measured using quantitative techniques. The investment risk of using derivatives is also incorporated in these quantitative techniques. For more information regarding e.g. the exposure calculation method, the maximum leverage or the expected levels of leverage as a result of the use of derivatives as well as a brief explanation as to the basis for such calculation, please consult APPENDIX III — RISK MANAGEMENT PROCESS.

Risk considerations for the Subfund structure Due to the Sub-fund structure and the regulatory requirements of India, there is a risk that subscriptions and redemptions into the Sub-fund during a period of rising markets may negatively affect the Sub-fund's performance as the subscriptions and redemptions will result in a temporary increase in the Sub-fund's cash position.

Portfolio Manager The Management Company has appointed Robeco Hong Kong Ltd. as Portfolio Manager. Following such appointment, Robeco Hong Kong Ltd. is in charge of the day-to-day management of the assets of the Subfund. The agreement with Robeco Hong Kong Ltd. shall terminate immediately on the termination of the Management Company Services Agreement.

Base currency

EUR

Type of Currency Hedged Share Classes (H) NAV Hedge

Issue date

23 August 2010

Share Classes	Management fee	Service fee	Туре	Performance Fee portion
Regular share classes				
Class A	1.75%	0.26%	Accumulating	N/A
Class AH	1.75%	0.26%	Accumulating	N/A
Class A1	1.75%	0.26%	Distributing	N/A
Class A1H	1.75%	0.26%	Distributing	N/A
Class B	1.60%	0.26%	Distributing	N/A
Class BH	1.60%	0.26%	Distributing	N/A
Class Bx	1.60%	0.26%	Distributing	N/A
Class BxH	1.60%	0.26%	Distributing	N/A
Class D	1.60%	0.26%	Accumulating	N/A
Class DH	1.60%	0.26%	Accumulating	N/A
Class D2	1.75%	0.26%	Accumulating	N/A
Class D2H	1.75%	0.26%	Accumulating	N/A
Class D3	1.75%	0.26%	Distributing	N/A
Class D3H	1.75%	0.26%	Distributing	N/A
Class E	1.60%	0.26%	Distributing	N/A
Class EH	1.60%	0.26%	Distributing	N/A
Class M	2.00%	0.26%	Accumulating	N/A
Class MH	2.00%	0.26%	Accumulating	N/A
Class M2	2.50%	0.26%	Accumulating	N/A
Class M2H	2.50%	0.26%	Accumulating	N/A
Class M3	2.50%	0.26%	Distributing	N/A
Class M3H	2.50%	0.26%	Distributing	N/A
Privileged share classes				
Class C	0.75%	0.26%	Distributing	N/A
Class CH	0.75%	0.26%	Distributing	N/A

January 2023 200 / 1075

Class Cx	0.75%	0.26%	Distributing	N/A	
Class CxH	0.75%	0.26%	Distributing	N/A	
Class F	0.75%	0.26%	Accumulating	N/A	
Class FH	0.75%	0.26%	Accumulating	N/A	
Class G	0.75%	0.26%	Distributing	N/A	
Class GH	0.75%	0.26%	Distributing	N/A	
Institutional share cla	asses				
Class I	0.80%	0.22%	Accumulating	N/A	
Class IH	0.80%	0.22%	Accumulating	N/A	
Class IB	0.80%	0.22%	Distributing	N/A	
Class IBx	0.80%	0.22%	Distributing	N/A	
Class IBH	0.80%	0.22%	Distributing	N/A	
Class IBxH	0.80%	0.22%	Distributing	N/A	
Class IE	0.80%	0.22%	Distributing	N/A	
Class IM	1.00%	0.22%	Accumulating	N/A	
Class IMH	1.00%	0.22%	Accumulating	N/A	
Class Z	0.00%	0.00%	Accumulating	N/A	
Class ZH	0.00%	0.00%	Accumulating	N/A	•
Class ZB	0.00%	0.00%	Distributing	N/A	
Class ZBH	0.00%	0.00%	Distributing	N/A	

In the past, the Sub-fund Robeco Indian Equities did not invest directly in India but invested via Robeco Indian Equities (Mauritius) Ltd., a wholly-owned subsidiary of the Company. The operating costs of the Mauritian Subsidiary, including the fees for the Mauritian Administrator, were borne by the Management Company. As of March 2017, the Sub-fund Robeco Indian Equities invests directly in Indian Equities. The Mauritian Subsidiary is being liquidated. The costs hereof are born by the Management Company.

See Section 3.1 for a more detailed description of all Fees and Expenses.

January 2023 201 / 1075

h) Robeco Asian Stars Equities

Investment policy

Objective

The aim of the Sub-fund is to provide long term capital growth while at the same time promoting certain ESG (i.e. Environmental, Social and corporate Governance) characteristics and integrating sustainability risks in the investment process.

Strategy

The Sub-fund will take exposure of at least two thirds of its total assets to equities of companies incorporated in Asia or exercising a preponderant part of their economic activities in that region.

The portfolio of the Sub-fund is constructed via bottom-up and valuation oriented stock selection. The Sub-fund has a focused, regionally concentrated, portfolio however it is well diversified in terms of the number of holdings (typically containing 30-60 names). The reference to "Stars" in the name of the Sub-fund refers to an approach whereby only the most attractive companies (in terms of actual and/or potential capital gains and/or generation of income and/or growth) are selected.

The Sub-fund promotes environmental and/or social characteristics within the meaning of Article 8 of the Regulation (EU) 2019/2088 of 27 November 2019 on sustainability-related disclosures in the financial sector. The Sub-fund strives for economic results, while at the same time taking into account environmental, social and governance characteristics which are further explained in Appendix VIII.

The Sub-fund is actively managed. The majority of stocks selected will be components of the Benchmark, but stocks outside the Benchmark may be selected too. The Sub-fund can deviate substantially from the weightings of the Benchmark. The Sub-fund aims to outperform the Benchmark over the long run, whilst still controlling relative risk through the applications of limits (on VaR Ratio) to the extent of deviation from the Benchmark. This will consequently limit the deviation of the performance relative to the Benchmark.

The Benchmark is a broad market weighted index that is not consistent with the environmental, social and governance characteristics promoted by the Sub-fund.

Financial Instruments and Investment Restrictions With due consideration given to the investment restrictions and to the extent permitted by the applicable legislation, the Sub-fund may invest in equities, convertible bonds, securities issued and/or guaranteed by government, public or local authority with a minimum rating of investment grade, non-government bonds, units of UCITS and/or other UCIs and derivatives to achieve the investment goals of the Sub-fund.

The Sub-fund may also invest in money market instruments, bank deposits (other than deposits at sight) and other eligible liquid assets for treasury purposes and in case of unfavourable market conditions.

The Sub-fund may hold up to 20% of its net assets in ancillary liquid assets (bank deposits at sight, such as cash held in current accounts). Under exceptionally unfavourable market conditions and if justified in the interest of the Shareholders, the Sub-fund may temporarily exceed the aforementioned limit for investment in ancillary liquid assets and other liquid instruments.

For the purpose of gaining exposure to shares of companies of the People's Republic of China ("PRC") listed in China, the Sub-fund may invest up to 30% of its net assets in China A-shares (via RQFII and/or QFII and/or Stock Connect programmes) and China B-shares issued by companies in the PRC and listed on PRC stock exchanges. At least one month's prior notice will be given to Investors if the Sub-fund intends to invest more than 30% of its net assets in China A-shares and China B-shares and the Prospectus will be updated accordingly.

Exchange traded and over-the-counter derivatives are permitted, including but not limited to futures, swaps and currency forwards. Whilst the Sub-fund may use derivatives extensively for investment purposes as well as for hedging and efficient portfolio management, it does not intend to utilize derivatives extensively for such purposes. The Sub-fund does not however use a specific derivatives strategy but will use derivatives non-extensively for investment purposes in accordance with its investment policies and for efficiently managing the investments of the Sub-fund.

The Sub-fund will not invest directly in:

- options, and
- swaptions.

January 2023 202 / 1075



Currency

The Sub-fund is exposed to the exchange rate movements of the currencies in which the assets of the Sub-fund are denominated. For the management of the Sub-fund, expectations of currency returns will be taken into consideration when making country allocations/stock selection decisions.

Profile of the typical Investor

The Sub-fund is suitable for Investors who seek ESG considerations to be integrated as binding element in the investment process, while still seeking optimum returns. This Sub-fund is suitable for Investors who see funds as a convenient way of participating in capital market developments. It is also suitable for informed and/or experienced Investors wishing to attain defined investment objectives. The Sub-fund does not provide a capital guarantee. The Investor must be able to accept volatility. This Sub-fund is suitable for Investors who can afford to set aside the capital for at least 5-7 years. It can accommodate the investment objective of capital growth, income and/or portfolio diversification.

Please note that such information is provided for reference only and Investors should consider their own circumstances, including without limitation, their own risk tolerance level, financial circumstance, investment objective etc., before making any investment decisions. If in doubt, Investors should seek professional advice.

Risk profile of the Sub-fund

In emerging and less developed markets the legal, judicial and regulatory infrastructure is still developing and there may be legal uncertainty both for local market participants and their overseas counterparts. Some markets may carry higher risks for Investors who should therefore ensure that, before investing, they understand the risks involved and are satisfied that despite the substantial risk of loss of investment, their investment is suitable as part of their portfolio.

Also, the investments in equity of companies may involve risks (for example linked to transferable securities and stock markets), such as exchange rates and volatility risks. The Sub-fund's investments are subject to market fluctuations. No assurance can, therefore, be given that the Sub-fund's investment objective will be achieved. It cannot be guaranteed either that the value of a Share in the Sub-fund will not fall below its value at the time of acquisition.

This Sub-fund might invest in China A-shares. Investments in China A-shares carry increased risks, most notably liquidity and credit risks. For further information on these risks, Investors should refer to the heading "Chinese markets risks" under "Section 4 — Risk Considerations" above.

The sustainability risk profile can be split into different sustainability risk sources and expressed using five categories, ranging from (1) very low risk till (5) very high risk. The risk classification relates to both the probability and potential negative impact of sustainability risk on the portfolio return. The classification relates to the portfolio only: there is no comparison to any benchmark.

Robeco distinguishes between sustainability risk of companies and governments. For companies, there is a total risk classification, a classification of environmental risks, a classification of social risks, and a classification of governance risk. The classifications are based on a variety of Environmental, Social, and Governance (ESG) issues provided by a third party that is specialized in the assessment of sustainability risks. The classification provides an indication of the probability and potential impact of an ESG event in the period of one year.

Company Risk	Very Low	Low	Medium	High	Very High
Sustainability Risk (Overall)			Χ		
Environmental Risk		Χ			
Social Risk			Χ		
Governance Risk			Χ		

Robeco makes use of a climate risk metric provided by a third party specialized in climate risk. Based on a 1.5-degrees decarbonization pathway, the potential impact of climate transition risk is estimated. This is a reflection of the potential decarbonization costs for the next 80 years, of which

January 2023 203 / 1075

the heavy point is estimated to be approximately in 15 years. This impact on return is compared to the market risk profile of the fund and turned into risk classification.

Company Risk	Very Low	Low	Medium	High	Very High
Climate Transition Risk	Χ				

Climate change leads to extreme weather events that may have a negative economic impact on investments. Based on a climate risk model provided by a third party specialized in climate risk, the physical risks that the portfolio is most vulnerable to are assessed. This Sub-fund's primary physical risks are (1) Coastal Flooding, (2) Extreme Heat, and (3) Tropical Cyclone.

Climate risk models are complex and surrounded by a high degree of uncertainty as result of assumptions and availability of data. As result, a change in the methodology may lead to a change in the risk classification. The climate risk model assesses the potential costs for decarbonizing for companies. Active policies and ambitions of companies are not taken into account contrary to the 'ESG' scores that focus on policies and ambitions.

Risk considerations for the Sub-fund

Investors should note that, in addition to the above mentioned risks, the Sub-fund may use derivatives as part of its investment strategy and such investments are inherently volatile and the Sub-fund could potentially be exposed to additional risks and costs should the market move against it. Such market conditions could mean that Investors could, in certain circumstances, face minimal or no returns, or may even suffer a loss on such investments.

The investment risk will be measured using quantitative techniques. The investment risk of using derivatives is also incorporated in these quantitative techniques. For more information regarding e.g. the exposure calculation method, the maximum leverage or the expected levels of leverage as a result of the use of derivatives as well as a brief explanation as to the basis for such calculation, please consult APPENDIX III — RISK MANAGEMENT PROCESS.

Portfolio Manager

The Management Company has appointed Robeco Hong Kong Ltd. as Portfolio Manager. Robeco Hong Kong Ltd. is in charge of the day-to-day management of the assets of the Sub-fund. The agreement with Robeco Hong Kong Ltd. shall terminate immediately on termination of the Management Company Services Agreement.

Base currency

USD

Type of Currency Hedged Share Classes (H)

Portfolio Hedge

Issue date

18 March 2011

Share Classes	Management fee	Service fee	Туре	Performance Fee portion	
Regular share classes					
Class A	1.75%	0.20%	Accumulating	15%	
Class AH	1.75%	0.20%	Accumulating	15%	
Class A1	1.75%	0.20%	Distributing	15%	
Class A1H	1.75%	0.20%	Distributing	15%	
Class B	1.50%	0.20%	Distributing	15%	
Class BH	1.50%	0.20%	Distributing	15%	
Class Bx	1.50%	0.20%	Distributing	15%	
Class BxH	1.50%	0.20%	Distributing	15%	
Class D	1.50%	0.20%	Accumulating	15%	
Class DH	1.50%	0.20%	Accumulating	15%	
Class DL	1.75%	0.20%	Accumulating	N/A	
Class DHL	1.75%	0.20%	Accumulating	N/A	
Class D2	1.75%	0.20%	Accumulating	15%	
Class D2H	1.75%	0.20%	Accumulating	15%	

January 2023 204 / 1075

01 00	1.750/	0.000/	51.11.11	150/	
Class D3	1.75%	0.20%	Distributing	15%	
Class D3H	1.75%	0.20%	Distributing	15%	
Class E	1.50%	0.20%	Distributing	15%	
Class EH	1.50%	0.20%	Distributing	15%	
Class M	2.00%	0.20%	Accumulating	15%	
Class MH	2.00%	0.20%	Accumulating	15%	
Class ML	2.00%	0.20%	Accumulating	N/A	
Class M2	2.50%	0.20%	Accumulating	15%	
Class M2H	2.50%	0.20%	Accumulating	15%	
Class M3	2.50%	0.20%	Distributing	15%	
Class M3H	2.50%	0.20%	Distributing	15%	
Privileged share classes			g		
Class C	0.75%	0.20%	Distributing	15%	
Class CH	0.75%	0.20%	Distributing	15%	
Class Cx	0.75%	0.20%	Distributing	15%	
Class CxH	0.75%	0.20%	Distributing	15%	
Class F	0.75%	0.20%	Accumulating	15%	
Class FH	0.75%	0.20%	Accumulating	15%	
Class FL	0.95%	0.20%	Accumulating	N/A	
Class G	0.75%	0.20%	Distributing	15%	
Class GH	0.75%	0.20%	Distributing	15%	
Institutional share classes					
Class I	0.80%	0.16%	Accumulating	15%	
Class IH	0.80%	0.16%	Accumulating	15%	
Class IB	0.80%	0.16%	Distributing	15%	
Class IBx	0.80%	0.16%	Distributing	15%	
Class IBH	0.80%	0.16%	Distributing	15%	
Class IBxH	0.80%	0.16%	Distributing	15%	
Class IE	0.80%	0.16%	Distributing	15%	
Class IL	1.00%	0.16%	Accumulating	N/A	
Class K	1.00%	0.16%	Accumulating	N/A	
Class KH	1.00%	0.16%	Accumulating	N/A	
Class KE	1.00%	0.16%	Distributing	N/A	
Class Z	0.00%	0.00%	Accumulating	N/A	
Class ZH	0.00%	0.00%	Accumulating	N/A	
Class ZB	0.00%	0.00%	Distributing	N/A	
Class ZBH	0.00%	0.00%	Distributing	N/A	
			J		

In addition, the Management Company is entitled to charge a Performance Fee to the applicable Share Classes of this Sub-fund. The Index is the MSCI AC Asia ex. Japan-net.

For further details, please consult Section 3.1 Fees and Expenses and APPENDIX V — PERFORMANCE FEE. Please see above the Performance Fee portion.

January 2023 205 / 1075

i) Robeco Sustainable Asian Stars Equities

Investment policy

Objective

The aim of the Sub-fund is to provide long term capital growth while at the same time aiming for a better sustainability profile compared to the Benchmark by promoting certain ESG (i.e. Environmental, Social and corporate Governance) characteristics and integrating sustainability risks in the investment process. The Sub-fund also aims for an improved environmental footprint compared to the Benchmark.

Strategy

The Sub-fund will take exposure of at least two thirds of its total assets to equities of companies incorporated in Asia or exercising a preponderant part of their economic activities in that region.

The portfolio of the Sub-fund is constructed via bottom-up and valuation oriented stock selection. The Sub-fund has a focused, regionally concentrated, portfolio however it is well diversified in terms of the number of holdings (typically containing 30-60 names). The reference to "Stars" in the name of the Sub-fund refers to an approach whereby only the most attractive companies (in terms of actual and/or potential capital gains and/or generation of income and/or growth) are selected.

The Sub-fund promotes environmental and/or social characteristics within the meaning of Article 8 of the Regulation (EU) 2019/2088 of 27 November 2019 on sustainability-related disclosures in the financial sector. The Sub-fund strives for economic results, while at the same time taking into account environmental, social and governance characteristics which are further explained in Appendix VIII.

The Sub-fund is actively managed. The majority of stocks selected will be components of the Benchmark, but stocks outside the Benchmark may be selected too. The Sub-fund can deviate substantially from the weightings of the Benchmark. The Sub-fund aims to outperform the Benchmark over the long run, whilst still controlling relative risk through the applications of limits (on VaR Ratio) to the extent of deviation from the Benchmark. This will consequently limit the deviation of the performance relative to the Benchmark.

The Benchmark is a broad market weighted index that is not consistent with the environmental, social and governance characteristics promoted by the Sub-fund.

Financial instruments and Investment Restrictions With due consideration given to the investment restrictions and to the extent permitted by the applicable legislation, the Sub-fund may invest in equities, convertible bonds, securities issued and/or guaranteed by government, public or local authority with a minimum rating of investment grade, non-government bonds and derivatives to achieve the investment goals of the Sub-fund.

The Sub-fund may also invest in money market instruments, bank deposits (other than deposits at sight) and other eligible liquid assets for treasury purposes and in case of unfavourable market conditions.

The Sub-fund may hold up to 20% of its net assets in ancillary liquid assets (bank deposits at sight, such as cash held in current accounts). Under exceptionally unfavourable market conditions and if justified in the interest of the Shareholders, the Sub-fund may temporarily exceed the aforementioned limit for investment in ancillary liquid assets and other liquid instruments.

For the purpose of gaining exposure to shares of companies of the People's Republic of China ("PRC") listed in China, the Sub-fund may invest up to 30% of its net assets in China A-shares (via RQFII and/or QFII and/or Stock Connect programmes) and China B-shares issued by companies in the PRC and listed on PRC stock exchanges. At least one month's prior notice will be given to Investors if the Sub-fund intends to invest more than 30% of its net assets in China A-shares and China B-shares and the Prospectus will be updated accordingly.

Exchange traded and over-the-counter derivatives are permitted, including but not limited to futures, swaps and currency forwards. Whilst the Sub-fund may use derivatives extensively for investment purposes as well as for hedging and efficient portfolio management, it does not intend to utilize derivatives extensively for such purposes. The Sub-fund does not however use a specific derivatives strategy but will use derivatives non-extensively for investment purposes in accordance with its investment policies and for efficiently managing the investments of the Sub-fund.

The Sub-fund will not invest directly in:

- options, and
- swaptions.

January 2023 206 / 1075



Currency

The Sub-fund is exposed to the exchange rate movements of the currencies in which the assets of the Sub-fund are denominated. For the management of the Sub-fund, expectations of currency returns will be taken into consideration when making country allocations/stock selection decisions.

Profile of the typical Investor

The Sub-fund is suitable for Investors who want ESG considerations to be integrated as binding element in the investment process, but also to make a contribution to an environmental objective e.g. environmental footprint reduction, in addition to creating returns. It is also suitable for informed and/or experienced Investors wishing to attain defined investment objectives. The Sub-fund does not provide a capital guarantee. The Investor must be able to accept volatility. This Sub-fund is suitable for Investors who can afford to set aside the capital for at least 5-7 years. It can accommodate the investment objective of capital growth, income and/or portfolio diversification.

Please note that such information is provided for reference only and Investors should consider their own circumstances, including without limitation, their own risk tolerance level, financial circumstance, investment objective etc., before making any investment decisions. If in doubt, Investors should seek professional advice.

Risk profile of the Sub-fund

In emerging and less developed markets the legal, judicial and regulatory infrastructure is still developing and there may be legal uncertainty both for local market participants and their overseas counterparts. Some markets may carry higher risks for Investors who should therefore ensure that, before investing, they understand the risks involved and are satisfied that despite the substantial risk of loss of investment, their investment is suitable as part of their portfolio.

Also, the investments in equity of companies may involve risks (for example linked to transferable securities and stock markets), such as exchange rates and volatility risks. The Sub-fund's investments are subject to market fluctuations. No assurance can, therefore, be given that the Sub-fund's investment objective will be achieved. It cannot be guaranteed either that the value of a Share in the Sub-fund will not fall below its value at the time of acquisition.

This Sub-fund might invest in China A-shares. Investments in China A-shares carry increased risks, most notably liquidity and credit risks. For further information on these risks, Investors should refer to the heading "Chinese markets risks" under "Section 4 — Risk Considerations" above.

The sustainability risk profile can be split into different sustainability risk sources and expressed using five categories, ranging from (1) very low risk till (5) very high risk. The risk classification relates to both the probability and potential negative impact of sustainability risk on the portfolio return. The classification relates to the portfolio only: there is no comparison to any benchmark.

Robeco distinguishes between sustainability risk of companies and governments. For companies, there is a total risk classification, a classification of environmental risks, a classification of social risks, and a classification of governance risk. The classifications are based on a variety of Environmental, Social, and Governance (ESG) issues provided by a third party that is specialized in the assessment of sustainability risks. The classification provides an indication of the probability and potential impact of an ESG event in the period of one year.

Company Risk	Very Low	Low	Medium	High	Very High
Sustainability Risk (Overall)			X		
Environmental Risk	Χ				
Social Risk			Χ		
Governance Risk			Χ		

Robeco makes use of a climate risk metric provided by a third party specialized in climate risk. Based on a 1.5-degrees decarbonization pathway, the potential impact of climate transition risk is estimated. This is a reflection of the potential decarbonization costs for the next 80 years, of which the heavy point is estimated to be approximately in 15 years. This impact on return is compared to the market risk profile of the fund and turned into risk classification.

January 2023 207 / 1075

Company Risk	Very Low	Low	Medium	High	Very High
Climate Transition Risk	Χ				

Climate change leads to extreme weather events that may have a negative economic impact on investments. Based on a climate risk model provided by a third party specialized in climate risk, the physical risks that the portfolio is most vulnerable to are assessed. This Sub-fund's primary physical risks are (1) Extreme Heat, (2) Coastal Flooding, and (3) Tropical Cyclone.

Climate risk models are complex and surrounded by a high degree of uncertainty as result of assumptions and availability of data. As result, a change in the methodology may lead to a change in the risk classification. The climate risk model assesses the potential costs for decarbonizing for companies. Active policies and ambitions of companies are not taken into account contrary to the 'ESG' scores that focus on policies and ambitions.

Risk considerations for the Subfund Investors should note that, in addition to the above mentioned risks, the Sub-fund may use derivatives as part of its investment strategy and such investments are inherently volatile and the Sub-fund could potentially be exposed to additional risks and costs should the market move against it. Such market conditions could mean that Investors could, in certain circumstances, face minimal or no returns, or may even suffer a loss on such investments.

The investment risk will be measured using quantitative techniques. The investment risk of using derivatives is also incorporated in these quantitative techniques. For more information regarding e.g. the exposure calculation method, the maximum leverage or the expected levels of leverage as a result of the use of derivatives as well as a brief explanation as to the basis for such calculation, please consult APPENDIX III — RISK MANAGEMENT PROCESS.

Portfolio Manager The Management Company has appointed Robeco Hong Kong Ltd. as Portfolio Manager. Robeco Hong Kong Ltd. is in charge of the day-to-day management of the assets of the Sub-fund. The agreement with Robeco Hong Kong Ltd. shall terminate immediately on termination of the Management Company Services Agreement.

Base currency

USD

Type of Currency Hedged Share Classes (H) Portfolio Hedge

Issue date

30 March 2020

Share Classes	Management fee	Service fee	Туре	Performance Fee portion
Regular share classes				
Class A	1.75%	0.20%	Accumulating	15%
Class AH	1.75%	0.20%	Accumulating	15%
Class A1	1.75%	0.20%	Distributing	15%
Class A1H	1.75%	0.20%	Distributing	15%
Class B	1.50%	0.20%	Distributing	15%
Class BH	1.50%	0.20%	Distributing	15%
Class Bx	1.50%	0.20%	Distributing	15%
Class BxH	1.50%	0.20%	Distributing	15%
Class D	1.50%	0.20%	Accumulating	15%
Class DH	1.50%	0.20%	Accumulating	15%
Class DL	1.75%	0.20%	Accumulating	N/A
Class DHL	1.75%	0.20%	Accumulating	N/A
Class D2	1.75%	0.20%	Accumulating	15%
Class D2H	1.75%	0.20%	Accumulating	15%
Class D3	1.75%	0.20%	Distributing	15%
Class D3H	1.75%	0.20%	Distributing	15%
Class E	1.50%	0.20%	Distributing	15%
Class EH	1.50%	0.20%	Distributing	15%

January 2023 208 / 1075

Class M	2.00%	0.20%	Accumulating	15%	
Class MH	2.00%	0.20%	Accumulating	15%	
Class ML	2.00%	0.20%	Accumulating	N/A	
Class M2	2.50%	0.20%	Accumulating	15%	
Class M2H	2.50%	0.20%	Accumulating	15%	
Class M3	2.50%	0.20%	Distributing	15%	
Class M3H	2.50%	0.20%	Distributing	15%	
Privileged share class	es				
Class C	0.75%	0.20%	Distributing	15%	
Class CH	0.75%	0.20%	Distributing	15%	
Class Cx	0.75%	0.20%	Distributing	15%	
Class CxH	0.75%	0.20%	Distributing	15%	
Class F	0.75%	0.20%	Accumulating	15%	
Class FH	0.75%	0.20%	Accumulating	15%	
Class FL	0.95%	0.20%	Accumulating	N/A	
Class G	0.75%	0.20%	Distributing	15%	
Class GH	0.75%	0.20%	Distributing	15%	
Class S	0.75%	0.20%	Accumulating	15%	
Class SH	0.75%	0.20%	Accumulating	15%	
Class X	0.75%	0.20%	Accumulating	N/A	
Class XH	0.75%	0.20%	Accumulating	N/A	
Institutional share cla	sses				
Class I	0.80%	0.16%	Accumulating	15%	
Class IH	0.80%	0.16%	Accumulating	15%	
Class IB	0.80%	0.16%	Distributing	15%	
Class IBx	0.80%	0.16%	Distributing	15%	
Class IBH	0.80%	0.16%	Distributing	15%	
Class IBxH	0.80%	0.16%	Distributing	15%	
Class IE	0.80%	0.16%	Distributing	15%	
Class IL	1.00%	0.16%	Accumulating	N/A	
Class K	1.00%	0.16%	Accumulating	N/A	
Class KH	1.00%	0.16%	Accumulating	N/A	
Class KE	1.00%	0.16%	Distributing	N/A	
Class Y	0.80%	0.16%	Accumulating	N/A	
Class YH	0.80%	0.16%	Accumulating	N/A	
Class Z	0.00%	0.00%	Accumulating	N/A	
Class ZH	0.00%	0.00%	Accumulating	N/A	
Class ZB	0.00%	0.00%	Distributing	N/A	
Class ZBH	0.00%	0.00%	Distributing	N/A	

In addition, the Management Company is entitled to charge a Performance Fee to the applicable Share Classes of this Sub-fund. The Index is the MSCI AC Asia ex. Japan-net.

For further details, please consult Section 3.1 Fees and Expenses and APPENDIX V — PERFORMANCE FEE. Please see above the Performance Fee portion.

January 2023 209 / 1075

j) Robeco BP US Large Cap Equities

Investment policy

Objective

The aim of the Sub-fund is to provide long term capital growth while at the same time promoting certain ESG (i.e. Environmental, Social and corporate Governance) characteristics and integrating sustainability risks in the investment process.

Strategy

The Sub-fund will invest at least two-thirds of its total assets in equities of large cap companies incorporated or exercising a preponderant part of their economic activities in the United States. The Sub-fund will focus on investing in large cap companies that are undervalued and combine attractive valuation with a catalyst for change. The Sub-fund defines large cap companies as companies with a market capitalization of USD 2 billion or more.

The Sub-fund promotes environmental and/or social characteristics within the meaning of Article 8 of the Regulation (EU) 2019/2088 of 27 November 2019 on sustainability-related disclosures in the financial sector. The Sub-fund strives for economic results, while at the same time taking into account environmental, social and governance characteristics which are further explained in Appendix VIII.

The Sub-fund is actively managed. The majority of stocks selected will be components of the benchmark, but stocks outside the benchmark may be selected too. The investment policy is not constrained by a benchmark but the Sub-fund may use a benchmark for comparison purposes. The Sub-fund can deviate substantially from the issuer, country and sector weightings of the benchmark. There are no restrictions on the deviation from the benchmark.

The benchmark is a broad market weighted index that is not consistent with the environmental, social and governance characteristics promoted by the Sub-fund.

Financial Instruments and Investment Restrictions With due consideration given to the investment restrictions and to the extent permitted by the applicable legislation, the Sub-fund may invest in equities, convertible bonds, bonds, units of UCITS and/or other UCIs and derivatives to achieve the investment goals of the Sub-fund.

The Sub-fund may also invest in money market instruments, bank deposits (other than deposits at sight) and other eligible liquid assets for treasury purposes and in case of unfavourable market conditions.

The Sub-fund may hold up to 20% of its net assets in ancillary liquid assets (bank deposits at sight, such as cash held in current accounts). Under exceptionally unfavourable market conditions and if justified in the interest of the Shareholders, the Sub-fund may temporarily exceed the aforementioned limit for investment in ancillary liquid assets and other liquid instruments.

Exchange traded and over-the-counter derivatives are permitted, including but not limited to futures, swaps, options and currency forwards. Investors should be aware that the use of derivatives may result in increased volatility of the price of the Shares. Whilst the Sub-fund may use derivatives extensively for investment purposes as well as for hedging and efficient portfolio management, it does not intend to utilize derivatives extensively for such purposes. The Sub-fund does not however use a specific derivatives strategy but will use derivatives non-extensively for investment purposes in accordance with its investment policies and for efficiently managing the investments of the Sub-fund.

Currency

The Sub-fund is exposed to the exchange rate movements of the currencies in which the assets of the Sub-fund are denominated.

Profile of the typical Investor

The Sub-fund is suitable for Investors who seek ESG considerations to be integrated as binding element in the investment process, while still seeking optimum returns. This Sub-fund is suitable for Investors who see funds as a convenient way of participating in capital market developments. It is also suitable for informed and/or experienced Investors wishing to attain defined investment objectives. The Sub-fund does not provide a capital guarantee. The Investor must be able to accept volatility. This Sub-fund is suitable for Investors who can afford to set aside the capital for at least 5-7 years. It can accommodate the investment objective of capital growth, income and/or portfolio diversification.

Please note that such information is provided for reference only and Investors should consider their own circumstances, including without limitation, their own risk tolerance level, financial circumstance, investment objective etc., before making any investment decisions. If in doubt, Investors should seek professional advice.

January 2023 210 / 1075

Risk profile of the Sub-fund

The Sub-fund has exposure to a single country market, which increases potential volatility. The investments in equity of companies may involve risks (for example linked to transferable securities and stock markets), such as exchange rates and volatility risks. The Sub-fund's investments are subject to market fluctuations. No assurance can, therefore, be given that the Sub-fund's investment objective will be achieved. It cannot be guaranteed either that the value of a Share in the Sub-fund will not fall below its value at the time of acquisition.

The sustainability risk profile can be split into different sustainability risk sources and expressed using five categories, ranging from (1) very low risk till (5) very high risk. The risk classification relates to both the probability and potential negative impact of sustainability risk on the portfolio return. The classification relates to the portfolio only: there is no comparison to any benchmark.

Robeco distinguishes between sustainability risk of companies and governments. For companies, there is a total risk classification, a classification of environmental risks, a classification of social risks, and a classification of governance risk. The classifications are based on a variety of Environmental, Social, and Governance (ESG) issues provided by a third party that is specialized in the assessment of sustainability risks. The classification provides an indication of the probability and potential impact of an ESG event in the period of one year.

Company Risk	Very Low	Low	Medium	High	Very High
Sustainability Risk (Overall)			Χ		
Environmental Risk		Χ			
Social Risk			Χ		
Governance Risk		Χ			

Robeco makes use of a climate risk metric provided by a third party specialized in climate risk. Based on a 1.5-degrees decarbonization pathway, the potential impact of climate transition risk is estimated. This is a reflection of the potential decarbonization costs for the next 80 years, of which the heavy point is estimated to be approximately in 15 years. This impact on return is compared to the market risk profile of the fund and turned into risk classification.

Company Risk	Very Low	Low	Medium	High	Very High
Climate Transition Risk		Χ			

Climate change leads to extreme weather events that may have a negative economic impact on investments. Based on a climate risk model provided by a third party specialized in climate risk, the physical risks that the portfolio is most vulnerable to are assessed. This Sub-fund's primary physical risks are (1) Extreme Heat, (2) Coastal Flooding, and (3) Tropical Cyclone.

Climate risk models are complex and surrounded by a high degree of uncertainty as result of assumptions and availability of data. As result, a change in the methodology may lead to a change in the risk classification. The climate risk model assesses the potential costs for decarbonizing for companies. Active policies and ambitions of companies are not taken into account contrary to the 'ESG' scores that focus on policies and ambitions.

Risk considerations for the Subfund Investors should note that, in addition to the above mentioned risks, the Sub-fund may use derivatives as part of its investment strategy and such investments are inherently volatile and the Sub-fund could potentially be exposed to additional risks and costs should the market move against it. Such market conditions could mean that Investors could, in certain circumstances, face minimal or no returns, or may even suffer a loss on such investments.

The investment risk will be measured using quantitative techniques. The investment risk of using derivatives is also incorporated in these quantitative techniques. For more information regarding e.g. the exposure calculation method, the maximum leverage or the expected levels of leverage as a result of the

January 2023 211 / 1075

	use of derivatives as well as a brief explanation as to the basis for such calculation, please consult APPENDIX III — RISK MANAGEMENT PROCESS.
Portfolio Manager	The Management Company has appointed Boston Partners Global Investors Inc. as Portfolio Manager. Boston Partners Global Investors Inc. is in charge of the day-to-day management of the assets of the Subfund. The agreement with Boston Partners Global Investors Inc. shall terminate immediately on termination of the Management Company Services Agreement. The reference to "BP" in the name of the Sub-fund is to "Boston Partners" which is a short name of Boston Partners Global Investors Inc.
Base currency	USD
Type of Currency Hedged Share Classes (H)	NAV Hedge

Issue date 4 January 2010

Claura Claura	Managanak	Complete for	Т	Performance Fee
Share Classes	Management fee	Service fee	Туре	portion
Regular share classes				
Class A	1.50%	0.16%	Accumulating	N/A
Class AH	1.50%	0.16%	Accumulating	N/A
Class A1	1.50%	0.16%	Distributing	N/A
Class A1H	1.50%	0.16%	Distributing	N/A
Class B	1.25%	0.16%	Distributing	N/A
Class BH	1.25%	0.16%	Distributing	N/A
Class D	1.25%	0.16%	Accumulating	N/A
Class DH	1.25%	0.16%	Accumulating	N/A
Class D2	1.50%	0.16%	Accumulating	N/A
Class D2H	1.50%	0.16%	Accumulating	N/A
Class D3	1.50%	0.16%	Distributing	N/A
Class D3H	1.50%	0.16%	Distributing	N/A
Class E	1.25%	0.16%	Distributing	N/A
Class EH	1.25%	0.16%	Distributing	N/A
Class M	2.00%	0.16%	Accumulating	N/A
Class MB	2.00%	0.16%	Distributing	N/A
Class MH	2.00%	0.16%	Accumulating	N/A
Class M2	2.50%	0.16%	Accumulating	N/A
Class M2H	2.50%	0.16%	Accumulating	N/A
Class M3	2.50%	0.16%	Distributing	N/A
Class M3H	2.50%	0.16%	Distributing	N/A
Privileged share classe	S		<u> </u>	
Class C	0.63%	0.16%	Distributing	N/A
Class CH	0.63%	0.16%	Distributing	N/A
Class Cx	0.63%	0.16%	Distributing	N/A
Class CxH	0.63%	0.16%	Distributing	N/A
Class F	0.63%	0.16%	Accumulating	N/A
Class FH	0.63%	0.16%	Accumulating	N/A
Class F2	0.63%	0.16%	Accumulating	N/A
Class F2H	0.63%	0.16%	Accumulating	N/A
Class G	0.63%	0.16%	Distributing	N/A
Class GH	0.63%	0.16%	Distributing	N/A
Institutional share clas	ises		V	
Class I	0.65%	0.12%	Accumulating	N/A
Class IH	0.65%	0.12%	Accumulating	N/A
Class IB	0.65%	0.12%	Distributing	N/A
Class IBx	0.65%	0.12%	Distributing	N/A
Class IBH	0.65%	0.12%	Distributing	N/A
Class IBxH	0.65%	0.12%	Distributing	N/A
Class IE	0.65%	0.12%	Distributing	N/A
Class IEH	0.65%	0.12%	Distributing	N/A
Class Z	0.00%	0.00%	Accumulating	N/A

January 2023 212 / 1075

Class ZH	0.00%	0.00%	Accumulating	N/A	
Class ZB	0.00%	0.00%	Distributing	N/A	
Class ZBH	0.00%	0.00%	Distributing	N/A	

See Section 3.1 for a more detailed description of all Fees and Expenses.

January 2023 213 / 1075

k) Robeco BP US Select Opportunities Equities

Investment policy

Objective

The aim of the Sub-fund is to provide long term capital growth while at the same time promoting certain ESG (i.e. Environmental, Social and corporate Governance) characteristics and integrating sustainability risks in the investment process.

Strategy

The Sub-fund will take at least two-thirds of its total assets in equities of mid cap companies incorporated or exercising a preponderant part of their economic activities in the United States. The Sub-fund will focus on investing in mid cap companies that are undervalued and combine attractive valuation with a catalyst for change. The Sub-fund defines mid cap companies as companies with a market capitalization of USD 750 million or more.

The Sub-fund promotes environmental and/or social characteristics within the meaning of Article 8 of the Regulation (EU) 2019/2088 of 27 November 2019 on sustainability-related disclosures in the financial sector. The Sub-fund strives for economic results, while at the same time taking into account environmental, social and governance characteristics which are further explained in Appendix VIII.

The Sub-fund could use a covered-call strategy to generate additional income. Investors should be aware that the use of derivatives may result in increased volatility of the price of the Shares.

The Sub-fund is actively managed. The majority of stocks selected will be components of the benchmark, but stocks outside the benchmark may be selected too. The investment policy is not constrained by a benchmark but the Sub-fund may use a benchmark for comparison purposes. The Sub-fund can deviate substantially from the issuer, country and sector weightings of the benchmark. There are no restrictions on the deviation from the benchmark.

The benchmark is a broad market weighted index that is not consistent with the environmental, social and governance characteristics promoted by the Sub-fund.

Financial Instruments and Investment Restrictions With due consideration given to the investment restrictions and to the extent permitted by the applicable legislation, the Sub-fund may invest in equities, convertible bonds, bonds, units of UCITS and/or other UCIs and derivatives to achieve the investment goals of the Sub-fund.

The Sub-fund may also invest in money market instruments, bank deposits (other than deposits at sight) and other eligible liquid assets for treasury purposes and in case of unfavourable market conditions.

The Sub-fund may hold up to 20% of its net assets in ancillary liquid assets (bank deposits at sight, such as cash held in current accounts). Under exceptionally unfavourable market conditions and if justified in the interest of the Shareholders, the Sub-fund may temporarily exceed the aforementioned limit for investment in ancillary liquid assets and other liquid instruments.

Exchange traded and over-the-counter derivatives are permitted, including but not limited to futures, swaps, options and currency forwards. Whilst the Sub-fund may use derivatives extensively for investment purposes as well as for hedging and efficient portfolio management, it does not intend to utilize derivatives extensively for such purposes.

Currency

The Sub-fund is exposed to the exchange rate movements of the currencies in which the assets of the Sub-fund are denominated.

Profile of the typical Investor

The Sub-fund is suitable for Investors who seek ESG considerations to be integrated as binding element in the investment process, while still seeking optimum returns. This Sub-fund is suitable for Investors who see funds as a convenient way of participating in capital market developments. It is also suitable for informed and/or experienced Investors wishing to attain defined investment objectives. The Subfund does not provide a capital guarantee. The Investor must be able to accept volatility. This Sub-fund is suitable for Investors who can afford to set aside the capital for at least 5-7 years. It can accommodate the investment objective of capital growth, income and/or portfolio diversification.

Please note that such information is provided for reference only and Investors should consider their own circumstances, including without limitation, their own risk tolerance level, financial circumstance, investment objective etc., before making any investment decisions. If in doubt, Investors should seek professional advice.

January 2023 214 / 1075

Risk profile of the Sub-fund

The Sub-fund has exposure to a single country market, which increases potential volatility. The investments in equity of companies may involve risks (for example linked to transferable securities and stock markets), such as exchange rates and volatility risks. The Sub-fund's investments are subject to market fluctuations. No assurance can, therefore, be given that the Sub-fund's investment objective will be achieved. It cannot be guaranteed either that the value of a Share in the Sub-fund will not fall below its value at the time of acquisition.

The sustainability risk profile can be split into different sustainability risk sources and expressed using five categories, ranging from (1) very low risk till (5) very high risk. The risk classification relates to both the probability and potential negative impact of sustainability risk on the portfolio return. The classification relates to the portfolio only: there is no comparison to any benchmark.

Robeco distinguishes between sustainability risk of companies and governments. For companies, there is a total risk classification, a classification of environmental risks, a classification of social risks, and a classification of governance risk. The classifications are based on a variety of Environmental, Social, and Governance (ESG) issues provided by a third party that is specialized in the assessment of sustainability risks. The classification provides an indication of the probability and potential impact of an ESG event in the period of one year.

Company Risk	Very Low	Low	Medium	High	Very High
Sustainability Risk (Overall)			Χ		
Environmental Risk		Χ			
Social Risk			Χ		
Governance Risk		Χ			

Robeco makes use of a climate risk metric provided by a third party specialized in climate risk. Based on a 1.5-degrees decarbonization pathway, the potential impact of climate transition risk is estimated. This is a reflection of the potential decarbonization costs for the next 80 years, of which the heavy point is estimated to be approximately in 15 years. This impact on return is compared to the market risk profile of the fund and turned into risk classification.

Company Risk	Very Low	Low	Medium	High	Very High
Climate Transition Risk	Х				

Climate change leads to extreme weather events that may have a negative economic impact on investments. Based on a climate risk model provided by a third party specialized in climate risk, the physical risks that the portfolio is most vulnerable to are assessed. This Sub-fund's primary physical risks are (1) Extreme Heat, (2) Coastal Flooding, and (3) Tropical Cyclone.

Climate risk models are complex and surrounded by a high degree of uncertainty as result of assumptions and availability of data. As result, a change in the methodology may lead to a change in the risk classification. The climate risk model assesses the potential costs for decarbonizing for companies. Active policies and ambitions of companies are not taken into account contrary to the 'ESG' scores that focus on policies and ambitions.

Risk considerations for the Sub-fund

Investors should note that, in addition to the above mentioned risks, the Sub-fund may use derivatives as part of its investment strategy and such investments are inherently volatile and the Sub-fund could potentially be exposed to additional risks and costs should the market move against it. Such market conditions could mean that Investors could, in certain circumstances, face minimal or no returns, or may even suffer a loss on such investments.

The investment risk will be measured using quantitative techniques. The investment risk of using derivatives is also incorporated in these quantitative techniques. For more information regarding e.g. the exposure calculation method, the maximum leverage or the expected levels of leverage as a result

January 2023 215 / 1075

of the use of derivatives as well as a brief explanation as to the basis for such calculation, please consult APPENDIX III — RISK MANAGEMENT PROCESS.

Portfolio Manager

The Management Company has appointed Boston Partners Global Investors Inc. as Portfolio Manager. Boston Partners Global Investors Inc. is in charge of the day-to-day management of the assets of the Sub-fund. The agreement with Boston Partners Global Investors Inc. shall terminate immediately on termination of the Management Company Services Agreement. The reference to "BP" in the name of the Sub-fund is to "Boston Partners" which is a short name of Boston Partners Global Investors Inc.

Base currency

USD

Type of Currency Hedged Share Classes (H)

NAV Hedge

Issue date

20 September 2011

Share Classes	Management fee	Service fee	Туре	Performanc e Fee	
				portion	
Regular share classes	1 750/	0.1/0/	Δ 1.1.	N I / A	
Class A	1.75%	0.16%	Accumulating	N/A	
Class AH	1.75%	0.16%	Accumulating	N/A	
Class A1	1.75%	0.16%	Distributing	N/A	
Class A1H	1.75%	0.16%	Distributing	N/A	
Class B	1.50%	0.16%	Distributing	N/A	
Class BH	1.50%	0.16%	Distributing	N/A	
Class D	1.50%	0.16%	Accumulating	N/A	
Class DH	1.50%	0.16%	Accumulating	N/A	
Class D2	1.75%	0.16%	Accumulating	N/A	
Class D2H	1.75%	0.16%	Accumulating	N/A	
Class D3	1.75%	0.16%	Distributing	N/A	
Class D3H	1.75%	0.16%	Distributing	N/A	
Class E	1.50%	0.16%	Distributing	N/A	
Class EH	1.50%	0.16%	Distributing	N/A	
Class M	2.00%	0.16%	Accumulating	N/A	
Class MH	2.00%	0.16%	Accumulating	N/A	
Class M2	2.50%	0.16%	Accumulating	N/A	
Class M2H	2.50%	0.16%	Accumulating	N/A	
Class M3	2.50%	0.16%	Distributing	N/A	
Class M3H	2.50%	0.16%	Distributing	N/A	
Privileged share classes					
Class C	0.75%	0.16%	Distributing	N/A	
Class CH	0.75%	0.16%	Distributing	N/A	
Class Cx	0.75%	0.16%	Distributing	N/A	
Class CxH	0.75%	0.16%	Distributing	N/A	
Class F	0.75%	0.16%	Accumulating	N/A	
Class FH	0.75%	0.16%	Accumulating	N/A	
Class G	0.75%	0.16%	Distributing	N/A	
Class GH	0.75%	0.16%	Distributing	N/A	
Institutional share classes					
Class I	0.70%	0.12%	Accumulating	N/A	
Class IH	0.70%	0.12%	Accumulating	N/A	
Class IB	0.70%	0.12%	Distributing	N/A	
Class IBx	0.70%	0.12%	Distributing	N/A	
Class IBH	0.70%	0.12%	Distributing	N/A	
Class IBxH	0.70%	0.12%	Distributing	N/A	
Class IE	0.70%	0.12%	Distributing	N/A	
Class IEH	0.70%	0.12%	Distributing	N/A	
Class K	0.70%	0.12%	Accumulating	N/A	
Class KH	0.70%	0.12%	Accumulating	N/A	
Class KE	0.70%	0.12%	Distributing	N/A	
Class Z	0.00%	0.00%	Accumulating	N/A	

January 2023 216 / 1075

Class ZH	0.00%	0.00%	Accumulating	N/A	
Class ZB	0.00%	0.00%	Distributing	N/A	
Class ZBH	0.00%	0.00%	Distributing	N/A	

January 2023 217 / 1075

I) Robeco Chinese A-share Equities

Investment policy

Objective

The aim of the Sub-fund is to provide long term capital growth while at the same time promoting certain ESG (i.e. Environmental, Social and corporate Governance) characteristics and integrating sustainability risks in the investment process.

Strategy

The Sub-fund will take exposure of at least two-thirds of its total assets to equity of companies whose securities are listed on PRC stock exchanges, via China A-shares and China B-shares. These companies can be both large caps as well as midcaps and small caps. Robeco Chinese A-share Equities has a focused, concentrated portfolio with a small number of larger bets. The portfolio of the Sub-fund is constructed via a bottom-up and valuation oriented stock selection.

The Sub-fund promotes environmental and/or social characteristics within the meaning of Article 8 of the Regulation (EU) 2019/2088 of 27 November 2019 on sustainability-related disclosures in the financial sector. The Sub-fund strives for economic results, while at the same time taking into account environmental, social and governance characteristics which are further explained in Appendix VIII.

The Sub-fund is actively managed. The majority of stocks selected will be components of the benchmark, but stocks outside the benchmark may be selected too. The investment policy is not constrained by a benchmark but the Sub-fund may use a benchmark for comparison purposes. The Sub-fund can deviate substantially from the issuer, country and sector weightings of the benchmark. There are no restrictions on the deviation from the benchmark.

The benchmark is a broad market weighted index that is not consistent with the environmental, social and governance characteristics promoted by the Sub-fund.

Financial Instruments and Investment Restrictions With due consideration given to the investment restrictions and to the extent permitted by the applicable legislation, the Sub-fund may invest in equities, convertible bonds, bonds, units of UCITS and/or other UCIs and derivatives to achieve the investment goals of the Sub-fund.

The Sub-fund may also invest in money market instruments, bank deposits (other than deposits at sight) and other eligible liquid assets for treasury purposes and in case of unfavourable market conditions.

The Sub-fund may hold up to 20% of its net assets in ancillary liquid assets (bank deposits at sight, such as cash held in current accounts). Under exceptionally unfavourable market conditions and if justified in the interest of the Shareholders, the Sub-fund may temporarily exceed the aforementioned limit for investment in ancillary liquid assets and other liquid instruments.

Except for a maximum of 10% of its net assets (as permitted by investment restriction I (2) in Appendix II), the Sub-fund will (without limiting the possibility to invest in compliance with its investment policy in assets referred to under investment restrictions I (1) c), d), e) and f)) only invest in transferable securities and money market instruments traded or listed on markets falling under investment restrictions I (1) a) and b).

For the purpose of gaining exposure to shares of companies of the People's Republic of China ("PRC") listed in China, the Sub-fund may invest up to 100% of its net assets in China A-shares (via RQFII and/or Stock Connect programmes) and China B-shares issued by companies in the PRC and listed on PRC stock exchanges.

Exchange traded and over-the-counter derivatives are permitted, including but not limited to futures, swaps and currency forwards. Whilst the Sub-fund may use derivatives extensively for investment purposes as well as for hedging and efficient portfolio management, it does not intend to utilize derivatives extensively for such purposes. The Sub-fund does not however use a specific derivatives strategy but will use derivatives non-extensively for investment purposes in accordance with its investment policies and for efficiently managing the investments of the Sub-fund.

The Sub-fund will not invest directly in:

- options, and
- swaptions.

January 2023 218 / 1075



Currency

The Sub-fund is exposed to the exchange rate movements of the currencies in which the assets of the Sub-fund are denominated.

Profile of the typical Investor

The Sub-fund is suitable for Investors who seek ESG considerations to be integrated as binding element in the investment process, while still seeking optimum returns. This Sub-fund is suitable for Investors who see funds as a convenient way of participating in capital market developments. It is also suitable for informed and/or experienced Investors wishing to attain defined investment objectives. The Sub-fund does not provide a capital guarantee. The Investor must be able to accept substantial volatility. This Subfund is suitable for Investors who can afford to set aside the capital for at least 5-7 years. It can accommodate the investment objective of capital growth, income and/or portfolio diversification.

Please note that such information is provided for reference only and Investors should consider their own circumstances, including without limitation, their own risk tolerance level, financial circumstance, investment objective etc., before making any investment decisions. If in doubt, Investors should seek professional advice.

Risk profile of the Sub-fund

The Sub-fund has exposure to a single country market, which increases potential volatility. The Sub-fund invests in Emerging markets and in emerging and less developed markets the legal, judicial and regulatory infrastructure is still developing and there may be legal uncertainty both for local market participants and their overseas counterparts. Some markets may carry higher risks for Investors who should therefore ensure that, before investing, they understand the risks involved and are satisfied that despite the substantial risk of loss of investment, their investment is suitable as part of their portfolio.

This Sub-fund invests in China A-shares. Investments in China A-shares carry increased risks, most notably liquidity, valuation and credit risks. For further information on these risks, Investors should refer to the heading "Chinese markets risks" under "Section 4 – Risk Considerations" above.

Also, the investments in equity of companies may involve risks (for example linked to transferable securities and stock markets), such as exchange rates and volatility risks. The Sub-fund's investments are subject to market fluctuations. No assurance can, therefore, be given that the Sub-fund's investment objective will be achieved. It cannot be guaranteed either that the value of a Share in the Sub-fund will not fall below its value at the time of acquisition.

The sustainability risk profile can be split into different sustainability risk sources and expressed using five categories, ranging from (1) very low risk till (5) very high risk. The risk classification relates to both the probability and potential negative impact of sustainability risk on the portfolio return. The classification relates to the portfolio only: there is no comparison to any benchmark.

Robeco distinguishes between sustainability risk of companies and governments. For companies, there is a total risk classification, a classification of environmental risks, a classification of social risks, and a classification of governance risk. The classifications are based on a variety of Environmental, Social, and Governance (ESG) issues provided by a third party that is specialized in the assessment of sustainability risks. The classification provides an indication of the probability and potential impact of an ESG event in the period of one year.

Company Risk	Very Low	Low	Medium	High	Very High
Sustainability Risk (Overall)				Χ	
Environmental Risk			X		
Social Risk				Χ	
Governance Risk			Χ		

Robeco makes use of a climate risk metric provided by a third party specialized in climate risk. Based on a 1.5-degrees decarbonization pathway, the potential impact of climate transition risk is estimated. This is a reflection of the potential decarbonization costs for the next 80 years, of which the heavy point is estimated to be approximately in 15 years. This impact on return is compared to the market risk profile of the fund and turned into risk classification.

January 2023 219 / 1075

Company Risk	Very Low	Low	Medium	High	Very High
Climate Transition Risk	Χ				

Climate change leads to extreme weather events that may have a negative economic impact on investments. Based on a climate risk model provided by a third party specialized in climate risk, the physical risks that the portfolio is most vulnerable to are assessed. This Sub-fund's primary physical risks are (1) Extreme Heat, (2) Coastal Flooding, and (3) Fluvial Flooding.

Climate risk models are complex and surrounded by a high degree of uncertainty as result of assumptions and availability of data. As result, a change in the methodology may lead to a change in the risk classification. The climate risk model assesses the potential costs for decarbonizing for companies. Active policies and ambitions of companies are not taken into account contrary to the 'ESG' scores that focus on policies and ambitions.

Risk considerations for the Subfund Investors should note that, in addition to the above mentioned risks, the Sub-fund may use derivatives as part of its investment strategy and such investments are inherently volatile and the Sub-fund could potentially be exposed to additional risks and costs should the market move against it. Such market conditions could mean that Investors could, in certain circumstances, face minimal or no returns, or may even suffer a loss on such investments.

The investment risk will be measured using quantitative techniques. The investment risk of using derivatives is also incorporated in these quantitative techniques. For more information regarding e.g. the exposure calculation method, the maximum leverage or the expected levels of leverage as a result of the use of derivatives as well as a brief explanation as to the basis for such calculation, please consult APPENDIX III — RISK MANAGEMENT PROCESS.

Portfolio Manager The Management Company has appointed Robeco Hong Kong Ltd. as Portfolio Manager. Following such appointment, Robeco Hong Kong Ltd. is in charge of the day-to-day management of the assets of the Subfund. The agreement with Robeco Hong Kong Ltd. shall terminate immediately on the termination of the Management Company Services Agreement.

Base currency

RMB

Type of Currency Hedged Share Classes (H) NAV Hedge

Issue date

17 February 2017

Share Classes	Management fee	Service fee	Туре	Performance Fee portion
Regular share classes				
Class A	1.75%	0.26%	Accumulating	N/A
Class AH	1.75%	0.26%	Accumulating	N/A
Class A1	1.75%	0.26%	Distributing	N/A
Class A1H	1.75%	0.26%	Distributing	N/A
Class B	1.60%	0.26%	Distributing	N/A
Class D	1.60%	0.26%	Accumulating	N/A
Class DH	1.60%	0.26%	Accumulating	N/A
Class D2	1.75%	0.26%	Accumulating	N/A
Class D3	1.75%	0.26%	Distributing	N/A
Class E	1.60%	0.26%	Distributing	N/A
Class EH	1.60%	0.26%	Distributing	N/A
Class M	2.00%	0.26%	Accumulating	N/A
Class MB	2.00%	0.26%	Distributing	N/A
Class MBx	2.00%	0.26%	Distributing	N/A
Class MBxH	2.00%	0.26%	Distributing	N/A
Class MH	2.00%	0.26%	Accumulating	N/A
Class M2	2.50%	0.26%	Accumulating	N/A
Class M2H	2.50%	0.26%	Accumulating	N/A

January 2023 220 / 1075

Class M3	2.50%	0.26%	Distributing	N/A	
Class M3H	2.50%	0.26%	Distributing	N/A	
Privileged share class	es				
Class C	0.80%	0.26%	Distributing	N/A	
Class CH	0.80%	0.26%	Distributing	N/A	
Class Cx	0.80%	0.26%	Distributing	N/A	
Class CxH	0.80%	0.26%	Distributing	N/A	
Class F	0.80%	0.26%	Accumulating	N/A	
Class FH	0.80%	0.26%	Accumulating	N/A	
Class G	0.80%	0.26%	Distributing	N/A	
Class GH	0.80%	0.26%	Distributing	N/A	
Class S	0.75%	0.26%	Accumulating	N/A	
Class SH	0.75%	0.26%	Accumulating	N/A	
Institutional share cla	sses				
Class I	0.85%	0.22%	Accumulating	N/A	
Class IH	0.85%	0.22%	Accumulating	N/A	
Class IB	0.85%	0.22%	Distributing	N/A	
Class IBx	0.85%	0.22%	Distributing	N/A	
Class IBH	0.85%	0.22%	Distributing	N/A	
Class IBxH	0.85%	0.22%	Distributing	N/A	
Class IE	0.85%	0.22%	Distributing	N/A	
Class IM	1.00%	0.22%	Accumulating	N/A	
Class IMB	1.00%	0.22%	Distributing	N/A	
Class IMH	1.00%	0.22%	Accumulating	N/A	
Class Z	0.00%	0.00%	Accumulating	N/A	<u> </u>
Class ZH	0.00%	0.00%	Accumulating	N/A	
Class ZB	0.00%	0.00%	Distributing	N/A	
Class ZBH	0.00%	0.00%	Distributing	N/A	

January 2023 221 / 1075

m) Robeco QI Chinese A-share Active Equities

Investment policy

Objective

The aim of the Sub-fund is to provide long term capital growth while at the same time aiming for a better sustainability profile compared to the Benchmark by promoting certain ESG (i.e. Environmental, Social and corporate Governance) characteristics and integrating sustainability risks in the investment process.

Strategy

The Sub-fund will take exposure of at least two-thirds of its total assets to equity of companies whose securities are listed on PRC stock exchanges, via China A-shares and China B-shares.

The Sub-fund promotes environmental and/or social characteristics within the meaning of Article 8 of the Regulation (EU) 2019/2088 of 27 November 2019 on sustainability-related disclosures in the financial sector. The Sub-fund strives for economic results, while at the same time taking into account environmental, social and governance characteristics which are further explained in Appendix VIII.

The Sub-fund is actively managed. The Sub-fund uses a quantitative stock selection strategy which ranks stocks on their expected future relative performance using three factors: a strategy focusing on stocks with an attractive valuation (Value); a strategy focusing on stocks of companies with a medium term attractive performance trend (Momentum); and a strategy focusing on high quality equities, e.g. equity of companies with strong balance sheets and high profitability (Quality). The majority of stocks selected through this approach will be components of the Benchmark, but stocks outside the Benchmark may be selected too. The Sub-fund can deviate from the weightings of the Benchmark. Highly ranked stocks are overweighted against the Benchmark, whereas low-ranked stocks are underweighted, resulting in a well-diversified portfolio. The Sub-fund aims to outperform the Benchmark over the long run, whilst still controlling relative risk through the applications of limits (on sectors) to the extent of deviation from the Benchmark. This will consequently limit the deviation of the performance relative to the Benchmark.

The Benchmark is a broad market weighted index that is not consistent with the environmental, social and governance characteristics promoted by the Sub-fund.

Financial Instruments and Investment Restrictions With due consideration given to the investment restrictions and to the extent permitted by the applicable legislation, the Sub-fund may invest in equities, convertible bonds, bonds, units of UCITS and/or other UCIs and derivatives to achieve the investment goals of the Sub-fund.

The Sub-fund may also invest in money market instruments, bank deposits (other than deposits at sight) and other eligible liquid assets for treasury purposes and in case of unfavourable market conditions.

The Sub-fund may hold up to 20% of its net assets in ancillary liquid assets (bank deposits at sight, such as cash held in current accounts). Under exceptionally unfavourable market conditions and if justified in the interest of the Shareholders, the Sub-fund may temporarily exceed the aforementioned limit for investment in ancillary liquid assets and other liquid instruments.

Except for a maximum of 10% of its net assets (as permitted by investment restriction I (2) in Appendix II), the Sub-fund will (without limiting the possibility to invest in compliance with its investment policy in assets referred to under investment restrictions I (1) c), d), e) and f)) only invest in transferable securities and money market instruments traded or listed on markets falling under investment restrictions I (1) a) and b).

For the purpose of gaining exposure to shares of companies of the People's Republic of China ("PRC") listed in China, the Sub-fund may invest up to 100% of its net assets in China A-shares (via RQFII and/or Stock Connect programmes) and China B-shares issued by companies in the PRC and listed on PRC stock exchanges.

Exchange traded and over-the-counter derivatives are permitted, including but not limited to futures, swaps and currency forwards. Whilst the Sub-fund may use derivatives extensively for investment purposes as well as for hedging and efficient portfolio management, it does not intend to utilize derivatives extensively for such purposes. The Sub-fund does not however use a specific derivatives strategy but will use derivatives non-extensively for investment purposes in accordance with its investment policies and for efficiently managing the investments of the Sub-fund.

The Sub-fund will not invest directly in:

- options, and
- swaptions.

January 2023 222 / 1075



Currency

The Sub-fund is exposed to the exchange rate movements of the currencies in which the assets of the Sub-fund are denominated.

Profile of the typical Investor

The Sub-fund is suitable for Investors who seek ESG considerations to be integrated as binding element in the investment process, while still seeking optimum returns. This Sub-fund is suitable for Investors who see funds as a convenient way of participating in capital market developments. It is also suitable for informed and/or experienced Investors wishing to attain defined investment objectives. The Sub-fund does not provide a capital guarantee. The Investor must be able to accept substantial volatility. This Subfund is suitable for Investors who can afford to set aside the capital for at least 5-7 years. It can accommodate the investment objective of capital growth, income and/or portfolio diversification.

Please note that such information is provided for reference only and Investors should consider their own circumstances, including without limitation, their own risk tolerance level, financial circumstance, investment objective etc., before making any investment decisions. If in doubt, Investors should seek professional advice.

Risk profile of the Sub-fund

The Sub-fund has exposure to a single country market, which increases potential volatility. The Sub-fund invests in Emerging markets and in emerging and less developed markets the legal, judicial and regulatory infrastructure is still developing and there may be legal uncertainty both for local market participants and their overseas counterparts. Some markets may carry higher risks for Investors who should therefore ensure that, before investing, they understand the risks involved and are satisfied that despite the substantial risk of loss of investment, their investment is suitable as part of their portfolio.

This Sub-fund invests in China A-shares. Investments in China A-shares carry increased risks, most notably liquidity, valuation and credit risks. For further information on these risks, Investors should refer to the heading "Chinese markets risks" under "Section 4 – Risk Considerations" above.

Also, the investments in equity of companies may involve risks (for example linked to transferable securities and stock markets), such as exchange rates and volatility risks. The Sub-fund's investments are subject to market fluctuations. No assurance can, therefore, be given that the Sub-fund's investment objective will be achieved. It cannot be guaranteed either that the value of a Share in the Sub-fund will not fall below its value at the time of acquisition.

The sustainability risk profile can be split into different sustainability risk sources and expressed using five categories, ranging from (1) very low risk till (5) very high risk. The risk classification relates to both the probability and potential negative impact of sustainability risk on the portfolio return. The classification relates to the portfolio only: there is no comparison to any benchmark.

Robeco distinguishes between sustainability risk of companies and governments. For companies, there is a total risk classification, a classification of environmental risks, a classification of social risks, and a classification of governance risk. The classifications are based on a variety of Environmental, Social, and Governance (ESG) issues provided by a third party that is specialized in the assessment of sustainability risks. The classification provides an indication of the probability and potential impact of an ESG event in the period of one year.

Company Risk	Very Low	Low	Medium	High	Very High
Sustainability Risk (Overall)				Χ	
Environmental Risk			X		
Social Risk				X	
Governance Risk			Χ		

Robeco makes use of a climate risk metric provided by a third party specialized in climate risk. Based on a 1.5-degrees decarbonization pathway, the potential impact of climate transition risk is estimated. This is a reflection of the potential decarbonization costs for the next 80 years, of which the heavy point is estimated to be approximately in 15 years. This impact on return is compared to the market risk profile of the fund and turned into risk classification.

January 2023 223 / 1075

Company Risk	Very Low	Low	Medium	High	Very High
Climate Transition Risk		Χ			

Climate change leads to extreme weather events that may have a negative economic impact on investments. Based on a climate risk model provided by a third party specialized in climate risk, the physical risks that the portfolio is most vulnerable to are assessed. This Sub-fund's primary physical risks are (1) Coastal Flooding, (2) Extreme Heat, and (3) Tropical Cyclone.

Climate risk models are complex and surrounded by a high degree of uncertainty as result of assumptions and availability of data. As result, a change in the methodology may lead to a change in the risk classification. The climate risk model assesses the potential costs for decarbonizing for companies. Active policies and ambitions of companies are not taken into account contrary to the 'ESG' scores that focus on policies and ambitions.

Risk considerations for the Subfund Investors should note that, in addition to the above mentioned risks, the Sub-fund may use derivatives as part of its investment strategy and such investments are inherently volatile and the Sub-fund could potentially be exposed to additional risks and costs should the market move against it. Such market conditions could mean that Investors could, in certain circumstances, face minimal or no returns, or may even suffer a loss on such investments.

The investment risk will be measured using quantitative techniques. The investment risk of using derivatives is also incorporated in these quantitative techniques. For more information regarding e.g. the exposure calculation method, the maximum leverage or the expected levels of leverage as a result of the use of derivatives as well as a brief explanation as to the basis for such calculation, please consult APPENDIX III — RISK MANAGEMENT PROCESS.

Base currency RMB

Type of Portfolio Hedge
Currency

Currency Hedged Share Classes (H)

Issue date

2 November 2017

Share Classes	Management fee	Service fee	Туре	Performance Fee portion	
Regular share classes					
Class A	1.50%	0.26%	Accumulating	N/A	
Class AH	1.50%	0.26%	Accumulating	N/A	
Class A1	1.50%	0.26%	Distributing	N/A	
Class A1H	1.50%	0.26%	Distributing	N/A	
Class B	1.25%	0.26%	Distributing	N/A	
Class BH	1.25%	0.26%	Distributing	N/A	
Class Bx	1.25%	0.26%	Distributing	N/A	
Class BXH	1.25%	0.26%	Distributing	N/A	
Class D	1.25%	0.26%	Accumulating	N/A	
Class DH	1.25%	0.26%	Accumulating	N/A	
Class D2	1.50%	0.26%	Accumulating	N/A	
Class D3	1.50%	0.26%	Distributing	N/A	
Class E	1.25%	0.26%	Distributing	N/A	
Class EH	1.25%	0.26%	Distributing	N/A	
Class M	2.00%	0.26%	Accumulating	N/A	
Class MB	2.00%	0.26%	Distributing	N/A	
Class MBx	2.00%	0.26%	Distributing	N/A	
Class MBxH	2.00%	0.26%	Distributing	N/A	
Class MH	2.00%	0.26%	Accumulating	N/A	
Class M2	2.50%	0.26%	Accumulating	N/A	
Class M2H	2.50%	0.26%	Accumulating	N/A	
Class M3	2.50%	0.26%	Distributing	N/A	
Class M3H	2.50%	0.26%	Distributing	N/A	

January 2023 224 / 1075

Privileged share class	es				
Class C	0.63%	0.26%	Distributing	N/A	
Class CH	0.63%	0.26%	Distributing	N/A	
Class Cx	0.63%	0.26%	Distributing	N/A	
Class CxH	0.63%	0.26%	Distributing	N/A	
Class F	0.63%	0.26%	Accumulating	N/A	
Class FH	0.63%	0.26%	Accumulating	N/A	
Class G	0.63%	0.26%	Distributing	N/A	
Class GH	0.63%	0.26%	Distributing	N/A	
Institutional share cla	asses				
Class I	0.70%	0.22%	Accumulating	N/A	
Class IH	0.70%	0.22%	Accumulating	N/A	
Class IB	0.70%	0.22%	Distributing	N/A	
Class IBx	0.70%	0.22%	Distributing	N/A	
Class IBH	0.70%	0.22%	Distributing	N/A	
Class IBxH	0.70%	0.22%	Distributing	N/A	
Class IE	0.70%	0.22%	Distributing	N/A	
Class IM	1.00%	0.22%	Accumulating	N/A	
Class IMB	1.00%	0.22%	Distributing	N/A	
Class IMH	1.00%	0.22%	Accumulating	N/A	
Class Z	0.00%	0.00%	Accumulating	N/A	•
Class ZH	0.00%	0.00%	Accumulating	N/A	•
Class ZB	0.00%	0.00%	Distributing	N/A	•
Class ZBH	0.00%	0.00%	Distributing	N/A	•

January 2023 225 / 1075

n) Robeco QI Chinese A-share Conservative Equities

Investment policy

Objective

The aim of the Sub-fund is to provide long term capital growth while at the same time aiming for a better sustainability profile compared to the Benchmark by promoting certain ESG (i.e. Environmental, Social and corporate Governance) characteristics and integrating sustainability risks in the investment process.

Strategy

The Sub-fund will take exposure of at least two-thirds of its total assets to equity of companies whose securities are listed on PRC stock exchanges, via China A-shares and China B-shares. The Sub-fund will focus on investing in equities that show lower expected volatility than average emerging equity. Conservative stands for the focus on equity with lower expected volatility.

The Sub-fund promotes environmental and/or social characteristics within the meaning of Article 8 of the Regulation (EU) 2019/2088 of 27 November 2019 on sustainability-related disclosures in the financial sector. The Sub-fund strives for economic results, while at the same time taking into account environmental, social and governance characteristics which are further explained in Appendix VIII.

The Sub-fund is actively managed. The majority of stocks selected will be components of the Benchmark, but stocks outside the Benchmark may be selected too. The Sub-fund can deviate substantially from the weightings of the Benchmark. The Sub-fund aims to achieve returns equal to, or greater than, those on the Benchmark with lower expected downside risk, whilst still controlling relative risk through the applications of limits (on countries and sectors) to the extent of deviation from the Benchmark.

The Benchmark is a broad market weighted index that is not consistent with the environmental, social and governance characteristics promoted by the Sub-fund.

Financial Instruments and Investment Restrictions With due consideration given to the investment restrictions and to the extent permitted by the applicable legislation, the Sub-fund may invest in equities, convertible bonds, bonds, units of UCITS and/or other UCIs and derivatives to achieve the investment goals of the Sub-fund.

The Sub-fund may also invest in money market instruments, bank deposits (other than deposits at sight) and other eligible liquid assets for treasury purposes and in case of unfavourable market conditions.

The Sub-fund may hold up to 20% of its net assets in ancillary liquid assets (bank deposits at sight, such as cash held in current accounts). Under exceptionally unfavourable market conditions and if justified in the interest of the Shareholders, the Sub-fund may temporarily exceed the aforementioned limit for investment in ancillary liquid assets and other liquid instruments.

Except for a maximum of 10% of its net assets (as permitted by investment restriction I (2) in Appendix II), the Sub-fund will (without limiting the possibility to invest in compliance with its investment policy in assets referred to under investment restrictions I (1) c), d), e) and f)) only invest in transferable securities and money market instruments traded or listed on markets falling under investment restrictions I (1) a) and b).

For the purpose of gaining exposure to shares of companies of the People's Republic of China ("PRC") listed in China, the Sub-fund may invest up to 100% of its net assets in China A-shares (via RQFII and/or Stock Connect programmes) and China B-shares issued by companies in the PRC and listed on PRC stock exchanges.

Exchange traded and over-the-counter derivatives are permitted, including but not limited to futures, swaps and currency forwards. Whilst the Sub-fund may use derivatives extensively for investment purposes as well as for hedging and efficient portfolio management, it does not intend to utilize derivatives extensively for such purposes. The Sub-fund does not however use a specific derivatives strategy but will use derivatives non-extensively for investment purposes in accordance with its investment policies and for efficiently managing the investments of the Sub-fund.

The Sub-fund will not invest directly in:

- options, and
- swaptions.

Currency

The Sub-fund is exposed to the exchange rate movements of the currencies in which the assets of the Sub-fund are denominated.

January 2023 226 / 1075

Profile of the typical Investor

The Sub-fund is suitable for Investors who seek ESG considerations to be integrated as binding element in the investment process, while still seeking optimum returns. This Sub-fund is suitable for Investors who see funds as a convenient way of participating in capital market developments. It is also suitable for informed and/or experienced Investors wishing to attain defined investment objectives. The Sub-fund does not provide a capital guarantee. The Investor must be able to accept substantial volatility. This Subfund is suitable for Investors who can afford to set aside the capital for at least 5-7 years. It can accommodate the investment objective of capital growth, income and/or portfolio diversification.

Please note that such information is provided for reference only and Investors should consider their own circumstances, including without limitation, their own risk tolerance level, financial circumstance, investment objective etc., before making any investment decisions. If in doubt, Investors should seek professional advice.

Risk profile of the Sub-fund

The Sub-fund has exposure to a single country market, which increases potential volatility. The Sub-fund invests in Emerging markets and in emerging and less developed markets the legal, judicial and regulatory infrastructure is still developing and there may be legal uncertainty both for local market participants and their overseas counterparts. Some markets may carry higher risks for Investors who should therefore ensure that, before investing, they understand the risks involved and are satisfied that despite the substantial risk of loss of investment, their investment is suitable as part of their portfolio.

This Sub-fund might invest in China A-shares. Investments in China A-shares carry increased risks, most notably liquidity, valuation and credit risks. For further information on these risks, Investors should refer to the heading "Chinese markets risks" under "Section 4 — Risk Considerations" above.

Also, the investments in equity of companies may involve risks (for example linked to transferable securities and stock markets), such as exchange rates and volatility risks. The Sub-fund's investments are subject to market fluctuations. No assurance can, therefore, be given that the Sub-fund's investment objective will be achieved. It cannot be guaranteed either that the value of a Share in the Sub-fund will not fall below its value at the time of acquisition.

The sustainability risk profile can be split into different sustainability risk sources and expressed using five categories, ranging from (1) very low risk till (5) very high risk. The risk classification relates to both the probability and potential negative impact of sustainability risk on the portfolio return. The classification relates to the portfolio only: there is no comparison to any benchmark.

Robeco distinguishes between sustainability risk of companies and governments. For companies, there is a total risk classification, a classification of environmental risks, a classification of social risks, and a classification of governance risk. The classifications are based on a variety of Environmental, Social, and Governance (ESG) issues provided by a third party that is specialized in the assessment of sustainability risks. The classification provides an indication of the probability and potential impact of an ESG event in the period of one year.

Company Risk	Very Low	Low	Medium	High	Very High
Sustainability Risk (Overall)				Χ	
Environmental Risk		Χ			
Social Risk				Χ	
Governance Risk			Χ		

Robeco makes use of a climate risk metric provided by a third party specialized in climate risk. Based on a 1.5-degrees decarbonization pathway, the potential impact of climate transition risk is estimated. This is a reflection of the potential decarbonization costs for the next 80 years, of which the heavy point is estimated to be approximately in 15 years. This impact on return is compared to the market risk profile of the fund and turned into risk classification.

Company Risk	Very Low	Low	Medium	High	Very High
Climate Transition Risk			Χ		

January 2023 227 / 1075

Climate change leads to extreme weather events that may have a negative economic impact on investments. Based on a climate risk model provided by a third party specialized in climate risk, the physical risks that the portfolio is most vulnerable to are assessed. This Sub-fund's primary physical risks are (1) Coastal Flooding, (2) Extreme Heat, and (3) Extreme Precipitation.

Climate risk models are complex and surrounded by a high degree of uncertainty as result of assumptions and availability of data. As result, a change in the methodology may lead to a change in the risk classification. The climate risk model assesses the potential costs for decarbonizing for companies. Active policies and ambitions of companies are not taken into account contrary to the 'ESG' scores that focus on policies and ambitions.

Risk considerations for the Subfund Investors should note that, in addition to the above mentioned risks, the Sub-fund may use derivatives as part of its investment strategy and such investments are inherently volatile and the Sub-fund could potentially be exposed to additional risks and costs should the market move against it. Such market conditions could mean that Investors could, in certain circumstances, face minimal or no returns, or may even suffer a loss on such investments.

The investment risk will be measured using quantitative techniques. The investment risk of using derivatives is also incorporated in these quantitative techniques. For more information regarding e.g. the exposure calculation method, the maximum leverage or the expected levels of leverage as a result of the use of derivatives as well as a brief explanation as to the basis for such calculation, please consult APPENDIX III — RISK MANAGEMENT PROCESS.

Base currency

RMB

Type of Currency Hedged Share Classes (H) Portfolio Hedge

Issue date

31 August 2018

Cl Cl	M	Complete for	T	Performance Fee	
Share Classes	Management fee	Service fee	Туре	portion	
Regular share classes					
Class A	1.50%	0.26%	Accumulating	N/A	
Class AH	1.50%	0.26%	Accumulating	N/A	
Class A1	1.50%	0.26%	Distributing	N/A	
Class A1H	1.50%	0.26%	Distributing	N/A	
Class B	1.25%	0.26%	Distributing	N/A	
Class Ba	1.25%	0.26%	Distributing	N/A	
Class BH	1.25%	0.26%	Distributing	N/A	
Class BaH	1.25%	0.26%	Distributing	N/A	
Class Bx	1.25%	0.26%	Distributing	N/A	
Class BxH	1.25%	0.26%	Distributing	N/A	
Class D	1.25%	0.26%	Accumulating	N/A	
Class DH	1.25%	0.26%	Accumulating	N/A	
Class D2	1.50%	0.26%	Accumulating	N/A	
Class D3	1.50%	0.26%	Distributing	N/A	
Class E	1.25%	0.26%	Distributing	N/A	
Class EH	1.25%	0.26%	Distributing	N/A	
Class M	2.00%	0.26%	Accumulating	N/A	
Class MB	2.00%	0.26%	Distributing	N/A	
Class MBx	2.00%	0.26%	Distributing	N/A	
Class MBxH	2.00%	0.26%	Distributing	N/A	
Class MH	2.00%	0.26%	Accumulating	N/A	
Class M2	2.50%	0.26%	Accumulating	N/A	
Class M2H	2.50%	0.26%	Accumulating	N/A	
Class M3	2.50%	0.26%	Distributing	N/A	
Class M3H	2.50%	0.26%	Distributing	N/A	
Privileged share classes	;	·	·	·	
Class C	0.63%	0.26%	Distributing	N/A	

January 2023 228 / 1075

Class CH	0.63%	0.26%	Distributing	N/A	
Class Cx	0.63%	0.26%	Distributing	N/A	
Class CxH	0.63%	0.26%	Distributing	N/A	
Class F	0.63%	0.26%	Accumulating	N/A	
Class FH	0.63%	0.26%	Accumulating	N/A	
Class G	0.63%	0.26%	Distributing	N/A	
Class GH	0.63%	0.26%	Distributing	N/A	
Institutional share classes					
Class I	0.68%	0.22%	Accumulating	N/A	
Class IH	0.68%	0.22%	Accumulating	N/A	
Class IB	0.68%	0.22%	Distributing	N/A	
Class IBx	0.68%	0.22%	Distributing	N/A	
Class IBH	0.68%	0.22%	Distributing	N/A	
Class IBxH	0.68%	0.22%	Distributing	N/A	
Class IE	0.68%	0.22%	Distributing	N/A	
Class IM	1.00%	0.22%	Accumulating	N/A	
Class IMB	1.00%	0.22%	Distributing	N/A	
Class IMH	1.00%	0.22%	Accumulating	N/A	
Class Z	0.00%	0.00%	Accumulating	N/A	
Class ZH	0.00%	0.00%	Accumulating	N/A	
Class ZB	0.00%	0.00%	Distributing	N/A	
Class ZBH	0.00%	0.00%	Distributing	N/A	

January 2023 229 / 1075

o) Robeco QI European Value Equities

Investment policy

Objective

The aim of the Sub-fund is to provide long term capital growth while at the same time aiming for a better sustainability profile compared to the Benchmark by promoting certain ESG (i.e. Environmental, Social and corporate Governance) characteristics and integrating sustainability risks in the investment process.

Strategy

The Sub-fund will take exposure of at least two-thirds of its total assets to equities of companies incorporated or exercising a preponderant part of their economic activities in Europe. Value stands for selecting companies with an attractive valuation in a disciplined way.

The Sub-fund promotes environmental and/or social characteristics within the meaning of Article 8 of the Regulation (EU) 2019/2088 of 27 November 2019 on sustainability-related disclosures in the financial sector. The Sub-fund strives for economic results, while at the same time taking into account environmental, social and governance characteristics which are further explained in Appendix VIII.

The Sub-fund is actively managed. The majority of stocks selected will be components of the Benchmark, but stocks outside the Benchmark may be selected too. The Sub-fund can deviate from the weightings of the Benchmark. The Sub-fund aims to outperform the Benchmark over the long run, whilst still controlling relative risk through the applications of limits (on sectors, countries and issuers) to the extent of deviation from the Benchmark. This will consequently limit the deviation of the performance relative to the Benchmark.

The Benchmark is a broad market weighted index that is not consistent with the environmental, social and governance characteristics promoted by the Sub-fund.

Financial Instruments and Investment Restrictions With due consideration given to the investment restrictions and to the extent permitted by the applicable legislation, the Sub-fund may invest in equities, convertible bonds, bonds, units of UCITS and/or other UCIs and derivatives to achieve the investment goals of the Sub-fund.

The Sub-fund may also invest in money market instruments, bank deposits (other than deposits at sight) and other eligible liquid assets for treasury purposes and in case of unfavourable market conditions.

The Sub-fund may hold up to 20% of its net assets in ancillary liquid assets (bank deposits at sight, such as cash held in current accounts). Under exceptionally unfavourable market conditions and if justified in the interest of the Shareholders, the Sub-fund may temporarily exceed the aforementioned limit for investment in ancillary liquid assets and other liquid instruments.

In selecting stocks, a systematic and disciplined approach is used in which the attractiveness of stocks is assessed on both fundamental and technical variables, which are then interpreted by quantitative models.

Exchange traded and over-the-counter derivatives are permitted, including but not limited to futures, swaps and currency forwards. Whilst the Sub-fund may use derivatives extensively for investment purposes as well as for hedging and efficient portfolio management, it does not intend to utilize derivatives extensively for such purposes. The Sub-fund does not however use a specific derivatives strategy but will use derivatives non-extensively for investment purposes in accordance with its investment policies and for efficiently managing the investments of the Sub-fund.

The Sub-fund will not invest directly in:

- options, and
- swaptions.

Currency

The Sub-fund is exposed to the exchange rate movements of the currencies in which the assets of the Sub-fund are denominated. For the management of the Sub-fund, expectations of currency returns will be taken into consideration when making country allocations/stock selection decisions.

Profile of the typical Investor

The Sub-fund is suitable for Investors who seek ESG considerations to be integrated as binding element in the investment process, while still seeking optimum returns. This Sub-fund is suitable for Investors who see funds as a convenient way of participating in capital market developments. It is also suitable for informed and/or experienced Investors wishing to attain defined investment objectives. The Sub-fund does not provide a capital guarantee. The Investor must be able to accept

January 2023 230 / 1075



volatility. This Sub-fund is suitable for Investors who can afford to set aside the capital for at least 5-7 years. It can accommodate the investment objective of capital growth, income and/or portfolio diversification.

Please note that such information is provided for reference only and Investors should consider their own circumstances, including without limitation, their own risk tolerance level, financial circumstance, investment objective etc., before making any investment decisions. If in doubt, Investors should seek professional advice.

Risk profile of the Sub-fund

The investments in equity of companies may involve risks (for example linked to transferable securities and stock markets), such as exchange rates and volatility risks. The Sub-fund's investments are subject to market fluctuations. No assurance can, therefore, be given that the Sub-fund's investment objective will be achieved. It cannot be guaranteed either that the value of a Share in the Sub-fund will not fall below its value at the time of acquisition.

The sustainability risk profile can be split into different sustainability risk sources and expressed using five categories, ranging from (1) very low risk till (5) very high risk. The risk classification relates to both the probability and potential negative impact of sustainability risk on the portfolio return. The classification relates to the portfolio only: there is no comparison to any benchmark.

Robeco distinguishes between sustainability risk of companies and governments. For companies, there is a total risk classification, a classification of environmental risks, a classification of social risks, and a classification of governance risk. The classifications are based on a variety of Environmental, Social, and Governance (ESG) issues provided by a third party that is specialized in the assessment of sustainability risks. The classification provides an indication of the probability and potential impact of an ESG event in the period of one year.

Company Risk	Very Low	Low	Medium	High	Very High
Sustainability Risk (Overall)		Χ			
Environmental Risk		Χ			
Social Risk		Χ			
Governance Risk		Χ			

Robeco makes use of a climate risk metric provided by a third party specialized in climate risk. Based on a 1.5-degrees decarbonization pathway, the potential impact of climate transition risk is estimated. This is a reflection of the potential decarbonization costs for the next 80 years, of which the heavy point is estimated to be approximately in 15 years. This impact on return is compared to the market risk profile of the fund and turned into risk classification.

Company Risk	Very Low	Low	Medium	High	Very High
Climate Transition Risk		Χ			

Climate change leads to extreme weather events that may have a negative economic impact on investments. Based on a climate risk model provided by a third party specialized in climate risk, the physical risks that the portfolio is most vulnerable to are assessed. This Sub-fund's primary physical risks are (1) Extreme Heat, (2) Coastal Flooding, and (3) Tropical Cyclone.

Climate risk models are complex and surrounded by a high degree of uncertainty as result of assumptions and availability of data. As result, a change in the methodology may lead to a change in the risk classification. The climate risk model assesses the potential costs for decarbonizing for companies. Active policies and ambitions of companies are not taken into account contrary to the 'ESG' scores that focus on policies and ambitions.

January 2023 231 / 1075

Risk considerations for the Sub-fund

Investors should note that, in addition to the above mentioned risks, the Sub-fund may use derivatives as part of its investment strategy and such investments are inherently volatile and the Sub-fund could potentially be exposed to additional risks and costs should the market move against it. Such market conditions could mean that Investors could, in certain circumstances, face minimal or no returns, or may even suffer a loss on such investments.

The investment risk will be measured using quantitative techniques. The investment risk of using derivatives is also incorporated in these quantitative techniques. For more information regarding e.g. the exposure calculation method, the maximum leverage or the expected levels of leverage as a result of the use of derivatives as well as a brief explanation as to the basis for such calculation, please consult APPENDIX III — RISK MANAGEMENT PROCESS.

Base currency

EUR

Type of Currency Hedged Share Classes (H) Portfolio Hedge

Issue date

25 September 2018

Share Classes	Management fee	Service fee	Туре	Performance Fee portion	
Regular share classes					
Class A	1.50%	0.16%	Accumulating	N/A	
Class AH	1.50%	0.16%	Accumulating	N/A	
Class A1	1.50%	0.16%	Distributing	N/A	
Class A1H	1.50%	0.16%	Distributing	N/A	
Class B	1.00%	0.16%	Distributing	N/A	
Class BH	1.00%	0.16%	Distributing	N/A	
Class D	1.00%	0.16%	Accumulating	N/A	
Class DH	1.00%	0.16%	Accumulating	N/A	
Class D2	1.50%	0.16%	Accumulating	N/A	
Class D2H	1.50%	0.16%	Accumulating	N/A	
Class D3	1.50%	0.16%	Distributing	N/A	
Class D3H	1.50%	0.16%	Distributing	N/A	
Class E	1.00%	0.16%	Distributing	N/A	
Class EH	1.00%	0.16%	Distributing	N/A	
Class M	2.25%	0.16%	Accumulating	N/A	
Class MH	2.25%	0.16%	Accumulating	N/A	
Class M2	2.50%	0.16%	Accumulating	N/A	
Class M2H	2.50%	0.16%	Accumulating	N/A	
Class M3	2.50%	0.16%	Distributing	N/A	
Class M3H	2.50%	0.16%	Distributing	N/A	
Privileged share classes					
Class C	0.50%	0.16%	Distributing	N/A	
Class CH	0.50%	0.16%	Distributing	N/A	
Class Cx	0.50%	0.16%	Distributing	N/A	
Class CxH	0.50%	0.16%	Distributing	N/A	
Class F	0.50%	0.16%	Accumulating	N/A	
Class FH	0.50%	0.16%	Accumulating	N/A	
Class G	0.50%	0.16%	Distributing	N/A	
Class GH	0.50%	0.16%	Distributing	N/A	
Class S	0.50%	0.16%	Accumulating	N/A	
Class SH	0.50%	0.16%	Accumulating	N/A	
Institutional share classes					
Class I	0.55%	0.12%	Accumulating	N/A	
Class IH	0.55%	0.12%	Accumulating	N/A	
Class IB	0.55%	0.12%	Distributing	N/A	
Class IBx	0.55%	0.12%	Distributing	N/A	
Class IBH	0.55%	0.12%	Distributing	N/A	
Class IBxH	0.55%	0.12%	Distributing	N/A	
Class IE	0.55%	0.12%	Distributing	N/A	

January 2023 232 / 1075

Class K	0.35%	0.12%	Accumulating	N/A	
Class KE	0.35%	0.12%	Distributing	N/A	
Class KH	0.55%	0.12%	Accumulating	N/A	
Class Z	0.00%	0.00%	Accumulating	N/A	
Class ZH	0.00%	0.00%	Accumulating	N/A	
Class ZB	0.00%	0.00%	Distributing	N/A	
Class ZBH	0.00%	0.00%	Distributing	N/A	

January 2023 233 / 1075

p) RobecoSAM QI US Climate Beta Equities

Investment policy

Objective

The Sub-fund has as its sustainable investment objective to contribute to keeping the maximum global temperature rise well-below 2°C by reducing the carbon footprint of the portfolio in line with the MSCI USA Climate Paris Aligned Index. In addition to pursuing the sustainable investment objective, the Sub-fund at the same time aims to provide long term capital growth.

Strategy

The Sub-fund will take exposure of at least two-thirds of its total assets to equities of companies incorporated or exercising a preponderant part of their economic activities in the United States of America.

Beta stands for the investment management approach of the Sub-fund that follows the performance of MSCI USA Index, allowing for the expression of both positive and negative views on companies by overweighting and underweighting stocks in the MSCI USA Index with the sole purpose of pursuing the sustainable investment objective of the Sub-fund.

The Sub-fund has sustainable investment as its objective, within the meaning of Article 9 of the Regulation (EU) 2019/2088 of 27 November 2019 on sustainability-related disclosures in the financial sector. The Sub-fund strives for economic results, while at the same time pursuing sustainable investment objectives which are further explained in Appendix VIII.

The Sub-fund is actively managed. The Sub-fund has a well-diversified portfolio with a relative large number of relative small over- and under weights. The majority of stocks selected through this approach will be components of the MSCI USA Index, but stocks outside the Benchmark may be selected too. The Sub-fund can deviate from the weightings of the Benchmark to a limited extent. The Sub-fund aims to perform in line with the Benchmark over the long run, whilst still controlling relative risk through the applications of limits (on currencies, countries and sectors) to the extent of deviation from the Benchmark. This will consequently limit the deviation of the performance relative to the Benchmark.

The Benchmark is a broad market weighted index that is not consistent with the sustainable investment objectives pursued by the Sub-fund.

The Sub-fund will use the MSCI USA Climate Paris Aligned Index to monitor the carbon profile of the Sub-fund in line with the Paris Agreement requirements on greenhouse gas emission reduction. The MSCI USA Climate Paris Aligned Index is consistent with the low carbon sustainable investment objective of the Sub-fund. It differs from a broad market index in that the latter does not take into account in its methodology any criteria for alignment with the Paris Agreement on greenhouse gas emission reduction and related exclusions. The methodology used for the calculation of the index can be found on the website of the index administrator (MSCI).

Financial Instruments and Investment Restrictions With due consideration given to the investment restrictions and to the extent permitted by the applicable legislation, the Sub-fund invests in equities, convertible bonds, bonds, units of UCITS and/or other UCIs and derivatives to achieve the investment goals of the Sub-fund.

The Sub-fund may also invest in money market instruments, bank deposits (other than deposits at sight) and other eligible liquid assets for treasury purposes and in case of unfavourable market conditions.

The Sub-fund may hold up to 20% of its net assets in ancillary liquid assets (bank deposits at sight, such as cash held in current accounts). Under exceptionally unfavourable market conditions and if justified in the interest of the Shareholders, the Sub-fund may temporarily exceed the aforementioned limit for investment in ancillary liquid assets and other liquid instruments.

Exchange traded and over-the-counter derivatives are permitted, including but not limited to futures, swaps and currency forwards. Whilst the Sub-fund may use derivatives extensively for investment purposes as well as for hedging and efficient portfolio management, it does not intend to utilize derivatives extensively for such purposes. The Sub-fund does not however use a specific derivatives strategy but will use derivatives non-extensively for investment purposes in accordance with its investment policies and for efficiently managing the investments of the Sub-fund.

The Sub-fund will not invest directly in:

- options, and
- swaptions.

January 2023 234 / 1075

Currency

The Sub-fund is exposed to the exchange rate movements of the currencies in which the assets of the Sub-fund are denominated.

Profile of the typical Investor

The Sub-fund is suitable for Investors who want their investment to fully contribute to a sustainable investment objective. This Sub-fund is suitable for Investors who see funds as a convenient way of participating in capital market developments. It is also suitable for informed and/or experienced Investors wishing to attain defined investment objectives. The Sub-fund does not provide a capital guarantee. The Investor must be able to accept volatility. This Sub-fund is suitable for Investors who can afford to set aside the capital for at least 5-7 years. It can accommodate the investment objective of capital growth, income and/or portfolio diversification.

Please note that such information is provided for reference only and Investors should consider their own circumstances, including without limitation, their own risk tolerance level, financial circumstance, investment objective etc., before making any investment decisions. If in doubt, Investors should seek professional advice.

Risk profile of the Sub-fund

The investments in equity of companies may involve risks (for example linked to transferable securities and stock markets), such as exchange rates and volatility risks. The Sub-fund's investments are subject to market fluctuations. No assurance can, therefore, be given that the Sub-fund's investment objective will be achieved. It cannot be guaranteed either that the value of a Share in the Sub-fund will not fall below its value at the time of acquisition.

The sustainability risk profile can be split into different sustainability risk sources and expressed using five categories, ranging from (1) very low risk till (5) very high risk. The risk classification relates to both the probability and potential negative impact of sustainability risk on the portfolio return. The classification relates to the portfolio only: there is no comparison to any benchmark.

Robeco distinguishes between sustainability risk of companies and governments. For companies, there is a total risk classification, a classification of environmental risks, a classification of social risks, and a classification of governance risk. The classifications are based on a variety of Environmental, Social, and Governance (ESG) issues provided by a third party that is specialized in the assessment of sustainability risks. The classification provides an indication of the probability and potential impact of an ESG event in the period of one year.

Company Risk	Very Low	Low	Medium	High	Very High
Sustainability Risk (Overall)			Χ		
Environmental Risk		Χ			
Social Risk			Χ		
Governance Risk		Χ			

Robeco makes use of a climate risk metric provided by a third party specialized in climate risk. Based on a 1.5-degrees decarbonization pathway, the potential impact of climate transition risk is estimated. This is a reflection of the potential decarbonization costs for the next 80 years, of which the heavy point is estimated to be approximately in 15 years. This impact on return is compared to the market risk profile of the fund and turned into risk classification.

Company Risk	Very Low	Low	Medium	High	Very High
Climate Transition Risk		Χ			

Climate change leads to extreme weather events that may have a negative economic impact on investments. Based on a climate risk model provided by a third party specialized in climate risk, the physical risks that the portfolio is most vulnerable to are assessed. This Sub-fund's primary physical risks are (1) Extreme Heat, (2) Coastal Flooding, and (3) Tropical Cyclone.

January 2023 235 / 1075

Climate risk models are complex and surrounded by a high degree of uncertainty as result of assumptions and availability of data. As result, a change in the methodology may lead to a change in the risk classification. The climate risk model assesses the potential costs for decarbonizing for companies. Active policies and ambitions of companies are not taken into account contrary to the 'ESG' scores that focus on policies and ambitions.

Risk considerations for the Sub-fund

Investors should note that, in addition to the above mentioned risks, the Sub-fund may use derivatives as part of its investment strategy and such investments are inherently volatile and the Sub-fund could potentially be exposed to additional risks and costs should the market move against it. Such market conditions could mean that Investors could, in certain circumstances, face minimal or no returns, or may even suffer a loss on such investments.

The investment risk will be measured using quantitative techniques. The investment risk of using derivatives is also incorporated in these quantitative techniques. For more information regarding e.g. the exposure calculation method, the maximum leverage or the expected levels of leverage as a result of the use of derivatives as well as a brief explanation as to the basis for such calculation, please consult APPENDIX III — RISK MANAGEMENT PROCESS.

Base currency

USD

Type of Currency Hedged Share Classes (H) NAV Hedge

Issue date

21 September 2017

Share Classes	Management fee	Service fee	Туре	Performance Fee portion	
Regular Share Classes					
Class A	1.50%	0.16%	Accumulating	N/A	
Class AH	1.50%	0.16%	Accumulating	N/A	
Class A1	1.50%	0.16%	Distributing	N/A	
Class A1H	1.50%	0.16%	Distributing	N/A	
Class B	0.50%	0.16%	Distributing	N/A	
Class BH	0.50%	0.16%	Distributing	N/A	
Class Bx	0.50%	0.16%	Distributing	N/A	
Class BxH	0.50%	0.16%	Distributing	N/A	
Class D	0.50%	0.16%	Accumulating	N/A	
Class DH	0.50%	0.16%	Accumulating	N/A	
Class D2	1.50%	0.16%	Accumulating	N/A	
Class D2H	1.50%	0.16%	Accumulating	N/A	
Class D3	1.50%	0.16%	Distributing	N/A	
Class D3H	1.50%	0.16%	Distributing	N/A	
Class E	0.50%	0.16%	Distributing	N/A	
Class EH	0.50%	0.16%	Distributing	N/A	
Class M	2.25%	0.16%	Accumulating	N/A	
Class MH	2.25%	0.16%	Accumulating	N/A	
Class M2	2.50%	0.16%	Accumulating	N/A	
Class M2H	2.50%	0.16%	Accumulating	N/A	
Class M3	2.50%	0.16%	Distributing	N/A	
Class M3H	2.50%	0.16%	Distributing	N/A	
Privileged Share Classes			.,		
Class C	0.25%	0.16%	Distributing	N/A	
Class CH	0.25%	0.16%	Distributing	N/A	
Class Cx	0.25%	0.16%	Distributing	N/A	
Class CxH	0.25%	0.16%	Distributing	N/A	
Class F	0.25%	0.16%	Accumulating	N/A	
Class FH	0.25%	0.16%	Accumulating	N/A	
Class G	0.25%	0.16%	Distributing	N/A	
Class GH	0.25%	0.16%	Distributing	N/A	
Class S	0.06%	0.16%	Accumulating	N/A	
Class SH	0.06%	0.16%	Accumulating	N/A	
Class SE	0.06%	0.16%	Distributing	N/A	

January 2023 236 / 1075

Class SEH	0.06%	0.16%	Distributing	N/A	
Institutional Share Classes					
Class I	0.25%	0.12%	Accumulating	N/A	
Class IH	0.25%	0.12%	Accumulating	N/A	
Class IB	0.25%	0.12%	Distributing	N/A	
Class IBx	0.25%	0.12%	Distributing	N/A	
Class IBH	0.25%	0.12%	Distributing	N/A	
Class IBxH	0.25%	0.12%	Distributing	N/A	
Class IE	0.25%	0.12%	Distributing	N/A	
Class IEH	0.25%	0.12%	Distributing	N/A	
Class K	0.25%	0.12%	Accumulating	N/A	
Class KH	0.25%	0.12%	Accumulating	N/A	
Class KE	0.25%	0.12%	Distributing	N/A	
Class KEH	0.25%	0.12%	Distributing	N/A	
Class Z	0.00%	0.00%	Accumulating	N/A	
Class ZH	0.00%	0.00%	Accumulating	N/A	
Class ZB	0.00%	0.00%	Distributing	N/A	•
Class ZBH	0.00%	0.00%	Distributing	N/A	

January 2023 237 / 1075

q) Robeco QI European Active Equities

Investment policy

Objective

The Sub-fund aims to provide long term capital growth while at the same time aiming for a better sustainability profile compared to the Benchmark by promoting certain ESG (i.e. Environmental, Social and corporate Governance) characteristics and integrating sustainability risks in the investment process.

Strategy

The aim of the Sub-fund is to provide long term capital growth by taking exposure of at least two thirds of the total assets of the Sub-fund to equities of companies incorporated or exercising a preponderant part of their economic activities in Europe.

The Sub-fund is actively managed. The Sub-fund uses a quantitative stock selection strategy which ranks stocks on their expected future relative performance using three factors a strategy focusing on stocks with an attractive valuation (Value); a strategy focusing on stocks of companies with a medium term attractive performance trend (Momentum); and a strategy focusing on high quality equities, e.g. equity of companies with strong balance sheets and high profitability (Quality). The majority of stocks selected through this approach will be components of the Benchmark, but stocks outside the Benchmark may be selected too.

The Sub-fund promotes environmental and/or social characteristics within the meaning of Article 8 of the Regulation (EU) 2019/2088 of 27 November 2019 on sustainability-related disclosures in the financial sector. The Sub-fund strives for economic results, while at the same time taking into account environmental, social and governance characteristics which are further explained in Appendix VIII.

The Sub-fund can deviate from the weightings of the Benchmark. Highly ranked stocks are overweighted against the Benchmark, whereas low-ranked stocks are underweighted, resulting in a well-diversified portfolio. The Sub-fund aims to outperform the Benchmark over the long run, whilst still controlling relative risk through the applications of limits (on currencies, countries and sectors) to the extent of deviation from the Benchmark. This will consequently limit the deviation of the performance relative to the Benchmark.

The Benchmark is a broad market weighted index that is not consistent with the environmental, social and governance characteristics promoted by the Sub-fund.

Financial Instruments and Investment Restrictions With due consideration given to the investment restrictions and to the extent permitted by the applicable legislation, the Sub-fund invests in equities, convertible bonds, securities issued and/or guaranteed by government, public or local authority with a minimum rating of investment grade, non-government bonds, units of UCITS and/or other UCIs and derivatives to achieve the investment goals of the Sub-fund.

The Sub-fund may also invest in money market instruments, bank deposits (other than deposits at sight) and other eligible liquid assets for treasury purposes and in case of unfavourable market conditions.

The Sub-fund may hold up to 20% of its net assets in ancillary liquid assets (bank deposits at sight, such as cash held in current accounts). Under exceptionally unfavourable market conditions and if justified in the interest of the Shareholders, the Sub-fund may temporarily exceed the aforementioned limit for investment in ancillary liquid assets and other liquid instruments.

Exchange traded and over-the-counter derivatives are permitted, including but not limited to futures, swaps and currency forwards. Whilst the Sub-fund may use derivatives extensively for investment purposes as well as for hedging and efficient portfolio management, it does not intend to utilize derivatives extensively for such purposes. The Sub-fund does not however use a specific derivatives strategy but will use derivatives non-extensively for investment purposes in accordance with its investment policies and for efficiently managing the investments of the Sub-fund.

The Sub-fund will not invest directly in:

- options, and
- swaptions.

Currency

The Sub-fund is exposed to the exchange rate movements of the currencies in which the assets of the Sub-fund are denominated.

January 2023 238 / 1075

Profile of the typical Investor

The Sub-fund is suitable for Investors who seek ESG considerations to be integrated as binding element in the investment process, while still seeking optimum returns. This Sub-fund is suitable for Investors who see funds as a convenient way of participating in capital market developments. It is also suitable for informed and/or experienced Investors wishing to attain defined investment objectives. The Sub-fund does not provide a capital guarantee. The Investor must be able to accept volatility. This Sub-fund is suitable for Investors who can afford to set aside the capital for at least 5-7 years. It can accommodate the investment objective of capital growth, income and/or portfolio diversification.

Please note that such information is provided for reference only and Investors should consider their own circumstances, including without limitation, their own risk tolerance level, financial circumstance, investment objective etc., before making any investment decisions. If in doubt, Investors should seek professional advice.

Risk profile of the Sub-fund

The investments in equity of companies may involve risks (for example linked to transferable securities and stock markets), such as exchange rates and volatility risks. The Sub-fund's investments are subject to market fluctuations. No assurance can, therefore, be given that the Sub-fund's investment objective will be achieved. It cannot be guaranteed either that the value of a Share in the Sub-fund will not fall below its value at the time of acquisition.

The sustainability risk profile can be split into different sustainability risk sources and expressed using five categories, ranging from (1) very low risk till (5) very high risk. The risk classification relates to both the probability and potential negative impact of sustainability risk on the portfolio return. The classification relates to the portfolio only: there is no comparison to any benchmark.

Robeco distinguishes between sustainability risk of companies and governments. For companies, there is a total risk classification, a classification of environmental risks, a classification of social risks, and a classification of governance risk. The classifications are based on a variety of Environmental, Social, and Governance (ESG) issues provided by a third party that is specialized in the assessment of sustainability risks. The classification provides an indication of the probability and potential impact of an ESG event in the period of one year.

Company Risk	Very Low	Low	Medium	High	Very High
Sustainability Risk (Overall)		Χ			
Environmental Risk		Χ			
Social Risk		Χ			
Governance Risk		Χ			

Robeco makes use of a climate risk metric provided by a third party specialized in climate risk. Based on a 1.5-degrees decarbonization pathway, the potential impact of climate transition risk is estimated. This is a reflection of the potential decarbonization costs for the next 80 years, of which the heavy point is estimated to be approximately in 15 years. This impact on return is compared to the market risk profile of the fund and turned into risk classification.

Company Risk	Very Low	Low	Medium	High	Very High
Climate Transition Risk		Χ			

Climate change leads to extreme weather events that may have a negative economic impact on investments. Based on a climate risk model provided by a third party specialized in climate risk, the physical risks that the portfolio is most vulnerable to are assessed. This Sub-fund's primary physical risks are (1) Extreme Heat, (2) Coastal Flooding, and (3) Tropical Cyclone.

Climate risk models are complex and surrounded by a high degree of uncertainty as result of assumptions and availability of data. As result, a change in the methodology may lead to a change in the risk classification. The climate risk model assesses the potential costs for decarbonizing for

January 2023 239 / 1075

companies. Active policies and ambitions of companies are not taken into account contrary to the 'ESG' scores that focus on policies and ambitions.

Risk considerations for the Sub-fund

Investors should note that, in addition to the above mentioned risks, the Sub-fund may use derivatives as part of its investment strategy and such investments are inherently volatile and the Sub-fund could potentially be exposed to additional risks and costs should the market move against it. Such market conditions could mean that Investors could, in certain circumstances, face minimal or no returns, or may even suffer a loss on such investments.

The investment risk will be measured using quantitative techniques. The investment risk of using derivatives is also incorporated in these quantitative techniques. For more information regarding e.g. the exposure calculation method, the maximum leverage or the expected levels of leverage as a result of the use of derivatives as well as a brief explanation as to the basis for such calculation, please consult APPENDIX III — RISK MANAGEMENT PROCESS.

Base currency

EUR

Type of Currency Hedged Share Classes (H) Portfolio Hedge

Issue date

15 September 2017

Share Classes	Management fee	Service fee	Туре	Performance Fee portion	
Regular Share Classes					
Class A	1.50%	0.16%	Accumulating	N/A	
Class AH	1.50%	0.16%	Accumulating	N/A	
Class A1	1.50%	0.16%	Distributing	N/A	
Class A1H	1.50%	0.16%	Distributing	N/A	
Class B	1.00%	0.16%	Distributing	N/A	
Class BH	1.00%	0.16%	Distributing	N/A	
Class Bx	1.00%	0.16%	Distributing	N/A	
Class BxH	1.00%	0.16%	Distributing	N/A	
Class D	1.00%	0.16%	Accumulating	N/A	
Class DH	1.00%	0.16%	Accumulating	N/A	
Class D2	1.50%	0.16%	Accumulating	N/A	
Class D2H	1.50%	0.16%	Accumulating	N/A	
Class D3	1.50%	0.16%	Distributing	N/A	
Class D3H	1.50%	0.16%	Distributing	N/A	
Class E	1.00%	0.16%	Distributing	N/A	
Class EH	1.00%	0.16%	Distributing	N/A	
Class M	2.25%	0.16%	Accumulating	N/A	
Class MH	2.25%	0.16%	Accumulating	N/A	
Class M2	2.50%	0.16%	Accumulating	N/A	
Class M2H	2.50%	0.16%	Accumulating	N/A	
Class M3	2.50%	0.16%	Distributing	N/A	
Class M3H	2.50%	0.16%	Distributing	N/A	
Privileged Share Classes					
Class C	0.50%	0.16%	Distributing	N/A	
Class CH	0.50%	0.16%	Distributing	N/A	
Class Cx	0.50%	0.16%	Distributing	N/A	
Class CxH	0.50%	0.16%	Distributing	N/A	
Class F	0.50%	0.16%	Accumulating	N/A	
Class FH	0.50%	0.16%	Accumulating	N/A	
Class G	0.50%	0.16%	Distributing	N/A	
Class GH	0.50%	0.16%	Distributing	N/A	
Class S	0.50%	0.16%	Accumulating	N/A	
Class SH	0.50%	0.16%	Accumulating	N/A	
Institutional Share Classes			.,,		
Class I	0.55%	0.12%	Accumulating	N/A	
Class IH	0.55%	0.12%	Accumulating	N/A	
Class IB	0.55%	0.12%	Distributing	N/A	

January 2023 240 / 1075

Class IBx	0.55%	0.12%	Distributing	N/A	
Class IBH	0.55%	0.12%	Distributing	N/A	
Class IBxH	0.55%	0.12%	Distributing	N/A	
Class IE	0.55%	0.12%	Distributing	N/A	
Class Z	0.00%	0.00%	Accumulating	N/A	
Class ZH	0.00%	0.00%	Accumulating	N/A	
Class ZB	0.00%	0.00%	Distributing	N/A	
Class ZBH	0.00%	0.00%	Distributing	N/A	

January 2023 241 / 1075

3. Theme Equity Sub-funds

a) Robeco New World Financials

Investment policy

Objective

The aim of the Sub-fund is to provide long term capital growth while at the same time promoting certain ESG (i.e. Environmental, Social and corporate Governance) characteristics and integrating sustainability risks in the investment process.

Strategy

The Sub-fund will take exposure of at least two-thirds of the total assets to equities of companies all over the world which operate within the financial services sector. The Sub-fund may hold the major part of its investments in companies domiciled in emerging markets or in companies that derive the majority of their revenues from emerging countries.

The Sub-fund promotes environmental and/or social characteristics within the meaning of Article 8 of the Regulation (EU) 2019/2088 of 27 November 2019 on sustainability-related disclosures in the financial sector. The Sub-fund strives for economic results, while at the same time taking into account environmental, social and governance characteristics which are further explained in Appendix VIII.

The Sub-fund is actively managed. The majority of stocks selected will be components of the Benchmark, but stocks outside the Benchmark may be selected too. The Sub-fund can deviate substantially from the issuer, country and sector weightings of the Benchmark. There are no restrictions on the deviation from the Benchmark.

The Benchmark is a broad market weighted index that is not consistent with the environmental, social and governance characteristics promoted by the Sub-fund.

Financial Instruments and Investment Restrictions With due consideration given to the investment restrictions and to the extent permitted by the applicable legislation, the Sub-fund may invest in equities, convertible bonds, bonds, units of UCITS and/or other UCIs and derivatives to achieve the investment goals of the Sub-fund.

The Sub-fund may also invest in money market instruments, bank deposits (other than deposits at sight) and other eligible liquid assets for treasury purposes and in case of unfavourable market conditions.

The Sub-fund may hold up to 20% of its net assets in ancillary liquid assets (bank deposits at sight, such as cash held in current accounts). Under exceptionally unfavourable market conditions and if justified in the interest of the Shareholders, the Sub-fund may temporarily exceed the aforementioned limit for investment in ancillary liquid assets and other liquid instruments.

Exchange traded and over-the-counter derivatives are permitted, including but not limited to futures, swaps and currency forwards. Whilst the Sub-fund may use derivatives extensively for investment purposes as well as for hedging and efficient portfolio management, it does not intend to utilize derivatives extensively for such purposes. The Sub-fund does not however use a specific derivatives strategy but will use derivatives non-extensively for investment purposes in accordance with its investment policies and for efficiently managing the investments of the Sub-fund.

For the purpose of gaining exposure to shares of companies of the People's Republic of China ("PRC") listed in China, the Sub-fund may invest up to 30% of its net assets in China A-shares (via RQFII and/or QFII and/or Hong Kong Stock Connect programmes) and China B-shares issued by companies in the PRC and listed on PRC stock exchanges. At least one month's prior notice will be given to Investors if the Subfund intends to invest more than 30% of its net assets in China A-shares and China B-shares and the Prospectus will be updated accordingly.

The Sub-fund will not invest directly in:

- options, and
- swaptions.

Currency

The Sub-fund aims to align the currency exposure of the Sub-fund with the Benchmark including through the use of derivatives.

January 2023 242 / 1075

Profile of the typical Investor

The Sub-fund is suitable for Investors who seek ESG considerations to be integrated as binding element in the investment process, while still seeking optimum returns. Sub-fund is suitable for Investors who see funds as a convenient way of participating in capital market developments. It is also suitable for informed and/or experienced Investors wishing to attain defined investment objectives. The Sub-fund does not provide a capital guarantee. The Investor must be able to accept volatility. This Sub-fund is suitable for Investors who can afford to set aside the capital for at least 5-7 years. It can accommodate the investment objective of capital growth, income and/or portfolio diversification.

Please note that such information is provided for reference only and Investors should consider their own circumstances, including without limitation, their own risk tolerance level, financial circumstance, investment objective etc., before making any investment decisions. If in doubt, Investors should seek professional advice.

Risk profile of the Sub-fund

In emerging and less developed markets the legal, judicial and regulatory infrastructure is still developing and there may be legal uncertainty both for local market participants and their overseas counterparts. Some markets may carry higher risks for Investors who should therefore ensure that, before investing, they understand the risks involved and are satisfied that despite the substantial risk of loss of investment, their investment is suitable as part of their portfolio.

This Sub-fund might invest in China A-shares. Investments in China A-shares carry increased risks, most notably liquidity and credit risks. For further information on these risks, Investors should refer to the heading "Chinese markets risks" under "Section 4 – Risk Considerations" above.

Also, the investments in equity of companies may involve risks (for example linked to transferable securities and stock markets), such as exchange rates and volatility risks. The Sub-fund's investments are subject to market fluctuations. No assurance can, therefore, be given that the Sub-fund's investment objective will be achieved. It cannot be guaranteed either that the value of a Share in the Sub-fund will not fall below its value at the time of acquisition.

The sustainability risk profile can be split into different sustainability risk sources and expressed using five categories, ranging from (1) very low risk till (5) very high risk. The risk classification relates to both the probability and potential negative impact of sustainability risk on the portfolio return. The classification relates to the portfolio only: there is no comparison to any benchmark.

Robeco distinguishes between sustainability risk of companies and governments. For companies, there is a total risk classification, a classification of environmental risks, a classification of social risks, and a classification of governance risk. The classifications are based on a variety of Environmental, Social, and Governance (ESG) issues provided by a third party that is specialized in the assessment of sustainability risks. The classification provides an indication of the probability and potential impact of an ESG event in the period of one year.

Carrage Biala	Manuelland	1	14 - J	11 mb	17 - m - 11 that
Company Risk	Very Low	Low	Medium	Hign	Very High
Sustainability Risk (Overall)			X		
Environmental Risk	Χ				
Social Risk			Χ		
Governance Risk			Χ		

Robeco makes use of a climate risk metric provided by a third party specialized in climate risk. Based on a 1.5-degrees decarbonization pathway, the potential impact of climate transition risk is estimated. This is a reflection of the potential decarbonization costs for the next 80 years, of which the heavy point is estimated to be approximately in 15 years. This impact on return is compared to the market risk profile of the fund and turned into risk classification.

Company Risk	Very Low	Low	Medium	High	Very High
Climate Transition Risk	Χ				

January 2023 243 / 1075

Climate change leads to extreme weather events that may have a negative economic impact on investments. Based on a climate risk model provided by a third party specialized in climate risk, the physical risks that the portfolio is most vulnerable to are assessed. This Sub-fund's primary physical risks are (1) Extreme Heat, (2) Coastal Flooding, and (3) Tropical Cyclone.

Climate risk models are complex and surrounded by a high degree of uncertainty as result of assumptions and availability of data. As result, a change in the methodology may lead to a change in the risk classification. The climate risk model assesses the potential costs for decarbonizing for companies. Active policies and ambitions of companies are not taken into account contrary to the 'ESG' scores that focus on policies and ambitions.

Risk considerations for the Subfund Investors should note that, in addition to the above mentioned risks, the Sub-fund may use derivatives as part of its investment strategy and such investments are inherently volatile and the Sub-fund could potentially be exposed to additional risks and costs should the market move against it. Such market conditions could mean that Investors could, in certain circumstances, face minimal or no returns, or may even suffer a loss on such investments.

The investment risk will be measured using quantitative techniques. The investment risk of using derivatives is also incorporated in these quantitative techniques. For more information regarding e.g. the exposure calculation method, the maximum leverage or the expected levels of leverage as a result of the use of derivatives as well as a brief explanation as to the basis for such calculation, please consult APPENDIX III — RISK MANAGEMENT PROCESS.

Base currency

EUR

Type of Currency Hedged Share Classes (H) Portfolio Hedge

Issue date

15 July 1999

Share Classes	Management fee	Service fee	Туре	Performance Fee	
Regular share classes				μοιτιστι	
Class A	1.75%	0.16%	Accumulating	N/A	
Class AH	1.75%	0.16%	Accumulating Accumulating	N/A N/A	
Class A1	1.75%	0.16%	Distributing	N/A N/A	
Class A1H	1.75%	0.16%	Distributing	N/A	
Class B	1.50%	0.16%	Distributing	N/A	
Class BH	1.50%	0.16%	Distributing	N/A	
Class D	1.50%	0.16%	Accumulating	N/A	
Class DH	1.50%	0.16%	Accumulating	N/A	
Class D2	1.75%	0.16%	Accumulating	N/A	
Class D2H	1.75%	0.16%	Accumulating	N/A	
Class D3	1.75%	0.16%	Distributing	N/A	
Class D3H	1.75%	0.16%	Distributing	N/A	
Class E	1.50%	0.16%	Distributing	N/A	
Class EH	1.50%	0.16%	Distributing	N/A	
Class M	2.00%	0.16%	Accumulating	N/A	
Class MH	2.00%	0.16%	Accumulating	N/A	
Class M2	2.50%	0.16%	Accumulating	N/A	
Class M2H	2.50%	0.16%	Accumulating	N/A	
Class M3	2.50%	0.16%	Distributing	N/A	
Class M3H	2.50%	0.16%	Distributing	N/A	
Privileged share classes			.,		
Class C	0.75%	0.16%	Distributing	N/A	
Class CH	0.75%	0.16%	Distributing	N/A	
Class Cx	0.75%	0.16%	Distributing	N/A	
Class CxH	0.75%	0.16%	Distributing	N/A	
Class F	0.75%	0.16%	Accumulating	N/A	
Class FH	0.75%	0.16%	Accumulating	N/A	

January 2023 244 / 1075

Class G	0.75%	0.16%	Distributing	N/A	
Class GH	0.75%	0.16%	Distributing	N/A	
Institutional share cla	sses				
Class I	0.80%	0.12%	Accumulating	N/A	
Class IH	0.80%	0.12%	Accumulating	N/A	
Class IB	0.80%	0.12%	Distributing	N/A	
Class IBx	0.80%	0.12%	Distributing	N/A	
Class IBH	0.80%	0.12%	Distributing	N/A	
Class IBxH	0.80%	0.12%	Distributing	N/A	
Class IE	0.80%	0.12%	Distributing	N/A	
Class Y	0.80%	0.12%	Distributing	N/A	
Class YE	0.80%	0.12%	Distributing	N/A	
Class Z	0.00%	0.00%	Accumulating	N/A	
Class ZH	0.00%	0.00%	Accumulating	N/A	•
Class ZB	0.00%	0.00%	Distributing	N/A	•
Class ZBH	0.00%	0.00%	Distributing	N/A	

January 2023 245 / 1075

b) Robeco Sustainable Property Equities

Investment policy

Objective

The aim of the Sub-fund is to provide long term capital growth while at the same time aiming for a better sustainability profile compared to the Benchmark by promoting certain ESG (i.e. Environmental, Social and corporate Governance) characteristics and integrating sustainability risks in the investment process. The Sub-fund also aims for an improved environmental footprint compared to the Benchmark.

Strategy

The Sub-fund will take exposure of at least two-thirds of its total assets to equities (including Real Estate Investment Trusts) which are issued by real estate investment institutions. The Sub-fund will take exposure of at least two-thirds of its total assets to equities (including Real Estate Investment Trusts) of companies that mainly operate in mature economies (developed markets).

The Sub-fund promotes environmental and/or social characteristics within the meaning of Article 8 of the Regulation (EU) 2019/2088 of 27 November 2019 on sustainability-related disclosures in the financial sector. The Sub-fund strives for economic results, while at the same time taking into account environmental, social and governance characteristics which are further explained in Appendix VIII.

The Sub-fund is actively managed. The investment policy is not constrained by a Benchmark but the Sub-fund may use a Benchmark for comparison purposes. The majority of stocks selected will be components of the Benchmark, but stocks outside the Benchmark may be selected too. The Sub-fund can deviate substantially from the issuer, country and sector weightings of the Benchmark. There are no restrictions on the deviation from the Benchmark.

The Benchmark is a broad market weighted index that is not consistent with the environmental, social and governance characteristics promoted by the Sub-fund.

Financial Instruments and Investment Restrictions With due consideration given to the investment restrictions and to the extent permitted by the applicable legislation, the Sub-fund may invest in equities, convertible bonds, bonds, units of UCITS and/or other UCIs and derivatives to achieve the investment goals of the Sub-fund.

The Sub-fund may also invest in money market instruments, bank deposits (other than deposits at sight) and other eliqible liquid assets for treasury purposes and in case of unfavourable market conditions.

The Sub-fund may hold up to 20% of its net assets in ancillary liquid assets (bank deposits at sight, such as cash held in current accounts). Under exceptionally unfavourable market conditions and if justified in the interest of the Shareholders, the Sub-fund may temporarily exceed the aforementioned limit for investment in ancillary liquid assets and other liquid instruments.

Exchange traded and over-the-counter derivatives are permitted, including but not limited to futures, swaps and currency forwards. Whilst the Sub-fund may use derivatives extensively for investment purposes as well as for hedging and efficient portfolio management, it does not intend to utilize derivatives extensively for such purposes. The Sub-fund does not however use a specific derivatives strategy but will use derivatives non-extensively for investment purposes in accordance with its investment policies and for efficiently managing the investments of the Sub-fund.

The Sub-fund will not invest directly in:

- options, and
- swaptions.

Currency

The Sub-fund aims to align the currency exposure of the Sub-fund with the Benchmark including through the use of derivatives.

Profile of the typical Investor

The Sub-fund is suitable for Investors who want ESG considerations to be integrated as binding element in the investment process, but also to make a contribution to an environmental objective e.g. environmental footprint reduction, in addition to creating returns. It is also suitable for informed and/or experienced Investors wishing to attain defined investment objectives. The Sub-fund does not provide a capital guarantee. The Investor must be able to accept volatility. This Sub-fund is suitable for Investors who can afford to set aside the capital for at least 5-7 years. It can accommodate the investment objective of capital growth, income and/or portfolio diversification.

Please note that such information is provided for reference only and Investors should consider their own circumstances, including without limitation, their own risk tolerance level, financial circumstance,

January 2023 246 / 1075

investment objective etc., before making any investment decisions. If in doubt, Investors should seek professional advice.

Risk profile of the Sub-fund

The investments in equity of companies may involve risks (for example linked to transferable securities and stock markets), such as exchange rates and volatility risks. The Sub-fund's investments are subject to market fluctuations. No assurance can, therefore, be given that the Sub-fund's investment objective will be achieved. It cannot be guaranteed either that the value of a Share in the Sub-fund will not fall below its value at the time of acquisition.

The sustainability risk profile can be split into different sustainability risk sources and expressed using five categories, ranging from (1) very low risk till (5) very high risk. The risk classification relates to both the probability and potential negative impact of sustainability risk on the portfolio return. The classification relates to the portfolio only: there is no comparison to any benchmark.

Robeco distinguishes between sustainability risk of companies and governments. For companies, there is a total risk classification, a classification of environmental risks, a classification of social risks, and a classification of governance risk. The classifications are based on a variety of Environmental, Social, and Governance (ESG) issues provided by a third party that is specialized in the assessment of sustainability risks. The classification provides an indication of the probability and potential impact of an ESG event in the period of one year.

Company Risk	Very Low	Low	Medium	High	Very High
Sustainability Risk (Overall)		Χ			
Environmental Risk	Χ				
Social Risk		Χ			
Governance Risk		Χ			

Robeco makes use of a climate risk metric provided by a third party specialized in climate risk. Based on a 1.5-degrees decarbonization pathway, the potential impact of climate transition risk is estimated. This is a reflection of the potential decarbonization costs for the next 80 years, of which the heavy point is estimated to be approximately in 15 years. This impact on return is compared to the market risk profile of the fund and turned into risk classification.

Company Risk	Very Low	Low	Medium	High	Very High
Climate Transition Risk	Х				

Climate change leads to extreme weather events that may have a negative economic impact on investments. Based on a climate risk model provided by a third party specialized in climate risk, the physical risks that the portfolio is most vulnerable to are assessed. This Sub-fund's primary physical risks are (1) Coastal Flooding, (2) Tropical Cyclone, and (3) Fluvial Flooding.

Climate risk models are complex and surrounded by a high degree of uncertainty as result of assumptions and availability of data. As result, a change in the methodology may lead to a change in the risk classification. The climate risk model assesses the potential costs for decarbonizing for companies. Active policies and ambitions of companies are not taken into account contrary to the 'ESG' scores that focus on policies and ambitions.

Risk considerations for the Subfund Investors should note that, in addition to the above mentioned risks, the Sub-fund may use derivatives as part of its investment strategy and such investments are inherently volatile and the Sub-fund could potentially be exposed to additional risks and costs should the market move against it. Such market conditions could mean that Investors could, in certain circumstances, face minimal or no returns, or may even suffer a loss on such investments.

The investment risk will be measured using quantitative techniques. The investment risk of using derivatives is also incorporated in these quantitative techniques. For more information regarding e.g. the exposure calculation method, the maximum leverage or the expected levels of leverage as a result of the

January 2023 247 / 1075

use of derivatives as well as a brief explanation as to the basis for such calculation, please consult APPENDIX III — RISK MANAGEMENT PROCESS.

Base currency EUR

Type of Currency Hedged Share Classes (H)

Portfolio Hedge

Issue date 10 May 2004

Share Classes	Management	Service fee	Туре	Performance	
	fee		31	Fee portion	
Regular share classes	S				
Class A	1.75%	0.16%	Accumulating	N/A	
Class AH	1.75%	0.16%	Accumulating	N/A	
Class A1	1.75%	0.16%	Distributing	N/A	
Class A1H	1.75%	0.16%	Distributing	N/A	
Class B*	1.40%	0.16%	Distributing	N/A	
Class BH*	1.40%	0.16%	Distributing	N/A	
Class D	1.40%	0.16%	Accumulating	N/A	
Class DH	1.40%	0.16%	Accumulating	N/A	
Class D2	1.75%	0.16%	Accumulating	N/A	
Class D2H	1.75%	0.16%	Accumulating	N/A	
Class D3	1.75%	0.16%	Distributing	N/A	
Class D3H	1.75%	0.16%	Distributing	N/A	
Class E*	1.40%	0.16%	Distributing	N/A	
Class EH*	1.40%	0.16%	Distributing	N/A	
Class M	2.00%	0.16%	Accumulating	N/A	
Class MB	2.00%	0.16%	Distributing	N/A	
Class MBx	2.00%	0.16%	Distributing	N/A	
Class MBxH	2.00%	0.16%	Distributing	N/A	
Class MH	2.00%	0.16%	Accumulating	N/A	
Class M2	2.50%	0.16%	Accumulating	N/A	
Class M2H	2.50%	0.16%	Accumulating	N/A	
Class M3	2.50%	0.16%	Distributing	N/A	
Class M3H	2.50%	0.16%	Distributing	N/A	
Privileged share class		0.1070	Distributing	14/11	
Class C*	0.70%	0.16%	Distributing	N/A	
Class CH*	0.70%	0.16%	Distributing	N/A	
Class Cx	0.70%	0.16%	Distributing	N/A	
Class CxH	0.70%	0.16%	Distributing	N/A	
Class F	0.70%	0.16%	Accumulating	N/A	
Class FH	0.70%	0.16%	Accumulating	N/A	
Class G*	0.70%	0.16%	Distributing	N/A	
Class GH*	0.70%	0.16%	Distributing	N/A	
Institutional share cla		0.1070	Distributing	14/ / 1	
Class I	0.75%	0.12%	Accumulating	N/A	
Class IH	0.75%	0.12%	Accumulating	N/A	
Class IB	0.75%	0.12%	Distributing	N/A	
Class IBx	0.75%	0.12%	Distributing	N/A	
Class IBH	0.75%	0.12%	Distributing	N/A	
Class IBxH	0.75%	0.12%	Distributing	N/A	
Class IE	0.75%	0.12%	Distributing	N/A	
Class IM	1.00%	0.12%	Accumulating	N/A	
Class IMB	1.00%	0.12%	Distributing	N/A	
Class IMH	1.00%	0.12%	Accumulating	N/A	
Class Z	0.00%	0.00%	Accumulating	N/A	
Class ZH	0.00%	0.00%	Accumulating	N/A	
Class ZB	0.00%	0.00%	Distributing	N/A	
Class ZBH	0.00%	0.00%	Distributing	N/A	
CIGSS EDIT	0.00%	0.00%	บเงเกมนแท่	IV/A	

January 2023 248 / 1075



*For promotional purposes, these Share Classes may be referred to as "Robeco High Dividend Sustainable Property Equities" in marketing material for Investors.

See Section 3.1 for a more detailed description of all Fees and Expenses.

January 2023 249 / 1075

c) Robeco Global Consumer Trends

Investment policy

Objective

The aim of the Sub-fund is to provide long term capital growth while at the same time promoting certain ESG (i.e. Environmental, Social and corporate Governance) characteristics and integrating sustainability risks in the investment process.

Strategy

The Sub-fund will take exposure of at least two-thirds of its total assets to equities of companies all over the world which benefit from the expected increase in consumer spending. The Sub-fund may hold the major part of its investments in companies domiciled in emerging markets or in companies that derive the majority of their revenues from emerging countries.

The Sub-fund promotes environmental and/or social characteristics within the meaning of Article 8 of the Regulation (EU) 2019/2088 of 27 November 2019 on sustainability-related disclosures in the financial sector. The Sub-fund strives for economic results, while at the same time taking into account environmental, social and governance characteristics which are further explained in Appendix VIII.

The Sub-fund is actively managed. The majority of stocks selected will be components of the benchmark, but stocks outside the benchmark may be selected too. The investment policy is not constrained by a benchmark but the Sub-fund may use a benchmark for comparison purposes. The Sub-fund can deviate substantially from the issuer, country and sector weightings of the benchmark. There are no restrictions on the deviation from the benchmark.

The benchmark is a broad market weighted index that is not consistent with the environmental, social and governance characteristics promoted by the Sub-fund.

Financial Instruments and Investment Restrictions With due consideration given to the investment restrictions and to the extent permitted by the applicable legislation, the Sub-fund may invest in equities, convertible bonds, bonds, units of UCITS and/or other UCIs and derivatives to achieve the investment goals of the Sub-fund.

The Sub-fund may also invest in money market instruments, bank deposits (other than deposits at sight) and other eliqible liquid assets for treasury purposes and in case of unfavourable market conditions.

The Sub-fund may hold up to 20% of its net assets in ancillary liquid assets (bank deposits at sight, such as cash held in current accounts). Under exceptionally unfavourable market conditions and if justified in the interest of the Shareholders, the Sub-fund may temporarily exceed the aforementioned limit for investment in ancillary liquid assets and other liquid instruments.

Exchange traded and over-the-counter derivatives are permitted, including but not limited to futures, swaps and currency forwards. The Sub-fund may use derivatives exclusively for hedging and index futures for efficient portfolio management. Derivatives will not be used for other investment purposes. The Sub-fund does not use a specific derivatives strategy and financial derivative instruments will not be used extensively.

For the purpose of gaining exposure to shares of companies of the People's Republic of China ("PRC") listed in China, the Sub-fund may invest up to 20% of its net assets in China A-shares (via RQFII and/or QFII and/or Stock Connect programmes) and China B-shares issued by companies in the PRC and listed on PRC stock exchanges. At least one month's prior notice will be given to Investors if the Sub-fund intends to invest more than 20% of its net assets in China A-shares and China B-shares and the Prospectus will be updated accordingly.

The Sub-fund will not invest directly in:

- options, and
- swaptions.

Currency

The Sub-fund is exposed to the exchange rate movements of the currencies in which the assets of the Sub-fund are denominated. For the management of the Sub-fund, expectations of currency returns will be taken into consideration when making country allocations/stock selection decisions.

Profile of the typical Investor

The Sub-fund is suitable for Investors who seek ESG considerations to be integrated as binding element in the investment process, while still seeking optimum returns. This Sub-fund is suitable for Investors who see funds as a convenient way of participating in capital market developments. It is also suitable for informed and/or experienced Investors wishing to attain defined investment objectives. The Sub-fund does

January 2023 250 / 1075

not provide a capital guarantee. The Investor must be able to accept volatility. This Sub-fund is suitable for Investors who can afford to set aside the capital for at least 5-7 years. It can accommodate the investment objective of capital growth, income and/or portfolio diversification.

Please note that such information is provided for reference only and Investors should consider their own circumstances, including without limitation, their own risk tolerance level, financial circumstance, investment objective etc., before making any investment decisions. If in doubt, Investors should seek professional advice.

Risk profile of the Sub-fund

In emerging and less developed markets the legal, judicial and regulatory infrastructure is still developing and there may be legal uncertainty both for local market participants and their overseas counterparts. Some markets may carry higher risks for Investors who should therefore ensure that, before investing, they understand the risks involved and are satisfied that despite the substantial risk of loss of investment, their investment is suitable as part of their portfolio.

This Sub-fund might invest in China A-shares. Investments in China A-shares carry increased risks, most notably liquidity and credit risks. For further information on these risks, Investors should refer to the heading "Chinese markets risks" under "Section 4 – Risk Considerations" above.

Also, the investments in equity of companies may involve risks (for example linked to transferable securities and stock markets), such as exchange rates and volatility risks. The Sub-fund's investments are subject to market fluctuations. No assurance can, therefore, be given that the Sub-fund's investment objective will be achieved. It cannot be guaranteed either that the value of a Share in the Sub-fund will not fall below its value at the time of acquisition.

The sustainability risk profile can be split into different sustainability risk sources and expressed using five categories, ranging from (1) very low risk till (5) very high risk. The risk classification relates to both the probability and potential negative impact of sustainability risk on the portfolio return. The classification relates to the portfolio only: there is no comparison to any benchmark.

Robeco distinguishes between sustainability risk of companies and governments. For companies, there is a total risk classification, a classification of environmental risks, a classification of social risks, and a classification of governance risk. The classifications are based on a variety of Environmental, Social, and Governance (ESG) issues provided by a third party that is specialized in the assessment of sustainability risks. The classification provides an indication of the probability and potential impact of an ESG event in the period of one year.

Company Risk	Very Low	Low	Medium	High	Very High
Sustainability Risk (Overall)			Х		
Environmental Risk	X				
Social Risk			Χ		
Governance Risk		Χ			

Robeco makes use of a climate risk metric provided by a third party specialized in climate risk. Based on a 1.5-degrees decarbonization pathway, the potential impact of climate transition risk is estimated. This is a reflection of the potential decarbonization costs for the next 80 years, of which the heavy point is estimated to be approximately in 15 years. This impact on return is compared to the market risk profile of the fund and turned into risk classification.

Company Risk	Very Low	Low	Medium	High	Very High
Climate Transition Risk	Χ				

Climate change leads to extreme weather events that may have a negative economic impact on investments. Based on a climate risk model provided by a third party specialized in climate risk, the physical risks that the portfolio is most vulnerable to are assessed. This Sub-fund's primary physical risks are (1) Extreme Heat, (2) Coastal Flooding, and (3) Extreme Precipitation.

January 2023 251 / 1075

Climate risk models are complex and surrounded by a high degree of uncertainty as result of assumptions and availability of data. As result, a change in the methodology may lead to a change in the risk classification. The climate risk model assesses the potential costs for decarbonizing for companies. Active policies and ambitions of companies are not taken into account contrary to the 'ESG' scores that focus on policies and ambitions.

Risk considerations for the Subfund Investors should note that, in addition to the above mentioned risks, the Sub-fund may use derivatives as part of its investment strategy and such investments are inherently volatile and the Sub-fund could potentially be exposed to additional risks and costs should the market move against it. Such market conditions could mean that Investors could, in certain circumstances, face minimal or no returns, or may even suffer a loss on such investments.

The investment risk will be measured using quantitative techniques. The investment risk of using derivatives is also incorporated in these quantitative techniques. For more information regarding e.g. the exposure calculation method, the maximum leverage or the expected levels of leverage as a result of the use of derivatives as well as a brief explanation as to the basis for such calculation, please consult APPENDIX III — RISK MANAGEMENT PROCESS.

Base currency

EUR

Type of Currency Hedged Share Classes (H) Portfolio Hedge

Issue date

10 May 2004

Share Classes	Management	Service fee	Туре	Performance Fee	
	fee			portion	
Regular share classes					
Class A	1.75%	0.16%	Accumulating	N/A	
Class AH	1.75%	0.16%	Accumulating	N/A	
Class A1	1.75%	0.16%	Distributing	N/A	
Class A1H	1.75%	0.16%	Distributing	N/A	
Class B	1.50%	0.16%	Distributing	N/A	
Class BH	1.50%	0.16%	Distributing	N/A	
Class Bx	1.50%	0.16%	Distributing	N/A	
Class BxH	1.50%	0.16%	Distributing	N/A	
Class D	1.50%	0.16%	Accumulating	N/A	
Class DH	1.50%	0.16%	Accumulating	N/A	
Class D2	1.75%	0.16%	Accumulating	N/A	
Class D2H	1.75%	0.16%	Accumulating	N/A	
Class D3	1.75%	0.16%	Distributing	N/A	
Class D3H	1.75%	0.16%	Distributing	N/A	
Class E	1.50%	0.16%	Distributing	N/A	
Class EH	1.50%	0.16%	Distributing	N/A	
Class M	2.00%	0.16%	Accumulating	N/A	
Class MB	2.00%	0.16%	Distributing	N/A	
Class MBx	2.00%	0.16%	Distributing	N/A	
Class MBxH	2.00%	0.16%	Distributing	N/A	
Class MH	2.00%	0.16%	Accumulating	N/A	
Class M2	2.50%	0.16%	Accumulating	N/A	
Class M2H	2.50%	0.16%	Accumulating	N/A	
Class M3	2.50%	0.16%	Distributing	N/A	
Class M3H	2.50%	0.16%	Distributing	N/A	
Privileged share classes					
Class C	0.75%	0.16%	Distributing	N/A	
Class CH	0.75%	0.16%	Distributing	N/A	
Class Cx	0.75%	0.16%	Distributing	N/A	
Class CxH	0.75%	0.16%	Distributing	N/A	
Class F	0.75%	0.16%	Accumulating	N/A	
Class FH	0.75%	0.16%	Accumulating	N/A	_

January 2023 252 / 1075

					
Class G	0.75%	0.16%	Distributing	N/A	
Class GH	0.75%	0.16%	Distributing	N/A	
Institutional share classes					·
Class I	0.80%	0.12%	Accumulating	N/A	
Class IH	0.80%	0.12%	Accumulating	N/A	·
Class IB	0.80%	0.12%	Distributing	N/A	
Class IBx	0.80%	0.12%	Distributing	N/A	
Class IBH	0.80%	0.12%	Distributing	N/A	
Class IBxH	0.80%	0.12%	Distributing	N/A	
Class IE	0.80%	0.12%	Distributing	N/A	
Class IM	1.00%	0.12%	Accumulating	N/A	
Class IMB	1.00%	0.12%	Distributing	N/A	
Class IMH	1.00%	0.12%	Accumulating	N/A	
Class Z	0.00%	0.00%	Accumulating	N/A	·
Class ZH	0.00%	0.00%	Accumulating	N/A	
Class ZB	0.00%	0.00%	Distributing	N/A	
Class ZBH	0.00%	0.00%	Distributing	N/A	

See Section 3.1 for a more detailed description of all Fees and Expenses.

January 2023 253 / 1075

d) Robeco MegaTrends

Investment policy

Objective

The aim of the Sub-fund is to provide long term capital growth while at the same time promoting certain ESG (i.e. Environmental, Social and corporate Governance) characteristics and integrating sustainability risks in the investment process.

Strategy

The Sub-fund will take exposure of at least two-thirds of its total assets to equities of companies all over the world which benefit from growth trends in consumer spending, corporate investments and financial growth trends. The Sub-fund may hold the major part of its investments in companies domiciled in Emerging Countries or in companies that derive the majority of their revenues from emerging markets.

The Sub-fund promotes environmental and/or social characteristics within the meaning of Article 8 of the Regulation (EU) 2019/2088 of 27 November 2019 on sustainability-related disclosures in the financial sector. The Sub-fund strives for economic results, while at the same time taking into account environmental, social and governance characteristics which are further explained in Appendix VIII.

The Sub-fund is actively managed. The majority of stocks selected will be components of the benchmark, but stocks outside the benchmark may be selected too. The investment policy is not constrained by a benchmark but the Sub-fund may use a benchmark for comparison purposes. The Sub-fund can deviate substantially from the issuer, country and sector weightings of the benchmark. There are no restrictions on the deviation from the benchmark.

The benchmark is a broad market weighted index that is not consistent with the environmental, social and governance characteristics promoted by the Sub-fund.

Financial Instruments and Investment Restrictions With due consideration given to the investment restrictions and to the extent permitted by the applicable legislation, the Sub-fund may invest in equities, convertible bonds, bonds, units of UCITS and/or other UCIs and derivatives to achieve the investment goals of the Sub-fund.

The Sub-fund may also invest in money market instruments, bank deposits (other than deposits at sight) and other eliqible liquid assets for treasury purposes and in case of unfavourable market conditions.

The Sub-fund may hold up to 20% of its net assets in ancillary liquid assets (bank deposits at sight, such as cash held in current accounts). Under exceptionally unfavourable market conditions and if justified in the interest of the Shareholders, the Sub-fund may temporarily exceed the aforementioned limit for investment in ancillary liquid assets and other liquid instruments.

For the purpose of gaining exposure to shares of companies of the People's Republic of China ("PRC") listed in China, the Sub-fund may invest up to 30% of its net assets in China A-shares (via RQFII and/or QFII and/or Stock Connect programmes) and China B-shares issued by companies in the PRC and listed on PRC stock exchanges. At least one month's prior notice will be given to Investors if the Sub-fund intends to invest more than 30% of its net assets in China A-shares and China B-shares and the Prospectus will be updated accordingly.

Exchange traded and over-the-counter derivatives are permitted, including but not limited to futures, swaps and currency forwards. Whilst the Sub-fund may use derivatives extensively for investment purposes as well as for hedging and efficient portfolio management, it does not intend to utilize derivatives extensively for such purposes. The Sub-fund does not however use a specific derivatives strategy but will use derivatives non-extensively for investment purposes in accordance with its investment policies and for efficiently managing the investments of the Sub-fund.

The Sub-fund will not invest directly in:

- options, and
- swaptions.

Currency

The Sub-fund is exposed to the exchange rate movements of the currencies in which the assets of the Sub-fund are denominated. For the management of the Sub-fund, expectations of currency returns will be taken into consideration when making country allocations/stock selection decisions.

Profile of the typical Investor

The Sub-fund is suitable for Investors who seek ESG considerations to be integrated as binding element in the investment process, while still seeking optimum returns. This Sub-fund is suitable for Investors who see funds as a convenient way of participating in capital market developments. It is also suitable for informed and/or experienced Investors wishing to attain defined investment objectives. The Sub-fund

January 2023 254 / 1075

does not provide a capital guarantee. The Investor must be able to accept volatility. This Sub-fund is suitable for Investors who can afford to set aside the capital for at least 5-7 years. It can accommodate the investment objective of capital growth, income and/or portfolio diversification.

Please note that such information is provided for reference only and Investors should consider their own circumstances, including without limitation, their own risk tolerance level, financial circumstance, investment objective etc., before making any investment decisions. If in doubt, Investors should seek professional advice.

Risk profile of the Sub-fund

In emerging and less developed markets the legal, judicial and regulatory infrastructure is still developing and there may be legal uncertainty both for local market participants and their overseas counterparts. Some markets may carry higher risks for Investors who should therefore ensure that, before investing, they understand the risks involved and are satisfied that despite the substantial risk of loss of investment, their investment is suitable as part of their portfolio.

This Sub-fund might invest in China A-shares. Investments in China A-shares carry increased risks, most notably liquidity and credit risks. For further information on these risks, Investors should refer to the heading "Chinese markets risks" under "Section 4 – Risk Considerations" above.

Also, the investments in equity of companies may involve risks (for example linked to transferable securities and stock markets), such as exchange rates and volatility risks. The Sub-fund's investments are subject to market fluctuations. No assurance can, therefore, be given that the Sub-fund's investment objective will be achieved. It cannot be guaranteed either that the value of a Share in the Sub-fund will not fall below its value at the time of acquisition.

The sustainability risk profile can be split into different sustainability risk sources and expressed using five categories, ranging from (1) very low risk till (5) very high risk. The risk classification relates to both the probability and potential negative impact of sustainability risk on the portfolio return. The classification relates to the portfolio only: there is no comparison to any benchmark.

Robeco distinguishes between sustainability risk of companies and governments. For companies, there is a total risk classification, a classification of environmental risks, a classification of social risks, and a classification of governance risk. The classifications are based on a variety of Environmental, Social, and Governance (ESG) issues provided by a third party that is specialized in the assessment of sustainability risks. The classification provides an indication of the probability and potential impact of an ESG event in the period of one year.

Company Risk	Very Low	Low	Medium	High	Very High
Sustainability Risk (Overall)		Χ			
Environmental Risk	Χ				
Social Risk		Χ			
Governance Risk		Χ			

Robeco makes use of a climate risk metric provided by a third party specialized in climate risk. Based on a 1.5-degrees decarbonization pathway, the potential impact of climate transition risk is estimated. This is a reflection of the potential decarbonization costs for the next 80 years, of which the heavy point is estimated to be approximately in 15 years. This impact on return is compared to the market risk profile of the fund and turned into risk classification.

Company Risk	Very Low	Low	Medium	High	Very High
Climate Transition Risk	Χ				

Climate change leads to extreme weather events that may have a negative economic impact on investments. Based on a climate risk model provided by a third party specialized in climate risk, the physical risks that the portfolio is most vulnerable to are assessed. This Sub-fund's primary physical risks are (1) Coastal Flooding, (2) Extreme Heat, and (3) Tropical Cyclone.

January 2023 255 / 1075

Climate risk models are complex and surrounded by a high degree of uncertainty as result of assumptions and availability of data. As result, a change in the methodology may lead to a change in the risk classification. The climate risk model assesses the potential costs for decarbonizing for companies. Active policies and ambitions of companies are not taken into account contrary to the 'ESG' scores that focus on policies and ambitions.

Risk considerations for the Subfund Investors should note that, in addition to the above mentioned risks, the Sub-fund may use derivatives as part of its investment strategy and such investments are inherently volatile and the Sub-fund could potentially be exposed to additional risks and costs should the market move against it. Such market conditions could mean that Investors could, in certain circumstances, face minimal or no returns, or may even suffer a loss on such investments.

The investment risk will be measured using quantitative techniques. The investment risk of using derivatives is also incorporated in these quantitative techniques. For more information regarding e.g. the exposure calculation method, the maximum leverage or the expected levels of leverage as a result of the use of derivatives as well as a brief explanation as to the basis for such calculation, please consult APPENDIX III — RISK MANAGEMENT PROCESS.

Base currency

EUR

Type of Currency Hedged Share Classes (H) Portfolio Hedge

Issue date

15 November 2013

Share Classes	Management fee	Service fee	Туре	Performance Fee portion
Regular share of	rlasses			portion
Class A	1.50%	0.16%	Accumulating	N/A
Class AH	1.50%	0.16%	Accumulating	N/A
Class A1	1.50%	0.16%	Distributing	N/A
Class A1H	1.50%	0.16%	Distributing	N/A
Class B	1.10%	0.16%	Distributing	N/A
Class BH	1.10%	0.16%	Distributing	N/A
Class Bx	1.10%	0.16%	Distributing	N/A
Class BxH	1.10%	0.16%	Distributing	N/A
Class D	1.10%	0.16%	Accumulating	N/A
Class DH	1.10%	0.16%	Accumulating	N/A
Class D2	1.50%	0.16%	Accumulating	N/A
Class D2H	1.50%	0.16%	Accumulating	N/A
Class D3	1.50%	0.16%	Distributing	N/A
Class D3H	1.50%	0.16%	Distributing	N/A
Class E	1.10%	0.16%	Distributing	N/A
Class EH	1.10%	0.16%	Distributing	N/A
Class M	2.25%	0.16%	Accumulating	N/A
Class MH	2.25%	0.16%	Accumulating	N/A
Class M2	2.50%	0.16%	Accumulating	N/A
Class M2H	2.50%	0.16%	Accumulating	N/A
Class M3	2.50%	0.16%	Distributing	N/A
Class M3H	2.50%	0.16%	Distributing	N/A
Privileged shar	e classes			
Class C	0.55%	0.16%	Distributing	N/A
Class CH	0.55%	0.16%	Distributing	N/A
Class Cx	0.55%	0.16%	Distributing	N/A
Class CxH	0.55%	0.16%	Distributing	N/A
Class F	0.55%	0.16%	Accumulating	N/A
Class FH	0.55%	0.16%	Accumulating	N/A
Class G	0.55%	0.16%	Distributing	N/A
Class GH	0.55%	0.16%	Distributing	N/A
Institutional sh	are classes			
Class I	0.55%	0.12%	Accumulating	N/A
Ciass I	0.5570	U.12/0	Accumulating	11/74

January 2023 256 / 1075

Class IH	0.55%	0.12%	Accumulating	N/A	
Class IB	0.55%	0.12%	Distributing	N/A	
Class IBx	0.55%	0.12%	Distributing	N/A	
Class IBH	0.55%	0.12%	Distributing	N/A	
Class IBxH	0.55%	0.12%	Distributing	N/A	
Class IE	0.55%	0.12%	Distributing	N/A	
Class Z	0.00%	0.00%	Accumulating	N/A	
Class ZH	0.00%	0.00%	Accumulating	N/A	
Class ZB	0.00%	0.00%	Distributing	N/A	
Class ZBH	0.00%	0.00%	Distributing	N/A	

See Section 3.1 for a more detailed description of all Fees and Expenses

January 2023 257 / 1075

e) Robeco Digital Innovations

Investment policy

Objective

The aim of the Sub-fund is to provide long term capital growth while at the same time promoting certain ESG (i.e. Environmental, Social and corporate Governance) characteristics and integrating sustainability risks in the investment process.

Strategy

The Sub-fund will take exposure of at least two-thirds of its total assets to equities of companies all over the world which benefit from the structural growth trends within the production side of the economy, for example robotics, smart manufacturing and cybersecurity. The Sub-fund may hold the major part of its investments in companies domiciled in emerging markets or in companies that derive the majority of their revenues from emerging countries.

The Sub-fund promotes environmental and/or social characteristics within the meaning of Article 8 of the Regulation (EU) 2019/2088 of 27 November 2019 on sustainability-related disclosures in the financial sector. The Sub-fund strives for economic results, while at the same time taking into account environmental, social and governance characteristics which are further explained in Appendix VIII.

The Sub-fund is actively managed. The majority of stocks selected will be components of the benchmark, but stocks outside the benchmark may be selected too. The investment policy is not constrained by a benchmark but the Sub-fund may use a benchmark for comparison purposes. The Sub-fund can deviate substantially from the issuer, country and sector weightings of the benchmark. There are no restrictions on the deviation from the benchmark.

The benchmark is a broad market weighted index that is not consistent with the environmental, social and governance characteristics promoted by the Sub-fund.

Financial Instruments and Investment Restrictions With due consideration given to the investment restrictions and to the extent permitted by the applicable legislation, the Sub-fund may invest in equities, convertible bonds, bonds, units of UCITS and/or other UCIs and derivatives to achieve the investment goals of the Sub-fund.

The Sub-fund may also invest in money market instruments, bank deposits (other than deposits at sight) and other eligible liquid assets for treasury purposes and in case of unfavourable market conditions.

The Sub-fund may hold up to 20% of its net assets in ancillary liquid assets (bank deposits at sight, such as cash held in current accounts). Under exceptionally unfavourable market conditions and if justified in the interest of the Shareholders, the Sub-fund may temporarily exceed the aforementioned limit for investment in ancillary liquid assets and other liquid instruments.

Exchange traded and over-the-counter derivatives are permitted, including but not limited to futures, swaps and currency forwards. The Sub-fund may use derivatives exclusively for hedging and index futures for efficient portfolio management. Derivatives will not be used for other investment purposes. The Sub-fund does not use a specific derivatives strategy and financial derivative instruments will not be used extensively.

For the purpose of gaining exposure to shares of companies of the People's Republic of China ("PRC") listed in China, the Sub-fund may invest up to 30% of its net assets in China A-shares (via RQFII and/or QFII and/or Stock Connect programmes) and China B-shares issued by companies in the PRC and listed on PRC stock exchanges. At least one month's prior notice will be given to Investors if the Sub-fund intends to invest more than 30% of its net assets in China A-shares and China B-shares and the Prospectus will be updated accordingly.

The Sub-fund will not invest directly in:

- options, and
- swaptions.

Currency

The Sub-fund is exposed to the exchange rate movements of the currencies in which the assets of the Sub-fund are denominated. For the management of the Sub-fund, expectations of currency returns will be taken into consideration when making country allocations/stock selection decisions.

Profile of the typical Investor

The Sub-fund is suitable for Investors who seek ESG considerations to be integrated as binding element in the investment process, while still seeking optimum returns. This Sub-fund is suitable for Investors who see funds as a convenient way of participating in capital market developments. It is also suitable for

January 2023 258 / 1075

informed and/or experienced Investors wishing to attain defined investment objectives. The Sub-fund does not provide a capital guarantee. The Investor must be able to accept volatility. This Sub-fund is suitable for Investors who can afford to set aside the capital for at least 5-7 years. It can accommodate the investment objective of capital growth, income and/or portfolio diversification.

Please note that such information is provided for reference only and Investors should consider their own circumstances, including without limitation, their own risk tolerance level, financial circumstance, investment objective etc., before making any investment decisions. If in doubt, Investors should seek professional advice.

Risk profile of the Sub-fund

In emerging and less developed markets the legal, judicial and regulatory infrastructure is still developing and there may be legal uncertainty both for local market participants and their overseas counterparts. Some markets may carry higher risks for Investors who should therefore ensure that, before investing, they understand the risks involved and are satisfied that despite the substantial risk of loss of investment, their investment is suitable as part of their portfolio.

This Sub-fund might invest in China A-shares. Investments in China A-shares carry increased risks, most notably liquidity and credit risks. For further information on these risks, Investors should refer to the heading "Chinese markets risks" under "Section 4 – Risk Considerations" above.

Also, the investments in equity of companies may involve risks (for example linked to transferable securities and stock markets), such as exchange rates and volatility risks. The Sub-fund's investments are subject to market fluctuations. No assurance can, therefore, be given that the Sub-fund's investment objective will be achieved. It cannot be guaranteed either that the value of a Share in the Sub-fund will not fall below its value at the time of acquisition.

The sustainability risk profile can be split into different sustainability risk sources and expressed using five categories, ranging from (1) very low risk till (5) very high risk. The risk classification relates to both the probability and potential negative impact of sustainability risk on the portfolio return. The classification relates to the portfolio only: there is no comparison to any benchmark.

Robeco distinguishes between sustainability risk of companies and governments. For companies, there is a total risk classification, a classification of environmental risks, a classification of social risks, and a classification of governance risk. The classifications are based on a variety of Environmental, Social, and Governance (ESG) issues provided by a third party that is specialized in the assessment of sustainability risks. The classification provides an indication of the probability and potential impact of an ESG event in the period of one year.

Company Risk	Very Low	Low	Medium	High	Very High
Sustainability Risk (Overall)		Χ			
Environmental Risk	Χ				
Social Risk		Χ			
Governance Risk		Χ			

Robeco makes use of a climate risk metric provided by a third party specialized in climate risk. Based on a 1.5-degrees decarbonization pathway, the potential impact of climate transition risk is estimated. This is a reflection of the potential decarbonization costs for the next 80 years, of which the heavy point is estimated to be approximately in 15 years. This impact on return is compared to the market risk profile of the fund and turned into risk classification.

Company Risk	Very Low	Low	Medium	High	Very High
Climate Transition Risk	Χ				

Climate change leads to extreme weather events that may have a negative economic impact on investments. Based on a climate risk model provided by a third party specialized in climate risk, the

January 2023 259 / 1075

physical risks that the portfolio is most vulnerable to are assessed. This Sub-fund's primary physical risks are (1) Coastal Flooding, (2) Extreme Heat, and (3) Tropical Cyclone.

Climate risk models are complex and surrounded by a high degree of uncertainty as result of assumptions and availability of data. As result, a change in the methodology may lead to a change in the risk classification. The climate risk model assesses the potential costs for decarbonizing for companies. Active policies and ambitions of companies are not taken into account contrary to the 'ESG' scores that focus on policies and ambitions.

Risk considerations for the Subfund Investors should note that, in addition to the above mentioned risks, the Sub-fund may use derivatives as part of its investment strategy and such investments are inherently volatile and the Sub-fund could potentially be exposed to additional risks and costs should the market move against it. Such market conditions could mean that Investors could, in certain circumstances, face minimal or no returns, or may even suffer a loss on such investments.

The investment risk will be measured using quantitative techniques. The investment risk of using derivatives is also incorporated in these quantitative techniques. For more information regarding e.g. the exposure calculation method, the maximum leverage or the expected levels of leverage as a result of the use of derivatives as well as a brief explanation as to the basis for such calculation, please consult APPENDIX III — RISK MANAGEMENT PROCESS.

Base currency

EUR

Type of Currency Hedged Share Classes (H)

Issue date

Portfolio Hedge

24 May 2017

Share	Management fee	Service fee	Туре	Performance Fee	
Classes				portion	
Regular share	classes				
Class A	1.75%	0.16%	Accumulating	N/A	
Class AH	1.75%	0.16%	Accumulating	N/A	
Class A1	1.75%	0.16%	Distributing	N/A	
Class A1H	1.75%	0.16%	Distributing	N/A	
Class B	1.50%	0.16%	Distributing	N/A	
Class BH	1.50%	0.16%	Distributing	N/A	
Class Bx	1.50%	0.16%	Distributing	N/A	
Class BxH	1.50%	0.16%	Distributing	N/A	
Class D	1.50%	0.16%	Accumulating	N/A	
Class DH	1.50%	0.16%	Accumulating	N/A	
Class D2	1.75%	0.16%	Accumulating	N/A	
Class D2H	1.75%	0.16%	Accumulating	N/A	
Class D3	1.75%	0.16%	Distributing	N/A	
Class D3H	1.75%	0.16%	Distributing	N/A	
Class E	1.50%	0.16%	Distributing	N/A	
Class EH	1.50%	0.16%	Distributing	N/A	
Class M	2.00%	0.16%	Accumulating	N/A	
Class MB	2.00%	0.16%	Accumulating	N/A	
Class MBx	2.00%	0.16%	Accumulating	N/A	
Class MBxH	2.00%	0.16%	Accumulating	N/A	
Class MH	2.00%	0.16%	Accumulating	N/A	
Class M2	2.50%	0.16%	Accumulating	N/A	
Class M2H	2.50%	0.16%	Accumulating	N/A	
Class M3	2.50%	0.16%	Distributing	N/A	
Class M3H	2.50%	0.16%	Distributing	N/A	
Privileged shar					
Class C	0.75%	0.16%	Distributing	N/A	
Class CH	0.75%	0.16%	Distributing	N/A	
Class Cx	0.75%	0.16%	Distributing	N/A	
Class CxH	0.75%	0.16%	Distributing	N/A	

January 2023 260 / 1075

Class F	0.75%	0.16%	Accumulating	N/A	
Class FH	0.75%	0.16%	Accumulating	N/A	
Class G	0.75%	0.16%	Distributing	N/A	
Class GH	0.75%	0.16%	Distributing	N/A	
Institutional share	e classes				
Class I	0.80%	0.12%	Accumulating	N/A	
Class IH	0.80%	0.12%	Accumulating	N/A	
Class IB	0.80%	0.12%	Distributing	N/A	
Class IBx	0.80%	0.12%	Distributing	N/A	
Class IBH	0.80%	0.12%	Distributing	N/A	
Class IBxH	0.80%	0.12%	Distributing	N/A	
Class IE	0.80%	0.12%	Distributing	N/A	
Class IM	1.00%	0.12%	Accumulating	N/A	
Class IMB	1.00%	0.12%	Accumulating	N/A	
Class IMH	1.00%	0.12%	Accumulating	N/A	
Class Z	0.00%	0.00%	Accumulating	N/A	
Class ZH	0.00%	0.00%	Accumulating	N/A	
Class ZB	0.00%	0.00%	Distributing	N/A	
Class ZBH	0.00%	0.00%	Distributing	N/A	

See Section 3.1 for a more detailed description of all Fees and Expenses

January 2023 261 / 1075

f) Robeco FinTech

Investment policy

Objective

The aim of the Sub-fund is to provide long term capital growth while at the same time promoting certain ESG (i.e. Environmental, Social and corporate Governance) characteristics and integrating sustainability risks in the investment process.

Strategy

The Sub-fund will take exposure of at least two-thirds of its total assets to equities of companies all over the world which benefit from the move to digital financial services. The Sub-fund may hold part of its investments in companies domiciled in emerging markets or in companies that derive the majority of their revenues from emerging countries.

The Sub-fund promotes environmental and/or social characteristics within the meaning of Article 8 of the Regulation (EU) 2019/2088 of 27 November 2019 on sustainability-related disclosures in the financial sector. The Sub-fund strives for economic results, while at the same time taking into account environmental, social and governance characteristics which are further explained in Appendix VIII.

The Sub-fund is actively managed. The majority of stocks selected will be components of the benchmark, but stocks outside the benchmark may be selected too. The investment policy is not constrained by a benchmark but the Sub-fund may use a benchmark for comparison purposes. The Sub-fund can deviate substantially from the issuer, country and sector weightings of the benchmark. There are no restrictions on the deviation from the benchmark.

The benchmark is a broad market weighted index that is not consistent with the environmental, social and governance characteristics promoted by the Sub-fund.

Financial Instruments and Investment Restrictions With due consideration given to the investment restrictions and to the extent permitted by the applicable legislation, the Sub-fund may invest in equities, convertible bonds, bonds, units of UCITS and/or other UCIs and derivatives to achieve the investment goals of the Sub-fund.

The Sub-fund may also invest in money market instruments, bank deposits (other than deposits at sight) and other eligible liquid assets for treasury purposes and in case of unfavourable market conditions.

The Sub-fund may hold up to 20% of its net assets in ancillary liquid assets (bank deposits at sight, such as cash held in current accounts). Under exceptionally unfavourable market conditions and if justified in the interest of the Shareholders, the Sub-fund may temporarily exceed the aforementioned limit for investment in ancillary liquid assets and other liquid instruments.

Exchange traded and over-the-counter derivatives are permitted, including but not limited to futures, swaps and currency forwards. Whilst the Sub-fund may use derivatives extensively for investment purposes as well as for hedging and efficient portfolio management, it does not intend to utilize derivatives extensively for such purposes. The Sub-fund does not however use a specific derivatives strategy but will use derivatives non extensively for investment purposes in accordance with its investment policies and for efficiently managing the investments of the Sub-fund.

For the purpose of gaining exposure to shares of companies of the People's Republic of China ("PRC") listed in China, the Sub-fund may invest up to 30% of its net assets in China A-shares (via RQFII and/or Shanghai-Hong Kong Stock Connect channel) and China B-shares issued by companies in the PRC and listed on PRC stock exchanges. At least one month's prior notice will be given to Investors if the Sub-fund intends to invest more than 30% of its net assets in China A-shares and China B-shares and the Prospectus will be updated accordingly.

The Sub-fund will not invest directly in:

- options, and
- swaptions.

Currency

The Sub-fund is exposed to the exchange rate movements of the currencies in which the assets of the Sub-fund are denominated. For the management of the Sub-fund, expectations of currency returns will be taken into consideration when making country allocations/stock selection decisions.

Profile of the typical

The Sub-fund is suitable for Investors who seek ESG considerations to be integrated as binding element in the investment process, while still seeking optimum returns. This Sub-fund is suitable for Investors who see funds as a convenient way of participating in capital market developments. It is also suitable for informed

January 2023 262 / 1075



Investor

and/or experienced Investors wishing to attain defined investment objectives. The Sub-fund does not provide a capital guarantee. The Investor must be able to accept volatility. This Sub-fund is suitable for Investors who can afford to set aside the capital for at least 5-7 years. It can accommodate the investment objective of capital growth, income and/or portfolio diversification.

Please note that such information is provided for reference only and Investors should consider their own circumstances, including without limitation, their own risk tolerance level, financial circumstance, investment objective etc., before making any investment decisions. If in doubt, Investors should seek professional advice.

Risk profile of the Sub-fund

In emerging and less developed markets the legal, judicial and regulatory infrastructure is still developing and there may be legal uncertainty both for local market participants and their overseas counterparts. Some markets may carry higher risks for Investors who should therefore ensure that, before investing, they understand the risks involved and are satisfied that despite the substantial risk of loss of investment, their investment is suitable as part of their portfolio.

This Sub-fund might invest in China A-shares. Investments in China A-shares carry increased risks, most notably liquidity and credit risks. For further information on these risks, Investors should refer to the heading "Chinese market risks" under "Section 4 – Risk Considerations" above.

Also, the investments in equity of companies may involve risks (for example linked to transferable securities and stock markets), such as exchange rates and volatility risks. The Sub-fund's investments are subject to market fluctuations. No assurance can, therefore, be given that the Sub-fund's investment objective will be achieved. It cannot be guaranteed either that the value of a Share in the Sub-fund will not fall below its value at the time of acquisition.

The sustainability risk profile can be split into different sustainability risk sources and expressed using five categories, ranging from (1) very low risk till (5) very high risk. The risk classification relates to both the probability and potential negative impact of sustainability risk on the portfolio return. The classification relates to the portfolio only: there is no comparison to any benchmark.

Robeco distinguishes between sustainability risk of companies and governments. For companies, there is a total risk classification, a classification of environmental risks, a classification of social risks, and a classification of governance risk. The classifications are based on a variety of Environmental, Social, and Governance (ESG) issues provided by a third party that is specialized in the assessment of sustainability risks. The classification provides an indication of the probability and potential impact of an ESG event in the period of one year.

Company Risk	Very Low	Low	Medium	High	Very High
Sustainability Risk (Overall)		Χ			
Environmental Risk	Χ				
Social Risk			X		
Governance Risk		Χ			

Robeco makes use of a climate risk metric provided by a third party specialized in climate risk. Based on a 1.5-degrees decarbonization pathway, the potential impact of climate transition risk is estimated. This is a reflection of the potential decarbonization costs for the next 80 years, of which the heavy point is estimated to be approximately in 15 years. This impact on return is compared to the market risk profile of the fund and turned into risk classification.

Company Risk	Very Low	Low	Medium	High	Very High
Climate Transition Risk	Χ				

Climate change leads to extreme weather events that may have a negative economic impact on investments. Based on a climate risk model provided by a third party specialized in climate risk, the physical

January 2023 263 / 1075

risks that the portfolio is most vulnerable to are assessed. This Sub-fund's primary physical risks are (1) Coastal Flooding, (2) Extreme Heat, and (3) Tropical Cyclone.

Climate risk models are complex and surrounded by a high degree of uncertainty as result of assumptions and availability of data. As result, a change in the methodology may lead to a change in the risk classification. The climate risk model assesses the potential costs for decarbonizing for companies. Active policies and ambitions of companies are not taken into account contrary to the 'ESG' scores that focus on policies and ambitions.

Risk considerations for the Subfund Investors should note that, in addition to the above mentioned risks, the Sub-fund may use derivatives as part of its investment strategy and such investments are inherently volatile and the Sub-fund could potentially be exposed to additional risks and costs should the market move against it. Such market conditions could mean that Investors could, in certain circumstances, face minimal or no returns, or may even suffer a loss on such investments.

The investment risk will be measured using quantitative techniques. The investment risk of using derivatives is also incorporated in these quantitative techniques. For more information regarding e.g. the exposure calculation method, the maximum leverage or the expected levels of leverage as a result of the use of derivatives as well as a brief explanation as to the basis for such calculation, please consult APPENDIX III — RISK MANAGEMENT PROCESS.

Base currency

EUR

Type of Currency Hedged Share Classes (H)

Portfolio Hedge

Issue date

17 November 2017

Share Classes	Management fee	Service fee	Туре	Performance Fee	High Watermark category
Regular share classes	100			ροιτιστι	category
Class A	1.75%	0.16%	Accumulating	N/A	N/A
Class AH	1.75%	0.16%	Accumulating	N/A	N/A
Class A1	1.75%	0.16%	Distributina	N/A	N/A
Class A1H	1.75%	0.16%	Distributing	N/A	N/A
Class B	1.50%	0.16%	Distributina	N/A	N/A
Class Bx	1.50%	0.16%	Distributing	N/A	N/A
Class D	1.50%	0.16%	Accumulating	N/A	N/A
Class DH	1.50%	0.16%	Accumulating	N/A	N/A
Class D2	1.75%	0.16%	Accumulating	N/A	N/A
Class D3	1.75%	0.16%	Distributing	N/A	N/A
Class E	1.50%	0.16%	Distributing	N/A	N/A
Class EH	1.50%	0.16%	Distributing	N/A	N/A
Class M	2.00%	0.16%	Accumulating	N/A	N/A
Class MB	2.00%	0.16%	Distributing	N/A	N/A
Class MBx	2.00%	0.16%	Distributing	N/A	N/A
Class MBxH	2.00%	0.16%	Distributing	N/A	N/A
Class M2	2.50%	0.16%	Accumulating	N/A	N/A
Class M2H	2.50%	0.16%	Accumulating	N/A	N/A
Class M3	2.50%	0.16%	Distributing	N/A	N/A
Class M3H	2.50%	0.16%	Distributing	N/A	N/A
Privileged share classes					
Class C	0.75%	0.16%	Distributing	N/A	N/A
Class CH	0.75%	0.16%	Distributing	N/A	N/A
Class Cx	0.75%	0.16%	Distributing	N/A	N/A
Class CxH	0.75%	0.16%	Distributing	N/A	N/A
Class F	0.75%	0.16%	Accumulating	N/A	N/A
Class FH	0.75%	0.16%	Accumulating	N/A	N/A
Class G	0.75%	0.16%	Distributing	N/A	N/A
Class GH	0.75%	0.16%	Distributing	N/A	N/A
Class X	0.60%	0.16%	Accumulating	N/A	N/A

January 2023 264 / 1075

Class XH	0.60%	0.16%	Accumulating	N/A	N/A
Institutional share classes					
Class I	0.80%	0.12%	Accumulating	N/A	N/A
Class IH	0.80%	0.12%	Accumulating	N/A	N/A
Class IB	0.80%	0.12%	Distributing	N/A	N/A
Class IBx	0.80%	0.12%	Distributing	N/A	N/A
Class IBH	0.80%	0.12%	Distributing	N/A	N/A
Class IBxH	0.80%	0.12%	Distributing	N/A	N/A
Class IE	0.80%	0.12%	Distributing	N/A	N/A
Class IM	1.00%	0.12%	Accumulating	N/A	N/A
Class IMB	1.00%	0.12%	Distributing	N/A	N/A
Class IMH	1.00%	0.12%	Accumulating	N/A	N/A
Class Y	0.80%	0.12%	Accumulating	N/A	N/A
Class YH	0.80%	0.12%	Accumulating	N/A	N/A
Class Z	0.00%	0.00%	Accumulating	N/A	N/A
Class ZH	0.00%	0.00%	Accumulating	N/A	N/A
Class ZB	0.00%	0.00%	Distributing	N/A	N/A
Class ZBH	0.00%	0.00%	Distributing	N/A	N/A

See Section 3.1 for a more detailed description of all Fees and Expenses.

January 2023 265 / 1075

g) RobecoSAM Circular Economy Equities

Investment policy

Objective

The Sub-fund has as its sustainable investment objective to finance solutions supporting the paradigm shift to a circular economy where resources are kept in use for as long as possible, the maximum value is extracted from them whilst in use, and products and materials are then recovered and regenerated at the end of each service. The foregoing is implemented by mainly investing in companies that advance the following United Nations Sustainable Development Goals (UN SDGs): Zero Hunger (SDG 2), Good health and well-being (SDG 3), Decent work and economic growth (SDG 8), Industry, innovation and infrastructure (SDG 9), Sustainable cities and communities (SDG 11) and Responsible consumption and production (SDG 12). In addition to pursuing the sustainable investment objective, the Sub-fund at the same time aims to provide long term capital growth.

Strategy

The Sub-fund will take exposure of at least two thirds of its total assets to equities of companies all over the world. The Sub-fund will invest in companies that foster resource-efficient business models with regard to the production and consumption of consumer goods aligned with circular economy principles, that actively contribute to the reduction of waste, develop material that can be reused or recycled, manage efficient logistics and waste management systems or promote an eco-friendly nutrition and lifestyle. Investment companies operate in mature economies (developed markets) as well as companies that operate in developing economies (emerging markets) and which show an elevated degree of sustainability.

The Sub-fund has sustainable investment as its objective, within the meaning of Article 9 of the Regulation (EU) 2019/2088 of 27 November 2019 on sustainability-related disclosures in the financial sector. The Sub-fund strives for economic results, while at the same time pursuing sustainable investment objectives which are further explained in Appendix VIII. The strategy integrates sustainability criteria as part of the stock picking process and through a theme specific sustainability assessment. The thematic portfolio is built on the basis of the eligible investment universe of the underlying investment theme and an internally developed framework about which more information can be obtained via the website www.robeco.com/si.

The Sub-fund is actively managed. The investment policy is not constrained by a benchmark but the Sub-fund may use a benchmark for comparison purposes. The majority of stocks selected will be components of the benchmark, but stocks outside the benchmark may be selected too. The Sub-fund can deviate substantially from the issuer, country and sector weightings of the benchmark. There are no restrictions on the deviation from the benchmark.

The benchmark is a broad market weighted index that is not consistent with the sustainable objective of the Sub-fund.

Financial instruments and Investment Restrictions With due consideration given to the investment restrictions and to the extent permitted by the applicable legislation, the Sub-fund may invest in equities, convertible bonds, bonds, units of UCITS and/or other UCIs and derivatives to achieve the investment goals of the Sub-fund.

The Sub-fund may also invest in money market instruments, bank deposits (other than deposits at sight) and other eligible liquid assets for treasury purposes and in case of unfavourable market conditions.

The Sub-fund may hold up to 20% of its net assets in ancillary liquid assets (bank deposits at sight, such as cash held in current accounts). Under exceptionally unfavourable market conditions and if justified in the interest of the Shareholders, the Sub-fund may temporarily exceed the aforementioned limit for investment in ancillary liquid assets and other liquid instruments.

Except for a maximum of 10% of its net assets (as permitted by investment restriction I (2) in Appendix II), the Sub-fund will (without limiting the possibility to invest in compliance with its investment policy in assets referred to under investment restrictions I (1) c), d), e) and f)) only invest in transferable securities and money market instruments traded or listed on markets falling under investment restrictions I (1) a) and b).

Exchange traded and over-the-counter derivatives are permitted, including but not limited to futures, swaps and currency forwards. Whilst the Sub-fund may use derivatives for hedging and liquidity management (including the usage to manage currency and market exposures in a cost-effective manner), it does not intend to utilize derivatives extensively for such purposes. The Sub-fund will use derivatives non-extensively in accordance with its investment policies and for efficiently

January 2023 266 / 1075



managing the investments of the Sub-fund.

The Sub-fund will not invest in:

- options, and
- swaptions.

Currency

The Sub-fund is exposed to the exchange rate movements of the currencies in which the assets of the Sub-fund are denominated. For the management of the Sub-fund, expectations of currency returns will be taken into consideration when making country allocations/stock selection decisions.

Profile of the typical Investor

The Sub-fund is suitable for Investors who want their investment to fully contribute to a sustainable investment objective. It is also suitable for informed and/or experienced Investors wishing to attain defined investment objectives. The Sub-fund does not provide a capital guarantee. The Investor must be able to accept volatility. This Sub-fund is suitable for Investors who can afford to set aside the capital for at least 4-5 years. It can accommodate the investment objective of capital growth, income and/or portfolio diversification.

Please note that such information is provided for reference only and Investors should consider their own circumstances, including without limitation, their own risk tolerance level, financial circumstance, investment objective etc., before making any investment decisions. If in doubt, Investors should seek professional advice.

Risk profile of the Sub-fund

In emerging and less developed markets the legal, judicial and regulatory infrastructure is still developing and there may be legal uncertainty both for local market participants and their overseas counterparts. Some markets may carry higher risks for Investors who should therefore ensure that, before investing, they understand the risks involved and are satisfied that despite the substantial risk of loss of investment, their investment is suitable as part of their portfolio.

Also, the investments in equity of companies may involve risks (for example linked to transferable securities and stock markets), such as exchange rates and volatility risks. The Sub-fund's investments are subject to market fluctuations. No assurance can, therefore, be given that the Sub-fund's investment objective will be achieved. It cannot be guaranteed either that the value of a Share in the Sub-fund will not fall below its value at the time of acquisition.

The sustainability risk profile can be split into different sustainability risk sources and expressed using five categories, ranging from (1) very low risk till (5) very high risk. The risk classification relates to both the probability and potential negative impact of sustainability risk on the portfolio return. The classification relates to the portfolio only: there is no comparison to any benchmark.

Robeco distinguishes between sustainability risk of companies and governments. For companies, there is a total risk classification, a classification of environmental risks, a classification of social risks, and a classification of governance risk. The classifications are based on a variety of Environmental, Social, and Governance (ESG) issues provided by a third party that is specialized in the assessment of sustainability risks. The classification provides an indication of the probability and potential impact of an ESG event in the period of one year.

Company Risk	Very Low	Low	Medium	High	Very High
Sustainability Risk (Overall)			X		
Environmental Risk		Χ			
Social Risk		Χ			
Governance Risk		Χ			

Robeco makes use of a climate risk metric provided by a third party specialized in climate risk. Based on a 1.5-degrees decarbonization pathway, the potential impact of climate transition risk is estimated. This is a reflection of the potential decarbonization costs for the next 80 years, of which the heavy point is estimated to be approximately in 15 years. This impact on return is compared to the market risk profile of the fund and turned into risk classification.

January 2023 267 / 1075

Carray annu Diale	1/2001/2011	1	Madium	Himb	Vamilliak
Company Risk	Very Low	Low	ivieaium	High	very High
Climate Transition Risk	Х				

Climate change leads to extreme weather events that may have a negative economic impact on investments. Based on a climate risk model provided by a third party specialized in climate risk, the physical risks that the portfolio is most vulnerable to are assessed. This Sub-fund's primary physical risks are (1) Extreme Heat, (2) Coastal Flooding, and (3) Tropical Cyclone.

Climate risk models are complex and surrounded by a high degree of uncertainty as result of assumptions and availability of data. As result, a change in the methodology may lead to a change in the risk classification. The climate risk model assesses the potential costs for decarbonizing for companies. Active policies and ambitions of companies are not taken into account contrary to the 'ESG' scores that focus on policies and ambitions.

Risk considerations for the Sub-fund

Investors should note that, in addition to the above mentioned risks, the Sub-fund may use derivatives as part of its investment strategy and such investments are inherently volatile and the Sub-fund could potentially be exposed to additional risks and costs should the market move against it. Such market conditions could mean that Investors could, in certain circumstances, face minimal or no returns, or may even suffer a loss on such investments.

The investment risk will be measured using quantitative techniques. The investment risk of using derivatives is also incorporated in these quantitative techniques. For more information regarding e.g. the exposure calculation method, the maximum leverage or the expected levels of leverage as a result of the use of derivatives as well as a brief explanation as to the basis for such calculation, please consult APPENDIX III — RISK MANAGEMENT PROCESS.

Portfolio Manager

The Management Company has appointed Robeco Schweiz AG as Portfolio Manager. Accordingly, Robeco Schweiz AG will be in charge of the day-to-day management of the assets of the Sub-fund. The agreement with Robeco Schweiz AG shall terminate immediately on termination of the Management Company Services Agreement.

Base currency

EUR

Type of Currency Hedged Share Classes (H)

Portfolio Hedge

Issue date

23 January 2020

Share Classes	Management fee	Service fee	Туре	Performance Fee portion
Regular share classes				
Class A	1.75%	0.16%	Accumulating	N/A
Class AH	1.75%	0.16%	Accumulating	N/A
Class A1	1.75%	0.16%	Distributing	N/A
Class A1H	1.75%	0.16%	Distributing	N/A
Class B	1.50%	0.16%	Distributing	N/A
Class BH	1.50%	0.16%	Distributing	N/A
Class D	1.50%	0.16%	Accumulating	N/A
Class DH	1.50%	0.16%	Accumulating	N/A
Class D2	1.75%	0.16%	Accumulating	N/A
Class D2H	1.75%	0.16%	Accumulating	N/A
Class D3	1.75%	0.16%	Distributing	N/A
Class D3H	1.75%	0.16%	Distributing	N/A
Class E	1.50%	0.16%	Distributing	N/A
Class EH	1.50%	0.16%	Distributing	N/A
Class M	2.00%	0.16%	Accumulating	N/A
Class MH	2.00%	0.16%	Accumulating	N/A
Class M2	2.50%	0.16%	Accumulating	N/A

January 2023 268 / 1075

01 14011	0.500/	0.4/0/		A 1 / A	
Class M2H	2.50%	0.16%	Accumulating	N/A	
Class M3	2.50%	0.16%	Distributing	N/A	
Class M3H	2.50%	0.16%	Distributing	N/A	
Privileged share classes					
Class C	0.75%	0.16%	Distributing	N/A	
Class CH	0.75%	0.16%	Distributing	N/A	
Class Cx	0.75%	0.16%	Distributing	N/A	
Class CxH	0.75%	0.16%	Distributing	N/A	
Class F	0.75%	0.16%	Accumulating	N/A	
Class FH	0.75%	0.16%	Accumulating	N/A	
Class G	0.75%	0.16%	Distributing	N/A	
Class GH	0.75%	0.16%	Distributing	N/A	
Class S	0.75%	0.16%	Accumulating	N/A	
Class SH	0.75%	0.16%	Accumulating	N/A	
Institutional share classes					
Class I	0.80%	0.12%	Accumulating	N/A	
Class IH	0.80%	0.12%	Accumulating	N/A	
Class IB	0.80%	0.12%	Distributing	N/A	
Class IBx	0.80%	0.12%	Distributing	N/A	
Class IBH	0.80%	0.12%	Distributing	N/A	
Class IBxH	0.80%	0.12%	Distributing	N/A	
Class IE	0.80%	0.12%	Distributing	N/A	
Class Z	0.00%	0.00%	Accumulating	N/A	
Class ZH	0.00%	0.00%	Accumulating	N/A	
Class ZB	0.00%	0.00%	Distributing	N/A	
Class ZBH	0.00%	0.00%	Distributing	N/A	

See Section 3.1 for a more detailed description of all Fees and Expenses.

January 2023 269 / 1075

h) RobecoSAM Smart Energy Equities

Investment policy

Objective

The Sub-fund has as its sustainable investment objective to further the transformation and decarbonization of the global energy sector through investments in clean energy production sources, energy efficient products and infrastructure as well as technologies supporting the electrification of the industrial, transportation and heating sectors. The foregoing is implemented by mainly investing in companies that advance the following United Nations Sustainable Development Goals (UN SDGs): Affordable and clean energy goal (SDG 7), Decent work and economic growth (SDG 8), Industry, innovation and infrastructure (SDG 9), Sustainable cities and communities (SDG 11) and Climate action (SDG 13). In addition to pursuing the sustainable investment objective, the Sub-fund at the same time aims to provide long term capital growth.

Strategy

The Sub-fund will take exposure of at least two thirds of its total assets to equities of companies all over the world with high growth potential providing technologies for clean energy production, distribution, power management infrastructure and energy efficiency, which are at the very core of the Smart Energy investment case. This includes companies incorporated or having the major part of their business activities in mature economies (developed markets) as well as in developing economies (emerging markets) and which show an elevated degree of sustainability.

The Sub-fund has sustainable investment as its objective, within the meaning of Article 9 of the Regulation (EU) 2019/2088 of 27 November 2019 on sustainability-related disclosures in the financial sector. The Sub-fund strives for economic results, while at the same time pursuing sustainable investment objectives which are further explained in Appendix VIII. The strategy integrates sustainability criteria as part of the stock picking process and through a theme specific sustainability assessment. The thematic portfolio is built on the basis of the eligible investment universe of the underlying investment theme and an internally developed framework about which more information can be obtained via the website www.robeco.com/si.

Smart refers to actively-managed Sub-funds investing in a selection of high-quality, attractively-priced securities of companies contributing to the transformation of their sector or which provide efficient or innovative alternatives. The majority of stocks selected will be components of the benchmark, but stocks outside the benchmark may be selected too. The investment policy is not constrained by a benchmark but the Sub-fund may use a benchmark for comparison purposes. The Sub-fund can deviate substantially from the issuer, country and sector weightings of the benchmark. There are no restrictions on the deviation from the benchmark.

The benchmark is a broad market weighted index that is not consistent with the sustainable objective of the Sub-fund. The Sub-fund will use the Custom Bloomberg Climate Transition Benchmark to monitor the carbon profile of the Sub-fund. The Custom Bloomberg Climate Transition Benchmark is consistent with the low carbon sustainable investment objective of the Sub-fund. It differs from a broad market index in that the latter does not take into account in its methodology any criteria for alignment with the Paris Agreement on greenhouse gas emission reduction and related exclusions. The methodology used for the calculation of the index can be obtained via the website https://assets.bbhub.io/professional/sites/10/Bloomberg-Global-Equity-Paris-Aligned-Climate-Transition-Methodology.pdf.

Financial Instruments and Investment Restrictions With due consideration given to the investment restrictions and to the extent permitted by the applicable legislation, the Sub-fund may invest in equities, convertible bonds, bonds, units of UCITS and/or other UCIs and derivatives to achieve the investment goals of the Sub-fund.

The Sub-fund may also invest in money market instruments, bank deposits (other than deposits at sight) and other eligible liquid assets for treasury purposes and in case of unfavourable market conditions.

The Sub-fund may hold up to 20% of its net assets in ancillary liquid assets (bank deposits at sight, such as cash held in current accounts). Under exceptionally unfavourable market conditions and if justified in the interest of the Shareholders, the Sub-fund may temporarily exceed the aforementioned limit for investment in ancillary liquid assets and other liquid instruments.

For the purpose of gaining exposure to shares of companies of the People's Republic of China ("PRC") listed in China, the Sub-fund may invest up to 10% of its net assets in China A-shares (via RQFII and/or QFII and/or Stock Connect programmes) and China B-shares issued by companies in

January 2023 270 / 1075



the PRC and listed on PRC stock exchanges. At least one month's prior notice will be given to Investors if the Sub-fund intends to invest more than 10% of its net assets in China A-shares and China B-shares and the Prospectus will be updated accordingly.

Except for a maximum of 10% of its net assets (as permitted by investment restriction I (2) in Appendix II), the Sub-fund will (without limiting the possibility to invest in compliance with its investment policy in assets referred to under investment restrictions I (1) c), d), e) and f)) only invest in transferable securities and money market instruments traded or listed on markets falling under investment restrictions I (1) a) and b).

Exchange traded and over-the-counter derivatives are permitted, including but not limited to futures, swaps and currency forwards. Whilst the Sub-fund may use derivatives for hedging and liquidity management (including the usage to manage currency and market exposures in a cost-effective manner), it does not intend to utilize derivatives extensively for such purposes. The Sub-fund will use derivatives non-extensively in accordance with its investment policies and for efficiently managing the investments of the Sub-fund.

The Sub-fund will not invest directly in:

- options, and
- swaptions.

Currency

The Sub-fund is exposed to the exchange rate movements of the currencies in which the assets of the Sub-fund are denominated. For the management of the Sub-fund, expectations of currency returns will be taken into consideration when making country allocations/stock selection decisions.

Profile of the typical Investor

The Sub-fund is suitable for Investors who want their investment to fully contribute to a sustainable investment objective. It is also suitable for informed and/or experienced Investors wishing to attain defined investment objectives. The Sub-fund does not provide a capital guarantee. The Investor must be able to accept volatility. This Sub-fund is suitable for Investors who can afford to set aside the capital for at least 5-7 years. It can accommodate the investment objective of capital growth, income and/or portfolio diversification.

Please note that such information is provided for reference only and Investors should consider their own circumstances, including without limitation, their own risk tolerance level, financial circumstance, investment objective etc., before making any investment decisions. If in doubt, Investors should seek professional advice.

Risk profile of the Sub-fund

In emerging and less developed markets the legal, judicial and regulatory infrastructure is still developing and there may be legal uncertainty both for local market participants and their overseas counterparts. Some markets may carry higher risks for Investors who should therefore ensure that, before investing, they understand the risks involved and are satisfied that despite the substantial risk of loss of investment, their investment is suitable as part of their portfolio.

This Sub-fund might invest in China A-shares. Investments in China A-shares carry increased risks, most notably liquidity and credit risks. For further information on these risks, Investors should refer to the heading "Chinese markets risks" under "Section 4 – Risk Considerations" above.

Also, the investments in equity of companies may involve risks (for example linked to transferable securities and stock markets), such as exchange rates and volatility risks. The Sub-fund's investments are subject to market fluctuations. No assurance can, therefore, be given that the Sub-fund's investment objective will be achieved. It cannot be guaranteed either that the value of a Share in the Sub-fund will not fall below its value at the time of acquisition.

The sustainability risk profile can be split into different sustainability risk sources and expressed using five categories, ranging from (1) very low risk till (5) very high risk. The risk classification relates to both the probability and potential negative impact of sustainability risk on the portfolio return. The classification relates to the portfolio only: there is no comparison to any benchmark.

Robeco distinguishes between sustainability risk of companies and governments. For companies, there is a total risk classification, a classification of environmental risks, a classification of social risks, and a classification of governance risk. The classifications are based on a variety of Environmental, Social, and Governance (ESG) issues provided by a third party that is specialized in

January 2023 271 / 1075

the assessment of sustainability risks. The classification provides an indication of the probability and potential impact of an ESG event in the period of one year.

Company Risk	Very Low	Low	Medium	High	Very High
Sustainability Risk (Overall)			Χ		
Environmental Risk		Χ			
Social Risk		Χ			
Governance Risk		Χ			

Robeco makes use of a climate risk metric provided by a third party specialized in climate risk. Based on a 1.5-degrees decarbonization pathway, the potential impact of climate transition risk is estimated. This is a reflection of the potential decarbonization costs for the next 80 years, of which the heavy point is estimated to be approximately in 15 years. This impact on return is compared to the market risk profile of the fund and turned into risk classification.

Company Risk	Very Low	Low	Medium	High	Very High
Climate Transition Risk	Χ				

Climate change leads to extreme weather events that may have a negative economic impact on investments. Based on a climate risk model provided by a third party specialized in climate risk, the physical risks that the portfolio is most vulnerable to are assessed. This Sub-fund's primary physical risks are (1) Coastal Flooding, (2) Extreme Heat, and (3) Tropical Cyclone.

Climate risk models are complex and surrounded by a high degree of uncertainty as result of assumptions and availability of data. As result, a change in the methodology may lead to a change in the risk classification. The climate risk model assesses the potential costs for decarbonizing for companies. Active policies and ambitions of companies are not taken into account contrary to the 'ESG' scores that focus on policies and ambitions.

Risk considerations for the Sub-fund

Investors should note that, in addition to the above mentioned risks, the Sub-fund may use derivatives as part of its investment strategy and such investments are inherently volatile and the Sub-fund could potentially be exposed to additional risks and costs should the market move against it. Such market conditions could mean that Investors could, in certain circumstances, face minimal or no returns, or may even suffer a loss on such investments.

The investment risk will be measured using quantitative techniques. The investment risk of using derivatives is also incorporated in these quantitative techniques. For more information regarding e.g. the exposure calculation method, the maximum leverage or the expected levels of leverage as a result of the use of derivatives as well as a brief explanation as to the basis for such calculation, please consult APPENDIX III — RISK MANAGEMENT PROCESS.

Portfolio Manager

The Management Company has appointed Robeco Schweiz AG as Portfolio Manager. Accordingly, Robeco Schweiz AG will be in charge of the day-to-day management of the assets of the Sub-fund. The agreement with Robeco Schweiz AG shall terminate immediately on termination of the Management Company Services Agreement.

Base currency EUR

Type of Currency Hedged Share Classes (H)

Issue date SO October 2020

January 2023 272 / 1075

Share Classes	Management fee	Service fee	Туре	Performance	
Stidle Classes	Management ree	Service ree	туре	Fee portion	
Regular share classes					
Class A	1.75%	0.16%	Accumulating	N/A	
Class AH	1.75%	0.16%	Accumulating	N/A	
Class A1	1.75%	0.16%	Distributing	N/A	
Class A1H	1.75%	0.16%	Distributing	N/A	
Class B	1.50%	0.16%	Distributing	N/A	
Class BH	1.50%	0.16%	Distributing	N/A	
Class D	1.50%	0.16%	Accumulating	N/A	
Class DH	1.50%	0.16%	Accumulating	N/A	
Class D2	1.75%	0.16%	Accumulating	N/A	
Class D2H	1.75%	0.16%	Accumulating	N/A	
Class D3	1.75%	0.16%	Distributing	N/A	
Class D3H	1.75%	0.16%	Distributing	N/A	
Class E	1.50%	0.16%	Distributing	N/A	
Class EH	1.50%	0.16%	Distributing	N/A	
Class M	2.25%	0.16%	Accumulating	N/A	
Class MH	2.25%	0.16%	Accumulating	N/A	
Class M2	2.25%	0.16%	Accumulating	N/A	
Class M2H	2.50%	0.16%	Accumulating	N/A	
Class M3	2.50%	0.16%	Distributing	N/A	
Class M3H	2.50%	0.16%	Distributing	N/A	
Privileged share classes	2.0070	0.1070	Distributing	14771	
Class C	0.75%	0.16%	Distributing	N/A	
Class CH	0.75%	0.16%	Distributing	N/A	
Class Cx	0.75%	0.16%	Distributing	N/A	
Class CxH	0.75%	0.16%	Distributing	N/A	
Class F	0.75%	0.16%	Accumulating	N/A	
Class FH	0.75%	0.16%	Accumulating	N/A	
Class G	0.75%	0.16%	Distributing	N/A	
Class GH	0.75%	0.16%	Distributing	N/A	
Class S	0.75%	0.16%	Accumulating	N/A	
Class SH	0.75%	0.16%	Accumulating	N/A	
Class X	0.60%	0.16%	Accumulating	N/A	
Class XH	0.75%	0.16%	Accumulating	N/A	
Institutional share classes	0.7.070	011070	7100011101011119	.,,,,	
Class I	0.80%	0.12%	Accumulating	N/A	
Class IH	0.80%	0.12%	Accumulating	N/A	
Class IB	0.80%	0.12%	Distributing	N/A	
Class IBx	0.80%	0.12%	Distributing	N/A	
Class IBH	0.80%	0.12%	Distributing	N/A	
Class IBxH	0.80%	0.12%	Distributing	N/A	
Class IE	0.80%	0.12%	Distributing	N/A	
Class Y	0.80%	0.12%	Accumulating	N/A	
Class YH	0.80%	0.12%	Accumulating	N/A	
Class Z	0.00%	0.00%	Accumulating	N/A	
Class ZH	0.00%	0.00%	Accumulating	N/A	
Class ZB	0.00%	0.00%	Distributing	N/A	
Class ZBH	0.00%	0.00%	Distributing	N/A	
CIGSS EDIT	0.0070	0.0070	טואוווטעווואַן	IV/ A	

See Section 3.1 for a more detailed description of all Fees and Expenses

January 2023 273 / 1075

i) RobecoSAM Smart Materials Equities

Investment policy

Objective

The Sub-fund has as its sustainable investment objective to mitigate the resource scarcity challenge by investing in innovative materials and process technologies that use less or substitute resources, are more scalable and support decarbonization, deliver efficiency gains and enable more circular systems including recycling and reuse of materials. The foregoing is implemented by mainly investing in companies that advance the following United Nations Sustainable Development Goals (UN SDGs): Decent work and economic growth (SDG 8), Industry, innovation and infrastructure (SDG 9), Sustainable cities and communities (SDG 11), and Responsible consumption and production (SDG 12) as well as Climate Action (SDG 13). In addition to pursuing the sustainable investment objective, the Sub-fund at the same time aims to provide long term capital growth.

Strategy

The Sub-fund will take exposure of at least two thirds of its total assets to equities of companies all over the world which operate or benefit from developments in technologies, products or services relating to the extraction, transformation or efficient processing of innovative materials, technologies enabling more automation and efficiency in industrial manufacturing as well as the recycling and reuse of materials. This includes companies incorporated or having the major part of their business activities in mature economies (developed markets) as well as in developing economies (emerging markets) and which show an elevated degree of sustainability.

The Sub-fund has sustainable investment as its objective, within the meaning of Article 9 of the Regulation (EU) 2019/2088 of 27 November 2019 on sustainability-related disclosures in the financial sector. The Sub-fund strives for economic results, while at the same time pursuing sustainable investment objectives which are further explained in Appendix VIII The strategy integrates sustainability criteria as part of the stock picking process and through a theme specific sustainability assessment The thematic portfolio is built on the basis of the eligible investment universe of the underlying investment theme and an internally developed framework about which more information can be obtained via the website www.robeco.com/si.

Smart refers to actively-managed Sub-funds investing in a selection of high-quality, attractively-priced securities of companies contributing to the transformation of their sector or which provide efficient or innovative alternatives. The majority of stocks selected will be components of the benchmark, but stocks outside the benchmark may be selected too. The investment policy is not constrained by a benchmark but the Sub-fund may use a benchmark for comparison purposes. The Sub-fund can deviate substantially from the issuer, country and sector weightings of the benchmark. There are no restrictions on the deviation from the benchmark.

The benchmark is a broad market weighted index that is not consistent with the sustainable objective of the Sub-fund. The Sub-fund will use the Custom Bloomberg Climate Transition Benchmark to monitor the carbon profile of the Sub-fund. The Custom Bloomberg Climate Transition Benchmark is consistent with the low carbon sustainable investment objective of the Sub-fund. It differs from a broad market index in that the latter does not take into account in its methodology any criteria for alignment with the Paris Agreement on greenhouse gas emission reduction and related exclusions. The methodology used for the calculation of the index can be obtained via the website https://assets.bbhub.io/professional/sites/10/Bloomberg-Global-Equity-Paris-Aligned-Climate-Transition-Methodology.pdf.

Financial Instruments and Investment Restrictions With due consideration given to the investment restrictions and to the extent permitted by the applicable legislation, the Sub-fund may invest in equities, convertible bonds, bonds, units of UCITS and/or other UCIs and derivatives to achieve the investment goals of the Sub-fund.

The Sub-fund may also invest in money market instruments, bank deposits (other than deposits at sight) and other eligible liquid assets for treasury purposes and in case of unfavourable market conditions.

The Sub-fund may hold up to 20% of its net assets in ancillary liquid assets (bank deposits at sight, such as cash held in current accounts). Under exceptionally unfavourable market conditions and if justified in the interest of the Shareholders, the Sub-fund may temporarily exceed the aforementioned limit for investment in ancillary liquid assets and other liquid instruments.

For the purpose of gaining exposure to shares of companies of the People's Republic of China ("PRC") listed in China, the Sub-fund may invest up to 10% of its net assets in China A-shares (via

January 2023 274 / 1075



ROFII and/or QFII and/or Stock Connect programmes) and China B-shares issued by companies in the PRC and listed on PRC stock exchanges. At least one month's prior notice will be given to Investors if the Sub-fund intends to invest more than 10% of its net assets in China A-shares and China B-shares and the Prospectus will be updated accordingly.

Except for a maximum of 10% of its net assets (as permitted by investment restriction I (2) in Appendix II), the Sub-fund will (without limiting the possibility to invest in compliance with its investment policy in assets referred to under investment restrictions I (1) c), d), e) and f)) only invest in transferable securities and money market instruments traded or listed on markets falling under investment restrictions I (1) a) and b).

Exchange traded and over-the-counter derivatives are permitted, including but not limited to futures, swaps and currency forwards. Whilst the Sub-fund may use derivatives for hedging and liquidity management (including the usage to manage currency and market exposures in a cost-effective manner), it does not intend to utilize derivatives extensively for such purposes. The Sub-fund will use derivatives non-extensively in accordance with its investment policies and for efficiently managing the investments of the Sub-fund.

The Sub-fund will not invest directly in:

- options, and
- swaptions.

Currency

The Sub-fund is exposed to the exchange rate movements of the currencies in which the assets of the Sub-fund are denominated. For the management of the Sub-fund, expectations of currency returns will be taken into consideration when making country allocations/stock selection decisions.

Profile of the typical Investor

The Sub-fund is suitable for Investors who want their investment to fully contribute to a sustainable investment objective. It is also suitable for informed and/or experienced Investors wishing to attain defined investment objectives. The Sub-fund does not provide a capital guarantee. The Investor must be able to accept volatility. This Sub-fund is suitable for Investors who can afford to set aside the capital for at least 5-7 years. It can accommodate the investment objective of capital growth, income and/or portfolio diversification.

Please note that such information is provided for reference only and Investors should consider their own circumstances, including without limitation, their own risk tolerance level, financial circumstance, investment objective etc., before making any investment decisions. If in doubt, Investors should seek professional advice.

Risk profile of the Sub-fund

In emerging and less developed markets the legal, judicial and regulatory infrastructure is still developing and there may be legal uncertainty both for local market participants and their overseas counterparts. Some markets may carry higher risks for Investors who should therefore ensure that, before investing, they understand the risks involved and are satisfied that despite the substantial risk of loss of investment, their investment is suitable as part of their portfolio.

This Sub-fund might invest in China A-shares. Investments in China A-shares carry increased risks, most notably liquidity and credit risks. For further information on these risks, Investors should refer to the heading "Chinese markets risks" under "Section 4 — Risk Considerations" above.

Also, the investments in equity of companies may involve risks (for example linked to transferable securities and stock markets), such as exchange rates and volatility risks. The Sub-fund's investments are subject to market fluctuations. No assurance can, therefore, be given that the Sub-fund's investment objective will be achieved. It cannot be guaranteed either that the value of a Share in the Sub-fund will not fall below its value at the time of acquisition.

The sustainability risk profile can be split into different sustainability risk sources and expressed using five categories, ranging from (1) very low risk till (5) very high risk. The risk classification relates to both the probability and potential negative impact of sustainability risk on the portfolio return. The classification relates to the portfolio only: there is no comparison to any benchmark.

Robeco distinguishes between sustainability risk of companies and governments. For companies, there is a total risk classification, a classification of environmental risks, a classification of social

January 2023 275 / 1075

risks, and a classification of governance risk. The classifications are based on a variety of Environmental, Social, and Governance (ESG) issues provided by a third party that is specialized in the assessment of sustainability risks. The classification provides an indication of the probability and potential impact of an ESG event in the period of one year.

Company Risk	Very Low	Low	Medium	High	Very High
Sustainability Risk (Overall)		Χ			
Environmental Risk		Χ			
Social Risk		Χ			
Governance Risk		Χ			

Robeco makes use of a climate risk metric provided by a third party specialized in climate risk. Based on a 1.5-degrees decarbonization pathway, the potential impact of climate transition risk is estimated. This is a reflection of the potential decarbonization costs for the next 80 years, of which the heavy point is estimated to be approximately in 15 years. This impact on return is compared to the market risk profile of the fund and turned into risk classification.

Company Risk	Very Low	Low	Medium	High	Very High
Climate Transition Risk	Χ				

Climate change leads to extreme weather events that may have a negative economic impact on investments. Based on a climate risk model provided by a third party specialized in climate risk, the physical risks that the portfolio is most vulnerable to are assessed. This Sub-fund's primary physical risks are (1) Extreme Heat, (2) Coastal Flooding, and (3) Tropical Cyclone.

Climate risk models are complex and surrounded by a high degree of uncertainty as result of assumptions and availability of data. As result, a change in the methodology may lead to a change in the risk classification. The climate risk model assesses the potential costs for decarbonizing for companies. Active policies and ambitions of companies are not taken into account contrary to the 'ESG' scores that focus on policies and ambitions.

Risk considerations for the Sub-fund

Investors should note that, in addition to the above mentioned risks, the Sub-fund may use derivatives as part of its investment strategy and such investments are inherently volatile and the Sub-fund could potentially be exposed to additional risks and costs should the market move against it. Such market conditions could mean that Investors could, in certain circumstances, face minimal or no returns, or may even suffer a loss on such investments.

The investment risk will be measured using quantitative techniques. The investment risk of using derivatives is also incorporated in these quantitative techniques. For more information regarding e.g. the exposure calculation method, the maximum leverage or the expected levels of leverage as a result of the use of derivatives as well as a brief explanation as to the basis for such calculation, please consult APPENDIX III — RISK MANAGEMENT PROCESS.

Portfolio Manager

The Management Company has appointed Robeco Schweiz AG as Portfolio Manager. Accordingly, Robeco Schweiz AG will be in charge of the day-to-day management of the assets of the Sub-fund. The agreement with Robeco Schweiz AG shall terminate immediately on termination of the Management Company Services Agreement.

Base currency

EUR

Type of Currency Hedged Share Classes (H)

Portfolio Hedge

January 2023 276 / 1075

Issue date	30 October 2020				
Share Classes	Management fee	Service fee	Туре	Performance Fee portion	
Regular share classes					
Class A	1.75%	0.16%	Accumulating	N/A	
Class AH	1.75%	0.16%	Accumulating	N/A	
Class A1	1.75%	0.16%	Distributing	N/A	
Class A1H	1.75%	0.16%	Distributing	N/A	
Class B	1.50%	0.16%	Distributing	N/A	
Class BH	1.50%	0.16%	Distributing	N/A	
Class D	1.50%	0.16%	Accumulating	N/A	
Class DH	1.50%	0.16%	Accumulating	N/A	
Class D2	1.75%	0.16%	Accumulating	N/A	
Class D2H	1.75%	0.16%	Accumulating	N/A	
Class D3	1.75%	0.16%	Distributing	N/A	
Class D3H	1.75%	0.16%	Distributing	N/A	
Class E	1.50%	0.16%	Distributing	N/A	
Class EH	1.50%	0.16%	Distributing	N/A	
Class M	2.25%	0.16%	Accumulating	N/A	
Class MH	2.25%	0.16%	Accumulating	N/A	
Class M2	2.25%	0.16%	Accumulating	N/A	
Class M2H	2.50%	0.16%	Accumulating	N/A	
Class M3	2.50%	0.16%	Distributing	N/A	
Class M3H	2.50%	0.16%	Distributing	N/A	
Privileged share classes			J		
Class C	0.75%	0.16%	Distributing	N/A	
Class CH	0.75%	0.16%	Distributing	N/A	
Class Cx	0.75%	0.16%	Distributing	N/A	
Class CxH	0.75%	0.16%	Distributing	N/A	
Class F	0.75%	0.16%	Accumulating	N/A	
Class FH	0.75%	0.16%	Accumulating	N/A	
Class G	0.75%	0.16%	Distributing	N/A	
Class GH	0.75%	0.16%	Distributing	N/A	
Class S	0.75%	0.16%	Accumulating	N/A	
Class SH	0.75%	0.16%	Accumulating	N/A	
Institutional share classes	S		J		
Class I	0.80%	0.12%	Accumulating	N/A	
Class IH	0.80%	0.12%	Accumulating	N/A	
Class IB	0.80%	0.12%	Distributing	N/A	
Class IBx	0.80%	0.12%	Distributing	N/A	
Class IBH	0.80%	0.12%	Distributing	N/A	
Class IBxH	0.80%	0.12%	Distributing	N/A	
Class IE	0.80%	0.12%	Distributing	N/A	
Class Y	0.80%	0.12%	Distributing	N/A	
Class YE	0.80%	0.12%	Distributing	N/A	
Class Z	0.00%	0.00%	Accumulating	N/A	
Class ZH	0.00%	0.00%	Accumulating	N/A	
Class ZB	0.00%	0.00%	Distributing	N/A	
Class ZBH	0.00%	0.00%	Distributing	N/A	
	0.0070	2.2070			

See Section 3.1 for a more detailed description of all Fees and Expenses

January 2023 277 / 1075

j) RobecoSAM Smart Mobility Equities

Investment policy

Objective

The Sub-fund has as its sustainable investment objective to support the transformation and decarbonization of the global transportation sector by investing in technologies enabling its electrification as well as in developments in the fields of connectivity and autonomous driving helping to reduce pollution, decongest cities and improve traffic safety. The foregoing is implemented by mainly investing in companies that advance the following United Nations Sustainable Development Goals (UN SDGs): Affordable and Clean Energy goal (SDG 7), Decent work and economic growth (SDG 8), Industry, innovation and infrastructure (SDG 9), Sustainable cities and communities (SDG 11), as well as Climate action (SDG 13). In addition to pursuing the sustainable investment objective, the Sub-fund at the same time aims to provide long term capital growth.

Strategy

The Sub-fund will take exposure of at least two thirds of its total assets to equities of companies all over the world which operate or benefit from developments in technologies, infrastructure, products or services in the field of future-oriented mobility systems (e.g. electric vehicles, autonomous driving, shared mobility). This includes companies incorporated or having the major part of their business activities in mature economies (developed markets) as well as in developing economies (emerging markets) and which show an elevated degree of sustainability.

The Sub-fund has sustainable investment as its objective, within the meaning of Article 9 of the Regulation (EU) 2019/2088 of 27 November 2019 on sustainability-related disclosures in the financial sector. The Sub-fund strives for economic results, while at the same time pursuing sustainable investment objectives which are further explained in Appendix VIII. The strategy integrates sustainability criteria as part of the stock picking process and through a theme specific sustainability assessment. The thematic portfolio is built on the basis of the eligible investment universe of the underlying investment theme and an internally developed framework about which more information can be obtained via the website www.robeco.com/si.

Smart refers to actively-managed Sub-funds investing in a selection of high-quality, attractively-priced securities of companies contributing to the transformation of their sector or which provide efficient or innovative alternatives. The majority of stocks selected will be components of the benchmark, but stocks outside the benchmark may be selected too. The investment policy is not constrained by a benchmark but the Sub-fund may use a benchmark for comparison purposes. The Sub-fund can deviate substantially from the issuer, country and sector weightings of the benchmark. There are no restrictions on the deviation from the benchmark.

The benchmark is a broad market weighted index that is not consistent with the sustainable objective of the Sub-fund. The Sub-fund will use the Custom Bloomberg Climate Transition Benchmark to monitor the carbon profile of the Sub-fund. The Custom Bloomberg Climate Transition Benchmark is consistent with the low carbon sustainable investment objective of the Sub-fund. It differs from a broad market index in that the latter does not take into account in its methodology any criteria for alignment with the Paris Agreement on greenhouse gas emission reduction and related exclusions. The methodology used for the calculation of the index can be obtained via the website https://assets.bbhub.io/professional/sites/10/Bloomberg-Global-Equity-Paris-Aligned-Climate-Transition-Methodology.pdf.

Financial Instruments and Investment Restrictions

With due consideration given to the investment restrictions and to the extent permitted by the applicable legislation, the Sub-fund may invest in equities, convertible bonds, bonds, units of UCITS and/or other UCIs and derivatives to achieve the investment goals of the Sub-fund.

The Sub-fund may also invest in money market instruments, bank deposits (other than deposits at sight) and other eligible liquid assets for treasury purposes and in case of unfavourable market conditions.

The Sub-fund may hold up to 20% of its net assets in ancillary liquid assets (bank deposits at sight, such as cash held in current accounts). Under exceptionally unfavourable market conditions and if justified in the interest of the Shareholders, the Sub-fund may temporarily exceed the aforementioned limit for investment in ancillary liquid assets and other liquid instruments.

For the purpose of gaining exposure to shares of companies of the People's Republic of China ("PRC") listed in China, the Sub-fund may invest up to 10% of its net assets in China A-shares (via RQFII and/or QFII and/or Stock Connect programmes) and China B-shares issued by companies in

January 2023 278 / 1075

the PRC and listed on PRC stock exchanges. At least one month's prior notice will be given to Investors if the Sub-fund intends to invest more than 10% of its net assets in China A-shares and China B-shares and the Prospectus will be updated accordingly.

Except for a maximum of 10% of its net assets (as permitted by investment restriction I (2) in Appendix II), the Sub-fund will (without limiting the possibility to invest in compliance with its investment policy in assets referred to under investment restrictions I (1) c), d), e) and f)) only invest in transferable securities and money market instruments traded or listed on markets falling under investment restrictions I (1) a) and b).

Exchange traded and over-the-counter derivatives are permitted, including but not limited to futures, swaps and currency forwards. Whilst the Sub-fund may use derivatives for hedging and liquidity management (including the usage to manage currency and market exposures in a cost-effective manner), it does not intend to utilize derivatives extensively for such purposes. The Sub-fund will use derivatives non-extensively in accordance with its investment policies and for efficiently managing the investments of the Sub-fund.

The Sub-fund will not invest directly in:

- options, and
- swaptions.

Currency

The Sub-fund is exposed to the exchange rate movements of the currencies in which the assets of the Sub-fund are denominated. For the management of the Sub-fund, expectations of currency returns will be taken into consideration when making country allocations/stock selection decisions.

Profile of the typical Investor

The Sub-fund is suitable for Investors who want their investment to fully contribute to a sustainable investment objective. It is also suitable for informed and/or experienced Investors wishing to attain defined investment objectives. The Sub-fund does not provide a capital guarantee. The Investor must be able to accept volatility. This Sub-fund is suitable for Investors who can afford to set aside the capital for at least 5-7 years. It can accommodate the investment objective of capital growth, income and/or portfolio diversification.

Please note that such information is provided for reference only and Investors should consider their own circumstances, including without limitation, their own risk tolerance level, financial circumstance, investment objective etc., before making any investment decisions. If in doubt, Investors should seek professional advice.

Risk profile of the Sub-fund

In emerging and less developed markets the legal, judicial and regulatory infrastructure is still developing and there may be legal uncertainty both for local market participants and their overseas counterparts. Some markets may carry higher risks for Investors who should therefore ensure that, before investing, they understand the risks involved and are satisfied that despite the substantial risk of loss of investment, their investment is suitable as part of their portfolio.

This Sub-fund might invest in China A-shares. Investments in China A-shares carry increased risks, most notably liquidity and credit risks. For further information on these risks, Investors should refer to the heading "Chinese markets risks" under "Section 4 – Risk Considerations" above.

Also, the investments in equity of companies may involve risks (for example linked to transferable securities and stock markets), such as exchange rates and volatility risks. The Sub-fund's investments are subject to market fluctuations. No assurance can, therefore, be given that the Sub-fund's investment objective will be achieved. It cannot be guaranteed either that the value of a Share in the Sub-fund will not fall below its value at the time of acquisition.

The sustainability risk profile can be split into different sustainability risk sources and expressed using five categories, ranging from (1) very low risk till (5) very high risk. The risk classification relates to both the probability and potential negative impact of sustainability risk on the portfolio return. The classification relates to the portfolio only: there is no comparison to any benchmark.

Robeco distinguishes between sustainability risk of companies and governments. For companies, there is a total risk classification, a classification of environmental risks, a classification of social risks, and a classification of governance risk. The classifications are based on a variety of

January 2023 279 / 1075

Environmental, Social, and Governance (ESG) issues provided by a third party that is specialized in the assessment of sustainability risks. The classification provides an indication of the probability and potential impact of an ESG event in the period of one year.

Company Risk	Very Low	Low	Medium	High	Very High
Sustainability Risk (Overall)			Χ		
Environmental Risk			Χ		
Social Risk		Χ			
Governance Risk		Χ			

Robeco makes use of a climate risk metric provided by a third party specialized in climate risk. Based on a 1.5-degrees decarbonization pathway, the potential impact of climate transition risk is estimated. This is a reflection of the potential decarbonization costs for the next 80 years, of which the heavy point is estimated to be approximately in 15 years. This impact on return is compared to the market risk profile of the fund and turned into risk classification.

Company Risk	Very Low	Low	Medium	High	Very High
Climate Transition Risk	Χ				

Climate change leads to extreme weather events that may have a negative economic impact on investments. Based on a climate risk model provided by a third party specialized in climate risk, the physical risks that the portfolio is most vulnerable to are assessed. This Sub-fund's primary physical risks are (1) Extreme Heat, (2) Coastal Flooding, and (3) Tropical Cyclone.

Climate risk models are complex and surrounded by a high degree of uncertainty as result of assumptions and availability of data. As result, a change in the methodology may lead to a change in the risk classification. The climate risk model assesses the potential costs for decarbonizing for companies. Active policies and ambitions of companies are not taken into account contrary to the 'ESG' scores that focus on policies and ambitions.

Risk considerations for the Sub-fund

Investors should note that, in addition to the above mentioned risks, the Sub-fund may use derivatives as part of its investment strategy and such investments are inherently volatile and the Sub-fund could potentially be exposed to additional risks and costs should the market move against it. Such market conditions could mean that Investors could, in certain circumstances, face minimal or no returns, or may even suffer a loss on such investments.

The investment risk will be measured using quantitative techniques. The investment risk of using derivatives is also incorporated in these quantitative techniques. For more information regarding e.g. the exposure calculation method, the maximum leverage or the expected levels of leverage as a result of the use of derivatives as well as a brief explanation as to the basis for such calculation, please consult APPENDIX III — RISK MANAGEMENT PROCESS.

Portfolio Manager

The Management Company has appointed Robeco Schweiz AG as Portfolio Manager. Accordingly, Robeco Schweiz AG will be in charge of the day-to-day management of the assets of the Sub-fund. The agreement with Robeco Schweiz AG shall terminate immediately on termination of the Management Company Services Agreement.

Base currency EUR

Type of Currency Hedged Share Classes (H)

Issue date 30 October 2020

January 2023 280 / 1075

Share Classes	Management fee	Service fee	Туре	Performance Fee portion	
Regular share classes				ree portion	
Class A	1.75%	0.16%	Accumulating	N/A	
Class AH	1.75%	0.16%	Accumulating	N/A	
Class A1	1.75%	0.16%	Distributing	N/A	
Class A1H	1.75%	0.16%	Distributing	N/A	
Class B	1.50%	0.16%	Distributing	N/A	
Class BH	1.50%	0.16%	Distributing	N/A	
Class D	1.50%	0.16%	Accumulating	N/A	
Class DH	1.50%	0.16%	Accumulating	N/A	
Class D2	1.75%	0.16%	Accumulating	N/A	
Class D2H	1.75%	0.16%	Accumulating	N/A	
Class D3	1.75%	0.16%	Distributing	N/A	
Class D3H	1.75%	0.16%	Distributing	N/A	
Class E	1.50%	0.16%	Distributing	N/A	
Class EH	1.50%	0.16%	Distributing	N/A	
Class M	2.25%	0.16%	Accumulating	N/A	
Class MH	2.25%	0.16%	Accumulating	N/A	
Class M2	2.25%	0.16%	Accumulating	N/A	
Class M2H	2.50%	0.16%	Accumulating	N/A	
Class M3	2.50%	0.16%	Distributing	N/A	
Class M3H	2.50%	0.16%	Distributing	N/A	
Privileged share classes					
Class C	0.75%	0.16%	Distributing	N/A	
Class CH	0.75%	0.16%	Distributing	N/A	
Class Cx	0.75%	0.16%	Distributing	N/A	
Class CxH	0.75%	0.16%	Distributing	N/A	
Class F	0.75%	0.16%	Accumulating	N/A	
Class FH	0.75%	0.16%	Accumulating	N/A	
Class G	0.75%	0.16%	Distributing	N/A	
Class GH	0.75%	0.16%	Distributing	N/A	
Class S	0.42%	0.16%	Accumulating	N/A	
Class SH	0.75%	0.16%	Accumulating	N/A	
Institutional share classes					
Class I	0.80%	0.12%	Accumulating	N/A	
Class IH	0.80%	0.12%	Accumulating	N/A	
Class IB	0.80%	0.12%	Distributing	N/A	
Class IBx	0.80%	0.12%	Distributing	N/A	
Class IBH	0.80%	0.12%	Distributing	N/A	
Class IBxH	0.80%	0.12%	Distributing	N/A	
Class IE	0.80%	0.12%	Distributing	N/A	
Class Z	0.00%	0.00%	Accumulating	N/A	
Class ZH	0.00%	0.00%	Accumulating	N/A	
Class ZB	0.00%	0.00%	Distributing	N/A	
Class ZBH	0.00%	0.00%	Distributing	N/A	

See Section 3.1 for a more detailed description of all Fees and Expenses $\,$

January 2023 281 / 1075

k) RobecoSAM Sustainable Healthy Living Equities

Investment policy

Objective

The Sub-fund has as its sustainable investment objective to promote good health and well-being and contribute to an efficient healthcare system in order to mitigate the rising incidence of lifestyle-driven chronic diseases and increasing healthcare costs, by investing in companies that provide technologies, products or services linked to the prevention of disease via eating healthier diets, exercising regularly and reducing the spread of infectious diseases with hygiene measures. The foregoing is implemented by mainly investing in companies that advance the following United Nations Sustainable Development Goals (UN SDGs): Zero hunger (SDG 2), Good health and well-being (SDG 3), and Clean water and sanitation (SDG 6). In addition to pursuing the sustainable investment objective, the Sub-fund at the same time aims to provide long term capital growth.

Strategy

The Sub-fund will take exposure of at least two thirds of its total assets to equities of companies all over the world which operate or benefit from developments in technologies, products or services in the areas of healthy nutrition, health treatment, diagnosis and system efficiency, or physical activities, and good hygiene. This includes companies incorporated or having the major part of their business activities in mature economies (developed markets) as well as in developing economies (emerging markets) and which show an elevated degree of sustainability.

The Sub-fund has sustainable investment as its objective, within the meaning of Article 9 of the Regulation (EU) 2019/2088 of 27 November 2019 on sustainability-related disclosures in the financial sector. The Sub-fund strives for economic results, while at the same time pursuing sustainable investment objectives which are further explained in Appendix VIII. The strategy integrates sustainability criteria as part of the stock picking process and through a theme specific sustainability assessment. The thematic portfolio is built on the basis of the eligible investment universe of the underlying investment theme and an internally developed framework about which more information can be obtained via the website www.robeco.com/si.

The Sub-fund is actively managed. The majority of stocks selected will be components of the benchmark, but stocks outside the benchmark may be selected too. The investment policy is not constrained by a benchmark but the Sub-fund may use a benchmark for comparison purposes. The Sub-fund can deviate substantially from the issuer, country and sector weightings of the benchmark. There are no restrictions on the deviation from the benchmark.

The benchmark is a broad market weighted index that is not consistent with the sustainable objective of the Sub-fund.

Financial Instruments and Investment Restrictions With due consideration given to the investment restrictions and to the extent permitted by the applicable legislation, the Sub-fund may invest in equities, convertible bonds, bonds, units of UCITS and/or other UCIs and derivatives to achieve the investment goals of the Sub-fund.

The Sub-fund may also invest in money market instruments, bank deposits (other than deposits at sight) and other eligible liquid assets for treasury purposes and in case of unfavourable market conditions.

The Sub-fund may hold up to 20% of its net assets in ancillary liquid assets (bank deposits at sight, such as cash held in current accounts). Under exceptionally unfavourable market conditions and if justified in the interest of the Shareholders, the Sub-fund may temporarily exceed the aforementioned limit for investment in ancillary liquid assets and other liquid instruments.

For the purpose of gaining exposure to shares of companies of the People's Republic of China ("PRC") listed in China, the Sub-fund may invest up to 10% of its net assets in China A-shares (via RQFII and/or QFII and/or Stock Connect programmes) and China B-shares issued by companies in the PRC and listed on PRC stock exchanges. At least one month's prior notice will be given to Investors if the Sub-fund intends to invest more than 10% of its net assets in China A-shares and China B-shares and the Prospectus will be updated accordingly.

Except for a maximum of 10% of its net assets (as permitted by investment restriction I (2) in Appendix II), the Sub-fund will (without limiting the possibility to invest in compliance with its investment policy in assets referred to under investment restrictions I (1) c), d), e) and f)) only invest in transferable securities and money market instruments traded or listed on markets falling under

January 2023 282 / 1075

investment restrictions I (1) a) and b).

Exchange traded and over-the-counter derivatives are permitted, including but not limited to futures, swaps and currency forwards. Whilst the Sub-fund may use derivatives for hedging and liquidity management (including the usage to manage currency and market exposures in a cost-effective manner), it does not intend to utilize derivatives extensively for such purposes. The Sub-fund will use derivatives non-extensively in accordance with its investment policies and for efficiently managing the investments of the Sub-fund.

The Sub-fund will not invest directly in:

- options, and
- swaptions.

Currency

The Sub-fund is exposed to the exchange rate movements of the currencies in which the assets of the Sub-fund are denominated. For the management of the Sub-fund, expectations of currency returns will be taken into consideration when making country allocations/stock selection decisions.

Profile of the typical Investor

The Sub-fund is suitable for Investors who want their investment to fully contribute to a sustainable investment objective. It is also suitable for informed and/or experienced Investors wishing to attain defined investment objectives. The Sub-fund does not provide a capital guarantee. The Investor must be able to accept volatility. This Sub-fund is suitable for Investors who can afford to set aside the capital for at least 5-7 years. It can accommodate the investment objective of capital growth, income and/or portfolio diversification.

Please note that such information is provided for reference only and Investors should consider their own circumstances, including without limitation, their own risk tolerance level, financial circumstance, investment objective etc., before making any investment decisions. If in doubt, Investors should seek professional advice.

Risk profile of the Sub-fund

In emerging and less developed markets the legal, judicial and regulatory infrastructure is still developing and there may be legal uncertainty both for local market participants and their overseas counterparts. Some markets may carry higher risks for Investors who should therefore ensure that, before investing, they understand the risks involved and are satisfied that despite the substantial risk of loss of investment, their investment is suitable as part of their portfolio.

This Sub-fund might invest in China A-shares. Investments in China A-shares carry increased risks, most notably liquidity and credit risks. For further information on these risks, Investors should refer to the heading "Chinese markets risks" under "Section 4 — Risk Considerations" above.

Also, the investments in equity of companies may involve risks (for example linked to transferable securities and stock markets), such as exchange rates and volatility risks. The Sub-fund's investments are subject to market fluctuations. No assurance can, therefore, be given that the Sub-fund's investment objective will be achieved. It cannot be guaranteed either that the value of a Share in the Sub-fund will not fall below its value at the time of acquisition.

The sustainability risk profile can be split into different sustainability risk sources and expressed using five categories, ranging from (1) very low risk till (5) very high risk. The risk classification relates to both the probability and potential negative impact of sustainability risk on the portfolio return. The classification relates to the portfolio only: there is no comparison to any benchmark.

Robeco distinguishes between sustainability risk of companies and governments. For companies, there is a total risk classification, a classification of environmental risks, a classification of social risks, and a classification of governance risk. The classifications are based on a variety of Environmental, Social, and Governance (ESG) issues provided by a third party that is specialized in the assessment of sustainability risks. The classification provides an indication of the probability and potential impact of an ESG event in the period of one year.

Company Risk	Very Low	Low	Medium	High	Very High
Sustainability Risk (Overall)			Х		
Environmental Risk		Χ			

January 2023 283 / 1075

Social Risk	X
Governance Risk	X

Robeco makes use of a climate risk metric provided by a third party specialized in climate risk. Based on a 1.5-degrees decarbonization pathway, the potential impact of climate transition risk is estimated. This is a reflection of the potential decarbonization costs for the next 80 years, of which the heavy point is estimated to be approximately in 15 years. This impact on return is compared to the market risk profile of the fund and turned into risk classification.

Company Risk	Very Low	Low	Medium	High	Very High
Climate Transition Risk	Χ				

Climate change leads to extreme weather events that may have a negative economic impact on investments. Based on a climate risk model provided by a third party specialized in climate risk, the physical risks that the portfolio is most vulnerable to are assessed. This Sub-fund's primary physical risks are (1) Extreme Heat, (2) Coastal Flooding, and (3) Tropical Cyclone.

Climate risk models are complex and surrounded by a high degree of uncertainty as result of assumptions and availability of data. As result, a change in the methodology may lead to a change in the risk classification. The climate risk model assesses the potential costs for decarbonizing for companies. Active policies and ambitions of companies are not taken into account contrary to the 'ESG' scores that focus on policies and ambitions.

Risk considerations for the Sub-fund

Investors should note that, in addition to the above mentioned risks, the Sub-fund may use derivatives as part of its investment strategy and such investments are inherently volatile and the Sub-fund could potentially be exposed to additional risks and costs should the market move against it. Such market conditions could mean that Investors could, in certain circumstances, face minimal or no returns, or may even suffer a loss on such investments.

The investment risk will be measured using quantitative techniques. The investment risk of using derivatives is also incorporated in these quantitative techniques. For more information regarding e.g. the exposure calculation method, the maximum leverage or the expected levels of leverage as a result of the use of derivatives as well as a brief explanation as to the basis for such calculation, please consult APPENDIX III — RISK MANAGEMENT PROCESS.

Portfolio Manager

The Management Company has appointed Robeco Schweiz AG as Portfolio Manager. Accordingly, Robeco Schweiz AG will be in charge of the day-to-day management of the assets of the Sub-fund. The agreement with Robeco Schweiz AG shall terminate immediately on termination of the Management Company Services Agreement.

Base currency

EUR

Type of Currency Hedged Share Classes (H)

Portfolio Hedge

Issue date

30 October 2020

Share Classes	Management fee	Service fee	Туре	Performance Fee portion	
Regular share classes					
Class A	1.75%	0.16%	Accumulating	N/A	
Class AH	1.75%	0.16%	Accumulating	N/A	
Class A1	1.75%	0.16%	Distributing	N/A	
Class A1H	1.75%	0.16%	Distributing	N/A	
Class B	1.50%	0.16%	Distributing	N/A	
Class BH	1.50%	0.16%	Distributing	N/A	
Class D	1.50%	0.16%	Accumulating	N/A	

January 2023 284 / 1075

Class DH	1.50%	0.16%	Accumulating	N/A	
Class D2	1.75%	0.16%	Accumulating	N/A	
Class D2H	1.75%	0.16%	Accumulating	N/A	
Class D3	1.75%	0.16%	Distributing	N/A	
Class D3H	1.75%	0.16%	Distributing	N/A	
Class E	1.50%	0.16%	Distributing	N/A	
Class EH	1.50%	0.16%	Distributing	N/A	
Class M	2.25%	0.16%	Accumulating	N/A	
Class MH	2.25%	0.16%	Accumulating	N/A	
Class M2	2.25%	0.16%	Accumulating	N/A	
Class M2H	2.50%	0.16%	Accumulating	N/A	
Class M3	2.50%	0.16%	Distributing	N/A	
Class M3H	2.50%	0.16%	Distributing	N/A	
Privileged share classes			• • • • • • • • • • • • • • • • • • • •		
Class C	0.75%	0.16%	Distributing	N/A	
Class CH	0.75%	0.16%	Distributing	N/A	
Class Cx	0.75%	0.16%	Distributing	N/A	
Class CxH	0.75%	0.16%	Distributing	N/A	
Class F	0.75%	0.16%	Accumulating	N/A	
Class FH	0.75%	0.16%	Accumulating	N/A	
Class G	0.75%	0.16%	Distributing	N/A	
Class GH	0.75%	0.16%	Distributing	N/A	
Class S	0.75%	0.16%	Accumulating	N/A	
Class SH	0.75%	0.16%	Accumulating	N/A	
Institutional share classes					
Class I	0.80%	0.12%	Accumulating	N/A	
Class IH	0.80%	0.12%	Accumulating	N/A	
Class IB	0.80%	0.12%	Distributing	N/A	
Class IBx	0.80%	0.12%	Distributing	N/A	
Class IBH	0.80%	0.12%	Distributing	N/A	
Class IBxH	0.80%	0.12%	Distributing	N/A	
Class IE	0.80%	0.12%	Distributing	N/A	
Class Y	0.80%	0.12%	Distributing	N/A	
Class YE	0.80%	0.12%	Distributing	N/A	
Class Z	0.00%	0.00%	Accumulating	N/A	
Class ZH	0.00%	0.00%	Accumulating	N/A	
Class ZB	0.00%	0.00%	Distributing	N/A	
Class ZBH	0.00%	0.00%	Distributing	N/A	

See Section 3.1 for a more detailed description of all Fees and Expenses

January 2023 285 / 1075

I) RobecoSAM Sustainable Water Equities

Investment policy

Objective

The Sub-fund has as its sustainable investment objective to mitigate the water scarcity challenge and contribute to clean, safe and sustainable water supply by investing in companies active in the fields of distribution, treatment and quality monitoring of water that enable efficiency gains for more economical water use, more and better wastewater treatment and improved water infrastructure and quality. The foregoing is implemented by mainly investing in companies that advance the following United Nations Sustainable Development Goals (UN SDGs): Good health and well-being (SDG 3), Clean water and sanitation (SDG 6), Industry, innovation and infrastructure (SDG 9), Sustainable cities and communities (SDG 11), Responsible consumption and production (SDG 12), and as well as Life below water (SDG 14). In addition to pursuing the sustainable investment objective, the Sub-fund at the same time aims to provide long term capital growth.

Strategy

The Sub-fund will take exposure of at least two thirds of its total assets to equities of companies all over the world which operate or benefit from developments across the water value chain, i.e. utilities, equipment and products for effective water sourcing, collection and distribution, materials for water infrastructure as well as technologies for water quality and analytics. This includes companies incorporated or having the major part of their business activities in mature economies (developed markets) as well as in developing economies (emerging markets and which show an elevated degree of sustainability.

The Sub-fund has sustainable investment as its objective, within the meaning of Article 9 of the Regulation (EU) 2019/2088 of 27 November 2019 on sustainability-related disclosures in the financial sector. The Sub-fund strives for economic results, while at the same time pursuing sustainable investment objectives which are further explained in Appendix VIII. The strategy integrates sustainability criteria as part of the stock picking process and through a theme specific sustainability assessment. The thematic portfolio is built on the basis of the eligible investment universe of the underlying investment theme and an internally developed framework about which more information can be obtained via the website www.robeco.com/si.

The Sub-fund is actively managed. The majority of stocks selected will be components of the benchmark, but stocks outside the benchmark may be selected too. The investment policy is not constrained by a benchmark but the Sub-fund may use a benchmark for comparison purposes. The Sub-fund can deviate substantially from the issuer, country and sector weightings of the benchmark. There are no restrictions on the deviation from the benchmark.

The benchmark is a broad market weighted index that is not consistent with the sustainable objective of the Sub-fund.

Financial Instruments and Investment Restrictions With due consideration given to the investment restrictions and to the extent permitted by the applicable legislation, the Sub-fund may invest in equities, convertible bonds, bonds, units of UCITS and/or other UCIs and derivatives to achieve the investment goals of the Sub-fund.

The Sub-fund may also invest in money market instruments, bank deposits (other than deposits at sight) and other eligible liquid assets for treasury purposes and in case of unfavourable market conditions.

The Sub-fund may hold up to 20% of its net assets in ancillary liquid assets (bank deposits at sight, such as cash held in current accounts). Under exceptionally unfavourable market conditions and if justified in the interest of the Shareholders, the Sub-fund may temporarily exceed the aforementioned limit for investment in ancillary liquid assets and other liquid instruments.

For the purpose of gaining exposure to shares of companies of the People's Republic of China ("PRC") listed in China, the Sub-fund may invest up to 10% of its net assets in China A-shares (via RQFII and/or QFII and/or Stock Connect programmes) and China B-shares issued by companies in the PRC and listed on PRC stock exchanges. At least one month's prior notice will be given to Investors if the Sub-fund intends to invest more than 10% of its net assets in China A-shares and China B-shares and the Prospectus will be updated accordingly.

Except for a maximum of 10% of its net assets (as permitted by investment restriction I (2) in Appendix II), the Sub-fund will (without limiting the possibility to invest in compliance with its investment policy in assets referred to under investment restrictions I (1) c), d), e) and f)) only invest in transferable securities and money market instruments traded or listed on markets falling under

January 2023 286 / 1075

investment restrictions I (1) a) and b).

Exchange traded and over-the-counter derivatives are permitted, including but not limited to futures, swaps and currency forwards. Whilst the Sub-fund may use derivatives for hedging and liquidity management (including the usage to manage currency and market exposures in a cost-effective manner), it does not intend to utilize derivatives extensively for such purposes. The Sub-fund will use derivatives non-extensively in accordance with its investment policies and for efficiently managing the investments of the Sub-fund.

The Sub-fund will not invest directly in:

- options, and
- swaptions.

Currency

The Sub-fund is exposed to the exchange rate movements of the currencies in which the assets of the Sub-fund are denominated. For the management of the Sub-fund, expectations of currency returns will be taken into consideration when making country allocations/stock selection decisions.

Profile of the typical Investor

The Sub-fund is suitable for Investors who want their investment to fully contribute to a sustainable investment objective. It is also suitable for informed and/or experienced Investors wishing to attain defined investment objectives. The Sub-fund does not provide a capital guarantee. The Investor must be able to accept volatility. This Sub-fund is suitable for Investors who can afford to set aside the capital for at least 5-7 years. It can accommodate the investment objective of capital growth, income and/or portfolio diversification.

Please note that such information is provided for reference only and Investors should consider their own circumstances, including without limitation, their own risk tolerance level, financial circumstance, investment objective etc., before making any investment decisions. If in doubt, Investors should seek professional advice.

Risk profile of the Sub-fund

In emerging and less developed markets the legal, judicial and regulatory infrastructure is still developing and there may be legal uncertainty both for local market participants and their overseas counterparts. Some markets may carry higher risks for Investors who should therefore ensure that, before investing, they understand the risks involved and are satisfied that despite the substantial risk of loss of investment, their investment is suitable as part of their portfolio.

This Sub-fund might invest in China A-shares. Investments in China A-shares carry increased risks, most notably liquidity and credit risks. For further information on these risks, Investors should refer to the heading "Chinese markets risks" under "Section 4 – Risk Considerations" above.

Also, the investments in equity of companies may involve risks (for example linked to transferable securities and stock markets), such as exchange rates and volatility risks. The Sub-fund's investments are subject to market fluctuations. No assurance can, therefore, be given that the Sub-fund's investment objective will be achieved. It cannot be guaranteed either that the value of a Share in the Sub-fund will not fall below its value at the time of acquisition.

The sustainability risk profile can be split into different sustainability risk sources and expressed using five categories, ranging from (1) very low risk till (5) very high risk. The risk classification relates to both the probability and potential negative impact of sustainability risk on the portfolio return. The classification relates to the portfolio only: there is no comparison to any benchmark.

Robeco distinguishes between sustainability risk of companies and governments. For companies, there is a total risk classification, a classification of environmental risks, a classification of social risks, and a classification of governance risk. The classifications are based on a variety of Environmental, Social, and Governance (ESG) issues provided by a third party that is specialized in the assessment of sustainability risks. The classification provides an indication of the probability and potential impact of an ESG event in the period of one year.

Company Risk	Very Low	Low	Medium	High	Very High
Sustainability Risk (Overall)			Х		
Environmental Risk		Χ			

January 2023 287 / 1075

Social Risk	X
Governance Risk	X

Robeco makes use of a climate risk metric provided by a third party specialized in climate risk. Based on a 1.5-degrees decarbonization pathway, the potential impact of climate transition risk is estimated. This is a reflection of the potential decarbonization costs for the next 80 years, of which the heavy point is estimated to be approximately in 15 years. This impact on return is compared to the market risk profile of the fund and turned into risk classification.

Company Risk	Very Low	Low	Medium	High	Very High
Climate Transition Risk	Χ				

Climate change leads to extreme weather events that may have a negative economic impact on investments. Based on a climate risk model provided by a third party specialized in climate risk, the physical risks that the portfolio is most vulnerable to are assessed. This Sub-fund's primary physical risks are (1) Fluvial Flooding, (2) Extreme Heat, and (3) Coastal Flooding.

Climate risk models are complex and surrounded by a high degree of uncertainty as result of assumptions and availability of data. As result, a change in the methodology may lead to a change in the risk classification. The climate risk model assesses the potential costs for decarbonizing for companies. Active policies and ambitions of companies are not taken into account contrary to the 'ESG' scores that focus on policies and ambitions.

Risk considerations for the Sub-fund

Investors should note that, in addition to the above mentioned risks, the Sub-fund may use derivatives as part of its investment strategy and such investments are inherently volatile and the Sub-fund could potentially be exposed to additional risks and costs should the market move against it. Such market conditions could mean that Investors could, in certain circumstances, face minimal or no returns, or may even suffer a loss on such investments.

The investment risk will be measured using quantitative techniques. The investment risk of using derivatives is also incorporated in these quantitative techniques. For more information regarding e.g. the exposure calculation method, the maximum leverage or the expected levels of leverage as a result of the use of derivatives as well as a brief explanation as to the basis for such calculation, please consult APPENDIX III — RISK MANAGEMENT PROCESS.

Portfolio Manager

The Management Company has appointed Robeco Schweiz AG as Portfolio Manager. Accordingly, Robeco Schweiz AG will be in charge of the day-to-day management of the assets of the Sub-fund. The agreement with Robeco Schweiz AG shall terminate immediately on termination of the Management Company Services Agreement.

Base currency

EUR

Type of Currency Hedged Share Classes (H)

Portfolio Hedge

Issue date

30 October 2020

Share Classes	Management fee	Service fee	Туре	Performance Fee portion	
Regular share classes					
Class A	1.75%	0.16%	Accumulating	N/A	
Class AH	1.75%	0.16%	Accumulating	N/A	
Class A1	1.75%	0.16%	Distributing	N/A	
Class A1H	1.75%	0.16%	Distributing	N/A	
Class B	1.50%	0.16%	Distributing	N/A	
Class BH	1.50%	0.16%	Distributing	N/A	
Class D	1.50%	0.16%	Accumulating	N/A	

January 2023 288 / 1075

Class D2 1.75% 0.16% Accumulating N/A Class D2H 1.75% 0.16% Distributing N/A Class D3 1.75% 0.16% Distributing N/A Class D3H 1.75% 0.16% Distributing N/A Class E 1.50% 0.16% Distributing N/A Class H 1.50% 0.16% Distributing N/A Class M 2.25% 0.16% Accumulating N/A Class M4 2.25% 0.16% Accumulating N/A Class M2 2.25% 0.16% Accumulating N/A Class M3 2.50% 0.16% Accumulating N/A Class M3 2.50% 0.16% Distributing N/A Class C4 0.75%	Class DH	1.50%	0.16%	Accumulating	N/A	
Class D3 1.75% 0.16% Distributing N/A Class D3H 1.75% 0.16% Distributing N/A Class E 1.50% 0.16% Distributing N/A Class EH 1.50% 0.16% Distributing N/A Class M 2.25% 0.16% Accumulating N/A Class M1 2.25% 0.16% Accumulating N/A Class M2 2.25% 0.16% Accumulating N/A Class M2H 2.50% 0.16% Accumulating N/A Class M3 2.50% 0.16% Distributing N/A Class M3 2.50% 0.16% Distributing N/A Class M3 2.50% 0.16% Distributing N/A Class G 0.75% 0.16% Distributing N/A Class C 0.75% 0.16% Distributing N/A Class C 0.75% 0.16% Distributing N/A Class C 0.75%	Class D2	1.75%	0.16%	Accumulating	N/A	
Class D3H 1.75% 0.16% Distributing N/A Class E 1.50% 0.16% Distributing N/A Class EH 1.50% 0.16% Distributing N/A Class M 2.25% 0.16% Accumulating N/A Class M1 2.25% 0.16% Accumulating N/A Class M2 2.25% 0.16% Accumulating N/A Class M2 2.25% 0.16% Accumulating N/A Class M3 2.50% 0.16% Distributing N/A Class M3 2.50% 0.16% Distributing N/A Class M3 2.50% 0.16% Distributing N/A Class C 0.75% 0.16% Distributing N/A Class C 0.75% 0.16% Distributing N/A Class CH 0.75% 0.16% Distributing N/A Class CH 0.75% 0.16% Distributing N/A Class F 0.75%	Class D2H	1.75%	0.16%	Accumulating	N/A	
Class E 1.50% 0.16% Distributing N/A Class EH 1.50% 0.16% Distributing N/A Class M 2.25% 0.16% Accumulating N/A Class MH 2.25% 0.16% Accumulating N/A Class M2 2.25% 0.16% Accumulating N/A Class M2H 2.50% 0.16% Accumulating N/A Class M3 2.50% 0.16% Distributing N/A Class M3H 2.50% 0.16% Distributing N/A Privileged share classes V V V Class C 0.75% 0.16% Distributing N/A Class CH 0.75% 0.16% Distributing N/A Class CA 0.75% 0.16% Distributing N/A Class F 0.75% 0.16% Distributing N/A Class F 0.75% 0.16% Accumulating N/A Class GH 0.75% 0.16%	Class D3	1.75%	0.16%	Distributing	N/A	
Class EH 1.50% 0.16% Distributing N/A Class M 2.25% 0.16% Accumulating N/A Class MH 2.25% 0.16% Accumulating N/A Class M2 2.25% 0.16% Accumulating N/A Class M2H 2.50% 0.16% Accumulating N/A Class M3H 2.50% 0.16% Distributing N/A Class M3H 2.50% 0.16% Distributing N/A Privileged share classes V V V Class C 0.75% 0.16% Distributing N/A Class CH 0.75% 0.16% Distributing N/A Class CX 0.75% 0.16% Distributing N/A Class CX 0.75% 0.16% Distributing N/A Class F 0.75% 0.16% Accumulating N/A Class G 0.75% 0.16% Accumulating N/A Class G 0.75% 0.16%	Class D3H	1.75%	0.16%	Distributing	N/A	
Class M 2.25% 0.16% Accumulating N/A Class MH 2.25% 0.16% Accumulating N/A Class M2 2.25% 0.16% Accumulating N/A Class M2H 2.50% 0.16% Distributing N/A Class M3 2.50% 0.16% Distributing N/A Privileged share classes N/A Distributing N/A Class C 0.75% 0.16% Distributing N/A Class CH 0.75% 0.16% Distributing N/A Class CX 0.75% 0.16% Distributing N/A Class CX 0.75% 0.16% Distributing N/A Class CXH 0.75% 0.16% Distributing N/A Class F 0.75% 0.16% Accumulating N/A Class F 0.75% 0.16% Accumulating N/A Class G 0.75% 0.16% Accumulating N/A Class G 0.75% <td< td=""><td>Class E</td><td>1.50%</td><td>0.16%</td><td>Distributing</td><td>N/A</td><td></td></td<>	Class E	1.50%	0.16%	Distributing	N/A	
Class MH 2.25% 0.16% Accumulating N/A Class M2 2.25% 0.16% Accumulating N/A Class M2H 2.50% 0.16% Accumulating N/A Class M3 2.50% 0.16% Distributing N/A Class M3H 2.50% 0.16% Distributing N/A Privileged share classes VA VA N/A Class C 0.75% 0.16% Distributing N/A Class CH 0.75% 0.16% Distributing N/A Class CA 0.75% 0.16% Accumulating N/A Class FH 0.75% 0.16% Accumulating N/A Class G 0.75% 0.16% Distributing N/A Class G 0.75% 0.16% </td <td>Class EH</td> <td>1.50%</td> <td>0.16%</td> <td>Distributing</td> <td>N/A</td> <td></td>	Class EH	1.50%	0.16%	Distributing	N/A	
Class M2 2.25% 0.16% Accumulating N/A Class M2H 2.50% 0.16% Accumulating N/A Class M3 2.50% 0.16% Distributing N/A Class M3H 2.50% 0.16% Distributing N/A Privileged share classes 0.75% 0.16% Distributing N/A Class C 0.75% 0.16% Distributing N/A Class CA 0.75% 0.16% Distributing N/A Class CA 0.75% 0.16% Distributing N/A Class CA 0.75% 0.16% Distributing N/A Class F 0.75% 0.16% Accumulating N/A Class F 0.75% 0.16% Accumulating N/A Class G 0.75% 0.16% Distributing N/A Class G 0.75% 0.16% Distributing N/A Class S 0.75% 0.16% Accumulating N/A Class S <t< td=""><td>Class M</td><td>2.25%</td><td>0.16%</td><td>Accumulating</td><td>N/A</td><td></td></t<>	Class M	2.25%	0.16%	Accumulating	N/A	
Class M2H 2.50% 0.16% Accumulating N/A Class M3 2.50% 0.16% Distributing N/A Class M3H 2.50% 0.16% Distributing N/A Privileged share classes N/A Distributing N/A Class CH 0.75% 0.16% Distributing N/A Class CH 0.75% 0.16% Distributing N/A Class CX 0.75% 0.16% Distributing N/A Class CXH 0.75% 0.16% Distributing N/A Class FH 0.75% 0.16% Accumulating N/A Class FH 0.75% 0.16% Accumulating N/A Class G 0.75% 0.16% Distributing N/A Class G 0.75% 0.16% Distributing N/A Class G 0.75% 0.16% Distributing N/A Class G 0.75% 0.16% Accumulating N/A Class G 0.75% <	Class MH		0.16%	Accumulating	N/A	
Class M3 2.50% 0.16% Distributing N/A Class M3H 2.50% 0.16% Distributing N/A Privileged share classes V V VA Class C 0.75% 0.16% Distributing N/A Class CH 0.75% 0.16% Distributing N/A Class Cx 0.75% 0.16% Distributing N/A Class CxH 0.75% 0.16% Distributing N/A Class F 0.75% 0.16% Accumulating N/A Class FH 0.75% 0.16% Accumulating N/A Class G 0.75% 0.16% Distributing N/A Class GH 0.75% 0.16% Distributing N/A Class GH 0.75% 0.16% Distributing N/A Class S 0.75% 0.16% Accumulating N/A Class SH 0.75% 0.16% Accumulating N/A Class IH 0.80% 0.12%	Class M2	2.25%	0.16%	Accumulating	N/A	
Class M3H 2.50% 0.16% Distributing N/A Privileged share classes 0.75% 0.16% Distributing N/A Class CH 0.75% 0.16% Distributing N/A Class CX 0.75% 0.16% Distributing N/A Class CXH 0.75% 0.16% Distributing N/A Class F 0.75% 0.16% Accumulating N/A Class F 0.75% 0.16% Accumulating N/A Class G 0.75% 0.16% Distributing N/A Class GH 0.75% 0.16% Distributing N/A Class GH 0.75% 0.16% Distributing N/A Class GH 0.75% 0.16% Accumulating N/A Class GH 0.75% 0.16% Accumulating N/A Class GH 0.75% 0.16% Accumulating N/A Class GH 0.75% 0.12% Accumulating N/A Class IB	Class M2H	2.50%	0.16%	Accumulating	N/A	
Privileged share classes Class C	Class M3	2.50%	0.16%	Distributing	N/A	
Class C 0.75% 0.16% Distributing N/A Class CH 0.75% 0.16% Distributing N/A Class CX 0.75% 0.16% Distributing N/A Class CXH 0.75% 0.16% Distributing N/A Class F 0.75% 0.16% Accumulating N/A Class FH 0.75% 0.16% Accumulating N/A Class G 0.75% 0.16% Distributing N/A Class GH 0.75% 0.16% Distributing N/A Class S 0.75% 0.16% Accumulating N/A Class SH 0.75% 0.16% Accumulating N/A Class SH 0.75% 0.16% Accumulating N/A Class II 0.80% 0.12% Accumulating N/A Class IB 0.80% 0.12% Distributing N/A Class IBH 0.80% 0.12% Distributing N/A Class IBH 0.80%	Class M3H	2.50%	0.16%	Distributing	N/A	
Class CH 0.75% 0.16% Distributing N/A Class Cx 0.75% 0.16% Distributing N/A Class CxH 0.75% 0.16% Distributing N/A Class F 0.75% 0.16% Accumulating N/A Class FH 0.75% 0.16% Accumulating N/A Class G 0.75% 0.16% Distributing N/A Class GH 0.75% 0.16% Distributing N/A Class SH 0.75% 0.16% Accumulating N/A Class SH 0.75% 0.16% Accumulating N/A Institutional share classes Class II 0.80% 0.12% Accumulating N/A Class IB 0.80% 0.12% Accumulating N/A Class IB 0.80% 0.12% Distributing N/A Class IBH 0.80% 0.12% Distributing N/A Class IBH 0.80% 0.12% Distributing N/A	Privileged share classes					
Class Cx 0.75% 0.16% Distributing N/A Class CxH 0.75% 0.16% Distributing N/A Class F 0.75% 0.16% Accumulating N/A Class FH 0.75% 0.16% Accumulating N/A Class G 0.75% 0.16% Distributing N/A Class GH 0.75% 0.16% Distributing N/A Class S 0.75% 0.16% Accumulating N/A Class SH 0.75% 0.16% Accumulating N/A Institutional share classes 0.16% Accumulating N/A Class I 0.80% 0.12% Accumulating N/A Class IB 0.80% 0.12% Distributing N/A Class IBx 0.80% 0.12% Distributing N/A Class IBH 0.80% 0.12% Distributing N/A Class IBH 0.80% 0.12% Distributing N/A Class IE 0.80%	Class C	0.75%	0.16%	Distributing	N/A	
Class CxH 0.75% 0.16% Distributing N/A Class F 0.75% 0.16% Accumulating N/A Class FH 0.75% 0.16% Accumulating N/A Class G 0.75% 0.16% Distributing N/A Class GH 0.75% 0.16% Distributing N/A Class S 0.75% 0.16% Accumulating N/A Class SH 0.75% 0.16% Accumulating N/A Institutional share classes Class I 0.80% 0.12% Accumulating N/A Class IH 0.80% 0.12% Accumulating N/A Class IB 0.80% 0.12% Distributing N/A Class IBx 0.80% 0.12% Distributing N/A Class IBH 0.80% 0.12% Distributing N/A Class IBH 0.80% 0.12% Distributing N/A Class IE 0.80% 0.12% Distributing N/A	Class CH	0.75%	0.16%	Distributing	N/A	
Class F 0.75% 0.16% Accumulating N/A Class FH 0.75% 0.16% Accumulating N/A Class G 0.75% 0.16% Distributing N/A Class GH 0.75% 0.16% Distributing N/A Class S 0.75% 0.16% Accumulating N/A Class SH 0.75% 0.16% Accumulating N/A Institutional share classes 0.80% 0.12% Accumulating N/A Class I 0.80% 0.12% Accumulating N/A Class IB 0.80% 0.12% Distributing N/A Class IBx 0.80% 0.12% Distributing N/A Class IBH 0.80% 0.12% Distributing N/A Class IBxH 0.80% 0.12% Distributing N/A Class IBxH 0.80% 0.12% Distributing N/A Class IBxH 0.80% 0.12% Distributing N/A Class IE <td>Class Cx</td> <td>0.75%</td> <td>0.16%</td> <td>Distributing</td> <td>N/A</td> <td></td>	Class Cx	0.75%	0.16%	Distributing	N/A	
Class FH 0.75% 0.16% Accumulating N/A Class G 0.75% 0.16% Distributing N/A Class GH 0.75% 0.16% Distributing N/A Class S 0.75% 0.16% Accumulating N/A Class SH 0.75% 0.16% Accumulating N/A Institutional share classes 0.80% 0.12% Accumulating N/A Class I 0.80% 0.12% Accumulating N/A Class IB 0.80% 0.12% Distributing N/A Class IBx 0.80% 0.12% Distributing N/A Class IBH 0.80% 0.12% Distributing N/A Class IBxH 0.80% 0.12% Distributing N/A Class IE 0.80% 0.12% Distributing N/A Class Z 0.00% 0.00% Accumulating N/A Class ZB 0.00% 0.00% Accumulating N/A	Class CxH	0.75%	0.16%	Distributing	N/A	_
Class G 0.75% 0.16% Distributing N/A Class GH 0.75% 0.16% Distributing N/A Class S 0.75% 0.16% Accumulating N/A Class SH 0.75% 0.16% Accumulating N/A Institutional share classes VI Accumulating N/A Class I 0.80% 0.12% Accumulating N/A Class IB 0.80% 0.12% Distributing N/A Class IBx 0.80% 0.12% Distributing N/A Class IBH 0.80% 0.12% Distributing N/A Class IBxH 0.80% 0.12% Distributing N/A Class IE 0.80% 0.12% Distributing N/A Class Z 0.00% 0.00% Accumulating N/A Class ZB 0.00% 0.00% Distributing N/A	Class F	0.75%	0.16%	Accumulating	N/A	
Class GH 0.75% 0.16% Distributing N/A Class S 0.75% 0.16% Accumulating N/A Class SH 0.75% 0.16% Accumulating N/A Institutional share classes 0.80% 0.12% Accumulating N/A Class I 0.80% 0.12% Accumulating N/A Class IB 0.80% 0.12% Distributing N/A Class IBx 0.80% 0.12% Distributing N/A Class IBH 0.80% 0.12% Distributing N/A Class IBxH 0.80% 0.12% Distributing N/A Class IE 0.80% 0.12% Distributing N/A Class Z 0.00% 0.00% Accumulating N/A Class ZB 0.00% 0.00% Distributing N/A	Class FH	0.75%	0.16%	Accumulating	N/A	
Class S 0.75% 0.16% Accumulating N/A Class SH 0.75% 0.16% Accumulating N/A Institutional share classes 0.80% 0.12% Accumulating N/A Class I 0.80% 0.12% Accumulating N/A Class IB 0.80% 0.12% Distributing N/A Class IBx 0.80% 0.12% Distributing N/A Class IBH 0.80% 0.12% Distributing N/A Class IBxH 0.80% 0.12% Distributing N/A Class IE 0.80% 0.12% Distributing N/A Class Z 0.00% 0.00% Accumulating N/A Class ZB 0.00% 0.00% Distributing N/A	Class G			Distributing		
Class SH 0.75% 0.16% Accumulating N/A Institutional share classes 0.80% 0.12% Accumulating N/A Class I 0.80% 0.12% Accumulating N/A Class IB 0.80% 0.12% Distributing N/A Class IBx 0.80% 0.12% Distributing N/A Class IBH 0.80% 0.12% Distributing N/A Class IBxH 0.80% 0.12% Distributing N/A Class IE 0.80% 0.12% Distributing N/A Class Z 0.00% 0.00% Accumulating N/A Class ZB 0.00% 0.00% Distributing N/A	Class GH		0.16%	Distributing	N/A	
Institutional share classes			0.16%	Accumulating	N/A	
Class I 0.80% 0.12% Accumulating N/A Class IH 0.80% 0.12% Accumulating N/A Class IB 0.80% 0.12% Distributing N/A Class IBx 0.80% 0.12% Distributing N/A Class IBH 0.80% 0.12% Distributing N/A Class IBxH 0.80% 0.12% Distributing N/A Class IE 0.80% 0.12% Distributing N/A Class Z 0.00% 0.00% Accumulating N/A Class ZH 0.00% 0.00% Accumulating N/A Class ZB 0.00% 0.00% Distributing N/A	Class SH	0.75%	0.16%	Accumulating	N/A	
Class IH 0.80% 0.12% Accumulating N/A Class IB 0.80% 0.12% Distributing N/A Class IBx 0.80% 0.12% Distributing N/A Class IBH 0.80% 0.12% Distributing N/A Class IBxH 0.80% 0.12% Distributing N/A Class IE 0.80% 0.12% Distributing N/A Class Z 0.00% 0.00% Accumulating N/A Class ZH 0.00% 0.00% Accumulating N/A Class ZB 0.00% 0.00% Distributing N/A	Institutional share classes					
Class IB 0.80% 0.12% Distributing N/A Class IBx 0.80% 0.12% Distributing N/A Class IBH 0.80% 0.12% Distributing N/A Class IBxH 0.80% 0.12% Distributing N/A Class IE 0.80% 0.12% Distributing N/A Class Z 0.00% 0.00% Accumulating N/A Class ZH 0.00% 0.00% Distributing N/A Class ZB 0.00% 0.00% Distributing N/A						
Class IBx 0.80% 0.12% Distributing N/A Class IBH 0.80% 0.12% Distributing N/A Class IBxH 0.80% 0.12% Distributing N/A Class IE 0.80% 0.12% Distributing N/A Class Z 0.00% 0.00% Accumulating N/A Class ZH 0.00% 0.00% Accumulating N/A Class ZB 0.00% 0.00% Distributing N/A	Class IH	0.80%		Accumulating		
Class IBH 0.80% 0.12% Distributing N/A Class IBxH 0.80% 0.12% Distributing N/A Class IE 0.80% 0.12% Distributing N/A Class Z 0.00% 0.00% Accumulating N/A Class ZH 0.00% 0.00% Accumulating N/A Class ZB 0.00% 0.00% Distributing N/A				Distributing		
Class IBxH 0.80% 0.12% Distributing N/A Class IE 0.80% 0.12% Distributing N/A Class Z 0.00% 0.00% Accumulating N/A Class ZH 0.00% 0.00% Accumulating N/A Class ZB 0.00% 0.00% Distributing N/A	Class IBx	0.80%	0.12%	Distributing	N/A	
Class IE 0.80% 0.12% Distributing N/A Class Z 0.00% 0.00% Accumulating N/A Class ZH 0.00% 0.00% Accumulating N/A Class ZB 0.00% 0.00% Distributing N/A		0.80%		Distributing	N/A	
Class Z 0.00% 0.00% Accumulating N/A Class ZH 0.00% 0.00% Accumulating N/A Class ZB 0.00% 0.00% Distributing N/A	Class IBxH	0.80%		Distributing		
Class ZH 0.00% 0.00% Accumulating N/A Class ZB 0.00% 0.00% Distributing N/A	Class IE	0.80%	0.12%	Distributing	N/A	
Class ZB 0.00% 0.00% Distributing N/A				Accumulating		
				Accumulating		
Class ZBH 0.00% 0.00% Distributing N/A				Distributing		
	Class ZBH	0.00%	0.00%	Distributing	N/A	

See Section 3.1 for a more detailed description of all Fees and Expenses

January 2023 289 / 1075

m) RobecoSAM Global Gender Equality Equities

Investment policy

Objective

The Sub-fund aims to provide long term capital growth while at the same time promoting certain ESG (i.e. Environmental, Social and corporate Governance) characteristics and integrating sustainability risks in the investment process. A primary objective of the Sub-fund is to advance social impact by investing in gender equality leaders combined with sustainable business practices. Gender equality leaders are companies that consciously recognize and promote gender equality by recruiting, nurturing and retaining female talent at all levels of the company's organization, including at the committee and board level.

Strategy

The Sub-fund will take exposure of at least two-thirds of its total assets to equities of companies all over the world, which includes companies incorporated or having the major part of their business activities in mature economies (developed markets) as well as in developing economies (emerging markets) and exhibiting a high degree of sustainability, gender diversity and gender equality.

The Sub-fund promotes environmental and/or social characteristics within the meaning of Article 8 of the Regulation (EU) 2019/2088 of 27 November 2019 on sustainability-related disclosures in the financial sector. The Sub-fund strives for economic results, while at the same time taking into account environmental, social and governance characteristics which are further explained in Appendix VIII.

The strategy integrates sustainability criteria as part of the stock picking process and through a theme specific sustainability assessment. The thematic portfolio is built on the basis of the eligible investment universe of the underlying investment theme and an internally developed framework about which more information can be obtained via the website www.robeco.com/si.

The Sub-fund is actively managed. The majority of stocks selected will be components of the benchmark, but stocks outside the benchmark may be selected too. The investment policy is not constrained by a benchmark but the Sub-fund may use a benchmark for comparison purposes. The Sub-fund can deviate substantially from the issuer, country and sector weightings of the benchmark. There are no restrictions on the deviation from the benchmark.

The benchmark is a broad market weighted index that is not consistent with the environmental, social and governance characteristics promoted by the Sub-fund.

Financial Instruments and Investment Restrictions With due consideration given to the investment restrictions and to the extent permitted by the applicable legislation, the Sub-fund may invest in equities, convertible bonds, bonds, units of UCITS and/or other UCIs and derivatives to achieve the investment goals of the Sub-fund.

The Sub-fund may also invest in money market instruments, bank deposits (other than deposits at sight) and other eligible liquid assets for treasury purposes and in case of unfavourable market conditions.

The Sub-fund may hold up to 20% of its net assets in ancillary liquid assets (bank deposits at sight, such as cash held in current accounts). Under exceptionally unfavourable market conditions and if justified in the interest of the Shareholders, the Sub-fund may temporarily exceed the aforementioned limit for investment in ancillary liquid assets and other liquid instruments.

Except for a maximum of 10% of its net assets (as permitted by investment restriction I (2) in Appendix II), the Sub-fund will (without limiting the possibility to invest in compliance with its investment policy in assets referred to under investment restrictions I (1) c), d), e) and f)) only invest in transferable securities and money market instruments traded or listed on markets falling under investment restrictions I (1) a) and b).

For the purpose of gaining exposure to shares of companies of the People's Republic of China ("PRC") listed in China, the Sub-fund may invest up to 10% of its net assets in China A-shares (via RQFII and/or QFII and/or Stock Connect programmes) and China B-shares issued by companies in the PRC and listed on PRC stock exchanges. At least one month's prior notice will be given to Investors if the Sub-fund intends to invest more than 10% of its net assets in China A-shares and China B-shares and the Prospectus will be updated accordingly.

Exchange traded and over-the-counter derivatives are permitted, including but not limited to futures, swaps and currency forwards. Whilst the Sub-fund may use derivatives extensively for

January 2023 290 / 1075

investment purposes as well as for hedging and efficient portfolio management, it does not intend to utilize derivatives extensively for such purposes. The Sub-fund does not however use a specific derivatives strategy but will use derivatives non-extensively for investment purposes in accordance with its investment policies and for efficiently managing the investments of the Sub-fund.

The Sub-fund will not invest directly in:

- options, and
- swaptions.

Currency

The Sub-fund is exposed to the exchange rate movements of the currencies in which the assets of the Sub-fund are denominated. For the management of the Sub-fund, expectations of currency returns will be taken into consideration when making country allocations/stock selection decisions.

Profile of the typical Investor

The Sub-fund is suitable for Investors who seek ESG considerations to be integrated as binding element in the investment process, while still seeking optimum returns. It is also suitable for informed and/or experienced Investors wishing to attain defined investment objectives. The Sub-fund does not provide a capital guarantee. The Investor must be able to accept volatility. This Sub-fund is suitable for Investors who can afford to set aside the capital for at least 5-7 years. It can accommodate the investment objective of capital growth, income and/or portfolio diversification.

Please note that such information is provided for reference only and Investors should consider their own circumstances, including without limitation, their own risk tolerance level, financial circumstance, investment objective etc., before making any investment decisions. If in doubt, Investors should seek professional advice.

Risk profile of the Sub-fund

In emerging and less developed markets the legal, judicial and regulatory infrastructure is still developing and there may be legal uncertainty both for local market participants and their overseas counterparts. Some markets may carry higher risks for Investors who should therefore ensure that, before investing, they understand the risks involved and are satisfied that despite the substantial risk of loss of investment, their investment is suitable as part of their portfolio.

This Sub-fund might invest in China A-shares. Investments in China A-shares carry increased risks, most notably liquidity and credit risks. For further information on these risks, Investors should refer to the heading "Chinese markets risks" under "Section 4 — Risk Considerations" above.

Also, the investments in equity of companies may involve risks (for example linked to transferable securities and stock markets), such as exchange rates and volatility risks. The Sub-fund's investments are subject to market fluctuations. No assurance can, therefore, be given that the Sub-fund's investment objective will be achieved. It cannot be guaranteed either that the value of a Share in the Sub-fund will not fall below its value at the time of acquisition.

The sustainability risk profile can be split into different sustainability risk sources and expressed using five categories, ranging from (1) very low risk till (5) very high risk. The risk classification relates to both the probability and potential negative impact of sustainability risk on the portfolio return. The classification relates to the portfolio only: there is no comparison to any benchmark.

Robeco distinguishes between sustainability risk of companies and governments. For companies, there is a total risk classification, a classification of environmental risks, a classification of social risks, and a classification of governance risk. The classifications are based on a variety of Environmental, Social, and Governance (ESG) issues provided by a third party that is specialized in the assessment of sustainability risks. The classification provides an indication of the probability and potential impact of an ESG event in the period of one year.

Company Risk	Very Low	Low	Medium	High	Very High
Sustainability Risk (Overall)		Χ			
Environmental Risk	Χ				
Social Risk		Χ			
Governance Risk		Χ			

January 2023 291 / 1075

Robeco makes use of a climate risk metric provided by a third party specialized in climate risk. Based on a 1.5-degrees decarbonization pathway, the potential impact of climate transition risk is estimated. This is a reflection of the potential decarbonization costs for the next 80 years, of which the heavy point is estimated to be approximately in 15 years. This impact on return is compared to the market risk profile of the fund and turned into risk classification.

Company Risk	Very Low	Low	Medium	High	Very High
Climate Transition Risk	Χ				

Climate change leads to extreme weather events that may have a negative economic impact on investments. Based on a climate risk model provided by a third party specialized in climate risk, the physical risks that the portfolio is most vulnerable to are assessed. This Sub-fund's primary physical risks are (1) Extreme Heat, (2) Coastal Flooding, and (3) Fluvial Flooding.

Climate risk models are complex and surrounded by a high degree of uncertainty as result of assumptions and availability of data. As result, a change in the methodology may lead to a change in the risk classification. The climate risk model assesses the potential costs for decarbonizing for companies. Active policies and ambitions of companies are not taken into account contrary to the 'ESG' scores that focus on policies and ambitions.

Risk considerations for the Sub-fund

Investors should note that, in addition to the above mentioned risks, the Sub-fund may use derivatives as part of its investment strategy and such investments are inherently volatile and the Sub-fund could potentially be exposed to additional risks and costs should the market move against it. Such market conditions could mean that Investors could, in certain circumstances, face minimal or no returns, or may even suffer a loss on such investments.

The investment risk will be measured using quantitative techniques. The investment risk of using derivatives is also incorporated in these quantitative techniques. For more information regarding e.g. the exposure calculation method, the maximum leverage or the expected levels of leverage as a result of the use of derivatives as well as a brief explanation as to the basis for such calculation, please consult APPENDIX III — RISK MANAGEMENT PROCESS.

EUR

Type of Currency Hedged Share Classes (H) Portfolio Hedge

Issue date

30 October 2020

Share Classes	Management fee	Service fee	Туре	Performance Fee portion	
Regular share classes					
Class A	1.75%	0.16%	Accumulating	N/A	
Class AH	1.75%	0.16%	Accumulating	N/A	
Class A1	1.75%	0.16%	Distributing	N/A	
Class A1H	1.75%	0.16%	Distributing	N/A	
Class B	1.40%	0.16%	Distributing	N/A	
Class BH	1.40%	0.16%	Distributing	N/A	
Class D	1.40%	0.16%	Accumulating	N/A	
Class DH	1.40%	0.16%	Accumulating	N/A	
Class D2	1.75%	0.16%	Accumulating	N/A	
Class D2H	1.75%	0.16%	Accumulating	N/A	
Class D3	1.75%	0.16%	Distributing	N/A	
Class D3H	1.75%	0.16%	Distributing	N/A	
Class E	1.40%	0.16%	Distributing	N/A	
Class EH	1.40%	0.16%	Distributing	N/A	
Class M	2.25%	0.16%	Accumulating	N/A	
Class MH	2.25%	0.16%	Accumulating	N/A	<u>-</u>

January 2023 292 / 1075

Class M2	2.50%	0.16%	Accumulating	N/A	
Class M2H	2.50%	0.16%	Accumulating	N/A	
Class M3	2.50%	0.16%	Distributing	N/A	
Class M3H	2.50%	0.16%	Distributing	N/A	
Privileged share classes					
Class C	0.70%	0.16%	Distributing	N/A	
Class CH	0.70%	0.16%	Distributing	N/A	
Class Cx	0.70%	0.16%	Distributing	N/A	
Class CxH	0.70%	0.16%	Distributing	N/A	
Class F	0.70%	0.16%	Accumulating	N/A	
Class FH	0.70%	0.16%	Accumulating	N/A	
Class G	0.70%	0.16%	Distributing	N/A	
Class GH	0.70%	0.16%	Distributing	N/A	<u> </u>
Class S	0.70%	0.16%	Accumulating	N/A	
Class SH	0.70%	0.16%	Accumulating	N/A	
Institutional share classes					
Class I	0.70%	0.12%	Accumulating	N/A	
Class IH	0.70%	0.12%	Accumulating	N/A	
Class IB	0.70%	0.12%	Distributing	N/A	
Class IBx	0.70%	0.12%	Distributing	N/A	<u> </u>
Class IBH	0.70%	0.12%	Distributing	N/A	
Class IBxH	0.70%	0.12%	Distributing	N/A	<u> </u>
Class IE	0.70%	0.12%	Distributing	N/A	
Class Y	0.70%	0.12%	Distributing	N/A	
Class YE	0.70%	0.12%	Distributing	N/A	<u> </u>
Class Z	0.00%	0.00%	Accumulating	N/A	
Class ZH	0.00%	0.00%	Accumulating	N/A	
Class ZB	0.00%	0.00%	Distributing	N/A	
Class ZBH	0.00%	0.00%	Distributing	N/A	

See Section 3.1 for a more detailed description of all Fees and Expenses.

January 2023 293 / 1075

n) Robeco Next Digital Billion

Investment policy

Objective

The Sub-fund aims to provide long term capital growth while at the same time promoting certain ESG (i.e. Environmental, Social and corporate Governance) characteristics and integrating sustainability risks in the investment process.

Strategy

The Sub-fund will take exposure of at least two-thirds of its total assets to equities of companies incorporated or exercising a preponderant part of their economic activities in Emerging Countries which benefit from the potential growth of the "Next Billion". These are publicly-listed companies with high growth potential that aim to cater to the internet users by improving access to technology and innovating with digital solutions.

The Sub-fund promotes environmental and/or social characteristics within the meaning of Article 8 of the Regulation (EU) 2019/2088 of 27 November 2019 on sustainability-related disclosures in the financial sector. The Sub-fund strives for economic results, while at the same time taking into account environmental, social and governance characteristics which are further explained in Appendix VIII.

The Sub-fund is actively managed. The investment policy is not constrained by a benchmark but the Sub-fund may use a benchmark for comparison purposes. The Sub-fund can deviate substantially from the issuer, country and sector weightings of the benchmark. There are no restrictions on the deviation from the benchmark.

The benchmark is a broad market weighted index that is not consistent with the environmental, social and governance characteristics promoted by the Sub-fund.

Financial instruments and Investment Restrictions With due consideration given to the investment restrictions and to the extent permitted by the applicable legislation, the Sub-fund may invest in equities, convertible bonds, bonds, units of UCITS and/or other UCIs and derivatives to achieve the investment goals of the Sub-fund.

The Sub-fund may also invest in money market instruments, bank deposits (other than deposits at sight) and other eligible liquid assets for treasury purposes and in case of unfavourable market conditions.

The Sub-fund may hold up to 20% of its net assets in ancillary liquid assets (bank deposits at sight, such as cash held in current accounts). Under exceptionally unfavourable market conditions and if justified in the interest of the Shareholders, the Sub-fund may temporarily exceed the aforementioned limit for investment in ancillary liquid assets and other liquid instruments.

Exchange traded and over-the-counter derivatives are permitted, including but not limited to futures, swaps and currency forwards. The Sub-fund may use derivatives exclusively for hedging and index futures for efficient portfolio management. Derivatives will not be used for other investment purposes. The Sub-fund does not use a specific derivatives strategy and financial derivative instruments will not be used extensively.

For the purpose of gaining exposure to shares of companies of the People's Republic of China ("PRC") listed in China, the Sub-fund may invest up to 30% of its net assets in China A-shares (via RQFII and/or QFII and/or Stock Connect programmes) and China B-shares issued by companies in the PRC and listed on PRC stock exchanges. At least one month's prior notice will be given to Investors if the Sub-fund intends to invest more than 30% of its net assets in China A-shares and China B-shares and the Prospectus will be updated accordingly.

The Sub-fund will not invest directly in:

- options, and
- swaptions.

Currency

The Sub-fund is exposed to the exchange rate movements of the currencies in which the assets of the Sub-fund are denominated. For the management of the Sub-fund, expectations of currency returns will be taken into consideration when making country allocations/stock selection decisions.

January 2023 294 / 1075

Profile of the typical Investor

The Sub-fund is suitable for Investors who seek ESG considerations to be integrated as binding element in the investment process, while still seeking optimum returns. It is also suitable for informed and/or experienced Investors wishing to attain defined investment objectives. The Sub-fund does not provide a capital guarantee. The Investor must be able to accept volatility. This Sub-fund is suitable for Investors who can afford to set aside the capital for at least 5-7 years. It can accommodate the investment objective of capital growth, income and/or portfolio diversification.

Please note that such information is provided for reference only and Investors should consider their own circumstances, including without limitation, their own risk tolerance level, financial circumstance, investment objective etc., before making any investment decisions. If in doubt, Investors should seek professional advice.

Risk profile of the Sub-fund

In emerging and less developed markets the legal, judicial and regulatory infrastructure is still developing and there may be legal uncertainty both for local market participants and their overseas counterparts. Some markets may carry higher risks for Investors who should therefore ensure that, before investing, they understand the risks involved and are satisfied that despite the substantial risk of loss of investment, their investment is suitable as part of their portfolio.

This Sub-fund might invest in China A-shares. Investments in China A-shares carry increased risks, most notably liquidity and credit risks. For further information on these risks, Investors should refer to the heading "Chinese markets risks" under "Section 4 – Risk Considerations" above.

Also, the investments in equity of companies may involve risks (for example linked to transferable securities and stock markets), such as exchange rates and volatility risks. The Sub-fund's investments are subject to market fluctuations. No assurance can, therefore, be given that the Sub-fund's investment objective will be achieved. It cannot be guaranteed either that the value of a Share in the Sub-fund will not fall below its value at the time of acquisition.

The sustainability risk profile can be split into different sustainability risk sources and expressed using five categories, ranging from (1) very low risk till (5) very high risk. The risk classification relates to both the probability and potential negative impact of sustainability risk on the portfolio return. The classification relates to the portfolio only: there is no comparison to any benchmark.

Robeco distinguishes between sustainability risk of companies and governments. For companies, there is a total risk classification, a classification of environmental risks, a classification of social risks, and a classification of governance risk. The classifications are based on a variety of Environmental, Social, and Governance (ESG) issues provided by a third party that is specialized in the assessment of sustainability risks. The classification provides an indication of the probability and potential impact of an ESG event in the period of one year.

Company Risk	Very Low	Low	Medium	High	Very High
Sustainability Risk (Overall)			Х		
Environmental Risk		Χ			
Social Risk			Χ		
Governance Risk		Χ			

Robeco makes use of a climate risk metric provided by a third party specialized in climate risk. Based on a 1.5-degrees decarbonization pathway, the potential impact of climate transition risk is estimated. This is a reflection of the potential decarbonization costs for the next 80 years, of which the heavy point is estimated to be approximately in 15 years. This impact on return is compared to the market risk profile of the fund and turned into risk classification.

Company Risk	Very Low	Low	Medium	High	Very High
Climate Transition Risk	Χ				

January 2023 295 / 1075

Climate change leads to extreme weather events that may have a negative economic impact on investments. Based on a climate risk model provided by a third party specialized in climate risk, the physical risks that the portfolio is most vulnerable to are assessed. This Sub-fund's primary physical risks are (1) Tropical Cyclone, (2) Coastal Flooding, and (3) Extreme Heat.

Climate risk models are complex and surrounded by a high degree of uncertainty as result of assumptions and availability of data. As result, a change in the methodology may lead to a change in the risk classification. The climate risk model assesses the potential costs for decarbonizing for companies. Active policies and ambitions of companies are not taken into account contrary to the 'ESG' scores that focus on policies and ambitions.

Risk considerations for the Subfund Investors should note that, in addition to the above mentioned risks, the Sub-fund may use derivatives as part of its investment strategy and such investments are inherently volatile and the Sub-fund could potentially be exposed to additional risks and costs should the market move against it. Such market conditions could mean that Investors could, in certain circumstances, face minimal or no returns, or may even suffer a loss on such investments.

The investment risk will be measured using quantitative techniques. The investment risk of using derivatives is also incorporated in these quantitative techniques. For more information regarding e.g. the exposure calculation method, the maximum leverage or the expected levels of leverage as a result of the use of derivatives as well as a brief explanation as to the basis for such calculation, please consult APPENDIX III — RISK MANAGEMENT PROCESS.

Base currency

USD

Type of Currency Hedged Share Classes (H) Portfolio Hedge

Issue date

14 September 2021

Share Classes	Management fee	Service fee	Туре	Performance Fee portion	
Regular share classes					
Class A	1.75%	0.20%	Accumulating	N/A	
Class AH	1.75%	0.20%	Accumulating	N/A	
Class A1	1.75%	0.20%	Distributing	N/A	
Class A1H	1.75%	0.20%	Distributing	N/A	
Class B	1.60%	0.20%	Distributing	N/A	
Class BH	1.60%	0.20%	Distributing	N/A	
Class Bx	1.60%	0.20%	Distributing	N/A	
Class BxH	1.60%	0.20%	Distributing	N/A	
Class D	1.60%	0.20%	Accumulating	N/A	
Class DH	1.60%	0.20%	Accumulating	N/A	
Class D2	1.75%	0.20%	Accumulating	N/A	
Class D2H	1.75%	0.20%	Accumulating	N/A	
Class D3	1.75%	0.20%	Distributing	N/A	
Class D3H	1.75%	0.20%	Distributing	N/A	
Class E	1.60%	0.20%	Distributing	N/A	
Class EH	1.60%	0.20%	Distributing	N/A	
Class M	2.00%	0.20%	Accumulating	N/A	
Class MB	2.00%	0.20%	Distributing	N/A	
Class MBx	2.00%	0.20%	Distributing	N/A	
Class MBxH	2.00%	0.20%	Distributing	N/A	
Class MH	2.00%	0.20%	Accumulating	N/A	
Class M2	2.50%	0.20%	Accumulating	N/A	
Class M2H	2.50%	0.20%	Accumulating	N/A	
Class M3	2.50%	0.20%	Distributing	N/A	
Class M3H	2.50%	0.20%	Distributing	N/A	

January 2023 296 / 1075

Privileged share classes					
Class C	0.80%	0.20%	Distributing	N/A	
Class CH	0.80%	0.20%	Distributing	N/A	
Class Cx	0.80%	0.20%	Distributing	N/A	
Class CxH	0.80%	0.20%	Distributing	N/A	
Class F	0.80%	0.20%	Accumulating	N/A	
Class FH	0.80%	0.20%	Accumulating	N/A	
Class G	0.80%	0.20%	Distributing	N/A	
Class GH	0.80%	0.20%	Distributing	N/A	
Class S	0.40%	0.20%	Accumulating	N/A	
Class SH	0.80%	0.20%	Accumulating	N/A	
Class X	0.60%	0.20%	Accumulating	N/A	
Class XH	0.60%	0.20%	Accumulating	N/A	
Institutional share classes					
Class I	0.80%	0.16%	Accumulating	N/A	
Class IH	0.80%	0.16%	Accumulating	N/A	
Class IB	0.80%	0.16%	Distributing	N/A	
Class IBx	0.80%	0.16%	Distributing	N/A	
Class IBH	0.80%	0.16%	Distributing	N/A	
Class IBxH	0.80%	0.16%	Distributing	N/A	
Class IE	0.80%	0.16%	Distributing	N/A	
Class IM	1.00%	0.16%	Accumulating	N/A	
Class IMB	1.00%	0.16%	Distributing	N/A	
Class IMH	1.00%	0.16%	Accumulating	N/A	
Class K	0.80%	0.16%	Accumulating	N/A	
Class KH	0.80%	0.16%	Accumulating	N/A	
Class KE	0.80%	0.16%	Distributing	N/A	
Class Y	0.80%	0.16%	Accumulating	N/A	
Class YH	0.80%	0.16%	Accumulating	N/A	
Class Z	0.00%	0.00%	Accumulating	N/A	
Class ZH	0.00%	0.00%	Accumulating	N/A	·
Class ZB	0.00%	0.00%	Distributing	N/A	
Class ZBH	0.00%	0.00%	Distributing	N/A	

See Section 3.1 for a more detailed description of all Fees and Expenses. $\label{eq:condition}$

January 2023 297 / 1075

r) RobecoSAM Biodiversity Equities

Investment policy

Objective

The Sub-fund has as its sustainable investment objective to support the sustainable use of natural resources and ecosystem services, as well as technologies, products and services that help to reduce Biodiversity threats or restore natural habitats. The foregoing is implemented by mainly investing in companies that advance the following United Nations Sustainable Development Goals (UN SDGs): Good health and well-being (SDG 3), Industry, innovation and infrastructure (SDG 9), Responsible consumption and production (SDG 12), Life below water (SDG 14) and Life on land (SDG 15). The Sub-fund aims to motivate invested companies to improve their Biodiversity footprint by actively engaging and having an active dialogue with selected companies. In addition to pursuing the sustainable investment objective, the Sub-fund at the same time aims to provide long term capital growth.

Strategy

The Sub-fund will take exposure of at least two-thirds of its total assets to equities of companies all over the world that mainly operate in mature economies (developed markets). The Sub-fund has a focused and high conviction concentrated portfolio.

The Sub-fund takes explicitly into account how a company contributes to the aforementioned UN SDGs (SDGs 3, 9, 12, 14 and 15). Contribution on the UN SDGs means how the respective company offers products and services and /or promotes trade customs that contribute to achieving the UN SDGs. The Sub-fund will actively engage with selected invested companies and have an active dialogue to motivate these companies to improve their Biodiversity footprint. It does however not intend to acquire a large percentage of outstanding shares with the purpose of enabling the Sub-fund to significantly influence the management of the invested companies.

The Sub-fund has sustainable investment as its objective, within the meaning of Article 9 of the Regulation (EU) 2019/2088 of 27 November 2019 on sustainability-related disclosures in the financial sector. The Subfund strives for economic results, while at the same time pursuing sustainable investment objectives which are further explained in Appendix VIII. The strategy integrates sustainability criteria as part of the stock picking process and through a theme specific sustainability assessment. The portfolio is built on the basis of the eligible investment universe and an internally developed SDG framework for mapping and measuring SDG contributions, about which more information can be obtained via the website www.robeco.com/si.

The Sub-fund is actively managed. The investment policy is not constrained by a benchmark but the Sub-fund may use a benchmark for comparison purposes. The majority of stocks selected will be components of the benchmark, but stocks outside the benchmark may be selected too. The Sub-fund can deviate substantially from the issuer, country and sector weightings of the benchmark. There are no restrictions on the deviation from the benchmark.

The benchmark is a broad market weighted index that is not consistent with the sustainable objective of the Sub-fund.

Financial instruments and Investment Restrictions

With due consideration given to the investment restrictions and to the extent permitted by the applicable legislation, the Sub-fund may invest in equities, convertible bonds, bonds, units of UCITS and/or other UCIs and derivatives to achieve the investment goals of the Sub-fund.

The Sub-fund may also invest in money market instruments, bank deposits (other than deposits at sight) and other eliqible liquid assets for treasury purposes and in case of unfavourable market conditions.

The Sub-fund may hold up to 20% of its net assets in ancillary liquid assets (bank deposits at sight, such as cash held in current accounts). Under exceptionally unfavourable market conditions and if justified in the interest of the Shareholders, the Sub-fund may temporarily exceed the aforementioned limit for investment in ancillary liquid assets and other liquid instruments.

For the purpose of gaining exposure to shares of companies of the People's Republic of China ("PRC") listed in China, the Sub-fund may invest up to 10% of its net assets in China A-shares (via RQFII and/or QFII and/or Stock Connect programmes) and China B-shares issued by companies in the PRC and listed on PRC stock exchanges. At least one month's prior notice will be given to Investors if the Sub-fund intends to

January 2023 298 / 1075

invest more than 10% of its net assets in China A-shares and China B-shares and the Prospectus will be updated accordingly.

Exchange traded and over-the-counter derivatives are permitted, including but not limited to futures, swaps and currency forwards. Whilst the Sub-fund may use derivatives extensively for investment purposes as well as for hedging and efficient portfolio management, it does not intend to utilize derivatives extensively for such purposes. The Sub-fund does not however use a specific derivatives strategy but will use derivatives non-extensively for investment purposes in accordance with its investment policies and for efficiently managing the investments of the Sub-fund.

The Sub-fund will not invest directly in:

- options, and
- swaptions.

Currency

The Sub-fund is exposed to the exchange rate movements of the currencies in which the assets of the Sub-fund are denominated.

Profile of the typical Investor

The Sub-fund is suitable for Investors who want their investment to fully contribute to a sustainable investment objective. This Sub-fund is suitable for Investors who see funds as a convenient way of participating in capital market developments. It is also suitable for informed and/or experienced Investors wishing to attain defined investment objectives. The Sub-fund does not provide a capital guarantee. The Investor must be able to accept volatility. This Sub-fund is suitable for Investors who can afford to set aside the capital for at least 5-7 years. It can accommodate the investment objective of capital growth, income and/or portfolio diversification.

Please note that such information is provided for reference only and Investors should consider their own circumstances, including without limitation, their own risk tolerance level, financial circumstance, investment objective etc., before making any investment decisions. If in doubt, Investors should seek professional advice.

Risk profile of the Sub-fund

The investments in equity of companies may involve risks (for example linked to transferable securities and stock markets), such as exchange rates and volatility risks. The Sub-fund's investments are subject to market fluctuations. No assurance can, therefore, be given that the Sub-fund's investment objective will be achieved. It cannot be guaranteed either that the value of a Share in the Sub-fund will not fall below its value at the time of acquisition.

The sustainability risk profile can be split into different sustainability risk sources and expressed using five categories, ranging from (1) very low risk till (5) very high risk. The risk classification relates to both the probability and potential negative impact of sustainability risk on the portfolio return. The classification relates to the portfolio only: there is no comparison to any benchmark.

Robeco distinguishes between sustainability risk of companies and governments. For companies, there is a total risk classification, a classification of environmental risks, a classification of social risks, and a classification of governance risk. The classifications are based on a variety of Environmental, Social, and Governance (ESG) issues provided by a third party that is specialized in the assessment of sustainability risks. The classification provides an indication of the probability and potential impact of an ESG event in the period of one year.

Company Risk	←Lowest			Highest →
Sustainability Risk (Overall)			Χ	
Environmental Risk		Χ		
Social Risk		Χ		
Governance Risk		Χ		

Robeco makes use of a climate risk metric provided by a third party specialized in climate risk. Based on a 1.5-degrees decarbonization pathway, the potential impact of climate transition risk is estimated. This is a reflection of the potential decarbonization costs for the next 80 years, of which the heavy point is

January 2023 299 / 1075

estimated to be approximately in 15 years. This impact on return is compared to the market risk profile of the fund and turned into risk classification.

Company Risk	←Lowest	Highest →
Climate Transition Risk	Χ	

Climate change leads to extreme weather events that may have a negative economic impact on investments. Based on a climate risk model provided by a third party specialized in climate risk, the physical risks that the portfolio is most vulnerable to are assessed. This Sub-fund's primary physical risks are (1) Extreme Heat, (2) Coastal Flooding, and (3) Tropical Cyclone.

Climate risk models are complex and surrounded by a high degree of uncertainty as result of assumptions and availability of data. As result, a change in the methodology may lead to a change in the risk classification. The climate risk model assesses the potential costs for decarbonizing for companies. Active policies and ambitions of companies are not taken into account contrary to the 'ESG' scores that focus on policies and ambitions.

Risk considerations for the Subfund Investors should note that, in addition to the above mentioned risks, the Sub-fund may use derivatives as part of its investment strategy and such investments are inherently volatile and the Sub-fund could potentially be exposed to additional risks and costs should the market move against it. Such market conditions could mean that Investors could, in certain circumstances, face minimal or no returns, or may even suffer a loss on such investments.

The investment risk will be measured using quantitative techniques. The investment risk of using derivatives is also incorporated in these quantitative techniques. For more information regarding e.g. the exposure calculation method, the maximum leverage or the expected levels of leverage as a result of the use of derivatives as well as a brief explanation as to the basis for such calculation, please consult APPENDIX III — RISK MANAGEMENT PROCESS.

Portfolio Manager The Management Company has appointed Robeco Schweiz AG as Portfolio Manager. Robeco Schweiz AG is in charge of the day-to-day management of the assets of the Sub-fund. The agreement with Robeco Schweiz AG shall terminate immediately on termination of the Management Company Services Agreement.

Base currency

EUR

Type of Currency Hedged Share Classes (H) Portfolio Hedge

Issue date

To be determined by the Company

Share Classes	Management fee	Service fee	Туре	Performance Fee portion
Regular share classes				
Class A	1.75%	0.16%	Accumulating	N/A
Class AH	1.75%	0.16%	Accumulating	N/A
Class A1	1.75%	0.16%	Distributing	N/A
Class A1H	1.75%	0.16%	Distributing	N/A
Class B	1.60%	0.16%	Distributing	N/A
Class BH	1.60%	0.16%	Distributing	N/A
Class Bx	1.60%	0.16%	Distributing	N/A
Class BxH	1.60%	0.16%	Distributing	N/A
Class D	1.60%	0.16%	Accumulating	N/A
Class DH	1.60%	0.16%	Accumulating	N/A
Class D2	1.75%	0.16%	Accumulating	N/A
Class D2H	1.75%	0.16%	Accumulating	N/A
Class D3	1.75%	0.16%	Distributing	N/A
Class D3H	1.75%	0.16%	Distributing	N/A

January 2023 300 / 1075

Class E	1.60%	0.16%	Distributing	N/A
Class EH	1.60%	0.16%	Distributing	N/A
Class M	2.00%	0.16%	Accumulating	N/A
Class MH	2.00%	0.16%	Accumulating	N/A
Class M2	2.50%	0.16%	Accumulating	N/A
Class M2H	2.50%	0.16%	Accumulating	N/A
Class M3	2.50%	0.16%	Distributing	N/A
Class M3H	2.50%	0.16%	Distributing	N/A
Privileged share classe	S			
Class C	0.80%	0.16%	Distributing	N/A
Class CH	0.80%	0.16%	Distributing	N/A
Class Cx	0.80%	0.16%	Distributing	N/A
Class CxH	0.80%	0.16%	Distributing	N/A
Class F	0.80%	0.16%	Accumulating	N/A
Class FH	0.80%	0.16%	Accumulating	N/A
Class G	0.80%	0.16%	Distributing	N/A
Class GH	0.80%	0.16%	Distributing	N/A
Class S	0.80%	0.16%	Accumulating	N/A
Class SH	0.80%	0.16%	Accumulating	N/A
Class X	0.80%	0.16%	Accumulating	N/A
Class XH	0.80%	0.16%	Accumulating	N/A
Institutional share clas	ses		V	
Class I	0.85%	0.12%	Accumulating	N/A
Class IH	0.85%	0.12%	Accumulating	N/A
Class IB	0.85%	0.12%	Distributing	N/A
Class IBx	0.85%	0.12%	Distributina	N/A
Class IBH	0.85%	0.12%	Distributing	N/A
Class IBxH	0.85%	0.12%	Distributing	N/A
Class IE	0.85%	0.12%	Distributing	N/A
Class IEH	0.85%	0.12%	Distributing	N/A
Class IM	0.85%	0.12%	Accumulating	N/A
Class IMB	0.85%	0.12%	Distributing	N/A
Class IMH	0.85%	0.12%	Accumulating	N/A
Class Y	0.85%	0.12%	Accumulating	N/A
Class YH	0.85%	0.12%	Accumulating	N/A
Class Z	0.00%	0.00%	Accumulating	N/A
Class ZH	0.00%	0.00%	Accumulating	N/A
Class Z2	0.00%	0.00%	Accumulating	N/A
Class Z2H	0.00%	0.00%	Accumulating	N/A
Class ZB	0.00%	0.00%	Distributing	N/A
Class ZBH	0.00%	0.00%	Distributing	N/A

See Section 3.1 for a more detailed description of all Fees and Expenses.

January 2023 301 / 1075

s) RobecoSAM Net Zero 2050 Climate Equities

Investment policy

Objective

The Sub-fund has as its sustainable investment objective to contribute to keeping the maximum global temperature rise well-below 2°C by reducing the carbon footprint of the portfolio in line with the MSCI World Climate Change Index. The foregoing is implemented by essentially actively investing in companies that contribute to achieve Net Zero by 2050. In addition to pursuing the sustainable investment objective, the Sub-fund at the same time aims to provide long term capital growth.

Strategy

The Sub-fund will take exposure of at least two-thirds of its total assets to equities of companies that mainly operate in mature economies (developed markets). The Sub-fund's portfolio has a focused, concentrated portfolio with a small number of larger bets.

The Sub-fund has sustainable investment as its objective, within the meaning of Article 9 of the Regulation (EU) 2019/2088 of 27 November 2019 on sustainability-related disclosures in the financial sector. The Subfund strives for economic results, while at the same time pursuing sustainable investment objectives which are further explained in Appendix VIII.

The Sub-fund is managed against a Benchmark that is consistent with the sustainable investment objectives pursued by the Sub-fund. It aims to align with the Climate Transition requirements on greenhouse gas emission reduction. The Benchmark aims to represent the performance of an investment strategy that is aligned with the technical standards for Climate Transitions Benchmarks in areas such as exclusions and carbon reduction objectives. The Benchmark differs from a broad market index in that the latter does not take into account in its methodology any criteria for alignment with the Climate Transition on greenhouse gas emission reduction and related exclusions. The methodology used for the calculation of the index can be found on the website of the index administrator (MSCI).

The Sub-fund is actively managed. The majority of stocks selected will be components of the Benchmark, but stocks outside the Benchmark may be selected too. The Sub-fund can deviate substantially from the weightings of the Benchmark. The Sub-fund aims to outperform the Benchmark over the long run, whilst still controlling relative risk through the applications of limits (on countries, currencies and sectors) to the extent of deviation from the Benchmark. This will consequently limit the deviation of the performance relative to the Benchmark.

Financial instruments and Investment Restrictions

With due consideration given to the investment restrictions and to the extent permitted by the applicable legislation, the Sub-fund may invest in equities, convertible bonds, bonds, units of UCITS and/or other UCIs and derivatives to achieve the investment goals of the Sub-fund.

The Sub-fund may also invest in money market instruments, bank deposits (other than deposits at sight) and other eligible liquid assets for treasury purposes and in case of unfavourable market conditions.

The Sub-fund may hold up to 20% of its net assets in ancillary liquid assets (bank deposits at sight, such as cash held in current accounts). Under exceptionally unfavourable market conditions and if justified in the interest of the Shareholders, the Sub-fund may temporarily exceed the aforementioned limit for investment in ancillary liquid assets and other liquid instruments.

Exchange traded and over-the-counter derivatives are permitted, including but not limited to futures, swaps and currency forwards. Whilst the Sub-fund may use derivatives extensively for investment purposes as well as for hedging and efficient portfolio management, it does not intend to utilize derivatives extensively for such purposes. The Sub-fund does not however use a specific derivatives strategy but will use derivatives non-extensively for investment purposes in accordance with its investment policies and for efficiently managing the investments of the Sub-fund.

January 2023 302 / 1075



The Sub-fund will not invest directly in:

- options, and
- swaptions.

Currency

The Sub-fund aims to align the currency exposure of the Sub-fund with the Benchmark including through the use of derivatives.

Profile of the typical Investor

The Sub-fund is suitable for Investors who want their investment to fully contribute to a sustainable investment objective. This Sub-fund is suitable for Investors who see funds as a convenient way of participating in capital market developments. It is also suitable for informed and/or experienced Investors wishing to attain defined investment objectives. The Sub-fund does not provide a capital guarantee. The Investor must be able to accept volatility. This Sub-fund is suitable for Investors who can afford to set aside the capital for at least 5-7 years. It can accommodate the investment objective of capital growth, income and/or portfolio diversification.

Please note that such information is provided for reference only and Investors should consider their own circumstances, including without limitation, their own risk tolerance level, financial circumstance, investment objective etc., before making any investment decisions. If in doubt, Investors should seek professional advice.

Risk profile of the Sub-fund

The investments in equity of companies may involve risks (for example linked to transferable securities and stock markets), such as exchange rates and volatility risks. The Sub-fund's investments are subject to market fluctuations. No assurance can, therefore, be given that the Sub-fund's investment objective will be achieved. It cannot be guaranteed either that the value of a Share in the Sub-fund will not fall below its value at the time of acquisition.

The sustainability risk profile can be split into different sustainability risk sources and expressed using five categories, ranging from (1) very low risk till (5) very high risk. The risk classification relates to both the probability and potential negative impact of sustainability risk on the portfolio return. The classification relates to the portfolio only: there is no comparison to any benchmark.

Robeco distinguishes between sustainability risk of companies and governments. For companies, there is a total risk classification, a classification of environmental risks, a classification of social risks, and a classification of governance risk. The classifications are based on a variety of Environmental, Social, and Governance (ESG) issues provided by a third party that is specialized in the assessment of sustainability risks. The classification provides an indication of the probability and potential impact of an ESG event in the period of one year.

Company Risk	← Lowest		Highest →
Sustainability Risk (Overall)		Х	
Environmental Risk	Χ		
Social Risk		Χ	
Governance Risk		Χ	

Robeco makes use of a climate risk metric provided by a third party specialized in climate risk. Based on a 1.5-degrees decarbonization pathway, the potential impact of climate transition risk is estimated. This is a reflection of the potential decarbonization costs for the next 80 years, of which the heavy point is estimated to be approximately in 15 years. This impact on return is compared to the market risk profile of the fund and turned into risk classification.

January 2023 303 / 1075

Company Risk	←Lowest	Highest →
Climate Transition Risk	Х	

Climate change leads to extreme weather events that may have a negative economic impact on investments. Based on a climate risk model provided by a third party specialized in climate risk, the physical risks that the portfolio is most vulnerable to are assessed. This Sub-fund's primary physical risks are (1) Extreme Heat, (2) Coastal Flooding, and (3) Tropcial Cyclone.

Climate risk models are complex and surrounded by a high degree of uncertainty as result of assumptions and availability of data. As result, a change in the methodology may lead to a change in the risk classification. The climate risk model assesses the potential costs for decarbonizing for companies. Active policies and ambitions of companies are not taken into account contrary to the 'ESG' scores that focus on policies and ambitions.

Risk considerations for the Subfund Investors should note that, in addition to the above mentioned risks, the Sub-fund may use derivatives as part of its investment strategy and such investments are inherently volatile and the Sub-fund could potentially be exposed to additional risks and costs should the market move against it. Such market conditions could mean that Investors could, in certain circumstances, face minimal or no returns, or may even suffer a loss on such investments.

The investment risk will be measured using quantitative techniques. The investment risk of using derivatives is also incorporated in these quantitative techniques. For more information regarding e.g. the exposure calculation method, the maximum leverage or the expected levels of leverage as a result of the use of derivatives as well as a brief explanation as to the basis for such calculation, please consult APPENDIX III — RISK MANAGEMENT PROCESS.

Base currency	EUR
Type of Currency Hedged Share Classes (H)	Portfolio Hedge

Issue date

To be determined by the Company

Share Classes	Management fee	Service fee	Туре	Performance Fee portion
Regular share classes				
Class A	1.75%	0.16%	Accumulating	N/A
Class AH	1.75%	0.16%	Accumulating	N/A
Class A1	1.75%	0.16%	Distributing	N/A
Class A1H	1.75%	0.16%	Distributing	N/A
Class B	1.60%	0.16%	Distributing	N/A
Class BH	1.60%	0.16%	Distributing	N/A
Class Bx	1.60%	0.16%	Distributing	N/A
Class BxH	1.60%	0.16%	Distributing	N/A
Class D	1.60%	0.16%	Accumulating	N/A
Class DH	1.60%	0.16%	Accumulating	N/A
Class D2	1.75%	0.16%	Accumulating	N/A
Class D2H	1.75%	0.16%	Accumulating	N/A
Class D3	1.75%	0.16%	Distributing	N/A
Class D3H	1.75%	0.16%	Distributing	N/A
Class E	1.60%	0.16%	Distributing	N/A
Class EH	1.60%	0.16%	Distributing	N/A

January 2023 304 / 1075

Class M	2.00%	0.16%	Accumulating	N/A
Class MH	2.00%	0.16%	Accumulating	N/A
Class M2	2.50%	0.16%	Accumulating	N/A
Class M2H	2.50%	0.16%	Accumulating	N/A
Class M3	2.50%	0.16%	Distributing	N/A
Class M3H	2.50%	0.16%	Distributing	N/A
Privileged share classes				
Class C	0.80%	0.16%	Distributing	N/A
Class CH	0.80%	0.16%	Distributing	N/A
Class Cx	0.80%	0.16%	Distributing	N/A
Class CxH	0.80%	0.16%	Distributing	N/A
Class F	0.80%	0.16%	Accumulating	N/A
Class FH	0.80%	0.16%	Accumulating	N/A
Class G	0.80%	0.16%	Distributing	N/A
Class GH	0.80%	0.16%	Distributing	N/A
Class S	0.80%	0.16%	Accumulating	N/A
Class SH	0.80%	0.16%	Accumulating	N/A
Class X	0.80%	0.16%	Accumulating	N/A
Class XH	0.80%	0.16%	Accumulating	N/A
Institutional share classes				
Class I	0.85%	0.12%	Accumulating	N/A
Class IH	0.85%	0.12%	Accumulating	N/A
Class IB	0.85%	0.12%	Distributing	N/A
Class IBx	0.85%	0.12%	Distributing	N/A
Class IBH	0.85%	0.12%	Distributing	N/A
Class IBxH	0.85%	0.12%	Distributing	N/A
Class IE	0.85%	0.12%	Distributing	N/A
Class IEH	0.85%	0.12%	Distributing	N/A
Class IM	0.85%	0.12%	Accumulating	N/A
Class IMB	0.85%	0.12%	Distributing	N/A
Class IMH	0.85%	0.12%	Accumulating	N/A
Class Y	0.85%	0.12%	Accumulating	N/A
Class YH	0.85%	0.12%	Accumulating	N/A
Class Z	0.00%	0.00%	Accumulating	N/A
Class ZH	0.00%	0.00%	Accumulating	N/A
Class Z2	0.00%	0.00%	Accumulating	N/A
Class Z2H	0.00%	0.00%	Accumulating	N/A
Class ZB	0.00%	0.00%	Distributing	N/A
Class ZBH	0.00%	0.00%	Distributing	N/A

See Section 3.1 for a more detailed description of all Fees and Expenses.

January 2023 305 / 1075

4. Global Bond Sub-funds

a) Robeco High Yield Bonds

Investment policy

Objective

The Sub-fund aims to provide long term capital growth while at the same time promoting certain ESG (i.e. Environmental, Social and corporate Governance) characteristics and integrating sustainability risks in the investment process.

Strategy

The Sub-fund invests at least two-thirds of its total assets in bonds, asset-backed securities and similar fixed income securities with a rating of BBB+ or equivalent or lower by at least one of the recognized rating agencies, or with no rating.

The Sub-fund promotes environmental and/or social characteristics within the meaning of Article 8 of the Regulation (EU) 2019/2088 of 27 November 2019 on sustainability-related disclosures in the financial sector. The Sub-fund strives for economic results, while at the same time taking into account environmental, social and governance characteristics which are further explained in Appendix VIII.

The Sub-fund is actively managed. The majority of bonds selected will be components of the Benchmark, but bonds outside the Benchmark index may be selected too. The Sub-fund can deviate substantially from the weightings of the Benchmark. The Sub-fund aims to outperform the Benchmark over the long run, whilst still controlling relative risk through the applications of limits (on currencies and issuers) to the extent of deviation from the Benchmark. This will consequently limit the deviation of the performance relative to the Benchmark.

The Benchmark is a broad market weighted index that is not consistent with the environmental, social and governance characteristics promoted by the Sub-fund.

Financial instruments and Investment Restrictions The Sub-fund invests world-wide in high yield corporate bonds and will have no direct exposure to sovereign emerging debt.

The Sub-fund may also invest in money market instruments, bank deposits (other than deposits at sight) and other eligible liquid assets for treasury purposes and in case of unfavourable market conditions.

The Sub-fund may hold up to 20% of its net assets in ancillary liquid assets (bank deposits at sight, such as cash held in current accounts). Under exceptionally unfavourable market conditions and if justified in the interest of the Shareholders, the Sub-fund may temporarily exceed the aforementioned limit for investment in ancillary liquid assets and other liquid instruments.

The Sub-fund will invest in financial derivative instruments for hedging and optimal portfolio management purposes but also to actively take positions in the global bond, money market and currency markets.

In case the Sub-fund uses derivatives for other purposes than duration and/or currency adjustments and/or inflation adjustments, the underlying of such investments respects the investment policy.

The buying or selling of exchange traded and over-the-counter derivatives are permitted, including but not limited to futures (including but not limited to interest rate futures, bond futures, swap note futures), options, swaps (including but not limited to interest rate swaps, credit default swaps ("CDS"), index swaps, CDS basket swaps and cross currency swaps) and currency forwards.

The Sub-fund may not invest more than:

- 20% of its total assets in asset backed securities,
- 10% in aggregate of its total assets in equities or other participation rights (these holdings may only result from corporate actions and/or debt restructuring and not from direct investments by the Sub-fund) or in other UCIs and/or UCITS that may be managed by an Affiliated Entity and/or Shares in Sub-funds of the Company;
- 10% of its total assets in issue that have no rating by at least one of the recognized rating agencies,
- 25% of its total assets in convertible bonds; and
- one third of its total assets in money market instruments.

The Sub-fund may use derivatives extensively for investment purposes as well as for hedging and efficient portfolio management. The Sub-fund does not however use a specific derivatives strategy but will use derivatives for investment purposes in accordance with its investment policies and for

January 2023 306 / 1075



efficiently managing the investments of the Sub-fund.

The Sub-fund will not invest directly in:

- equities (with the exception of equities which are received as a result of a corporate action and/or debt restructuring), or
- swaptions.

Currency

The Sub-fund aims to align the currency exposure of the Sub-fund with the Benchmark including through the use of derivatives.

Profile of the typical Investor

The Sub-fund is suitable for Investors who seek ESG considerations to be integrated as binding element in the investment process, while still seeking optimum returns. It is also suitable for informed and/or experienced Investors wishing to attain defined investment objectives. The Sub-fund does not provide a capital guarantee. The Investor must be able to accept volatility. This Sub-fund is suitable for Investors who can afford to set aside the capital for at least 4-5 years. It can accommodate the investment objective of capital growth, income and/or portfolio diversification.

Please note that such information is provided for reference only and Investors should consider their own circumstances, including without limitation, their own risk tolerance level, financial circumstance, investment objective etc., before making any investment decisions. If in doubt, Investors should seek professional advice.

Risk profile of the Sub-fund

Investors should consider that for investments in bonds and other marketable debt securities and debt instruments which are rated "BB+" or lower or equivalent by at least one of the recognized rating agencies, the factors giving security to principal and interest can be considered less than adequate over a great length of time.

The investments in bonds and debt instruments may involve risks (for example linked to the default of the issuers, downgrading, exchange rates, interest rates, liquidity and inflation). The Sub-fund's investments are subject to market fluctuations. No assurance can, therefore, be given that the Sub-fund's investment objective will be achieved. It cannot be guaranteed either that the value of a Share in the Sub-fund will not fall below its value at the time of acquisition.

The sustainability risk profile can be split into different sustainability risk sources and expressed using five categories, ranging from (1) very low risk till (5) very high risk. The risk classification relates to both the probability and potential negative impact of sustainability risk on the portfolio return. The classification relates to the portfolio only: there is no comparison to any benchmark.

Robeco distinguishes between sustainability risk of companies and governments. For companies, there is a total risk classification, a classification of environmental risks, a classification of social risks, and a classification of governance risk. The classifications are based on a variety of Environmental, Social, and Governance (ESG) issues provided by a third party that is specialized in the assessment of sustainability risks. The classification provides an indication of the probability and potential impact of an ESG event in the period of one year.

6 8'1	17 7	,			V 11' 1
Company Risk	Very Low	Low	Meaium	High	Very High
Sustainability Risk (Overall)			X		
Environmental Risk		Χ			
Social Risk			X		
Governance Risk		Χ			

Robeco makes use of a climate risk metric provided by a third party specialized in climate risk. Based on a 1.5-degrees decarbonization pathway, the potential impact of climate transition risk is estimated. This is a reflection of the potential decarbonization costs for the next 80 years, of which the heavy point is estimated to be approximately in 15 years. This impact on return is compared to the market risk profile of the fund and turned into risk classification.

January 2023 307 / 1075

Company Risk	Very Low	Low	Medium	High	Very High
Climate Transition Risk			Χ		

Climate change leads to extreme weather events that may have a negative economic impact on investments. Based on a climate risk model provided by a third party specialized in climate risk, the physical risks that the portfolio is most vulnerable to are assessed. This Sub-fund's primary physical risks are (1) Coastal Flooding, (2) Extreme Heat, and (3) Tropical Cyclone.

Climate risk models are complex and surrounded by a high degree of uncertainty as result of assumptions and availability of data. As result, a change in the methodology may lead to a change in the risk classification. The climate risk model assesses the potential costs for decarbonizing for companies. Active policies and ambitions of companies are not taken into account contrary to the 'ESG' scores that focus on policies and ambitions.

Risk considerations for the Sub-fund

Investors should note that, in addition to the above mentioned risks, the investment strategy and risks inherent to the Sub-fund are not typically encountered in traditional fixed income long only funds. The Sub-fund may use derivatives as part of its investment strategy and such investments are inherently volatile and the Sub-fund could potentially be exposed to additional risks and costs should the market move against it. The Sub-fund may also use derivatives to take short positions in some investments. Should the value of such investment increase, it will have a negative effect on the Sub-fund's value. In extreme market conditions, the Sub-fund may be faced with the theoretically unlimited losses. Such extreme market conditions could mean that Investors could, in certain circumstances, face minimal or no returns, or may even suffer a loss on such investments.

High yield corporate bonds are by nature relatively less liquid, which may negatively affect the value of the Sub-fund.

The investment risk will be measured using quantitative techniques. The investment risk of using derivatives is also incorporated in these quantitative techniques. For more information regarding e.g. the exposure calculation method, the maximum leverage or the expected levels of leverage as a result of the use of derivatives as well as a brief explanation as to the basis for such calculation, please consult APPENDIX III — RISK MANAGEMENT PROCESS.

Base currency

FUR

Type of Currency Hedged Share Classes (H) Benchmark Hedge

Issue date

17 April 1998

Share Classes	Management fee	Service fee	Туре	Performance Fee portion	
Regular share classes					
Class A	1.30%	0.16%	Accumulating	N/A	
Class AH	1.30%	0.16%	Accumulating	N/A	
Class A1	1.30%	0.16%	Distributing	N/A	
Class A1H	1.30%	0.16%	Distributing	N/A	
Class B	1.10%	0.16%	Distributing	N/A	
Class BH	1.10%	0.16%	Distributing	N/A	
Class Bx	1.10%	0.16%	Distributing	N/A	
Class BxH	1.10%	0.16%	Distributing	N/A	
Class OBxH	1.10%	0.16%	Distributing	N/A	
Class D	1.10%	0.16%	Accumulating	N/A	
Class DH	1.10%	0.16%	Accumulating	N/A	
Class ODH	1.10%	0.16%	Accumulating	N/A	
Class D2H	1.50%	0.16%	Accumulating	N/A	
Class D3H	1.50%	0.16%	Distributing	N/A	
Class OD3H	1.50%	0.16%	Distributing	N/A	•
Class E	1.10%	0.16%	Distributing	N/A	<u> </u>

January 2023 308 / 1075

01 511	1.100/	0.1/0/	DI LII II	N1 / A	
Class EH	1.10%	0.16%	Distributing	N/A	
Class OEH	1.10%	0.16%	Distributing	N/A	
Class M	1.30%	0.16%	Accumulating	N/A	
Class MH	1.30%	0.16%	Accumulating	N/A	
Class OMH	1.30%	0.16%	Accumulating	N/A	
Class M2	2.50%	0.16%	Accumulating	N/A	
Class M2H	2.00%	0.16%	Accumulating	N/A	
Class M3	2.50%	0.16%	Distributing	N/A	
Class M3H	2.00%	0.16%	Distributing	N/A	
Privileged share classes					
Class C	0.55%	0.16%	Distributing	N/A	
Class CH	0.55%	0.16%	Distributing	N/A	
Class OCH	0.55%	0.16%	Distributing	N/A	
Class Cx	0.55%	0.16%	Distributing	N/A	
Class CxH	0.55%	0.16%	Distributing	N/A	
Class F	0.55%	0.16%	Accumulating	N/A	
Class FH	0.55%	0.16%	Accumulating	N/A	
Class OFH	0.55%	0.16%	Accumulating	N/A	
Class G	0.55%	0.16%	Distributing	N/A	
Class GH	0.55%	0.16%	Distributing	N/A	
Institutional share classes					
Class I	0.55%	0.12%	Accumulating	N/A	_
Class IH	0.55%	0.12%	Accumulating	N/A	
Class OIH	0.55%	0.12%	Accumulating	N/A	
Class IB	0.55%	0.12%	Distributing	N/A	
Class IBx	0.55%	0.12%	Distributing	N/A	
Class IBH	0.55%	0.12%	Distributing	N/A	
Class IE	0.55%	0.12%	Distributing	N/A	
Class IEH	0.55%	0.12%	Distributing	N/A	
Class OIEH	0.55%	0.12%	Distributing	N/A	
Class IExH	0.55%	0.12%	Distributing	N/A	
Class IBxH	0.55%	0.12%	Distributing	N/A	
Class IMH	0.75%	0.12%	Accumulating	N/A	
Class J	0.55%	0.12%	Accumulating	N/A	
Class Z	0.00%	0.00%	Accumulating	N/A	_
Class ZH	0.00%	0.00%	Accumulating	N/A	_
Class Z2	0.00%	0.00%	Accumulating	N/A	_
Class Z2H	0.00%	0.00%	Accumulating	N/A	
Class ZB	0.00%	0.00%	Distributing	N/A	
Class ZBH	0.00%	0.00%	Distributing	N/A	

See Section 3.1 for a more detailed description of all Fees and Expenses.

January 2023 309 / 1075

b) Robeco Global Credits

Investment policy

Objective

The Sub-fund aims to provide long term capital growth while at the same time promoting certain ESG (i.e. Environmental, Social and corporate Governance) characteristics and integrating sustainability risks in the investment process.

Strategy

The Sub-fund invests at least two-thirds of its total assets in non-government bonds (which may include contingent convertible bonds (also "CoCo" bonds)) and similar non-government fixed income securities and asset backed securities from all around the world. The Sub-fund will not invest into assets with a rating lower than "B-" by at least one of the recognized rating agencies.

The Sub-fund promotes environmental and/or social characteristics within the meaning of Article 8 of the Regulation (EU) 2019/2088 of 27 November 2019 on sustainability-related disclosures in the financial sector. The Sub-fund strives for economic results, while at the same time taking into account environmental, social and governance characteristics which are further explained in Appendix VIII.

The Sub-fund is actively managed. The majority of bonds selected will be components of the Benchmark, but bonds outside the Benchmark may be selected too. The Sub-fund can deviate substantially from the weightings of the Benchmark. The Sub-fund aims to outperform the Benchmark over the long run, whilst still controlling relative risk through the applications of limits (on currencies and issuers) to the extent of deviation from the Benchmark. This will consequently limit the deviation of the performance relative to the Benchmark.

The Benchmark is a broad market weighted index that is not consistent with the environmental, social and governance characteristics promoted by the Sub-fund.

Financial instruments and Investment Restrictions

The Sub-fund will invest in financial derivative instruments for hedging and optimal portfolio management purposes but also to actively take positions in the global bond, money market, interest rates and currency markets.

The Sub-fund may also invest in money market instruments, bank deposits (other than deposits at sight) and other eligible liquid assets for treasury purposes and in case of unfavourable market conditions.

The Sub-fund may hold up to 20% of its net assets in ancillary liquid assets (bank deposits at sight, such as cash held in current accounts). Under exceptionally unfavourable market conditions and if justified in the interest of the Shareholders, the Sub-fund may temporarily exceed the aforementioned limit for investment in ancillary liquid assets and other liquid instruments.

The Sub-fund may invest up to 10% of its net assets in onshore debt securities issued within the PRC through Bond Connect.

In case the Sub-fund uses derivatives for other purposes than duration and/or currency adjustments and/or inflation adjustments, the underlying of such investments shall comply with the investment policy.

The buying or selling of exchange traded and over-the-counter derivatives are permitted, including but not limited to interest rate futures, bond futures, swap note futures), options, swaps (including but not limited to interest rate swaps, credit default swaps ("CDS"), index swaps, CDS basket swaps and cross currency swaps) and currency forwards.

The Sub-fund may not invest more than:

- 20% of its total assets in asset backed securities;
- 10% of its total assets in equities or other participation rights (these holdings may only result from corporate actions and/or debt restructuring and not from direct investments by the Sub-fund) or in other UCIs and/or UCITS that may be managed by an Affiliated Entity;
- 25% of its total assets in convertible bonds (including up to 20% of its total assets in contingent convertible bonds (also "CoCo" bonds); and
- one third of its total assets in money market instruments.

The Sub-fund will not invest directly in:

- equities (with the exception of equities which are received as a result of a corporate action and/or debt restructuring), or
- swaptions.

January 2023 310 / 1075

Currency

The Sub-fund aims to align the currency exposure of the Sub-fund with the Benchmark including through the use of derivatives.

Profile of the typical Investor

The Sub-fund is suitable for Investors who seek ESG considerations to be integrated as binding element in the investment process, while still seeking optimum returns. It is also suitable for informed and/or experienced Investors wishing to attain defined investment objectives. The Sub-fund does not provide a capital guarantee. The Investor must be able to accept volatility. This Sub-fund is suitable for Investors who can afford to set aside the capital for at least 4-5 years. It can accommodate the investment objective of capital growth, income and/or portfolio diversification.

Please note that such information is provided for reference only and Investors should consider their own circumstances, including without limitation, their own risk tolerance level, financial circumstance, investment objective etc., before making any investment decisions. If in doubt, Investors should seek professional advice.

Risk profile of the Sub-fund

The investments in bonds and debt instruments may involve risks (for example linked to the default of the issuers, downgrading, exchange rates, interest rates, liquidity and inflation). The Sub-fund's investments are subject to market fluctuations. No assurance can, therefore, be given that the Sub-fund's investment objective will be achieved. It cannot be guaranteed either that the value of a Share in the Sub-fund will not fall below its value at the time of acquisition.

The sustainability risk profile can be split into different sustainability risk sources and expressed using five categories, ranging from (1) very low risk till (5) very high risk. The risk classification relates to both the probability and potential negative impact of sustainability risk on the portfolio return. The classification relates to the portfolio only: there is no comparison to any benchmark.

Robeco distinguishes between sustainability risk of companies and governments. For companies, there is a total risk classification, a classification of environmental risks, a classification of social risks, and a classification of governance risk. The classifications are based on a variety of Environmental, Social, and Governance (ESG) issues provided by a third party that is specialized in the assessment of sustainability risks. The classification provides an indication of the probability and potential impact of an ESG event in the period of one year.

Company Risk	Very Low	Low	Medium	High	Very High
Sustainability Risk (Overall)			X		
Environmental Risk	Χ				
Social Risk			Χ		
Governance Risk			Χ		

Robeco makes use of a climate risk metric provided by a third party specialized in climate risk. Based on a 1.5-degrees decarbonization pathway, the potential impact of climate transition risk is estimated. This is a reflection of the potential decarbonization costs for the next 80 years, of which the heavy point is estimated to be approximately in 15 years. This impact on return is compared to the market risk profile of the fund and turned into risk classification.

Company Risk	Very Low	Low	Medium	High	Very High
Climate Transition Risk			Χ		

Climate change leads to extreme weather events that may have a negative economic impact on investments. Based on a climate risk model provided by a third party specialized in climate risk, the physical risks that the portfolio is most vulnerable to are assessed. This Sub-fund's primary physical risks are (1) Extreme Heat, (2) Coastal Flooding, and (3) Tropical Cyclone.

January 2023 311 / 1075

Climate risk models are complex and surrounded by a high degree of uncertainty as result of assumptions and availability of data. As result, a change in the methodology may lead to a change in the risk classification. The climate risk model assesses the potential costs for decarbonizing for companies. Active policies and ambitions of companies are not taken into account contrary to the 'ESG' scores that focus on policies and ambitions.

Risk considerations for the Subfund Investors should note that, in addition to the above mentioned risks, the investment strategy and risks inherent to the Sub-fund are not typically encountered in traditional fixed income long only funds. The Sub-fund may use derivatives as part of its investment strategy and such investments are inherently volatile and the Sub-fund could potentially be exposed to additional risks and costs should the market move against it. The Sub-fund may also use derivatives to take short synthetic positions in some investments. Should the value of such investment increase, it will have a negative effect on the Sub-fund's value. In extreme market conditions, the Sub-fund may be faced with the theoretically unlimited losses. Such extreme market conditions could mean that Investors could, in certain circumstances, face minimal or no returns, or may even suffer a loss on such investments.

The Sub-fund may invest in mainland China in the CIBM through Bond Connect. Please refer to Section 4-Risk Considerations for more information of the risks regarding the CIBM and Bond Connect.

The investment risk will be measured using quantitative techniques. The investment risk of using derivatives is also incorporated in these quantitative techniques. For more information regarding e.g. the exposure calculation method, the maximum leverage or the expected levels of leverage as a result of the use of derivatives as well as a brief explanation as to the basis for such calculation, please consult APPENDIX III — RISK MANAGEMENT PROCESS.

Base currency

EUR

Type of Currency Hedged Share Classes (H) Benchmark Hedge

Issue date

4 June 2014

Share Class	Management fee	Service fee	Туре	Performance Fee	
				portion	
Regular share clas					
Class A	1.30%	0.16%	Accumulating	N/A	
Class AH	1.30%	0.16%	Accumulating	N/A	
Class A1	1.30%	0.16%	Distributing	N/A	
Class A1H	1.30%	0.16%	Distributing	N/A	
Class B	0.80%	0.16%	Distributing	N/A	
Class BH	0.80%	0.16%	Distributing	N/A	
Class Bx	0.80%	0.16%	Distributing	N/A	
Class BxH	0.80%	0.16%	Distributing	N/A	
Class D	0.80%	0.16%	Accumulating	N/A	
Class DH	0.80%	0.16%	Accumulating	N/A	
Class D2H	1.50%	0.16%	Accumulating	N/A	
Class D3H	1.50%	0.16%	Distributing	N/A	
Class EH	0.80%	0.16%	Distributing	N/A	
Class M	1.75%	0.16%	Accumulating	N/A	
Class MH	1.75%	0.16%	Accumulating	N/A	
Class M2	2.50%	0.16%	Accumulating	N/A	
Class M2H	1.75%	0.16%	Accumulating	N/A	
Class M3	2.50%	0.16%	Distributing	N/A	
Class M3H	1.75%	0.16%	Distributing	N/A	
Privileged share c	lasses				
Class C	0.40%	0.16%	Distributing	N/A	
Class CH	0.40%	0.16%	Distributing	N/A	
Class Cx	0.40%	0.16%	Distributing	N/A	
Class CxH	0.40%	0.16%	Distributing	N/A	
Class F	0.40%	0.16%	Accumulating	N/A	

January 2023 312 / 1075

Class FH	0.40%	0.16%	Accumulating	N/A	
Class OFH	0.40%	0.16%	Accumulating	N/A	
Class G	0.40%	0.16%	Distributing	N/A	
Class GH	0.40%	0.16%	Distributing	N/A	
Institutional share c	lasses				
Class I	0.40%	0.12%	Accumulating	N/A	
Class IH	0.40%	0.12%	Accumulating	N/A	
Class OIH	0.40%	0.12%	Accumulating	N/A	
Class IB	0.40%	0.12%	Distributing	N/A	
Class IBx	0.40%	0.12%	Distributing	N/A	
Class IBH	0.40%	0.12%	Distributing	N/A	
Class IBxH	0.40%	0.12%	Distributing	N/A	
Class IE	0.40%	0.12%	Distributing	N/A	
Class IEH	0.40%	0.12%	Distributing	N/A	
Class Z	0.00%	0.00%	Accumulating	N/A	
Class Z2	0.00%	0.00%	Accumulating	N/A	
Class ZB	0.00%	0.00%	Distributing	N/A	
Class ZBH	0.00%	0.00%	Distributing	N/A	
Class ZH	0.00%	0.00%	Accumulating	N/A	
Class Z2H	0.00%	0.00%	Accumulating	N/A	

See Section 3.1 for a more detailed description of all Fees and Expenses.

January 2023 313 / 1075

c) Robeco QI Dynamic High Yield

Investment policy

Objective The Sub-fund aims to provide long term capital growth.

Strategy

The Sub-fund offers exposure to world-wide high yield corporates. This is done by investing at least two-thirds of its total assets in derivatives, bonds, money market investments and similar fixed income securities, cash deposits and cash equivalents.

The Sub-fund is classified as falling under Article 6 of Regulation (EU) 2019/2088 of 27 November 2019 on sustainability-related disclosures in the financial sector. The investments underlying the Sub-Fund do not take into account the EU criteria for environmentally sustainable economic activities.

The Sub-fund will not invest in sovereign emerging debt.

The Sub-fund is actively managed. The Sub-fund aims to outperform the Benchmark over the long run, whilst still controlling the risk of the Sub-fund in comparison to the Benchmark. This will consequently limit the deviation of the performance relative to the Benchmark.

Financial instruments and Investment Restrictions The Sub-fund will invest in financial derivative instruments to actively take positions in the global bond, money market and currency markets, but also for hedging and optimal portfolio management purposes.

The Sub-fund may also invest in money market instruments, bank deposits (other than deposits at sight) and other eligible liquid assets for treasury purposes and in case of unfavourable market conditions.

The Sub-fund may hold up to 20% of its net assets in ancillary liquid assets (bank deposits at sight, such as cash held in current accounts). Under exceptionally unfavourable market conditions and if justified in the interest of the Shareholders, the Sub-fund may temporarily exceed the aforementioned limit for investment in ancillary liquid assets and other liquid instruments.

The buying or selling of exchange traded and over-the-counter derivatives is permitted, including but not limited to CDS indices, futures (including but not limited to interest rate futures, bond futures, swap note futures), swaps (including but not limited to interest rate swaps, credit default swaps ("CDS"), index swaps, CDS basket swaps and cross currency swaps) and currency forwards.

The Sub-fund may not invest more than:

- 20% of its total assets in asset backed securities;
- 10% of its total assets in equities or other participation rights (these holdings may only result from corporate actions and/or debt restructuring and not from direct investments by the Subfund) or in other UCIs and/or UCITS that may be managed by an Affiliated Entity;
- 10% of its total assets in issue that have no rating by at least one of the recognized rating agencies:
- 25% of its total assets in convertible bonds; and
- one third of its total assets in money market instruments.

The Sub-fund will not invest directly in:

- equities (with the exception of equities which are received as a result of a corporate action and/or debt restructuring),
- options, or
- swaptions.

Currency

The Sub-fund aims to align the currency exposure of the Sub-fund with the Benchmark including through the use of derivatives.

Profile of the typical Investor

This Sub-fund is suitable for Investors who see funds as a convenient way of participating in capital market developments. It is also suitable for informed and/or experienced Investors wishing to attain defined investment objectives. The Sub-fund does not provide a capital guarantee. The Investor must be able to accept volatility. This Sub-fund is suitable for Investors who can afford to set aside the capital for at least 4-5 years. It can accommodate the investment objective of capital growth, income and/or portfolio diversification.

January 2023 314 / 1075

Please note that such information is provided for reference only and Investors should consider their own circumstances, including without limitation, their own risk tolerance level, financial circumstance, investment objective etc., before making any investment decisions. If in doubt, Investors should seek professional advice.

Risk profile of the Sub-fund

Investors should consider that for investments in bonds and other marketable debt securities and debt instruments which are rated "BB+" or lower or equivalent by at least one of the recognized rating agencies, the factors giving security to principal and interest can be considered less than adequate over a great length of time.

The investments in bonds and debt instruments may involve risks (for example linked to the default of the issuers, downgrading, exchange rates, interest rates, liquidity and inflation). The Sub-fund's investments are subject to market fluctuations. No assurance can, therefore, be given that the Sub-fund's investment objective will be achieved. It cannot be guaranteed either that the value of a Share in the Sub-fund will not fall below its value at the time of acquisition.

The sustainability risk profile can be split into different sustainability risk sources and expressed using five categories, ranging from (1) very low risk till (5) very high risk. The risk classification relates to both the probability and potential negative impact of sustainability risk on the portfolio return. The classification relates to the portfolio only: there is no comparison to any benchmark.

Robeco distinguishes between sustainability risk of companies and governments. For companies, there is a total risk classification, a classification of environmental risks, a classification of social risks, and a classification of governance risk. The classifications are based on a variety of Environmental, Social, and Governance (ESG) issues provided by a third party that is specialized in the assessment of sustainability risks. The classification provides an indication of the probability and potential impact of an ESG event in the period of one year.

Company Risk	Very Low	Low	Medium	High	Very High
Sustainability Risk (Overall)	Χ				
Environmental Risk	Χ				
Social Risk	Χ				
Governance Risk	Χ				

Climate risk models are complex and surrounded by a high degree of uncertainty as result of assumptions and availability of data. As result, a change in the methodology may lead to a change in the risk classification. The climate risk model assesses the potential costs for decarbonizing for companies. Active policies and ambitions of companies are not taken into account contrary to the 'ESG' scores that focus on policies and ambitions.

Risk considerations for the Sub-fund

Investors should note that, in addition to the above mentioned risks, the investment strategy and risks inherent to the Sub-fund are not typically encountered in traditional fixed income long only funds. The Sub-fund may use derivatives as part of its investment strategy and such investments are inherently volatile and the Sub-fund could potentially be exposed to additional risks and costs should the market move against it. The Sub-fund may also use derivatives to take short positions in some investments. Should the value of such investment increase, it will have a negative effect on the Sub-fund's value. In extreme market conditions, the Sub-fund may be faced with the theoretically unlimited losses. Such extreme market conditions could mean that Investors could, in certain circumstances, face minimal or no returns, or may even suffer a loss on such investments.

The investment risk will be measured using quantitative techniques. The investment risk of using derivatives is also incorporated in these quantitative techniques. For more information regarding e.g. the exposure calculation method, the maximum leverage or the expected levels of leverage as a result of the use of derivatives as well as a brief explanation as to the basis for such calculation, please consult APPENDIX III — RISK MANAGEMENT PROCESS.

January 2023 315 / 1075

Base currency	EUR
Type of Currency Hedged Share Classes (H)	Benchmark Hedge
Issue date	28 March 2014

Share Classes	Management fee	Service fee	Type	Performance Fee	
	anagement ree	5511.65165	.,,,,,	portion	
Regular share classe	?S				
Class A	1.30%	0.16%	Accumulating	N/A	
Class AH	1.30%	0.16%	Accumulating	N/A	
Class A1	1.30%	0.16%	Distributing	N/A	
Class A1H	1.30%	0.16%	Distributing	N/A	
Class B	0.80%	0.16%	Distributing	N/A	
Class BH	0.80%	0.16%	Distributing	N/A	
Class Bx	0.80%	0.16%	Distributing	N/A	
Class BxH	0.80%	0.16%	Distributing	N/A	
Class D	0.80%	0.16%	Accumulating	N/A	
Class DH	0.80%	0.16%	Accumulating	N/A	
Class D2H	1.50%	0.16%	Accumulating	N/A	
Class D3H	1.50%	0.16%	Distributing	N/A	
Class E	0.80%	0.16%	Distributing	N/A	
Class EH	0.80%	0.16%	Distributing	N/A	
Class M	1.75%	0.16%	Accumulating	N/A	
Class MH	1.75%	0.16%	Accumulating	N/A	
Class M2	2.50%	0.16%	Accumulating	N/A	
Class M2H	2.50%	0.16%	Accumulating	N/A	
Class M3	2.50%	0.16%	Distributing	N/A	
Class M3H	2.50%	0.16%	Distributing	N/A	
Privileged share clas					
Class C	0.40%	0.16%	Distributing	N/A	
Class CH	0.40%	0.16%	Distributing	N/A	
Class Cx	0.40%	0.16%	Distributing	N/A	
Class CxH	0.40%	0.16%	Distributing	N/A	
Class F	0.40%	0.16%	Accumulating	N/A	
Class FH	0.40%	0.16%	Accumulating	N/A	
Class G	0.40%	0.16%	Distributing	N/A	
Class GH	0.40%	0.16%	Distributing	N/A	
Institutional share cl					
Class I	0.40%	0.12%	Accumulating	N/A	
Class IH	0.40%	0.12%	Accumulating	N/A	
Class IB	0.40%	0.12%	Distributing	N/A	
Class IBx	0.40%	0.12%	Distributing	N/A	
Class IBH	0.40%	0.12%	Distributing	N/A	
Class IBxH	0.40%	0.12%	Distributing	N/A	
Class IE	0.40%	0.12%	Distributing	N/A	
Class IEH	0.40%	0.12%	Distributing	N/A	
Class Z	0.00%	0.00%	Accumulating	N/A	
Class ZH	0.00%	0.00%	Accumulating	N/A	
Class ZB	0.00%	0.00%	Distributing	N/A	
Class ZBH	0.00%	0.00%	Distributing	N/A	

See Section 3.1 for a more detailed description of all Fees and Expenses.

January 2023 316 / 1075

d) Robeco QI Global Multi-Factor Credits

Investment policy

Objective

The Sub-fund aims to provide long term capital growth while at the same time promoting certain ESG (i.e. Environmental, Social and corporate Governance) characteristics and integrating sustainability risks in the investment process.

Strategy

The Sub-fund invests systematically in predominantly investment grade credits and focuses on offering exposure to a number of quantitative strategies in a diversified way, such as, but not limited to, a strategy focusing on bonds with a low level of expected risk (Low volatility); a strategy focusing on bonds with an attractive valuation (Value) and a strategy focusing on bonds of companies with a medium term attractive performance trend (Momentum).

The Sub-fund invests at least two-thirds of its total assets in non-government bonds and similar non-government fixed income securities from all around the world with a minimal rating of "BBB-" or equivalent by at least one of the recognized rating agencies. The Sub-fund may not invest in bonds and similar fixed income securities with a rating below "BB-".

The Sub-fund promotes environmental and/or social characteristics within the meaning of Article 8 of the Regulation (EU) 2019/2088 of 27 November 2019 on sustainability-related disclosures in the financial sector. The Sub-fund strives for economic results, while at the same time taking into account environmental, social and governance characteristics which are further explained in Appendix VIII.

The Sub-fund is actively managed. The majority of bonds selected will be components of the Benchmark, but bonds outside the Benchmark may be selected too. The Sub-fund can deviate from the weightings of the Benchmark. The Sub-fund aims to outperform the Benchmark over the long run, whilst still controlling relative risk through the applications of limits (on currencies) to the extent of deviation from the Benchmark. This will consequently limit the deviation of the performance relative to the Benchmark.

The Benchmark is a broad market weighted index that is not consistent with the environmental, social and governance characteristics promoted by the Sub-fund.

Financial instruments and Investment Restrictions The Sub-fund may also invest in money market instruments, bank deposits (other than deposits at sight) and other eligible liquid assets for treasury purposes and in case of unfavourable market conditions.

The Sub-fund may hold up to 20% of its net assets in ancillary liquid assets (bank deposits at sight, such as cash held in current accounts). Under exceptionally unfavourable market conditions and if justified in the interest of the Shareholders, the Sub-fund may temporarily exceed the aforementioned limit for investment in ancillary liquid assets and other liquid instruments.

Whilst the Sub-fund may use derivatives extensively for investment purposes as well as for hedging and efficient portfolio management, it does not intend to utilize derivatives extensively for such purposes. The Sub-fund does not however use a specific derivatives strategy but will use derivatives non-extensively for investment purposes in accordance with its investment policies and for efficiently managing the investments of the Sub-fund.

The buying or selling of exchange traded and over-the-counter derivatives are permitted, including but not limited to futures (including but not limited to interest rate futures, bond futures), swaps (including but not limited to interest rate swaps, credit default swaps ("CDS"), index swaps, CDS basket swaps and cross currency swaps) and currency forwards.

The Sub-fund may not invest more than:

- 10% of its total assets in equities or other participation rights (these holdings may only result from corporate actions and/or debt restructuring and not from direct investments by the Subfund) or in other UCIs and/or UCITS that may be managed by an Affiliated Entity;
- 10% of its total assets in convertible bonds; and
- one third of its total assets in money market instruments.

The Sub-fund will not invest directly in:

- equities (with the exception of equities which are received as a result of a corporate action and/or debt restructuring),

January 2023 317 / 1075

- options, or
- swaptions.

Currency

The Sub-fund aims to align the currency exposure of the Sub-fund with the Benchmark including through the use of derivatives.

Profile of the typical Investor

The Sub-fund is suitable for Investors who seek ESG considerations to be integrated as binding element in the investment process, while still seeking optimum returns. It is also suitable for informed and/or experienced Investors wishing to attain defined investment objectives. The Sub-fund does not provide a capital guarantee. The Investor must be able to accept volatility. This Sub-fund is suitable for Investors who can afford to set aside the capital for at least 4-5 years. It can accommodate the investment objective of capital growth, income and/or portfolio diversification.

Please note that such information is provided for reference only and Investors should consider their own circumstances, including without limitation, their own risk tolerance level, financial circumstance, investment objective etc., before making any investment decisions. If in doubt, Investors should seek professional advice.

Risk profile of the Sub-fund

The investments in bonds and debt instruments may involve risks (for example linked to the default of the issuers, downgrading, exchange rates, interest rates, liquidity and inflation). The Sub-fund's investments are subject to market fluctuations. No assurance can, therefore, be given that the Sub-fund's investment objective will be achieved. It cannot be guaranteed either that the value of a Share in the Sub-fund will not fall below its value at the time of acquisition.

The sustainability risk profile can be split into different sustainability risk sources and expressed using five categories, ranging from (1) very low risk till (5) very high risk. The risk classification relates to both the probability and potential negative impact of sustainability risk on the portfolio return. The classification relates to the portfolio only: there is no comparison to any benchmark.

Robeco distinguishes between sustainability risk of companies and governments. For companies, there is a total risk classification, a classification of environmental risks, a classification of social risks, and a classification of governance risk. The classifications are based on a variety of Environmental, Social, and Governance (ESG) issues provided by a third party that is specialized in the assessment of sustainability risks. The classification provides an indication of the probability and potential impact of an ESG event in the period of one year.

Company Risk	Very Low	Low	Medium	High	Very High
Sustainability Risk (Overall)			Χ		
Environmental Risk		Χ			
Social Risk			Χ		
Governance Risk		Χ			

Climate change leads to extreme weather events that may have a negative economic impact on investments. Based on a climate risk model provided by a third party specialized in climate risk, the physical risks that the portfolio is most vulnerable to are assessed. This Sub-fund's primary physical risks are (1) Extreme Heat, (2) Fluvial Flooding, and (3) Coastal Flooding.

Climate risk models are complex and surrounded by a high degree of uncertainty as result of assumptions and availability of data. As result, a change in the methodology may lead to a change in the risk classification. The climate risk model assesses the potential costs for decarbonizing for companies. Active policies and ambitions of companies are not taken into account contrary to the 'ESG' scores that focus on policies and ambitions.

Risk considerations for the Sub-fund

Investors should note that, in addition to the above mentioned risks, the investment strategy and risks inherent to the Sub-fund are not typically encountered in traditional fixed income long only funds. The Sub-fund may use derivatives as part of its investment strategy and such investments are inherently volatile and the Sub-fund could potentially be exposed to additional

January 2023 318 / 1075

risks and costs should the market move against it. The Sub-fund may also use derivatives to take short positions in some investments. Should the value of such investment increase, it will have a negative effect on the Sub-fund's value. In extreme market conditions, the Sub-fund may be faced with the theoretically unlimited losses. Such extreme market conditions could mean that Investors could, in certain circumstances, face minimal or no returns, or may even suffer a loss on such investments.

The investment risk will be measured using quantitative techniques. The investment risk of using derivatives is also incorporated in these quantitative techniques. For more information regarding e.g. the exposure calculation method, the maximum leverage or the expected levels of leverage as a result of the use of derivatives as well as a brief explanation as to the basis for such calculation, please consult APPENDIX III — RISK MANAGEMENT PROCESS.

Base currency

EUR

Type of Currency Hedged Share Classes (H) Benchmark Hedge

Issue date

15 June 2015

Share Classes	Management fee	Service fee	Туре	Performance Fee	
			71	portion	
Regular share classe	25				
Class A	1.30%	0.16%	Accumulating	N/A	
Class AH	1.30%	0.16%	Accumulating	N/A	
Class A1	1.30%	0.16%	Distributing	N/A	
Class A1H	1.30%	0.16%	Distributing	N/A	
Class B	0.60%	0.16%	Distributing	N/A	
Class BH	0.60%	0.16%	Distributing	N/A	
Class Bx	0.60%	0.16%	Distributing	N/A	
Class BxH	0.60%	0.16%	Distributing	N/A	
Class D	0.60%	0.16%	Accumulating	N/A	
Class DH	0.60%	0.16%	Accumulating	N/A	
Class D2H	1.50%	0.16%	Accumulating	N/A	
Class D3H	1.50%	0.16%	Distributing	N/A	
Class EH	0.60%	0.16%	Distributing	N/A	
Class M	1.75%	0.16%	Accumulating	N/A	
Class MH	1.75%	0.16%	Accumulating	N/A	
Class M2	2.50%	0.16%	Accumulating	N/A	
Class M2H	2.50%	0.16%	Accumulating	N/A	
Class M3	2.50%	0.16%	Distributing	N/A	
Class M3H	2.50%	0.16%	Distributing	N/A	
Privileged share class	sses		J		
Class C	0.30%	0.16%	Distributing	N/A	
Class CH	0.30%	0.16%	Distributing	N/A	
Class Cx	0.30%	0.16%	Distributing	N/A	
Class CxH	0.30%	0.16%	Distributing	N/A	
Class F	0.30%	0.16%	Accumulating	N/A	
Class FH	0.30%	0.16%	Accumulating	N/A	
Class G	0.30%	0.16%	Distributing	N/A	
Class GH	0.30%	0.16%	Distributing	N/A	
Institutional share c					
Class I	0.30%	0.12%	Accumulating	N/A	
Class IB	0.30%	0.12%	Distributing	N/A	
Class IBx	0.30%	0.12%	Distributing	N/A	
Class IBH	0.30%	0.12%	Distributing	N/A	
Class IBxH	0.30%	0.12%	Distributing	N/A	
Class IH	0.30%	0.12%	Accumulating	N/A	
Class IE	0.30%	0.12%	Distributing	N/A	
Class IEH	0.30%	0.12%	Distributing	N/A	
Class Z	0.00%	0.00%	Accumulating	N/A	
Class ZH	0.00%	0.00%	Accumulating	N/A	

January 2023 319 / 1075

Class ZB	0.00%	0.00%	Distributing	N/A	
Class ZBH	0.00%	0.00%	Distributing	N/A	

See Section 3.1 for a more detailed description of all Fees and Expenses.

January 2023 320 / 1075

e) Robeco QI Global Multi-Factor Bonds

Investment policy

Objective

The Sub-fund aims to provide a well-diversified global government and corporate bonds portfolio and long term capital growth while at the same time promoting certain ESG (i.e. Environmental, Social and corporate Governance) characteristics and integrating sustainability risks in the investment process.

Strategy

The Sub-fund invests systematically at least two-thirds of its total assets directly or indirectly in worldwide government and corporate bonds and other marketable debt securities and instruments (which may include short dated fixed or floating rate securities) issued or guaranteed by OECD member states and by companies based in OECD countries.

The Sub-fund promotes environmental and/or social characteristics within the meaning of Article 8 of the Regulation (EU) 2019/2088 of 27 November 2019 on sustainability-related disclosures in the financial sector. The Sub-fund strives for economic results, while at the same time taking into account environmental, social and governance characteristics which are further explained in Appendix VIII.

The Sub-fund is actively managed. The majority of bonds selected will be components of the Benchmark, but bonds outside the Benchmark may be selected too. The Sub-fund can deviate from the weightings of the Benchmark. The Sub-fund aims to outperform the Benchmark over the long run, whilst still controlling relative risk through the applications of limits (on currencies, issuers and ratings) to the extent of deviation from the Benchmark. This will consequently limit the deviation of the performance relative to the Benchmark.

The Benchmark is a broad market weighted index that is not consistent with the environmental, social and governance characteristics promoted by the Sub-fund.

Financial instruments and Investment Restrictions The Sub-fund may also invest in money market instruments, bank deposits (other than deposits at sight) and other eligible liquid assets for treasury purposes and in case of unfavourable market conditions.

The Sub-fund may hold up to 20% of its net assets in ancillary liquid assets (bank deposits at sight, such as cash held in current accounts). Under exceptionally unfavourable market conditions and if justified in the interest of the Shareholders, the Sub-fund may temporarily exceed the aforementioned limit for investment in ancillary liquid assets and other liquid instruments.

The Sub-fund may invest up to 10% of its net assets in onshore debt securities issued within the PRC through Bond Connect.

The Sub-fund will invest in financial derivative instruments for hedging and optimal portfolio management purposes but also to actively take positions in the global bond and money markets.

In case the Sub-fund uses derivatives for other purposes than duration and/or currency adjustments and/or inflation adjustments, the underlying of such investments respects the investment policy.

The buying or selling of exchange traded and over-the-counter derivatives are permitted, including but not limited to futures (including but not limited to interest rate futures, bond futures, swap note futures), swaps (including but not limited to interest rate swaps, credit default swaps ("CDS"), index swaps, CDS basket swaps and cross currency swaps) and currency forwards.

The Sub-fund may not invest more than:

- 10% of its total assets in equities or other participation rights (these holdings may only result from corporate actions and/or debt restructuring and not from direct investments by the Subfund):
- 25% of its total assets in convertible bonds; and
- one third of its total assets in money market instruments.

The Sub-fund may acquire units of UCITS and/or other UCIs up to 30% of its net assets but may not invest more than 20% of its assets in the same UCITS and/or other UCI.

The Sub-fund may use derivatives extensively for investment purposes as well as for hedging and efficient portfolio management. The Sub-fund does not however use a specific derivatives strategy

January 2023 321 / 1075

but will use derivatives for investment purposes in accordance with its investment policies and for efficiently managing the investments of the Sub-fund.

The Sub-fund will not invest directly in:

- equities (with the exception of equities which are received as a result of a corporate action and/or debt restructuring),
- options, or
- swaptions.

Currency

The Sub-fund aims to align the currency exposure of the Sub-fund with the Benchmark including through the use of derivatives.

Profile of the typical Investor

The Sub-fund is suitable for Investors who seek ESG considerations to be integrated as binding element in the investment process, while still seeking optimum returns. It is also suitable for informed and/or experienced Investors wishing to attain defined investment objectives. The Sub-fund does not provide a capital guarantee. The Investor must be able to accept volatility. This Sub-fund is suitable for Investors who can afford to set aside the capital for at least 4-5 years. It can accommodate the investment objective of capital growth, income and/or portfolio diversification.

Please note that such information is provided for reference only and Investors should consider their own circumstances, including without limitation, their own risk tolerance level, financial circumstance, investment objective etc., before making any investment decisions. If in doubt, Investors should seek professional advice.

Risk profile of the Sub-fund

The investments in bonds and debt instruments may involve risks (for example linked to the default of the issuers, downgrading, exchange rates, interest rates, liquidity and inflation). The Sub-fund's investments are subject to market fluctuations. No assurance can, therefore, be given that the Sub-fund's investment objective will be achieved. It cannot be guaranteed either that the value of a Share in the Sub-fund will not fall below its value at the time of acquisition.

The sustainability risk profile can be split into different sustainability risk sources and expressed using five categories, ranging from (1) very low risk till (5) very high risk. The risk classification relates to both the probability and potential negative impact of sustainability risk on the portfolio return. The classification relates to the portfolio only: there is no comparison to any benchmark.

Robeco distinguishes between sustainability risk of companies and governments. For companies, there is a total risk classification, a classification of environmental risks, a classification of social risks, and a classification of governance risk. The classifications are based on a variety of Environmental, Social, and Governance (ESG) issues provided by a third party that is specialized in the assessment of sustainability risks. The classification provides an indication of the probability and potential impact of an ESG event in the period of one year.

Company Risk	←Lowest			Highest →
Sustainability Risk (Overall)			Χ	
Environmental Risk		Χ		
Social Risk			Χ	
Governance Risk		Χ		

For investments in government bonds, there is a total sustainability risk classification, a classification of environmental risk, a classification of social risk, and a classification of governance risk. The classifications are based on an internal sustainability risk metric for country sustainability risk. These indicators are based on a fixed set of Environmental, Social, and Governance criteria. The classification provides an indication of the probability and potential impact of at least one year.

Government Risk	← Lowest	Highest →
Sustainability Risk (Overall)	X	

January 2023 322 / 1075

Environmental Risk	Х
Social Risk	X
Governance Risk	X

Robeco makes use of a climate risk metric provided by a third party specialized in climate risk. Based on a 1.5-degrees decarbonization pathway, the potential impact of climate transition risk is estimated. This is a reflection of the potential decarbonization costs for the next 80 years, of which the heavy point is estimated to be approximately in 15 years. This impact on return is compared to the market risk profile of the fund and turned into risk classification.

Company Risk	←Lowest	Highest →
Climate Transition Risk	Х	

Climate change leads to extreme weather events that may have a negative economic impact on investments. Based on a climate risk model provided by a third party specialized in climate risk, the physical risks that the portfolio is most vulnerable to are assessed. This Sub-fund's primary physical risks are (1) Extreme Heat, (2) Fluvial Flooding, and (3) Coastal Flooding.

Climate risk models are complex and surrounded by a high degree of uncertainty as result of assumptions and availability of data. As result, a change in the methodology may lead to a change in the risk classification. The climate risk model assesses the potential costs for decarbonizing for companies. Active policies and ambitions of companies are not taken into account contrary to the 'ESG' scores that focus on policies and ambitions.

Risk considerations for the Sub-fund

Investors should note that, in addition to the above mentioned risks, the investment strategy and risks inherent to the Sub-fund are not typically encountered in traditional fixed income long only funds. The Sub-fund may use derivatives as part of its investment strategy and such investments are inherently volatile and the Sub-fund could potentially be exposed to additional risks and costs should the market move against it. The Sub-fund may also use derivatives to take short positions in some investments. Should the value of such investment increase, it will have a negative effect on the Sub-fund's value. In extreme market conditions, the Sub-fund may be faced with theoretically unlimited losses. Such extreme market conditions could mean that Investors could, in certain circumstances, face minimal or no returns, or may even suffer a loss on such investments.

The Sub-fund may invest in mainland China in the CIBM through Bond Connect. Please refer to Section 4 — Risk Considerations for more information of the risks regarding the CIBM and Bond Connect.

The investment risk will be measured using quantitative techniques. The investment risk of using derivatives is also incorporated in these quantitative techniques. For more information regarding e.g. the exposure calculation method, the maximum leverage or the expected levels of leverage as a result of the use of derivatives as well as a brief explanation as to the basis for such calculation, please consult APPENDIX III — RISK MANAGEMENT PROCESS.

Base currency	EUR
Type of Currency Hedged Share Classes (H)	Benchmark Hedge
Issue date	26 November 2019

January 2023 323 / 1075

Share Classes	Management	Service fee	Туре	Performance Fee	
	fee			portion	
Regular share classe	2S				
Class AH	1.30%	0.16%	Accumulating	N/A	
Class A1H	1.30%	0.16%	Distributing	N/A	
Class BH	0.60%	0.16%	Distributing	N/A	
Class BxH	0.60%	0.16%	Distributing	N/A	
Class DH	0.60%	0.16%	Accumulating	N/A	
Class EH	0.60%	0.16%	Distributing	N/A	
Class MH	1.30%	0.16%	Accumulating	N/A	
Class M2	2.50%	0.16%	Accumulating	N/A	
Class M2H	2.50%	0.16%	Accumulating	N/A	
Class M3	2.50%	0.16%	Distributing	N/A	
Class M3H	2.50%	0.16%	Distributing	N/A	
Privileged share clas	sses				
Class C	0.30%	0.16%	Distributing	N/A	
Class CH	0.30%	0.16%	Distributing	N/A	
Class Cx	0.30%	0.16%	Distributing	N/A	
Class CxH	0.30%	0.16%	Distributing	N/A	
Class F	0.30%	0.16%	Accumulating	N/A	
Class FH	0.30%	0.16%	Accumulating	N/A	
Class G	0.30%	0.16%	Distributing	N/A	
Class GH	0.30%	0.16%	Distributing	N/A	
Class S	0.35%	0.16%	Accumulating	N/A	
Class SH	0.35%	0.16%	Accumulating	N/A	
Institutional share cl	lasses		.,,		
Class IH	0.30%	0.12%	Accumulating	N/A	
Class IB	0.30%	0.12%	Distributing	N/A	
Class IBx	0.30%	0.12%	Distributing	N/A	
Class IBH	0.30%	0.12%	Distributing	N/A	
Class IBxH	0.30%	0.12%	Distributing	N/A	
Class IE	0.30%	0.12%	Distributing	N/A	
Class IEH	0.30%	0.12%	Distributing	N/A	
Class ZH	0.00%	0.00%	Accumulating	N/A	
Class ZB	0.00%	0.00%	Distributing	N/A	
Class ZBH	0.00%	0.00%	Distributing	N/A	

See Section 3.1 for a more detailed description of all Fees and Expenses.

January 2023 324 / 1075

f) Robeco Global Credits - Short Maturity

Investment policy

Objective

The Sub-fund aims to provide long term capital growth while at the same time promoting certain ESG (i.e. Environmental, Social and corporate Governance) characteristics and integrating sustainability risks in the investment process.

Strategy

The Sub-fund invests at least two-thirds of its total assets in non-government bonds (which may include contingent convertible bonds (also "CoCo" bonds)) and similar non-government fixed income securities and asset backed securities from all around the world. The Sub-fund invest mainly in bonds with a short maturity.

The Sub-fund promotes environmental and/or social characteristics within the meaning of Article 8 of the Regulation (EU) 2019/2088 of 27 November 2019 on sustainability-related disclosures in the financial sector. The Sub-fund strives for economic results, while at the same time taking into account environmental, social and governance characteristics which are further explained in Appendix VIII.

The Sub-fund is actively managed. The majority of bonds selected will be components of the Benchmark, but bonds outside the Benchmark may be selected too. The Sub-fund can deviate substantially from the weightings of the Benchmark. The Sub-fund aims to outperform the Benchmark over the long run, whilst still controlling relative risk through the applications of limits (on currencies) to the extent of deviation from the Benchmark. This will consequently limit the deviation of the performance relative to the Benchmark.

The Benchmark is a broad market weighted index that is not consistent with the environmental, social and governance characteristics promoted by the Sub-fund.

Financial instruments and Investment Restrictions The Sub-fund will invest in financial derivative instruments for hedging and optimal portfolio management purposes but also to actively take positions in the global bond, money market, interest rates and currency markets.

The Sub-fund may also invest in money market instruments, bank deposits (other than deposits at sight) and other eligible liquid assets for treasury purposes and in case of unfavourable market conditions.

The Sub-fund may hold up to 20% of its net assets in ancillary liquid assets (bank deposits at sight, such as cash held in current accounts). Under exceptionally unfavourable market conditions and if justified in the interest of the Shareholders, the Sub-fund may temporarily exceed the aforementioned limit for investment in ancillary liquid assets and other liquid instruments.

The Sub-fund may invest up to 10% of its net assets in onshore debt securities issued within the PRC through Bond Connect.

In case the Sub-fund uses derivatives for other purposes than duration and/or currency adjustments and/or inflation adjustments, the underlying of such investments shall comply with the investment policy.

The buying or selling of exchange traded and over-the-counter derivatives are permitted, including but not limited to interest rate futures, bond futures, swap note futures), options, swaps (including but not limited to interest rate swaps, credit default swaps ("CDS"), index swaps, CDS basket swaps and cross currency swaps) and currency forwards.

The Sub-fund may not invest more than:

- 20% of its total assets in asset backed securities;
- 10% of its total assets in equities or other participation rights (these holdings may only result from corporate actions and/or debt restructuring and not from direct investments by the Sub-fund) or in other UCIs and/or UCITS that may be managed by an Affiliated Entity;
- 25% of its total assets in convertible bonds (including up to 20% of its total assets in contingent convertible bonds (also "CoCo" bonds); and
- one third of its total assets in money market instruments.

The Sub-fund will not invest directly in:

- equities (with the exception of equities which are received as a result of a corporate action and/or debt restructuring), or
- swaptions.

January 2023 325 / 1075

Currency

The Sub-fund aims to align the currency exposure of the Sub-fund with the Benchmark including through the use of derivatives.

Profile of the typical Investor

The Sub-fund is suitable for Investors who seek ESG considerations to be integrated as binding element in the investment process, while still seeking optimum returns. It is also suitable for informed and/or experienced Investors wishing to attain defined investment objectives. The Sub-fund does not provide a capital guarantee. The Investor must be able to accept volatility. This Sub-fund is suitable for Investors who can afford to set aside the capital for at least 4-5 years. It can accommodate the investment objective of capital growth, income and/or portfolio diversification.

Please note that such information is provided for reference only and Investors should consider their own circumstances, including without limitation, their own risk tolerance level, financial circumstance, investment objective etc., before making any investment decisions. If in doubt, Investors should seek professional advice.

Risk profile of the Sub-fund

The investments in bonds and debt instruments may involve risks (for example linked to the default of the issuers, downgrading, exchange rates, interest rates, liquidity and inflation). The Sub-fund's investments are subject to market fluctuations. No assurance can, therefore, be given that the Sub-fund's investment objective will be achieved. It cannot be guaranteed either that the value of a Share in the Sub-fund will not fall below its value at the time of acquisition.

The sustainability risk profile can be split into different sustainability risk sources and expressed using five categories, ranging from (1) very low risk till (5) very high risk. The risk classification relates to both the probability and potential negative impact of sustainability risk on the portfolio return. The classification relates to the portfolio only: there is no comparison to any benchmark.

Robeco distinguishes between sustainability risk of companies and governments. For companies, there is a total risk classification, a classification of environmental risks, a classification of social risks, and a classification of governance risk. The classifications are based on a variety of Environmental, Social, and Governance (ESG) issues provided by a third party that is specialized in the assessment of sustainability risks. The classification provides an indication of the probability and potential impact of an ESG event in the period of one year.

Company Risk	Very Low	Low	Medium	High	Very High
Sustainability Risk (Overall)			X		
Environmental Risk	Χ				
Social Risk			Χ		
Governance Risk			Χ		

Robeco makes use of a climate risk metric provided by a third party specialized in climate risk. Based on a 1.5-degrees decarbonization pathway, the potential impact of climate transition risk is estimated. This is a reflection of the potential decarbonization costs for the next 80 years, of which the heavy point is estimated to be approximately in 15 years. This impact on return is compared to the market risk profile of the fund and turned into risk classification.

Company Risk	Very Low	Low	Medium	High	Very High
Climate Transition Risk			Χ		

Climate change leads to extreme weather events that may have a negative economic impact on investments. Based on a climate risk model provided by a third party specialized in climate risk, the physical risks that the portfolio is most vulnerable to are assessed. This Sub-fund's primary physical risks are (1) Coastal Flooding, (2) Extreme Heat, and (3) Tropical Cyclone.

January 2023 326 / 1075

Climate risk models are complex and surrounded by a high degree of uncertainty as result of assumptions and availability of data. As result, a change in the methodology may lead to a change in the risk classification. The climate risk model assesses the potential costs for decarbonizing for companies. Active policies and ambitions of companies are not taken into account contrary to the 'ESG' scores that focus on policies and ambitions.

Risk considerations for the Subfund Investors should note that, in addition to the above mentioned risks, the investment strategy and risks inherent to the Sub-fund are not typically encountered in traditional fixed income long only funds. The Sub-fund may use derivatives as part of its investment strategy and such investments are inherently volatile and the Sub-fund could potentially be exposed to additional risks and costs should the market move against it. The Sub-fund may also use derivatives to take short synthetic positions in some investments. Should the value of such investment increase, it will have a negative effect on the Sub-fund's value. In extreme market conditions, the Sub-fund may be faced with the theoretically unlimited losses. Such extreme market conditions could mean that Investors could, in certain circumstances, face minimal or no returns, or may even suffer a loss on such investments.

The Sub-fund may invest in mainland China in the CIBM through Bond Connect. Please refer to Section 4 — Risk Considerations for more information of the risks regarding the CIBM and Bond Connect.

The investment risk will be measured using quantitative techniques. The investment risk of using derivatives is also incorporated in these quantitative techniques. For more information regarding e.g. the exposure calculation method, the maximum leverage or the expected levels of leverage as a result of the use of derivatives as well as a brief explanation as to the basis for such calculation, please consult APPENDIX III — RISK MANAGEMENT PROCESS.

Base currency

EUR

Type of Currency Hedged Share Classes (H) Benchmark Hedge

Issue date

28 September 2017

Share Class	Management fee	Service fee	Туре	Performance Fee	
Regular share cla	sses			ροιτίοιι	
Class A	1.30%	0.16%	Accumulating	N/A	
Class AH	1.30%	0.16%	Accumulating	N/A	
Class A1	1.30%	0.16%	Distributing	N/A	
Class A1H	1.30%	0.16%	Distributing	N/A	
Class B	0.60%	0.16%	Distributing	N/A	
Class BH	0.60%	0.16%	Distributing	N/A	
Class Bx	0.60%	0.16%	Distributing	N/A	
Class BxH	0.60%	0.16%	Distributing	N/A	
Class D	0.60%	0.16%	Accumulating	N/A	
Class DH	0.60%	0.16%	Accumulating	N/A	
Class D2H	0.80%	0.16%	Accumulating	N/A	
Class D3H	0.80%	0.16%	Distributing	N/A	
Class EH	0.60%	0.16%	Distributing	N/A	
Class M	1.75%	0.16%	Accumulating	N/A	
Class MH	1.75%	0.16%	Accumulating	N/A	
Class M2	1.00%	0.16%	Accumulating	N/A	
Class M2H	1.00%	0.16%	Accumulating	N/A	
Class M3	1.00%	0.16%	Distributing	N/A	
Class M3H	1.00%	0.16%	Distributing	N/A	
Privileged share of	classes				
Class C	0.30%	0.16%	Distributing	N/A	
Class CH	0.30%	0.16%	Distributing	N/A	
Class Cx	0.30%	0.16%	Distributing	N/A	
Class CxH	0.30%	0.16%	Distributing	N/A	
Class F	0.30%	0.16%	Accumulating	N/A	

January 2023 327 / 1075

Class FH	0.30%	0.16%	Accumulating	N/A	
Class G	0.30%	0.16%	Distributing	N/A	
Class GH	0.30%	0.16%	Distributing	N/A	
Institutional share	classes				
Class I	0.35%	0.12%	Accumulating	N/A	
Class IH	0.35%	0.12%	Accumulating	N/A	
Class IB	0.35%	0.12%	Distributing	N/A	
Class IBx	0.35%	0.12%	Distributing	N/A	
Class IBH	0.35%	0.12%	Distributing	N/A	
Class IBxH	0.35%	0.12%	Distributing	N/A	
Class IE	0.35%	0.12%	Distributing	N/A	
Class IEH	0.35%	0.12%	Distributing	N/A	_
Class Z	0.00%	0.00%	Accumulating	N/A	
Class ZH	0.00%	0.00%	Accumulating	N/A	
Class ZB	0.00%	0.00%	Distributing	N/A	
Class ZBH	0.00%	0.00%	Distributing	N/A	

January 2023 328 / 1075

g) Robeco Corporate Hybrid Bonds

Investment policy

Objective

The Sub-fund aims to provide long term capital growth while at the same time promoting certain ESG (i.e. Environmental, Social and corporate Governance) characteristics and integrating sustainability risks in the investment process.

Strategy

The Sub-fund invests at least two-thirds of its total assets in non-government bonds (which may include subordinated bonds) and similar non-government fixed income securities and asset backed securities. At least 50% of the Sub-fund's assets shall be invested in corporate hybrid bonds. Corporate hybrids are bonds, which due to their structure have both debt- and equity capital characteristics. Corporate hybrids are subordinated bonds, which rank between debt and equity in a company's capital structure. They are mainly issued by investment grade issuers to support their credit ratings, as rating agencies partially treat hybrids as equity capital.

The Sub-fund promotes environmental and/or social characteristics within the meaning of Article 8 of the Regulation (EU) 2019/2088 of 27 November 2019 on sustainability-related disclosures in the financial sector. The Sub-fund strives for economic results, while at the same time taking into account environmental, social and governance characteristics which are further explained in Appendix VIII.

The Sub-fund is actively managed. The majority of bonds selected will be components of the Benchmark, but bonds outside the Benchmark may be selected too. The Sub-fund can deviate substantially from the weightings of the Benchmark. The Sub-fund aims to outperform the Benchmark over the long run, whilst still controlling relative risk through the applications of limits (on currencies and issuers) to the extent of deviation from the Benchmark. This will consequently limit the deviation of the performance relative to the Benchmark.

The Benchmark is a broad market weighted index that is not consistent with the environmental, social and governance characteristics promoted by the Sub-fund.

Financial instruments and Investment Restrictions

The Sub-fund will invest in financial derivative instruments for hedging and optimal portfolio management purposes but also to actively take positions in the global bond, money market, interest rates and currency markets.

The Sub-fund may also invest in money market instruments, bank deposits (other than deposits at sight) and other eligible liquid assets for treasury purposes and in case of unfavourable market conditions.

The Sub-fund may hold up to 20% of its net assets in ancillary liquid assets (bank deposits at sight, such as cash held in current accounts). Under exceptionally unfavourable market conditions and if justified in the interest of the Shareholders, the Sub-fund may temporarily exceed the aforementioned limit for investment in ancillary liquid assets and other liquid instruments.

In case the Sub-fund uses derivatives for other purposes than duration and/or currency adjustments and/or inflation adjustments, the underlying of such investments shall comply with the investment policy.

The buying or selling of exchange traded and over-the-counter derivatives are permitted, including but not limited to futures (including but not limited to interest rate futures, bond futures, swap note futures), options, swaps (including but not limited to interest rate swaps, credit default swaps ("CDS"), index swaps, CDS basket swaps and cross currency swaps) and currency forwards.

The Sub-fund may not invest more than:

- 20% of its total assets in asset backed securities;
- 10% of its total assets in high yield bonds;
- 10% of its total assets in equities or other participation rights (these holdings may only result from corporate actions and/or debt restructuring and not from direct investments by the Sub-fund) or in other UCIs and/or UCITS that may be managed by an Affiliated Entity;
- 25% of its total assets in convertible bonds (including up to 20% of its total assets in contingent convertible bonds (also "CoCo" bonds); and
- one third of its total assets in money market instruments.

The Sub-fund will not invest directly in:

- equities (with the exception of equities which are received as a result of a corporate action and/or

January 2023 329 / 1075

debt restructuring), or swaptions.

Currency

The Sub-fund aims to align the currency exposure of the Sub-fund with the Benchmark including through the use of derivatives.

Profile of the typical Investor

The Sub-fund is suitable for Investors who seek ESG considerations to be integrated as binding element in the investment process, while still seeking optimum returns. It is also suitable for informed and/or experienced Investors wishing to attain defined investment objectives. The Sub-fund does not provide a capital guarantee. The Investor must be able to accept volatility. This Sub-fund is suitable for Investors who can afford to set aside the capital for at least 4-5 years. It can accommodate the investment objective of capital growth, income and/or portfolio diversification.

Please note that such information is provided for reference only and Investors should consider their own circumstances, including without limitation, their own risk tolerance level, financial circumstance, investment objective etc., before making any investment decisions. If in doubt, Investors should seek professional advice.

Risk profile of the Sub-fund

The investments in bonds and debt instruments may involve risks (for example linked to the default of the issuers, downgrading, exchange rates, interest rates, liquidity and inflation). The Sub-fund's investments are subject to market fluctuations. No assurance can, therefore, be given that the Sub-fund's investment objective will be achieved. It cannot be guaranteed either that the value of a Share in the Sub-fund will not fall below its value at the time of acquisition.

The sustainability risk profile can be split into different sustainability risk sources and expressed using five categories, ranging from (1) very low risk till (5) very high risk. The risk classification relates to both the probability and potential negative impact of sustainability risk on the portfolio return. The classification relates to the portfolio only: there is no comparison to any benchmark.

Robeco distinguishes between sustainability risk of companies and governments. For companies, there is a total risk classification, a classification of environmental risks, a classification of social risks, and a classification of governance risk. The classifications are based on a variety of Environmental, Social, and Governance (ESG) issues provided by a third party that is specialized in the assessment of sustainability risks. The classification provides an indication of the probability and potential impact of an ESG event in the period of one year.

Company Risk	Very Low	Low	Medium	High	Very High
Sustainability Risk (Overall)			Χ		
Environmental Risk			Χ		
Social Risk		Χ			
Governance Risk		Χ			

Robeco makes use of a climate risk metric provided by a third party specialized in climate risk. Based on a 1.5-degrees decarbonization pathway, the potential impact of climate transition risk is estimated. This is a reflection of the potential decarbonization costs for the next 80 years, of which the heavy point is estimated to be approximately in 15 years. This impact on return is compared to the market risk profile of the fund and turned into risk classification.

Company Risk	Very Low	Low	Medium	High	Very High
Climate Transition Risk					Χ

Climate change leads to extreme weather events that may have a negative economic impact on investments. Based on a climate risk model provided by a third party specialized in climate risk, the physical

January 2023 330 / 1075

risks that the portfolio is most vulnerable to are assessed. This Sub-fund's primary physical risks are (1) Extreme Heat, (2) Tropical Cyclone, and (3) Coastal Flooding.

Climate risk models are complex and surrounded by a high degree of uncertainty as result of assumptions and availability of data. As result, a change in the methodology may lead to a change in the risk classification. The climate risk model assesses the potential costs for decarbonizing for companies. Active policies and ambitions of companies are not taken into account contrary to the 'ESG' scores that focus on policies and ambitions.

Risk considerations for the Subfund Investors should note that, in addition to the above mentioned risks, the investment strategy and risks inherent to the Sub-fund are not typically encountered in traditional fixed income long only funds. The Sub-fund may use derivatives as part of its investment strategy and such investments are inherently volatile and the Sub-fund could potentially be exposed to additional risks and costs should the market move against it. The Sub-fund may also use derivatives to take short synthetic positions in some investments. Should the value of such investment increase, it will have a negative effect on the Sub-fund's value. In extreme market conditions, the Sub-fund may be faced with the theoretically unlimited losses. Such extreme market conditions could mean that Investors could, in certain circumstances, face minimal or no returns, or may even suffer a loss on such investments.

The investment risk will be measured using quantitative techniques. The investment risk of using derivatives is also incorporated in these quantitative techniques. For more information regarding e.g. the exposure calculation method, the maximum leverage or the expected levels of leverage as a result of the use of derivatives as well as a brief explanation as to the basis for such calculation, please consult APPENDIX III — RISK MANAGEMENT PROCESS.

Base currency

EUR

Type of Currency Hedged Share Classes (H)

Benchmark Hedge

Issue date

15 September 2017

Share Classes	Management fee	Service fee	Туре	Performance Fee portion	
Regular share classes					
Class AH	1.30%	0.16%	Accumulating	N/A	
Class A1H	1.30%	0.16%	Distributing	N/A	
Class BH	0.90%	0.16%	Distributing	N/A	
Class BxH	0.90%	0.16%	Distributing	N/A	
Class DH	0.90%	0.16%	Accumulating	N/A	
Class D2H	1.50%	0.16%	Accumulating	N/A	
Class D3H	1.50%	0.16%	Distributing	N/A	
Class EH	0.90%	0.16%	Distributing	N/A	
Class MH	1.75%	0.16%	Accumulating	N/A	
Class M2	1.75%	0.16%	Accumulating	N/A	
Class M2H	1.75%	0.16%	Accumulating	N/A	
Class M3	1.75%	0.16%	Distributing	N/A	
Class M3H	1.75%	0.16%	Distributing	N/A	
Privileged share class	es				
Class C	0.40%	0.16%	Distributing	N/A	
Class CH	0.40%	0.16%	Distributing	N/A	
Class Cx	0.40%	0.16%	Distributing	N/A	
Class CxH	0.40%	0.16%	Distributing	N/A	
Class F	0.40%	0.16%	Accumulating	N/A	
Class FH	0.40%	0.16%	Accumulating	N/A	
Class G	0.40%	0.16%	Distributing	N/A	
Class GH	0.40%	0.16%	Distributing	N/A	
Institutional share cla	isses				
Class IH	0.40%	0.12%	Accumulating	N/A	
Class IB	0.40%	0.12%	Distributing	N/A	

January 2023 331 / 1075

Class IBx	0.40%	0.12%	Distributing	N/A	
Class IBH	0.40%	0.12%	Distributing	N/A	
Class IBxH	0.40%	0.12%	Distributing	N/A	
Class IE	0.40%	0.12%	Distributing	N/A	
Class IEH	0.40%	0.12%	Distributing	N/A	
Class IExH	0.40%	0.12%	Distributing	N/A	
Class ZH	0.00%	0.00%	Accumulating	N/A	
Class ZB	0.00%	0.00%	Distributing	N/A	
Class ZBH	0.00%	0.00%	Distributing	N/A	
Class ZEH	0.00%	0.00%	Distributing	N/A	

January 2023 332 / 1075

h) Robeco QI Global Multi-Factor High Yield

Investment policy

Objective

The Sub-fund aims to provide long term capital growth while at the same time promoting certain ESG (i.e. Environmental, Social and corporate Governance) characteristics and integrating sustainability risks in the investment process.

Strategy

The Sub-fund invests systematically at least two-thirds of its total assets in high yield credits (fixed income securities with a rating of "BB+" or equivalent or lower by at least one of the recognized rating agencies, or with no rating).

The Sub-fund offers balanced exposure to a number of quantitative factors by focusing on bonds with a low level of expected risk (Low Risk and Quality factors), an attractive valuation (Value), a strong performance trend (Momentum) and a small market value of debt (Size). ESG analysis and liquidity management are systematically incorporated in the investment process.

The Sub-fund promotes environmental and/or social characteristics within the meaning of Article 8 of the Regulation (EU) 2019/2088 of 27 November 2019 on sustainability-related disclosures in the financial sector. The Sub-fund strives for economic results, while at the same time taking into account environmental, social and governance characteristics which are further explained in Appendix VIII.

The Sub-fund is actively managed. The majority of bonds selected will be components of the Benchmark, but bonds outside the Benchmark may be selected too. The Sub-fund can deviate from the weightings of the Benchmark. The Sub-fund aims to outperform the Benchmark over the long run, whilst still controlling relative risk through the applications of limits (on currencies) to the extent of deviation from the Benchmark. This will consequently limit the deviation of the performance relative to the Benchmark.

The Benchmark is a broad market weighted index that is not consistent with the environmental, social and governance characteristics promoted by the Sub-fund.

Financial instruments and Investment Restrictions The Sub-fund may also invest in money market instruments, bank deposits (other than deposits at sight) and other eligible liquid assets for treasury purposes and in case of unfavourable market conditions.

The Sub-fund may hold up to 20% of its net assets in ancillary liquid assets (bank deposits at sight, such as cash held in current accounts). Under exceptionally unfavourable market conditions and if justified in the interest of the Shareholders, the Sub-fund may temporarily exceed the aforementioned limit for investment in ancillary liquid assets and other liquid instruments.

Whilst the Sub-fund may use derivatives extensively for investment purposes as well as for hedging and efficient portfolio management, it does not intend to utilize derivatives extensively for such purposes. The Sub-fund does not however use a specific derivatives strategy but will use derivatives non extensively for investment purposes in accordance with its investment policies and for efficiently managing the investments of the Sub-fund.

The buying or selling of exchange traded and over-the-counter derivatives are permitted, including but not limited to futures (including but not limited to interest rate futures, bond futures), swaps (including but not limited to interest rate swaps, credit default swaps ("CDS"), index swaps, CDS basket swaps and cross currency swaps) and currency forwards.

The Sub-fund may not invest more than:

- 20% of its total assets in asset backed securities;
- 10% of its total assets in equities or other participation rights (these holdings may only result from corporate actions and/or debt restructuring and not from direct investments by the Subfund) or in other UCIs and/or UCITS that may be managed by an Affiliated Entity;
- 25% of its total assets in convertible bonds (including up to 20% of its total assets in contingent convertible bonds (also "CoCo" bonds);
- 10% of its total assets in bonds that have no rating by at least one of the recognized rating agencies; and
- one third of its total assets in money market instruments.

The Sub-fund will not invest directly in:

 equities (with the exception of equities which are received as a result of a corporate action and/or debt restructuring),

January 2023 333 / 1075

- options, or
- swaptions.

Currency

The Sub-fund aims to align the currency exposure of the Sub-fund with the Benchmark including through the use of derivatives.

Profile of the typical Investor

The Sub-fund is suitable for Investors who seek ESG considerations to be integrated as binding element in the investment process, while still seeking optimum returns. It is also suitable for informed and/or experienced Investors wishing to attain defined investment objectives. The Sub-fund does not provide a capital guarantee. The Investor must be able to accept volatility. This Sub-fund is suitable for Investors who can afford to set aside the capital for at least 5-7 years. It can accommodate the investment objective of capital growth, income and/or portfolio diversification.

Please note that such information is provided for reference only and Investors should consider their own circumstances, including without limitation, their own risk tolerance level, financial circumstance, investment objective etc., before making any investment decisions. If in doubt, Investors should seek professional advice.

Risk profile of the Sub-fund

The investments in bonds and debt instruments may involve risks (for example linked to the default of the issuers, downgrading, exchange rates, interest rates, liquidity and inflation). The Sub-fund's investments are subject to market fluctuations. No assurance can, therefore, be given that the Sub-fund's investment objective will be achieved. It cannot be guaranteed either that the value of a Share in the Sub-fund will not fall below its value at the time of acquisition.

The sustainability risk profile can be split into different sustainability risk sources and expressed using five categories, ranging from (1) very low risk till (5) very high risk. The risk classification relates to both the probability and potential negative impact of sustainability risk on the portfolio return. The classification relates to the portfolio only: there is no comparison to any benchmark.

Robeco distinguishes between sustainability risk of companies and governments. For companies, there is a total risk classification, a classification of environmental risks, a classification of social risks, and a classification of governance risk. The classifications are based on a variety of Environmental, Social, and Governance (ESG) issues provided by a third party that is specialized in the assessment of sustainability risks. The classification provides an indication of the probability and potential impact of an ESG event in the period of one year.

Company Risk	Very Low	Low	Medium	High	Very High
Sustainability Risk (Overall)			X		
Environmental Risk			Χ		
Social Risk			X		
Governance Risk		Χ			

Climate change leads to extreme weather events that may have a negative economic impact on investments. Based on a climate risk model provided by a third party specialized in climate risk, the physical risks that the portfolio is most vulnerable to are assessed. This Sub-fund's primary physical risks are (1) Extreme Heat, (2) Coastal Flooding, and (3) Tropical Cyclone.

Climate risk models are complex and surrounded by a high degree of uncertainty as result of assumptions and availability of data. As result, a change in the methodology may lead to a change in the risk classification. The climate risk model assesses the potential costs for decarbonizing for companies. Active policies and ambitions of companies are not taken into account contrary to the 'ESG' scores that focus on policies and ambitions.

Risk considerations for the Subfund Investors should note that, in addition to the above mentioned risks, the investment strategy and risks inherent to the Sub-fund are not typically encountered in traditional fixed income long only funds. The Sub-fund may use derivatives as part of its investment strategy and such investments are inherently volatile and the Sub-fund could potentially be exposed to additional risks and costs should the market move against it. The Sub-fund may also use derivatives to take short synthetic positions

January 2023 334 / 1075

in some investments. Should the value of such investment increase, it will have a negative effect on the Sub-fund's value. In extreme market conditions, the Sub-fund may be faced with the theoretically unlimited losses. Such extreme market conditions could mean that Investors could, in certain circumstances, face minimal or no returns, or may even suffer a loss on such investments.

The investment risk will be measured using quantitative techniques. The investment risk of using derivatives is also incorporated in these quantitative techniques. For more information regarding e.g. the exposure calculation method, the maximum leverage or the expected levels of leverage as a result of the use of derivatives as well as a brief explanation as to the basis for such calculation, please consult APPENDIX III — RISK MANAGEMENT PROCESS.

Base currency E

EUR

Type of Currency Hedged Share Classes (H) Benchmark Hedge

Issue date 5 June 2018

Share Class	Management fee	Service fee	Туре	Performance Fee
				portion
Regular share cla				
Class A	1.30%	0.16%	Accumulating	N/A
Class AH	1.30%	0.16%	Accumulating	N/A
Class A1	1.30%	0.16%	Distributing	N/A
Class A1H	1.30%	0.16%	Distributing	N/A
Class B	0.80%	0.16%	Distributing	N/A
Class BH	0.80%	0.16%	Distributing	N/A
Class Bx	0.80%	0.16%	Distributing	N/A
Class BxH	0.80%	0.16%	Distributing	N/A
Class D	0.80%	0.16%	Accumulating	N/A
Class DH	0.80%	0.16%	Accumulating	N/A
Class D2H	1.50%	0.16%	Accumulating	N/A
Class D3H	1.50%	0.16%	Distributing	N/A
Class EH	0.80%	0.16%	Distributing	N/A
Class M	1.75%	0.16%	Accumulating	N/A
Class MH	1.75%	0.16%	Accumulating	N/A
Class M2	2.50%	0.16%	Accumulating	N/A
Class M2H	2.50%	0.16%	Accumulating	N/A
Class M3	2.50%	0.16%	Distributing	N/A
Class M3H	2.50%	0.16%	Distributing	N/A
Privileged share of				
Class C	0.40%	0.16%	Distributing	N/A
Class CH	0.40%	0.16%	Distributing	N/A
Class Cx	0.40%	0.16%	Distributing	N/A
Class CxH	0.40%	0.16%	Distributing	N/A
Class F	0.40%	0.16%	Accumulating	N/A
Class FH	0.40%	0.16%	Accumulating	N/A
Class G	0.40%	0.16%	Distributing	N/A
Class GH	0.40%	0.16%	Distributing	N/A
Institutional shar		0.1070	Distributing	1777
Class I	0.40%	0.12%	Accumulating	N/A
Class IH	0.40%	0.12%	Accumulating	N/A
Class IB	0.40%	0.12%	Distributing	N/A
Class IBH	0.40%	0.12%	Distributing	N/A
Class IBx	0.40%	0.12%	Distributing	N/A
Class IBxH	0.40%	0.12%	Distributing	N/A
Class IE	0.40%	0.12%	Distributing	N/A
Class IEH	0.40%	0.12%	Distributing	N/A
Class IExH	0.40%	0.12%	Distributing	N/A N/A
Class Z	0.40%	0.12%	Accumulating	N/A N/A
Class ZH	0.00%	0.00%		N/A N/A
uass LH	0.00%	0.00%	Accumulating	IV/ A

January 2023 335 / 1075



Class ZB	0.00%	0.00%	Distributing	N/A	
Class ZBH	0.00%	0.00%	Distributing	N/A	

January 2023 336 / 1075

i) RobecoSAM SDG Credit Income

Investment policy

Objective

The Sub-fund aims to provide long term capital growth while at the same time promoting certain ESG (i.e. Environmental, Social and corporate Governance) characteristics and integrating sustainability risks in the investment process.

Strategy

The Sub-fund will seek to maintain a high and consistent level of income by investing in a broad array of fixed income sectors and utilizing income efficient implementation strategies. The capital appreciation sought by the Sub-fund generally arises from decreases in interest rates or improving credit fundamentals for a particular sector or security.

The Sub-fund invests at least two-thirds of its total assets in a multi-sector portfolio of Fixed Income Instruments of varying maturities, which may be represented by forwards or derivatives such as options, futures contracts or swap agreements. "Fixed Income Instruments" include bonds, debt securities and other similar instruments issued by various public- or private-sector entities.

The Sub-fund promotes environmental and/or social characteristics within the meaning of Article 8 of the Regulation (EU) 2019/2088 of 27 November 2019 on sustainability-related disclosures in the financial sector. The Sub-fund strives for economic results, while at the same time taking into account environmental, social and governance characteristics which are further explained in Appendix VIII.

The Sub-fund takes explicitly into account the contribution of a company to the United Nations Sustainable Development Goals (SDG). The portfolio is built on the basis of the eligible investment universe and an internally developed SDG framework for mapping and measuring SDG contributions, about which more information can be obtained via the website www.robeco.com/si. The Sub-fund also has the ability to have an active dialogue with the invested companies to motivate these companies to improve their contribution to the United Nations Sustainable Development Goals (SDG). It does however not intend to acquire a large percentage of outstanding shares with the purpose of enabling the Sub-fund to significantly influence the management of the invested companies. Next to advancing the SDGs the Sub-fund also takes into account environmental, social and governance characteristics which are further explained in Appendix VIII.

The Sub-fund is actively managed. The investment policy of the Sub-fund is not constrained by a benchmark.

Financial instruments and Investment restrictions

The Sub-fund will invest in financial derivative instruments for hedging and optimal portfolio management purposes but also to actively take positions in the global bond, money market, interest rates and currency markets.

The Sub-fund may also invest in money market instruments, bank deposits (other than deposits at sight) and other eliqible liquid assets for treasury purposes and in case of unfavourable market conditions.

The Sub-fund may hold up to 20% of its net assets in ancillary liquid assets (bank deposits at sight, such as cash held in current accounts). Under exceptionally unfavourable market conditions and if justified in the interest of the Shareholders, the Sub-fund may temporarily exceed the aforementioned limit for investment in ancillary liquid assets and other liquid instruments.

The Sub-fund may invest up to 10% of its net assets in onshore debt securities issued within the PRC through Bond Connect.

In case the Sub-fund uses derivatives for other purposes than duration and/or currency adjustments and/or inflation adjustments, the underlying of such investments shall comply with the investment policy.

The buying or selling of exchange traded and over-the-counter derivatives are permitted, including but not limited to interest rate futures, bond futures, swap note futures), options, swaps (including but not limited to interest rate swaps, credit default swaps ("CDS"), index swaps, CDS basket swaps and cross currency swaps) and currency forwards.

The Sub-fund may not invest more than:

- 20% of its total assets in asset backed securities;
- 10% of its total assets in equities or other participation rights (these holdings may only result from corporate actions and/or debt restructuring and not from direct investments by the Sub-fund) or in other UCIs and/or UCITS that may be managed by an Affiliated Entity;

January 2023 337 / 1075

- 25% of its total assets in convertible bonds (including up to 20% of its total assets in contingent convertible bonds (also "CoCo" bonds); and
- one third of its total assets in money market instruments.

The Sub-fund will not invest directly in:

- equities (with the exception of equities which are received as a result of a corporate action and/or debt restructuring), or
- swaptions.

Currency

Non-USD denominated assets will typically be hedged back into USD.

Profile of the typical Investor

The Sub-fund is suitable for Investors who seek ESG considerations to be integrated as binding element in the investment process, while still seeking optimum returns. It is also suitable for informed and/or experienced Investors wishing to attain defined investment objectives. The Sub-fund does not provide a capital guarantee. The Investor must be able to accept volatility. This Sub-fund is suitable for Investors who can afford to set aside the capital for at least 5-7 years. It can accommodate the investment objective of capital growth, income and/or portfolio diversification.

Please note that such information is provided for reference only and Investors should consider their own circumstances, including without limitation, their own risk tolerance level, financial circumstance, investment objective etc., before making any investment decisions. If in doubt, Investors should seek professional advice.

Risk profile of the Sub-fund

The investments in bonds and debt instruments may involve risks (for example linked to the default of the issuers, downgrading, exchange rates, interest rates, liquidity and inflation). The Sub-fund's investments are subject to market fluctuations. No assurance can, therefore, be given that the Sub-fund's investment objective will be achieved. It cannot be guaranteed either that the value of a Share in the Sub-fund will not fall below its value at the time of acquisition.

The sustainability risk profile can be split into different sustainability risk sources and expressed using five categories, ranging from (1) very low risk till (5) very high risk. The risk classification relates to both the probability and potential negative impact of sustainability risk on the portfolio return. The classification relates to the portfolio only: there is no comparison to any benchmark.

Robeco distinguishes between sustainability risk of companies and governments. For companies, there is a total risk classification, a classification of environmental risks, a classification of social risks, and a classification of governance risk. The classifications are based on a variety of Environmental, Social, and Governance (ESG) issues provided by a third party that is specialized in the assessment of sustainability risks. The classification provides an indication of the probability and potential impact of an ESG event in the period of one year.

Company Risk	Very Low	Low	Medium	High	Very High
Sustainability Risk (Overall)			Χ		
Environmental Risk	Χ				
Social Risk			X		
Governance Risk			Χ		

Robeco makes use of a climate risk metric provided by a third party specialized in climate risk. Based on a 1.5-degrees decarbonization pathway, the potential impact of climate transition risk is estimated. This is a reflection of the potential decarbonization costs for the next 80 years, of which the heavy point is estimated to be approximately in 15 years. This impact on return is compared to the market risk profile of the fund and turned into risk classification.

Company Risk	Very Low	Low	Medium	High	Very High
Climate Transition Risk				Χ	

January 2023 338 / 1075

Climate change leads to extreme weather events that may have a negative economic impact on investments. Based on a climate risk model provided by a third party specialized in climate risk, the physical risks that the portfolio is most vulnerable to are assessed. This Sub-fund's primary physical risks are (1) Coastal Flooding, (2) Extreme Heat, and (3) Fluvial Flooding.

Climate risk models are complex and surrounded by a high degree of uncertainty as result of assumptions and availability of data. As result, a change in the methodology may lead to a change in the risk classification. The climate risk model assesses the potential costs for decarbonizing for companies. Active policies and ambitions of companies are not taken into account contrary to the 'ESG' scores that focus on policies and ambitions.

Risk considerations for the Subfund Investors should note that, in addition to the above mentioned risks, the investment strategy and risks inherent to the Sub-fund are not typically encountered in traditional fixed income long only funds. The Sub-fund may use derivatives as part of its investment strategy and such investments are inherently volatile and the Sub-fund could potentially be exposed to additional risks and costs should the market move against it. The Sub-fund may also use derivatives to take short synthetic positions in some investments. Should the value of such investment increase, it will have a negative effect on the Sub-fund's value. In extreme market conditions, the Sub-fund may be faced with the theoretically unlimited losses. Such extreme market conditions could mean that Investors could, in certain circumstances, face minimal or no returns, or may even suffer a loss on such investments.

The Sub-fund may invest in mainland China in the CIBM through Bond Connect. Please refer to Section 4 - Risk Considerations for more information of the risks regarding the CIBM and Bond Connect.

The investment risk will be measured using quantitative techniques. The investment risk of using derivatives is also incorporated in these quantitative techniques. For more information regarding e.g. the exposure calculation method, the maximum leverage or the expected levels of leverage as a result of the use of derivatives as well as a brief explanation as to the basis for such calculation, please consult APPENDIX III — RISK MANAGEMENT PROCESS.

Base currency

USD

Type of Currency Hedged Share Classes (H) NAV Hedge

Issue date

20 April 2018

Share Class	Management fee	Service fee	Туре	Performance Fee portion
Regular share cla	isses			
Class A	1.30%	0.16%	Accumulating	N/A
Class AH	1.30%	0.16%	Accumulating	N/A
Class A1	1.30%	0.16%	Distributing	N/A
Class A1H	1.30%	0.16%	Distributing	N/A
Class B	1.00%	0.16%	Distributing	N/A
Class BH	1.00%	0.16%	Distributing	N/A
Class Bx	1.00%	0.16%	Distributing	N/A
Class BxH	1.00%	0.16%	Distributing	N/A
Class D	1.00%	0.16%	Accumulating	N/A
Class DH	1.00%	0.16%	Accumulating	N/A
Class D2	1.50%	0.16%	Accumulating	N/A
Class D2H	1.50%	0.16%	Accumulating	N/A
Class D3	1.50%	0.16%	Distributing	N/A
Class D3H	1.50%	0.16%	Distributing	N/A
Class E	1.00%	0.16%	Distributing	N/A
Class EH	1.00%	0.16%	Distributing	N/A
Class M	1.75%	0.16%	Accumulating	N/A
Class MH	1.75%	0.16%	Accumulating	N/A
Class M2	1.75%	0.16%	Accumulating	N/A

January 2023 339 / 1075

Class M2H	1.75%	0.16%	Accumulating	N/A	
Class M3	1.75%	0.16%	Distributing	N/A	
Class M3H	1.75%	0.16%	Distributing	N/A	
Privileged share cla	asses				
Class C	0.50%	0.16%	Distributing	N/A	
Class CH	0.50%	0.16%	Distributing	N/A	
Class Cx	0.50%	0.16%	Distributing	N/A	
Class CxH	0.50%	0.16%	Distributing	N/A	
Class F	0.50%	0.16%	Accumulating	N/A	
Class FH	0.50%	0.16%	Accumulating	N/A	
Class G	0.50%	0.16%	Distributing	N/A	
Class GH	0.50%	0.16%	Distributing	N/A	
Class S	0.50%	0.16%	Accumulating	N/A	
Class SH	0.50%	0.16%	Accumulating	N/A	
Institutional share	classes				
Class I	0.50%	0.12%	Accumulating	N/A	
Class IH	0.50%	0.12%	Accumulating	N/A	
Class IB	0.50%	0.12%	Distributing	N/A	
Class IBH	0.50%	0.12%	Distributing	N/A	
Class IBx	0.50%	0.12%	Distributing	N/A	
Class IBxH	0.50%	0.12%	Distributing	N/A	
Class IE	0.50%	0.12%	Distributing	N/A	
Class IEH	0.50%	0.12%	Distributing	N/A	
Class IEx	0.50%	0.12%	Distributing	N/A	
Class IExH	0.50%	0.12%	Distributing	N/A	
Class Z	0.00%	0.00%	Accumulating	N/A	
Class ZH	0.00%	0.00%	Accumulating	N/A	
Class ZB	0.00%	0.00%	Distributing	N/A	
Class ZBH	0.00%	0.00%	Distributing	N/A	

January 2023 340 / 1075

j) RobecoSAM Global SDG Credits

Investment policy

Objective

The Sub-fund aims to provide long term capital growth while at the same time promoting certain ESG (i.e. Environmental, Social and corporate Governance) characteristics and integrating sustainability risks in the investment process.

Strategy

The Sub-fund invests at least two-thirds of its total assets in non-government bonds (which may include contingent convertible bonds (also "CoCo" bonds)) and similar non-government fixed income securities and asset backed securities from all around the world.

The Sub-fund will not invest into assets with a rating lower than "B-" by at least one of the recognized rating agencies.

The Sub-fund promotes environmental and/or social characteristics within the meaning of Article 8 of the Regulation (EU) 2019/2088 of 27 November 2019 on sustainability-related disclosures in the financial sector. The Sub-fund strives for economic results, while at the same time taking into account environmental, social and governance characteristics which are further explained in Appendix VIII.

The Sub-fund takes explicitly into account the contribution of a company to the United Nations Sustainable Development Goals (SDG). The portfolio is built on the basis of the eligible investment universe and an internally developed SDG framework for mapping and measuring SDG contributions, about which more information can be obtained via the website www.robeco.com/si. The Sub-fund also has the ability to have an active dialogue with the invested companies to motivate these companies to improve their contribution to the United Nations Sustainable Development Goals (SDG). It does however not intend to acquire a large percentage of outstanding shares with the purpose of enabling the Sub-fund to significantly influence the management of the invested companies. Next to advancing the SDGs the Subfund also takes into account environmental, social and governance characteristics which are further explained in Appendix VIII.

The Sub-fund is actively managed. The majority of bonds selected will be components of the Benchmark, but bonds outside the Benchmark may be selected too. The Sub-fund can deviate substantially from the weightings of the Benchmark. The Sub-fund aims to outperform the Benchmark over the long run, whilst still controlling relative risk through the applications of limits (on currencies) to the extent of deviation from the Benchmark. This will consequently limit the deviation of the performance relative to the Benchmark.

The Benchmark is a broad market weighted index that is not consistent with the environmental, social and governance characteristics promoted by the Sub-fund.

Financial instruments and Investment restrictions

The Sub-fund will invest in financial derivative instruments for hedging and optimal portfolio management purposes but also to actively take positions in the global bond, money market, interest rates and currency markets.

The Sub-fund may also invest in money market instruments, bank deposits (other than deposits at sight) and other eligible liquid assets for treasury purposes and in case of unfavourable market conditions.

The Sub-fund may hold up to 20% of its net assets in ancillary liquid assets (bank deposits at sight, such as cash held in current accounts). Under exceptionally unfavourable market conditions and if justified in the interest of the Shareholders, the Sub-fund may temporarily exceed the aforementioned limit for investment in ancillary liquid assets and other liquid instruments.

The Sub-fund may invest up to 10% of its net assets in onshore debt securities issued within the PRC through Bond Connect.

In case the Sub-fund uses derivatives for other purposes than duration and/or currency adjustments and/or inflation adjustments, the underlying of such investments shall comply with the investment policy.

The buying or selling of exchange traded and over-the-counter derivatives are permitted, including but not limited to interest rate futures, bond futures, swap note futures), options, swaps (including but not limited to interest rate swaps, credit default swaps ("CDS"), index swaps, CDS basket swaps and cross currency swaps) and currency forwards.

January 2023 341 / 1075

The Sub-fund may not invest more than:

- 20% of its total assets in asset backed securities;
- 10% of its total assets in equities or other participation rights (these holdings may only result from corporate actions and/or debt restructuring and not from direct investments by the Sub-fund) or in other UCIs and/or UCITS that may be managed by an Affiliated Entity;
- 25% of its total assets in convertible bonds (including up to 20% of its total assets in contingent convertible bonds (also "CoCo" bonds); and
- one third of its total assets in money market instruments.

The Sub-fund will not invest directly in:

- equities (with the exception of equities which are received as a result of a corporate action and/or debt restructuring), or
- swaptions.

Currency

The Sub-fund aims to align the currency exposure of the Sub-fund with the Benchmark including through the use of derivatives.

Profile of the typical Investor

The Sub-fund is suitable for Investors who seek ESG considerations to be integrated as binding element in the investment process, while still seeking optimum returns. It is also suitable for informed and/or experienced Investors wishing to attain defined investment objectives. The Sub-fund does not provide a capital guarantee. The Investor must be able to accept volatility. This Sub-fund is suitable for Investors who can afford to set aside the capital for at least 4-5 years. It can accommodate the investment objective of capital growth, income and/or portfolio diversification.

Please note that such information is provided for reference only and Investors should consider their own circumstances, including without limitation, their own risk tolerance level, financial circumstance, investment objective etc., before making any investment decisions. If in doubt, Investors should seek professional advice.

Risk profile of the Sub-fund

The investments in bonds and debt instruments may involve risks (for example linked to the default of the issuers, downgrading, exchange rates, interest rates, liquidity and inflation). The Sub-fund's investments are subject to market fluctuations. No assurance can, therefore, be given that the Sub-fund's investment objective will be achieved. It cannot be guaranteed either that the value of a Share in the Sub-fund will not fall below its value at the time of acquisition.

The sustainability risk profile can be split into different sustainability risk sources and expressed using five categories, ranging from (1) very low risk till (5) very high risk. The risk classification relates to both the probability and potential negative impact of sustainability risk on the portfolio return. The classification relates to the portfolio only: there is no comparison to any benchmark.

Robeco distinguishes between sustainability risk of companies and governments. For companies, there is a total risk classification, a classification of environmental risks, a classification of social risks, and a classification of governance risk. The classifications are based on a variety of Environmental, Social, and Governance (ESG) issues provided by a third party that is specialized in the assessment of sustainability risks. The classification provides an indication of the probability and potential impact of an ESG event in the period of one year.

Company Risk	Very Low	Low	Medium	High	Very High
Sustainability Risk (Overall)			X		
Environmental Risk	Χ				
Social Risk			Χ		
Governance Risk			Χ		

Robeco makes use of a climate risk metric provided by a third party specialized in climate risk. Based on a 1.5-degrees decarbonization pathway, the potential impact of climate transition risk is estimated. This is a reflection of the potential decarbonization costs for the next 80 years, of which the heavy point is

January 2023 342 / 1075

estimated to be approximately in 15 years. This impact on return is compared to the market risk profile of the fund and turned into risk classification.

Company Risk	Very Low	Low	Medium	High	Very High
Climate Transition Risk		Χ			

Climate change leads to extreme weather events that may have a negative economic impact on investments. Based on a climate risk model provided by a third party specialized in climate risk, the physical risks that the portfolio is most vulnerable to are assessed. This Sub-fund's primary physical risks are (1) Extreme Heat, (2) Coastal Flooding, and (3) Extreme Precipitation.

Climate risk models are complex and surrounded by a high degree of uncertainty as result of assumptions and availability of data. As result, a change in the methodology may lead to a change in the risk classification. The climate risk model assesses the potential costs for decarbonizing for companies. Active policies and ambitions of companies are not taken into account contrary to the 'ESG' scores that focus on policies and ambitions.

Risk considerations for the Subfund Investors should note that, in addition to the above mentioned risks, the investment strategy and risks inherent to the Sub-fund are not typically encountered in traditional fixed income long only funds. The Sub-fund may use derivatives as part of its investment strategy and such investments are inherently volatile and the Sub-fund could potentially be exposed to additional risks and costs should the market move against it. The Sub-fund may also use derivatives to take short synthetic positions in some investments. Should the value of such investment increase, it will have a negative effect on the Sub-fund's value. In extreme market conditions, the Sub-fund may be faced with the theoretically unlimited losses. Such extreme market conditions could mean that Investors could, in certain circumstances, face minimal or no returns, or may even suffer a loss on such investments.

The Sub-fund may invest in mainland China in the CIBM through Bond Connect. Please refer to Section 4 — Risk Considerations for more information of the risks regarding the CIBM and Bond Connect.

The investment risk will be measured using quantitative techniques. The investment risk of using derivatives is also incorporated in these quantitative techniques. For more information regarding e.g. the exposure calculation method, the maximum leverage or the expected levels of leverage as a result of the use of derivatives as well as a brief explanation as to the basis for such calculation, please consult APPENDIX III — RISK MANAGEMENT PROCESS.

Base currency

EUR

Type of Currency Hedged Share Classes (H) Benchmark Hedge

Issue date

16 May 2018

Share Class	Management fee	Service fee	Туре	Performance Fee portion
Regular share cla	asses			
Class A	1.30%	0.16%	Accumulating	N/A
Class AH	1.30%	0.16%	Accumulating	N/A
Class A1	1.30%	0.16%	Distributing	N/A
Class A1H	1.30%	0.16%	Distributing	N/A
Class B	0.80%	0.16%	Distributing	N/A
Class BH	0.80%	0.16%	Distributing	N/A
Class Bx	0.80%	0.16%	Distributing	N/A
Class BxH	0.80%	0.16%	Distributing	N/A
Class D	0.80%	0.16%	Accumulating	N/A
Class DH	0.80%	0.16%	Accumulating	N/A
Class D2H	1.50%	0.16%	Accumulating	N/A

January 2023 343 / 1075

Class EH 0.80% 0.16% Distributing N/A Class M 1.75% 0.16% Accumulating N/A Class MH 1.75% 0.16% Accumulating N/A Class M2 2.50% 0.16% Accumulating N/A Class M3H 1.35% 0.16% Accumulating N/A Class M3H 2.50% 0.16% Distributing N/A Class M3H 2.50% 0.16% Distributing N/A Class M3H 2.50% 0.16% Distributing N/A Class CC 0.40% 0.16% Distributing N/A Class CC 0.40% 0.16% Distributing N/A Class CA 0.40% 0.16% Distributing N/A Class CA 0.40% 0.16% Distributing N/A Class CA 0.40% 0.16% Accumulating N/A Class FH 0.40% 0.16% Accumulating N/A Class GH 0.40%<	Class D3H	1.50%	0.16%	Distributina	N/A	
Class M 1.75% 0.16% Accumulating N/A Class MH 1.75% 0.16% Accumulating N/A Class M2 2.50% 0.16% Accumulating N/A Class M2H 1.35% 0.16% Accumulating N/A Class M3 2.50% 0.16% Distributing N/A Class M3H 2.50% 0.16% Distributing N/A Class M3H 2.50% 0.16% Distributing N/A Class CC 0.40% 0.16% Distributing N/A Class CP 0.40% 0.16% Distributing N/A Class CH 0.40% 0.16% Distributing N/A Class CH 0.40% 0.16% Distributing N/A Class F 0.40% 0.16% Accumulating N/A Class F 0.40% 0.16% Accumulating N/A Class G 0.40% 0.16% Accumulating N/A Class G 0.40%						
Class MH 1.75% 0.16% Accumulating N/A Class M2 2.50% 0.16% Accumulating N/A Class M2H 1.35% 0.16% Accumulating N/A Class M3 2.50% 0.16% Distributing N/A Class M3H 2.50% 0.16% Distributing N/A Privileged share classes V V N/A Class CR 0.40% 0.16% Distributing N/A Class CH 0.40% 0.16% Distributing N/A Class CA 0.40% 0.16% Distributing N/A Class CA 0.40% 0.16% Distributing N/A Class F 0.40% 0.16% Accumulating N/A Class F 0.40% 0.16% Accumulating N/A Class G 0.40% 0.16% Distributing N/A Class G 0.40% 0.16% Accumulating N/A Class S 0.40% 0.16%	*******					
Class M2 2.50% 0.16% Accumulating N/A Class M2H 1.35% 0.16% Accumulating N/A Class M3 2.50% 0.16% Distributing N/A Class M3H 2.50% 0.16% Distributing N/A Privileged share classes Class C 0.40% 0.16% Distributing N/A Class CH 0.40% 0.16% Distributing N/A Class CA 0.40% 0.16% Distributing N/A Class CA 0.40% 0.16% Distributing N/A Class F 0.40% 0.16% Accumulating N/A Class F 0.40% 0.16% Accumulating N/A Class G 0.40% 0.16% Distributing N/A Class G 0.40% 0.16% Distributing N/A Class G 0.40% 0.16% Accumulating N/A Class G 0.40% 0.16% Accumulating N/A <tr< td=""><td></td><td></td><td></td><td></td><td>-</td><td></td></tr<>					-	
Class M2H 1.35% 0.16% Accumulating N/A Class M3 2.50% 0.16% Distributing N/A Class M3H 2.50% 0.16% Distributing N/A Privileged share classes N/A Distributing N/A Class C 0.40% 0.16% Distributing N/A Class CH 0.40% 0.16% Distributing N/A Class CX 0.40% 0.16% Distributing N/A Class CXH 0.40% 0.16% Distributing N/A Class F 0.40% 0.16% Accumulating N/A Class FH 0.40% 0.16% Accumulating N/A Class GH 0.40% 0.16% Accumulating N/A Class GH 0.40% 0.16% Accumulating N/A Class GH 0.40% 0.16% Accumulating N/A Institutional share classes Class II 0.40% 0.12% Accumulating N/A <t< td=""><td>Class M2</td><td></td><td></td><td>.,</td><td></td><td></td></t<>	Class M2			.,		
Class M3 2.50% 0.16% Distributing N/A Class M3H 2.50% 0.16% Distributing N/A Privileged share classes V V VA Class C 0.40% 0.16% Distributing N/A Class CH 0.40% 0.16% Distributing N/A Class CX 0.40% 0.16% Distributing N/A Class CH 0.40% 0.16% Accumulating N/A Class FF 0.40% 0.16% Accumulating N/A Class FH 0.40% 0.16% Accumulating N/A Class G 0.40% 0.16% Distributing N/A Class G 0.40% 0.16% Distributing N/A Class G 0.40% 0.16% Accumulating N/A Class G 0.40% 0.16% Accumulating N/A Class G 0.40% 0.16% Accumulating N/A Class G 0.40% 0.12%	Class M2H			Accumulating		
Class M3H 2.50% 0.16% Distributing N/A Privileged share classes VA 0.16% Distributing N/A Class C 0.40% 0.16% Distributing N/A Class CH 0.40% 0.16% Distributing N/A Class CXH 0.40% 0.16% Distributing N/A Class F 0.40% 0.16% Accumulating N/A Class FH 0.40% 0.16% Accumulating N/A Class G 0.40% 0.16% Distributing N/A Class G 0.40% 0.16% Distributing N/A Class G 0.40% 0.16% Accumulating N/A Class G 0.40% 0.12% Accumulating N/A Class IB 0.4	Class M3			.,,		
Privileged share classes Class C 0.40% 0.16% Distributing N/A Class CH 0.40% 0.16% Distributing N/A Class CX 0.40% 0.16% Distributing N/A Class CXH 0.40% 0.16% Distributing N/A Class F 0.40% 0.16% Accumulating N/A Class FH 0.40% 0.16% Accumulating N/A Class G 0.40% 0.16% Distributing N/A Class GH 0.40% 0.16% Accumulating N/A Class S 0.40% 0.16% Accumulating N/A Class S 0.40% 0.16% Accumulating N/A Class IB 0.40% 0.12% Accumulating N/A Class IB 0.40% 0.12% Distributing N/A Class IBA 0.40% 0.12% Distributing N/A Class IBA 0.40% 0.12% Distributing N/A	Class M3H	2.50%	0.16%	- J	N/A	
Class C 0.40% 0.16% Distributing N/A Class CH 0.40% 0.16% Distributing N/A Class CX 0.40% 0.16% Distributing N/A Class CXH 0.40% 0.16% Distributing N/A Class FF 0.40% 0.16% Accumulating N/A Class FH 0.40% 0.16% Accumulating N/A Class G 0.40% 0.16% Distributing N/A Class G 0.40% 0.16% Distributing N/A Class G 0.40% 0.16% Accumulating N/A Class G 0.40% 0.12% Accumulating N/A Class I 0.40% 0.12% Distributing N/A Class IB 0.40%				,,		
Class CH 0.40% 0.16% Distributing N/A Class Cx 0.40% 0.16% Distributing N/A Class CxH 0.40% 0.16% Distributing N/A Class F 0.40% 0.16% Accumulating N/A Class FH 0.40% 0.16% Distributing N/A Class G 0.40% 0.16% Distributing N/A Class GH 0.40% 0.16% Accumulating N/A Class S D, 40% 0.16% Accumulating N/A Class S D, 40% 0.16% Accumulating N/A Institutional share classes O.40% 0.12% Accumulating N/A Class I D, 40% 0.12% Accumulating N/A Class IB D, 40% 0.12% Distributing N/A			0.16%	Distributing	N/A	
Class CxH 0.40% 0.16% Distributing N/A Class F 0.40% 0.16% Accumulating N/A Class FH 0.40% 0.16% Accumulating N/A Class G 0.40% 0.16% Distributing N/A Class GH 0.40% 0.16% Distributing N/A Class SH 0.40% 0.16% Accumulating N/A Class SH 0.40% 0.16% Accumulating N/A Institutional share classes Class II 0.40% 0.12% Accumulating N/A Class IB 0.40% 0.12% Accumulating N/A Class IB 0.40% 0.12% Distributing N/A Class IBH 0.40% 0.12% Distributing N/A Class IBX 0.40% 0.12% Distributing N/A Class IBH 0.40% 0.12% Distributing N/A Class IEH 0.40% 0.12% Distributing N/A	Class CH	0.40%	0.16%	<u> </u>	N/A	
Class F 0.40% 0.16% Accumulating N/A Class FH 0.40% 0.16% Accumulating N/A Class G 0.40% 0.16% Distributing N/A Class GH 0.40% 0.16% Distributing N/A Class S 0.40% 0.16% Accumulating N/A Class SH 0.40% 0.16% Accumulating N/A Institutional share classes Value Accumulating N/A Class I 0.40% 0.12% Accumulating N/A Class IB 0.40% 0.12% Accumulating N/A Class IB 0.40% 0.12% Distributing N/A Class IBH 0.40% 0.12% Distributing N/A Class IBX 0.40% 0.12% Distributing N/A Class IBH 0.40% 0.12% Distributing N/A Class IEH 0.40% 0.12% Distributing N/A Class IEH 0.40%	Class Cx	0.40%	0.16%	Distributing	N/A	
Class F 0.40% 0.16% Accumulating N/A Class FH 0.40% 0.16% Accumulating N/A Class G 0.40% 0.16% Distributing N/A Class GH 0.40% 0.16% Distributing N/A Class S 0.40% 0.16% Accumulating N/A Class SH 0.40% 0.16% Accumulating N/A Institutional share classes VA Accumulating N/A Class I 0.40% 0.12% Accumulating N/A Class IB 0.40% 0.12% Accumulating N/A Class IB 0.40% 0.12% Distributing N/A Class IBA 0.40% 0.12% Distributing N/A Class IBX 0.40% 0.12% Distributing N/A Class IBA 0.40% 0.12% Distributing N/A Class IBH 0.40% 0.12% Distributing N/A Class IEH 0.40%	Class CxH	0.40%	0.16%	Distributing	N/A	
Class FH 0.40% 0.16% Accumulating N/A Class G 0.40% 0.16% Distributing N/A Class GH 0.40% 0.16% Distributing N/A Class S 0.40% 0.16% Accumulating N/A Class SH 0.40% 0.16% Accumulating N/A Institutional share classes Class I 0.40% 0.12% Accumulating N/A Class IH 0.40% 0.12% Accumulating N/A Class IB 0.40% 0.12% Distributing N/A Class IBH 0.40% 0.12% Distributing N/A Class IBX 0.40% 0.12% Distributing N/A Class IBX 0.40% 0.12% Distributing N/A Class IBH 0.40% 0.12% Distributing N/A Class IBH 0.40% 0.12% Distributing N/A Class IBH 0.40% 0.12% Distributing N/A		0.40%		.,,		
Class G 0.40% 0.16% Distributing N/A Class GH 0.40% 0.16% Distributing N/A Class S 0.40% 0.16% Accumulating N/A Class SH 0.40% 0.16% Accumulating N/A Institutional share classes VA Accumulating N/A Class I 0.40% 0.12% Accumulating N/A Class IH 0.40% 0.12% Distributing N/A Class IB 0.40% 0.12% Distributing N/A Class IBX 0.40% 0.12% Distributing N/A Class IBX 0.40% 0.12% Distributing N/A Class IBXH 0.40% 0.12% Distributing N/A Class IE 0.40% 0.12% Distributing N/A Class IEH 0.40% 0.12% Distributing N/A Class IEH 0.40% 0.12% Distributing N/A Class IMH 0.50%						
Class S 0.40% 0.16% Accumulating N/A Class SH 0.40% 0.16% Accumulating N/A Institutional share classes Class I 0.40% 0.12% Accumulating N/A Class IH 0.40% 0.12% Distributing N/A Class IB 0.40% 0.12% Distributing N/A Class IBH 0.40% 0.12% Distributing N/A Class IBX 0.40% 0.12% Distributing N/A Class IBXH 0.40% 0.12% Distributing N/A Class IE 0.40% 0.12% Distributing N/A Class IEH 0.40% 0.12% Distributing N/A Class IEH 0.40% 0.12% Distributing N/A Class IM 0.50% 0.12% Accumulating N/A Class IM 0.50% 0.12% Accumulating N/A Class IZH 0.00% 0.00% Accumulating N/A	Class G	0.40%	0.16%	Distributing	N/A	
Class S 0.40% 0.16% Accumulating N/A Class SH 0.40% 0.16% Accumulating N/A Institutional share classes Class I 0.40% 0.12% Accumulating N/A Class IH 0.40% 0.12% Accumulating N/A Class IB 0.40% 0.12% Distributing N/A Class IBH 0.40% 0.12% Distributing N/A Class IBX 0.40% 0.12% Distributing N/A Class IBXH 0.40% 0.12% Distributing N/A Class IE 0.40% 0.12% Distributing N/A Class IEH 0.40% 0.12% Distributing N/A Class IEH 0.40% 0.12% Distributing N/A Class IM 0.50% 0.12% Accumulating N/A Class IMH 0.50% 0.12% Accumulating N/A Class ZH 0.00% 0.00% Accumulating N/A	Class GH	0.40%	0.16%	Distributing	N/A	
Class SH 0.40% 0.16% Accumulating N/A Institutional share classes Class I 0.40% 0.12% Accumulating N/A Class IH 0.40% 0.12% Accumulating N/A Class IB 0.40% 0.12% Distributing N/A Class IBH 0.40% 0.12% Distributing N/A Class IBx 0.40% 0.12% Distributing N/A Class IBxH 0.40% 0.12% Distributing N/A Class IE 0.40% 0.12% Distributing N/A Class IEH 0.40% 0.12% Distributing N/A Class IEH 0.40% 0.12% Distributing N/A Class IM 0.50% 0.12% Accumulating N/A Class IMH 0.50% 0.12% Accumulating N/A Class ZH 0.00% 0.00% Accumulating N/A Class ZB 0.00% 0.00% Distributing N/A	Class S	0.40%	0.16%		N/A	
Class I 0.40% 0.12% Accumulating N/A Class IH 0.40% 0.12% Accumulating N/A Class IB 0.40% 0.12% Distributing N/A Class IBH 0.40% 0.12% Distributing N/A Class IBX 0.40% 0.12% Distributing N/A Class IBXH 0.40% 0.12% Distributing N/A Class IE 0.40% 0.12% Distributing N/A Class IEH 0.40% 0.12% Distributing N/A Class IEXH 0.40% 0.12% Distributing N/A Class IMM 0.50% 0.12% Accumulating N/A Class IMH 0.50% 0.12% Accumulating N/A Class Z 0.00% 0.00% Accumulating N/A Class ZB 0.00% 0.00% Accumulating N/A	Class SH	0.40%		Accumulating		
Class IH 0.40% 0.12% Accumulating N/A Class IB 0.40% 0.12% Distributing N/A Class IBH 0.40% 0.12% Distributing N/A Class IBX 0.40% 0.12% Distributing N/A Class IBXH 0.40% 0.12% Distributing N/A Class IE 0.40% 0.12% Distributing N/A Class IEH 0.40% 0.12% Distributing N/A Class IEXH 0.40% 0.12% Distributing N/A Class IM 0.50% 0.12% Accumulating N/A Class IMH 0.50% 0.12% Accumulating N/A Class Z 0.00% 0.00% Accumulating N/A Class ZB 0.00% 0.00% Distributing N/A	Institutional share	classes		J		
Class IB 0.40% 0.12% Distributing N/A Class IBH 0.40% 0.12% Distributing N/A Class IBx 0.40% 0.12% Distributing N/A Class IBxH 0.40% 0.12% Distributing N/A Class IE 0.40% 0.12% Distributing N/A Class IEH 0.40% 0.12% Distributing N/A Class IExH 0.40% 0.12% Distributing N/A Class IM 0.50% 0.12% Accumulating N/A Class IMH 0.50% 0.12% Accumulating N/A Class Z 0.00% 0.00% Accumulating N/A Class ZB 0.00% 0.00% Accumulating N/A Class ZB 0.00% 0.00% Distributing N/A	Class I	0.40%	0.12%	Accumulating	N/A	
Class IBH 0.40% 0.12% Distributing N/A Class IBx 0.40% 0.12% Distributing N/A Class IBxH 0.40% 0.12% Distributing N/A Class IE 0.40% 0.12% Distributing N/A Class IEH 0.40% 0.12% Distributing N/A Class IExH 0.40% 0.12% Distributing N/A Class IM 0.50% 0.12% Accumulating N/A Class IMH 0.50% 0.12% Accumulating N/A Class Z 0.00% 0.00% Accumulating N/A Class ZH 0.00% 0.00% Accumulating N/A Class ZB 0.00% 0.00% Distributing N/A	Class IH	0.40%	0.12%	Accumulating	N/A	
Class IBx 0.40% 0.12% Distributing N/A Class IBxH 0.40% 0.12% Distributing N/A Class IE 0.40% 0.12% Distributing N/A Class IEH 0.40% 0.12% Distributing N/A Class IExH 0.40% 0.12% Distributing N/A Class IM 0.50% 0.12% Accumulating N/A Class IMH 0.50% 0.12% Accumulating N/A Class Z 0.00% 0.00% Accumulating N/A Class ZH 0.00% 0.00% Accumulating N/A Class ZB 0.00% 0.00% Distributing N/A	Class IB	0.40%	0.12%	Distributing	N/A	
Class IBxH 0.40% 0.12% Distributing N/A Class IE 0.40% 0.12% Distributing N/A Class IEH 0.40% 0.12% Distributing N/A Class IExH 0.40% 0.12% Distributing N/A Class IM 0.50% 0.12% Accumulating N/A Class IMH 0.50% 0.12% Accumulating N/A Class Z 0.00% 0.00% Accumulating N/A Class ZH 0.00% 0.00% Accumulating N/A Class ZB 0.00% 0.00% Distributing N/A	Class IBH	0.40%	0.12%	Distributing	N/A	
Class IE 0.40% 0.12% Distributing N/A Class IEH 0.40% 0.12% Distributing N/A Class IExH 0.40% 0.12% Distributing N/A Class IM 0.50% 0.12% Accumulating N/A Class IMH 0.50% 0.12% Accumulating N/A Class Z 0.00% 0.00% Accumulating N/A Class ZH 0.00% 0.00% Accumulating N/A Class ZB 0.00% 0.00% Distributing N/A	Class IBx	0.40%	0.12%	Distributing	N/A	
Class IEH 0.40% 0.12% Distributing N/A Class IExH 0.40% 0.12% Distributing N/A Class IM 0.50% 0.12% Accumulating N/A Class IMH 0.50% 0.12% Accumulating N/A Class Z 0.00% 0.00% Accumulating N/A Class ZH 0.00% 0.00% Accumulating N/A Class ZB 0.00% 0.00% Distributing N/A	Class IBxH	0.40%	0.12%	Distributing	N/A	
Class IExH 0.40% 0.12% Distributing N/A Class IM 0.50% 0.12% Accumulating N/A Class IMH 0.50% 0.12% Accumulating N/A Class Z 0.00% 0.00% Accumulating N/A Class ZH 0.00% 0.00% Accumulating N/A Class ZB 0.00% 0.00% Distributing N/A	Class IE	0.40%		Distributing	N/A	
Class IM 0.50% 0.12% Accumulating N/A Class IMH 0.50% 0.12% Accumulating N/A Class Z 0.00% 0.00% Accumulating N/A Class ZH 0.00% 0.00% Accumulating N/A Class ZB 0.00% 0.00% Distributing N/A	Class IEH	0.40%	0.12%	Distributing	N/A	
Class IMH 0.50% 0.12% Accumulating N/A Class Z 0.00% 0.00% Accumulating N/A Class ZH 0.00% 0.00% Accumulating N/A Class ZB 0.00% 0.00% Distributing N/A	Class IExH	0.40%	0.12%	Distributing	N/A	
Class Z 0.00% 0.00% Accumulating N/A Class ZH 0.00% 0.00% Accumulating N/A Class ZB 0.00% 0.00% Distributing N/A	Class IM	0.50%	0.12%	Accumulating	N/A	
Class ZH 0.00% 0.00% Accumulating N/A Class ZB 0.00% 0.00% Distributing N/A	Class IMH	0.50%	0.12%	Accumulating	N/A	
Class ZB 0.00% 0.00% Distributing N/A	Class Z	0.00%	0.00%	Accumulating		
	Class ZH	0.00%	0.00%	Accumulating	N/A	
Class ZBH 0.00% 0.00% Distributing N/A	Class ZB	0.00%	0.00%	Distributing	N/A	
	Class ZBH	0.00%	0.00%	Distributing	N/A	

January 2023 344 / 1075

k) RobecoSAM SDG High Yield Bonds

Investment policy

Objective

The Sub-fund aims to provide long term capital growth while at the same time promoting certain ESG (i.e. Environmental, Social and corporate Governance) characteristics and integrating sustainability risks in the investment process.

Strategy

The Sub-fund invests at least two-thirds of its total assets in bonds, asset backed securities and similar fixed income securities with a rating of BB+ or equivalent or lower by at least one of the recognized rating agencies, or with no rating. Such minimum rating is known as "high yield".

The Sub-fund promotes environmental and/or social characteristics within the meaning of Article 8 of the Regulation (EU) 2019/2088 of 27 November 2019 on sustainability-related disclosures in the financial sector. The Sub-fund strives for economic results, while at the same time taking into account environmental, social and governance characteristics which are further explained in Appendix VIII. The portfolio is built on the basis of the eligible investment universe and an internally developed SDG framework for mapping and measuring SDG contributions, about which more information can be obtained via the website www.robeco.com/si. The Sub-fund also has the ability to have an active dialogue with the invested companies to motivate these companies to improve their contribution to the United Nations Sustainable Development Goals (SDG). It does however not intend to acquire a large percentage of outstanding shares with the purpose of enabling the Sub-fund to significantly influence the management of the invested companies. Next to advancing the SDGs the Sub-fund also takes into account environmental, social and governance characteristics, which are further explained in Appendix VIII.

The Sub-fund is actively managed. The majority of bonds selected will be components of the Benchmark, but bonds outside the Benchmark may be selected too. The Sub-fund can deviate substantially from the weightings of the Benchmark. The Sub-fund aims to outperform the Benchmark over the long run, whilst still controlling relative risk through the applications of limits (on currencies and issuers) to the extent of deviation from the Benchmark. This will consequently limit the deviation of the performance relative to the Benchmark.

The Benchmark is a broad market weighted index that is not consistent with the environmental, social and governance characteristics promoted by the Sub-fund.

Financial instruments and Investment restrictions The Sub-fund invests world-wide (including in emerging markets) in high yield corporate bonds and will have no direct exposure to sovereign emerging debt.

The Sub-fund may also invest in money market instruments, bank deposits (other than deposits at sight) and other eligible liquid assets for treasury purposes and in case of unfavourable market conditions.

The Sub-fund may hold up to 20% of its net assets in ancillary liquid assets (bank deposits at sight, such as cash held in current accounts). Under exceptionally unfavourable market conditions and if justified in the interest of the Shareholders, the Sub-fund may temporarily exceed the aforementioned limit for investment in ancillary liquid assets and other liquid instruments.

The Sub-fund will invest in financial derivative instruments for hedging and optimal portfolio management purposes but also to actively take positions in the global bond, money market and currency markets.

In case the Sub-fund uses derivatives for other purposes than duration and/or currency adjustments and/or inflation adjustments, the underlying of such investments respects the investment policy.

The buying or selling of exchange traded and over-the-counter derivatives are permitted, including but not limited to futures (such as interest rate futures, bond futures, swap note futures), options, swaps (such as interest rate swaps, credit default swaps ("CDS"), index swaps, CDS basket swaps and cross currency swaps) and currency forwards.

The Sub-fund may not hold more than:

- 20% of its total assets in asset-backed securities and mortgage-backed securities;
- 10% in aggregate of its total assets in equities or other participation rights (these holdings may only result from corporate actions and/or debt restructuring and not from direct investments by the Sub-fund) or in other UCIs and/or UCITS that may be managed by an Affiliated Entity and/or Shares in Sub-funds of the Company;

January 2023 345 / 1075

- 10% of its total assets in issue that have no rating by at least one of the recognized rating agencies,
- 25% of its total assets in convertible bonds (including up to 5% in contingent convertible bonds);
 and
- one third of its total assets in money market instruments.

In the event of a downgrading of any debt securities held by the Sub-fund, the Management Company will take all reasonable efforts to keep the Sub-fund's exposure to distressed or defaulted securities below 5% of the Sub-fund's net assets and to realise these distressed or defaulted securities as soon as reasonably practicable if this is in the best interest of Shareholders.

The Sub-fund may use derivatives extensively for investment purposes as well as for hedging and efficient portfolio management. The Sub-fund does not however use a specific derivatives strategy but will use derivatives for investment purposes in accordance with its investment policies and for efficiently managing the investments of the Sub-fund.

The Sub-fund will not invest in:

- equities (with the exception of equities which are received as a result of a corporate action and/or debt restructuring), or
- swaptions.

Currency

The Sub-fund aims to align the currency exposure of the Sub-fund with the Benchmark including through the use of derivatives.

Profile of the typical Investor

The Sub-fund is suitable for Investors who seek ESG considerations to be integrated as binding element in the investment process, while still seeking optimum returns. It is also suitable for informed and/or experienced Investors wishing to attain defined investment objectives. The Sub-fund does not provide a capital guarantee. The Investor must be able to accept volatility. This Sub-fund is suitable for Investors who can afford to set aside the capital for at least 4-5 years. It can accommodate the investment objective of capital growth, income and/or portfolio diversification.

Please note that such information is provided for reference only and Investors should consider their own circumstances, including without limitation, their own risk tolerance level, financial circumstance, investment objective etc., before making any investment decisions. If in doubt, Investors should seek professional advice.

Risk profile of the Sub-fund

Investors should consider that for investments in bonds and other marketable debt securities and debt instruments which are rated "BB+" or lower or equivalent by at least one of the recognized rating agencies, the factors giving security to principal and interest can be considered less than adequate over a great length of time.

The investments in bonds and debt instruments may involve risks (for example linked to the default of the issuers, downgrading, exchange rates, interest rates, liquidity and inflation). The Sub-fund's investments are subject to market fluctuations. No assurance can, therefore, be given that the Sub-fund's investment objective will be achieved. It cannot be guaranteed either that the value of a Share in the Sub-fund will not fall below its value at the time of acquisition.

The sustainability risk profile can be split into different sustainability risk sources and expressed using five categories, ranging from (1) very low risk till (5) very high risk. The risk classification relates to both the probability and potential negative impact of sustainability risk on the portfolio return. The classification relates to the portfolio only: there is no comparison to any benchmark.

Robeco distinguishes between sustainability risk of companies and governments. For companies, there is a total risk classification, a classification of environmental risks, a classification of social risks, and a classification of governance risk. The classifications are based on a variety of Environmental, Social, and Governance (ESG) issues provided by a third party that is specialized in the assessment of sustainability risks. The classification provides an indication of the probability and potential impact of an ESG event in the period of one year.

Company Risk	Very Low	low	Medium	Hiah	Verv Hiah

January 2023 346 / 1075

Sustainability Risk (Overall)		Χ	
Environmental Risk	Χ		
Social Risk		Χ	
Governance Risk	Χ		

Robeco makes use of a climate risk metric provided by a third party specialized in climate risk. Based on a 1.5-degrees decarbonization pathway, the potential impact of climate transition risk is estimated. This is a reflection of the potential decarbonization costs for the next 80 years, of which the heavy point is estimated to be approximately in 15 years. This impact on return is compared to the market risk profile of the fund and turned into risk classification.

Company Risk	Very Low	Low	Medium	High	Very High
Climate Transition Risk			Х		

Climate change leads to extreme weather events that may have a negative economic impact on investments. Based on a climate risk model provided by a third party specialized in climate risk, the physical risks that the portfolio is most vulnerable to are assessed. This Sub-fund's primary physical risks are (1) Extreme Heat, (2) Coastal Flooding, and (3) Tropical Cyclone.

Climate risk models are complex and surrounded by a high degree of uncertainty as result of assumptions and availability of data. As result, a change in the methodology may lead to a change in the risk classification. The climate risk model assesses the potential costs for decarbonizing for companies. Active policies and ambitions of companies are not taken into account contrary to the 'ESG' scores that focus on policies and ambitions.

Risk considerations for the Sub-fund

Investors should note that, in addition to the above mentioned risks, the investment strategy and risks inherent to the Sub-fund are not typically encountered in traditional fixed income long only funds. The Sub-fund may use derivatives as part of its investment strategy and such investments are inherently volatile and the Sub-fund could potentially be exposed to additional risks and costs should the market move against it. The Sub-fund may also use derivatives to take short positions in some investments. Should the value of such investment increase, it will have a negative effect on the Sub-fund's value. In extreme market conditions, the Sub-fund may be faced with the theoretically unlimited losses. Such extreme market conditions could mean that Investors could, in certain circumstances, face minimal or no returns, or may even suffer a loss on such investments.

High yield corporate bonds are by nature relatively less liquid, which may negatively affect the value of the Sub-fund.

The investment risk will be measured using quantitative techniques. The investment risk of using derivatives is also incorporated in these quantitative techniques. For more information regarding e.g. the exposure calculation method, the maximum leverage or the expected levels of leverage as a result of the use of derivatives as well as a brief explanation as to the basis for such calculation, please consult APPENDIX III — RISK MANAGEMENT PROCESS.

Base currency	EUR
Type of Currency Hedged Share Classes (H)	Benchmark Hedge
Issue date	22 October 2019

January 2023 347 / 1075

Share Classes	Management fee	Service fee	Туре	Performance Fee portion	
Regular share classes					
Class A	1.30%	0.16%	Accumulating	N/A	
Class AH	1.30%	0.16%	Accumulating	N/A	
Class A1	1.30%	0.16%	Distributing	N/A	
Class A1H	1.30%	0.16%	Distributing	N/A	
Class B	1.10%	0.16%	Distributing	N/A	
Class BH	1.10%	0.16%	Distributing	N/A	
Class Bx	1.10%	0.16%	Distributing	N/A	
Class BxH	1.10%	0.16%	Distributing	N/A	
Class OBxH	1.10%	0.16%	Distributing	N/A	
Class D	1.10%	0.16%	Accumulating	N/A	
Class DH	1.10%	0.16%	Accumulating	N/A	
Class ODH	1.10%	0.16%	Accumulating	N/A	
Class D2H	1.50%	0.16%	Accumulating	N/A	
Class D3H	1.50% 1.50%	0.16%	Distributing	N/A N/A	
Class OD3H Class E	1.10%	0.16% 0.16%	Distributing Distributing	N/A N/A	
Class EH	1.10%	0.16%	Distributing	N/A N/A	
Class EH Class OEH	1.10%	0.16%	Distributing	N/A N/A	
Class M	1.30%	0.16%	Accumulating	N/A	
Class MH	1.30%	0.16%	Accumulating	N/A N/A	
Class OMH	1.30%	0.16%	Accumulating	N/A	
Class M2	2.50%	0.16%	Accumulating	N/A	
Class M2H	2.50%	0.16%	Accumulating	N/A	
Class M3	2.50%	0.16%	Distributing	N/A	
Class M3H	2.50%	0.16%	Distributing	N/A	
Privileged share classes	2.0070	0.1070	Bistributing	14/ / (
o contract of the contract of	0.550/	0.1/.0/	Distribution	N I / A	
Class C	0.55%	0.16%	Distributing	N/A	
Class CH	0.55%	0.16%	Distributing	N/A	
Class OCH Class Cx	0.55% 0.55%	0.16% 0.16%	Distributing Distributing	N/A N/A	
Class Cx Class CxH	0.55%	0.16%	Distributing	N/A N/A	
Class CXIII	0.55%	0.16%	Accumulating	N/A	
Class FH	0.55%	0.16%	Accumulating	N/A	
Class OFH	0.55%	0.16%	Accumulating	N/A	
Class G	0.55%	0.16%	Distributing	N/A	
Class GH	0.55%	0.16%	Distributing	N/A	
Institutional share classes	0.0070	0.1070	Distributing	14/ / (
	0.550/	0.100/	A - +	N I / A	
Class I	0.55%	0.12%	Accumulating	N/A	
Class IH	0.55%	0.12%	Accumulating	N/A	
Class OIH Class IB	0.55% 0.55%	0.12% 0.12%	Accumulating	N/A N/A	
Class IBx	0.55%	0.12%	Distributing Distributing	N/A N/A	
Class IBH	0.55%	0.12%	Distributing	N/A N/A	_
Class IE	0.55%	0.12%	Distributing	N/A N/A	
Class IEH	0.55%	0.12%	Distributing	N/A	
Class OIEH	0.55%	0.12%	Distributing	N/A	
Class IExH	0.55%	0.12%	Distributing	N/A	
Class IBxH	0.55%	0.12%	Distributing	N/A	
Class IMH	0.75%	0.12%	Accumulating	N/A	_
Class J	0.55%	0.12%	Accumulating	N/A	_
Class Z	0.00%	0.00%	Accumulating	N/A	
Class ZH	0.00%	0.00%	Accumulating	N/A	,
Class Z2	0.00%	0.00%	Accumulating	N/A	
Class Z2H	0.00%	0.00%	Accumulating	N/A	
Class ZB	0.00%	0.00%	Distributing	N/A	
Class ZBH	0.00%	0.00%	Distributing	N/A	-

January 2023 348 / 1075

RobecoSAM Global Green Bonds

Investment policy

Objective

The Sub-fund has as its sustainable investment objective to finance or re-finance in part or in full new and/or existing environmentally-friendly projects by investing in Green Bonds, while at the same time aiming to provide long term capital growth. The portfolio is managed against the Bloomberg MSCI Global Green Bond Index.

Strategy

The Sub-fund invests at least two-thirds of its total assets in global green bonds with a minimal rating of "BBB-" or equivalent by at least one of the recognized rating agencies. Green bonds are bonds that are recognized as such by external sources and which proceeds are used to finance or re-finance in part or in full new and / or existing environmentally-friendly projects. RIAM's green bonds selection is based on external vendor data or the internally developed framework, about which more information can be obtained via the website www.robeco.com/si.

The Sub-fund has sustainable investment as its objective, within the meaning of Article 9 of the Regulation (EU) 2019/2088 of 27 November 2019 on sustainability-related disclosures in the financial sector. The Sub-fund strives for economic results, while at the same time pursuing sustainable investment objectives which are further explained in Appendix VIII.

The Sub-fund is actively managed. The majority of bonds selected will be components of the Benchmark, but bonds outside the Benchmark may be selected too. The Sub-fund can deviate substantially from the weightings of the Benchmark. The Sub-fund aims to outperform the Benchmark over the long run, whilst still controlling relative risk through the applications of limits (on currencies and issuers) to the extent of deviation from the Benchmark. This will consequently limit the deviation of the performance relative to the Benchmark.

The Benchmark is aligned with the sustainable investment objective of the Sub-fund by applying clearly defined rules for classifying green bonds.

Financial instruments and Investment restrictions

The Sub-fund may also invest in money market instruments, bank deposits (other than deposits at sight) and other eligible liquid assets for treasury purposes and in case of unfavourable market conditions.

The Sub-fund may hold up to 20% of its net assets in ancillary liquid assets (bank deposits at sight, such as cash held in current accounts). Under exceptionally unfavourable market conditions and if justified in the interest of the Shareholders, the Sub-fund may temporarily exceed the aforementioned limit for investment in ancillary liquid assets and other liquid instruments.

The Sub-fund will invest in financial derivative instruments for hedging, liquidity management (including the usage to manage currency and duration exposures in a cost-effective manner) and optimal portfolio management purposes, but also to actively take positions in the global bond, money market, interest rates and currency markets.

In case the Sub-fund uses derivatives for other purposes than duration and/or currency adjustments and/or inflation adjustments, the underlying of such investments respects the investment policy.

The buying or selling of the following exchange traded and over-the-counter derivatives are permitted: bond and FX futures, interest rate swaps and currency forwards.

The Sub-fund may invest up to 10% of its net assets in onshore debt securities issued within the PRC through Bond Connect.

The Sub-fund may not invest more than:

- 10% of its total assets in equities or other participation rights (these holdings may only result from corporate actions and/or debt restructuring and not from direct investments by the Sub-fund) or in other UCIs and/or UCITS that may be managed by an Affiliated Entity;
- 25% of its total assets in convertible bonds; and
- one third of its total assets in money market instruments.

The Sub-fund will not invest directly in:

equities (with the exception of equities which are received as a result of a corporate action and/or

January 2023 349 / 1075

debt restructuring), or

- swaptions.

Currency

The Sub-fund aims to align the currency exposure of the Sub-fund with the Benchmark including through the use of derivatives.

Profile of the typical Investor

The Sub-fund is suitable for Investors who want their investment to fully contribute to a sustainable objective. It is also suitable for informed and/or experienced Investors wishing to attain defined investment objectives. The Sub-fund does not provide a capital guarantee. The Investor must be able to accept moderate volatility. This Sub-fund is suitable for Investors who can afford to set aside the capital for at least 4-5 years. It can accommodate the investment objective of capital growth, income and/or portfolio diversification.

Please note that such information is provided for reference only and Investors should consider their own circumstances, including without limitation, their own risk tolerance level, financial circumstance, investment objective etc., before making any investment decisions. If in doubt, Investors should seek professional advice.

Risk profile of the Sub-fund

The investments in bonds and debt instruments may involve risks (for example linked to the default of the issuers, downgrading, exchange rates, interest rates, liquidity and inflation). The Sub-fund's investments are subject to market fluctuations. No assurance can, therefore, be given that the Sub-fund's investment objective will be achieved. It cannot be guaranteed either that the value of a Share in the Sub-fund will not fall below its value at the time of acquisition.

The sustainability risk profile can be split into different sustainability risk sources and expressed using five categories, ranging from (1) very low risk till (5) very high risk. The risk classification relates to both the probability and potential negative impact of sustainability risk on the portfolio return. The classification relates to the portfolio only: there is no comparison to any benchmark.

Robeco distinguishes between sustainability risk of companies and governments. For companies, there is a total risk classification, a classification of environmental risks, a classification of social risks, and a classification of governance risk. The classifications are based on a variety of Environmental, Social, and Governance (ESG) issues provided by a third party that is specialized in the assessment of sustainability risks. The classification provides an indication of the probability and potential impact of an ESG event in the period of one year.

Company Risk	←Lowest		Highest →
Sustainability Risk (Overall)		Χ	
Environmental Risk	Χ		
Social Risk		Χ	
Governance Risk		Χ	

For investments in government bonds, there is a total sustainability risk classification, a classification of environmental risk, a classification of social risk, and a classification of governance risk. The classifications are based on an internal sustainability risk metric for country sustainability risk. These indicators are based on a fixed set of Environmental, Social, and Governance criteria. The classification provides an indication of the probability and potential impact of at least one year.

Government Risk	←Lowest	Highest →
Sustainability Risk (Overall)	X	
Environmental Risk	X	
Social Risk	X	
Governance Risk	X	

Robeco makes use of a climate risk metric provided by a third party specialized in climate risk. Based on a 1.5-degrees decarbonization pathway, the potential impact of climate transition risk is estimated. This is

January 2023 350 / 1075

a reflection of the potential decarbonization costs for the next 80 years, of which the heavy point is estimated to be approximately in 15 years. This impact on return is compared to the market risk profile of the fund and turned into risk classification.

Company Risk	← Lowest		Highest →
Climate Transition Risk		Х	

Climate change leads to extreme weather events that may have a negative economic impact on investments. Based on a climate risk model provided by a third party specialized in climate risk, the physical risks that the portfolio is most vulnerable to are assessed. This Sub-fund's primary physical risks are (1) Extreme Heat, (2) Coastal Flooding, and (3) Tropical Cyclone.

Climate risk models are complex and surrounded by a high degree of uncertainty as result of assumptions and availability of data. As result, a change in the methodology may lead to a change in the risk classification. The climate risk model assesses the potential costs for decarbonizing for companies. Active policies and ambitions of companies are not taken into account contrary to the 'ESG' scores that focus on policies and ambitions.

Risk considerations for the Subfund Investors should note that, in addition to the above mentioned risks, the investment strategy and risks inherent to the Sub-fund are not typically encountered in traditional fixed income long only funds. The Sub-fund may use derivatives as part of its investment strategy and such investments are inherently volatile and the Sub-fund could potentially be exposed to additional risks and costs should the market move against it. The Sub-fund may also use derivatives to take short positions in some investments. Should the value of such investment increase, it will have a negative effect on the Subfund's value. In extreme market conditions, the Sub-fund may be faced with the theoretically unlimited losses. Such extreme market conditions could mean that Investors could, in certain circumstances, face minimal or no returns, or may even suffer a loss on such investments.

The Sub-fund may invest in mainland China in the CIBM through Bond Connect. Please refer to Section 4 — Risk Considerations for more information of the risks regarding the CIBM and Bond Connect.

The investment risk will be measured using quantitative techniques. The investment risk of using derivatives is also incorporated in these quantitative techniques. For more information regarding e.g. the exposure calculation method, the maximum leverage or the expected levels of leverage as a result of the use of derivatives as well as a brief explanation as to the basis for such calculation, please consult APPENDIX III — RISK MANAGEMENT PROCESS.

Base currency

EUR

Type of Currency Hedged Share Classes (H) Benchmark Hedge

Issue date

21 April 2020

Share Classes	Management fee	Service fee	Туре	Performance Fee portion	
Regular share cl	lasses				
Class A	1.00%	0.16%	Accumulating	N/A	
Class AH	1.00%	0.16%	Accumulating	N/A	
Class B	0.70%	0.16%	Distributing	N/A	
Class BH	0.70%	0.16%	Distributing	N/A	
Class Bx	0.70%	0.16%	Distributing	N/A	
Class BxH	0.70%	0.16%	Distributing	N/A	
Class D	0.70%	0.16%	Accumulating	N/A	
Class DH	0.70%	0.16%	Accumulating	N/A	
Class D2	1.50%	0.16%	Accumulating	N/A	
Class D2H	1.50%	0.16%	Accumulating	N/A	

January 2023 351 / 1075

Class D3	1.50%	0.16%	Distributing	N/A	
Class D3H	1.50%	0.16%	Distributing	N/A	
Class E	0.70%	0.16%	Distributing	N/A	
Class EH	0.70%	0.16%	Distributing	N/A	
Class M	1.25%	0.16%	Accumulating	N/A	
Class MH	1.25%	0.16%	Accumulating	N/A	
Class M2	2.50%	0.16%	Accumulating	N/A	
Class M2H	2.50%	0.16%	Accumulating	N/A	
Class M3	2.50%	0.16%	Distributing	N/A	
Class M3H	2.50%	0.16%	Distributing	N/A	
Privileged share c	asses				
Class C	0.35%	0.16%	Distributing	N/A	
Class CH	0.35%	0.16%	Distributing	N/A	
Class Cx	0.35%	0.16%	Distributing	N/A	
Class CxH	0.35%	0.16%	Distributing	N/A	
Class F	0.35%	0.16%	Accumulating	N/A	
Class FH	0.35%	0.16%	Accumulating	N/A	
Class G	0.35%	0.16%	Distributing	N/A	
Class GH	0.35%	0.16%	Distributing	N/A	
Institutional share	classes				
Class I	0.35%	0.12%	Accumulating	N/A	
Class IH	0.35%	0.12%	Accumulating	N/A	
Class IB	0.35%	0.12%	Distributing	N/A	
Class IBx	0.35%	0.12%	Distributing	N/A	
Class IBH	0.35%	0.12%	Distributing	N/A	
Class IBxH	0.35%	0.12%	Distributing	N/A	
Class IE	0.35%	0.12%	Distributing	N/A	
Class IEH	0.35%	0.12%	Distributing	N/A	
Class Z	0.00%	0.00%	Accumulating	N/A	
Class ZH	0.00%	0.00%	Accumulating	N/A	
Class Z2	0.00%	0.00%	Accumulating	N/A	
Class Z2H	0.00%	0.00%	Accumulating	N/A	

January 2023 352 / 1075

m) RobecoSAM Climate Global Credits

Investment policy

Objective

The Sub-fund has as its sustainable investment objective to contribute to keeping the maximum global temperature rise well-below 2°C by reducing the carbon footprint of the portfolio, while at the same time aiming to provide long term capital growth. The reduction objective of the carbon footprint will be aligned with the Solactive Paris Aligned Global Corporate Index.

Strategy

The Sub-fund invests at least two-thirds of its total assets in non-government bonds (which may include contingent convertible bonds (also "CoCo" bonds) and similar non-government fixed income securities and asset backed securities from all around the world.

The Sub-fund has sustainable investment as its objective, within the meaning of Article 9 of the Regulation (EU) 2019/2088 of 27 November 2019 on sustainability-related disclosures in the financial sector. The Subfund strives for economic results, while at the same time pursuing sustainable investment objectives which are further explained in Appendix VIII.

The Sub-fund is managed against a Benchmark that is consistent with the sustainable investment objectives pursued by the Sub-fund. It aims to align with the Paris Agreement requirements on greenhouse gas emission reduction. For corporate bonds the Benchmark aims to represent the performance of an investment strategy that is aligned with the technical standards for EU Paris Aligned Benchmarks in areas such as exclusions and carbon reduction objectives. The Benchmark differs from a broad market index in that the latter does not take into account in its methodology any criteria for alignment with the Paris Agreement on greenhouse gas emission reduction and related exclusions.

Financial Instruments and Investment Restrictions The Sub-fund may also invest in money market instruments, bank deposits (other than deposits at sight) and other eligible liquid assets for treasury purposes and in case of unfavourable market conditions.

The Sub-fund may hold up to 20% of its net assets in ancillary liquid assets (bank deposits at sight, such as cash held in current accounts). Under exceptionally unfavourable market conditions and if justified in the interest of the Shareholders, the Sub-fund may temporarily exceed the aforementioned limit for investment in ancillary liquid assets and other liquid instruments.

The Sub-fund will invest in financial derivative instruments for hedging, liquidity management (including the usage to manage currency and duration exposures in a cost-effective manner) and optimal portfolio management purposes, but also to actively take positions in the global bond, money market, interest rates and currency markets.

In case the Sub-fund uses derivatives for other purposes than duration and/or currency adjustments and/or inflation adjustments, the underlying of such investments shall comply with the investment policy.

The buying or selling of the following exchange traded and over-the-counter derivatives are permitted: bond and FX futures, interest rate swaps and currency forwards. The Sub-fund will not invest into assets with a rating lower than "B-" by at least one of the recognised rating agencies. The Sub-fund will invest in financial derivative instruments for hedging but also to actively take positions in the global bond, money market, interest rates and currency markets.

The Sub-fund may invest up to 10% of its net assets in onshore debt securities issued within the PRC through Bond Connect.

The Sub-fund may not invest more than:

- 20% of its total assets in asset backed securities;
- 10% of its total assets in equities or other participation rights (these holdings may only result from corporate actions and/or debt restructuring and not from direct investments by the Sub-fund) or in other UCIs and/or UCITS that may be managed by an Affiliated Entity;
- 25% of its total assets in convertible bonds (including up to 20% of its total assets in contingent convertible bonds (also "CoCo" bonds); and
- one third of its total assets in money market instruments.

The Sub-fund will not invest directly in:

- equities (with the exception of equities which are received as a result of a corporate action and/or debt

January 2023 353 / 1075

restructuring), or

- swaptions.

Currency

The Sub-fund aims to align the currency exposure of the Sub-fund with the Benchmark including through the use of derivatives.

Profile of the typical Investor

The Sub-fund is suitable for Investors who want their investment to fully contribute to a sustainable objective. It is also suitable for informed and/or experienced Investors wishing to attain defined investment objectives. The Sub-fund does not provide a capital guarantee. The Investor must be able to accept volatility. This Sub-fund is suitable for Investors who can afford to set aside the capital for at least 4-5 years. It can accommodate the investment objective of capital growth, income and/or portfolio diversification.

Please note that such information is provided for reference only and Investors should consider their own circumstances, including without limitation, their own risk tolerance level, financial circumstance, investment objective etc., before making any investment decisions. If in doubt, Investors should seek professional advice.

Risk profile of the Sub-fund

The investments in bonds and debt instruments may involve risks (for example linked to the default of the issuers, downgrading, exchange rates, interest rates, liquidity and inflation). The Sub-fund's investments are subject to market fluctuations. No assurance can, therefore, be given that the Sub-fund's investment objective will be achieved. It cannot be guaranteed either that the value of a Share in the Sub-fund will not fall below its value at the time of acquisition.

The sustainability risk profile can be split into different sustainability risk sources and expressed using five categories, ranging from (1) very low risk till (5) very high risk. The risk classification relates to both the probability and potential negative impact of sustainability risk on the portfolio return. The classification relates to the portfolio only: there is no comparison to any benchmark.

Robeco distinguishes between sustainability risk of companies and governments. For companies, there is a total risk classification, a classification of environmental risks, a classification of social risks, and a classification of governance risk. The classifications are based on a variety of Environmental, Social, and Governance (ESG) issues provided by a third party that is specialized in the assessment of sustainability risks. The classification provides an indication of the probability and potential impact of an ESG event in the period of one year.

Company Risk	Very Low	Low	Medium	High	Very High
Sustainability Risk (Overall)		Χ			
Environmental Risk	Χ				
Social Risk			Χ		
Governance Risk			Χ		

Robeco makes use of a climate risk metric provided by a third party specialized in climate risk. Based on a 1.5-degrees decarbonization pathway, the potential impact of climate transition risk is estimated. This is a reflection of the potential decarbonization costs for the next 80 years, of which the heavy point is estimated to be approximately in 15 years. This impact on return is compared to the market risk profile of the fund and turned into risk classification.

Company Risk	Very Low	Low	Medium	High	Very High
Climate Transition Risk		Χ			

Climate change leads to extreme weather events that may have a negative economic impact on investments. Based on a climate risk model provided by a third party specialized in climate risk, the physical risks that the portfolio is most vulnerable to are assessed. This Sub-fund's primary physical risks are (1) Extreme Heat, (2) Coastal Flooding, and (3) Tropical Cyclone.

January 2023 354 / 1075

Climate risk models are complex and surrounded by a high degree of uncertainty as result of assumptions and availability of data. As result, a change in the methodology may lead to a change in the risk classification. The climate risk model assesses the potential costs for decarbonizing for companies. Active policies and ambitions of companies are not taken into account contrary to the 'ESG' scores that focus on policies and ambitions.

Risk considerations for the Subfund Investors should note that, in addition to the above mentioned risks, the investment strategy and risks inherent to the Sub-fund are not typically encountered in traditional fixed income long only funds. The Sub-fund may use derivatives as part of its investment strategy and such investments are inherently volatile and the Sub-fund could potentially be exposed to additional risks and costs should the market move against it. The Sub-fund may also use derivatives to take short synthetic positions in some investments. Should the value of such investment increase, it will have a negative effect on the Sub-fund's value. In extreme market conditions, the Sub-fund may be faced with the theoretically unlimited losses. Such extreme market conditions could mean that investors could, in certain circumstances, face minimal or no returns, or may even suffer a loss on such investments.

The Sub-fund may invest in mainland China in the CIBM through Bond Connect. Please refer to Section 4 — Risk Considerations for more information of the risks regarding the CIBM and Bond Connect.

The investment risk will be measured using quantitative techniques. The investment risk of using derivatives is also incorporated in these quantitative techniques. For more information regarding e.g. the exposure calculation method, the maximum leverage or the expected levels of leverage as a result of the use of derivatives as well as a brief explanation as to the basis for such calculation, please consult APPENDIX III—RISK MANAGEMENT PROCESS.

Base currency

EUR

Type of Currency Hedged Share Classes (H) Benchmark Hedge

Issue date

9 December 2020

Share Class	Management fee	Service fee	Туре	Performance Fee portion	
Regular share c	lasses				
Class A	1.30%	0.16%	Accumulating	N/A	
Class AH	1.30%	0.16%	Accumulating	N/A	
Class A1	1.30%	0.16%	Distributing	N/A	
Class A1H	1.30%	0.16%	Distributing	N/A	
Class B	0.80%	0.16%	Distributing	N/A	
Class BH	0.80%	0.16%	Distributing	N/A	
Class Bx	0.80%	0.16%	Distributing	N/A	
Class BxH	0.80%	0.16%	Distributing	N/A	
Class D	0.80%	0.16%	Accumulating	N/A	
Class DH	0.80%	0.16%	Accumulating	N/A	
Class D2H	1.50%	0.16%	Accumulating	N/A	
Class D3H	1.50%	0.16%	Distributing	N/A	
Class EH	0.80%	0.16%	Distributing	N/A	
Class M	1.75%	0.16%	Accumulating	N/A	
Class MH	1.75%	0.16%	Accumulating	N/A	
Class M2	2.50%	0.16%	Accumulating	N/A	
Class M2H	2.50%	0.16%	Accumulating	N/A	
Class M3	2.50%	0.16%	Distributing	N/A	
Class M3H	2.50%	0.16%	Distributing	N/A	
Privileged share					
Class C	0.40%	0.16%	Distributing	N/A	
Class CH	0.40%	0.16%	Distributing	N/A	
Class F	0.40%	0.16%	Accumulating	N/A	
Class FH	0.40%	0.16%	Accumulating	N/A	
Class G	0.40%	0.16%	Distributing	N/A	
Class GH	0.40%	0.16%	Distributing	N/A	

January 2023 355 / 1075



Institutional sha	are classes				
Class I	0.40%	0.12%	Accumulating	N/A	
Class IH	0.40%	0.12%	Accumulating	N/A	
Class IBH	0.40%	0.12%	Distributing	N/A	•
Class IEH	0.40%	0.12%	Distributing	N/A	
Class Z	0.00%	0.00%	Accumulating	N/A	
Class ZH	0.00%	0.00%	Accumulating	N/A	

January 2023 356 / 1075

n) RobecoSAM Climate Global Bonds

Investment policy

Objective

The Sub-fund aims to provide long term capital growth while at the same time promoting certain ESG (i.e. Environmental, Social and corporate Governance) characteristics and integrating sustainability risks in the investment process.

Strategy

The Sub-fund invests at least two thirds of its total assets directly or indirectly in worldwide bonds and other marketable debt securities and instruments (which may include short dated fixed or floating rate securities) issued or guaranteed by OECD member states and by companies based in OECD countries.

The Sub-fund promotes environmental and/or social characteristics within the meaning of Article 8 of the Regulation (EU) 2019/2088 of 27 November 2019 on sustainability-related disclosures in the financial sector. The Sub-fund strives for economic results, while at the same time taking into account environmental, social and governance characteristics which are further explained in Appendix VIII.

The Sub-fund is managed against a Benchmark that is consistent with the environmental, social and governance characteristics promoted by the Sub-fund. It aims to align with the Paris Agreement requirements on greenhouse gas emission reduction. For corporate bonds the Benchmark aims to represent the performance of an investment strategy that is aligned with the technical standards for EU Paris Aligned Benchmarks in areas such as exclusions and carbon reduction objectives. For investments in government bonds in the Benchmark, the long term aim is to strive for a 7% year-on-year decarbonization as long as this is realistically feasible and technical standards are not applicable. The Benchmark differs from a broad market index in that the latter does not take into account in its methodology any criteria for alignment with the Paris Agreement on greenhouse gas emission reduction and related exclusions.

Financial Instruments and Investment Restrictions The Sub-fund will invest in financial derivative instruments for hedging and optimal portfolio management purposes but also to actively take positions in the global bond, money market, interest rates and currency markets.

The Sub-fund may also invest in money market instruments, bank deposits (other than deposits at sight) and other eligible liquid assets for treasury purposes and in case of unfavourable market conditions.

The Sub-fund may hold up to 20% of its net assets in ancillary liquid assets (bank deposits at sight, such as cash held in current accounts). Under exceptionally unfavourable market conditions and if justified in the interest of the Shareholders, the Sub-fund may temporarily exceed the aforementioned limit for investment in ancillary liquid assets and other liquid instruments.

In case the Sub-fund uses derivatives for other purposes than duration and/or currency adjustments and/or inflation adjustments, the underlying of such investments shall comply with the investment policy.

The buying or selling of exchange traded and over-the-counter derivatives are permitted, including but not limited to futures (including but not limited to interest rate futures, bond futures, swap note futures), options, swaps (including but not limited to interest rate swaps, credit default swaps ("CDS"), index swaps, CDS basket swaps and cross currency swaps) and currency forwards. The Sub-fund will not invest into assets with a rating lower than "B-" by at least one of the recognised rating agencies.

The Sub-fund may invest up to 15% of its net assets in onshore debt securities issued within the PRC through Bond Connect.

The Sub-fund may not invest more than:

- 20% of its total assets in asset backed securities;
- 10% of its total assets in equities or other participation rights (these holdings may only result from corporate actions and/or debt restructuring and not from direct investments by the Sub-fund) or in other UCIs and/or UCITS that may be managed by an Affiliated Entity;
- 25% of its total assets in convertible bonds (including up to 20% of its total assets in contingent convertible bonds (also "CoCo" bonds); and
- one third of its total assets in money market instruments.

The Sub-fund will not invest directly in:

- equities (with the exception of equities which are received as a result of a corporate action and/or debt

January 2023 357 / 1075

restructuring), or

- swaptions.

Currency

The Sub-fund aims to align the currency exposure of the Sub-fund (excluding active currency positions) with the Benchmark including through the use of derivatives. The Sub-fund may take active currency positions including through the use of derivatives. The active currency positions may cause the Sub-fund to deviate from the weights of the respective currencies in the relevant Benchmark.

Profile of the typical Investor

The Sub-fund is suitable for Investors who seek ESG considerations to be integrated as binding element in the investment process, while still seeking optimum returns. It is also suitable for informed and/or experienced Investors wishing to attain defined investment objectives. The Sub-fund does not provide a capital guarantee. The Investor must be able to accept moderate volatility. The Sub-fund is suitable for Investors who can afford to set aside the capital for at least 2-3 years. It can accommodate the investment objective of capital growth, income and/or portfolio diversification.

Please note that such information is provided for reference only and Investors should consider their own circumstances, including without limitation, their own risk tolerance level, financial circumstance, investment objective etc., before making any investment decisions. If in doubt, Investors should seek professional advice.

Risk profile of the Sub-fund

The investments in bonds and debt instruments may involve risks (for example linked to the default of the issuers, downgrading, exchange rates, interest rates, liquidity and inflation). The Sub-fund's investments are subject to market fluctuations. No assurance can, therefore, be given that the Sub-fund's investment objective will be achieved. It cannot be guaranteed either that the value of a Share in the Sub-fund will not fall below its value at the time of acquisition.

The sustainability risk profile can be split into different sustainability risk sources and expressed using five categories, ranging from (1) very low risk till (5) very high risk. The risk classification relates to both the probability and potential negative impact of sustainability risk on the portfolio return. The classification relates to the portfolio only: there is no comparison to any benchmark.

Robeco distinguishes between sustainability risk of companies and governments. For companies, there is a total risk classification, a classification of environmental risks, a classification of social risks, and a classification of governance risk. The classifications are based on a variety of Environmental, Social, and Governance (ESG) issues provided by a third party that is specialized in the assessment of sustainability risks. The classification provides an indication of the probability and potential impact of an ESG event in the period of one year.

Company Risk	←Lowest			Highest →
Sustainability Risk (Overall)		Χ		
Environmental Risk	Χ			
Social Risk			X	
Governance Risk			Χ	

For investments in government bonds, there is a total sustainability risk classification, a classification of environmental risk, a classification of social risk, and a classification of governance risk. The classifications are based on an internal sustainability risk metric for country sustainability risk. These indicators are based on a fixed set of Environmental, Social, and Governance criteria. The classification provides an indication of the probability and potential impact of at least one year.

Government Risk	←Lowest	Highest →
Sustainability Risk (Overall)	X	
Environmental Risk	Χ	

January 2023 358 / 1075

Social Risk	Х
Governance Risk	Х

Robeco makes use of a climate risk metric provided by a third party specialized in climate risk. Based on a 1.5-degrees decarbonization pathway, the potential impact of climate transition risk is estimated. This is a reflection of the potential decarbonization costs for the next 80 years, of which the heavy point is estimated to be approximately in 15 years. This impact on return is compared to the market risk profile of the fund and turned into risk classification.

Company Risk	←Lowest	Highest →
Climate Transition Risk	Χ	

Climate change leads to extreme weather events that may have a negative economic impact on investments. Based on a climate risk model provided by a third party specialized in climate risk, the physical risks that the portfolio is most vulnerable to are assessed. This Sub-fund's primary physical risks are (1) Extreme Heat, (2) Coastal Flooding, and (3) Tropical Cyclone.

Climate risk models are complex and surrounded by a high degree of uncertainty as result of assumptions and availability of data. As result, a change in the methodology may lead to a change in the risk classification. The climate risk model assesses the potential costs for decarbonizing for companies. Active policies and ambitions of companies are not taken into account contrary to the 'ESG' scores that focus on policies and ambitions.

Risk considerations for the Subfund Investors should note that, in addition to the above mentioned risks, the investment strategy and risks inherent to the Sub-fund are not typically encountered in traditional fixed income long only funds. The Sub-fund may use derivatives as part of its investment strategy and such investments are inherently volatile and the Sub-fund could potentially be exposed to additional risks and costs should the market move against it. The Sub-fund may also use derivatives to take short synthetic positions in some investments. Should the value of such investment increase, it will have a negative effect on the Sub-fund's value. In extreme market conditions, the Sub-fund may be faced with the theoretically unlimited losses. Such extreme market conditions could mean that investors could, in certain circumstances, face minimal or no returns, or may even suffer a loss on such investments.

The Sub-fund may invest in mainland China in the CIBM through Bond Connect. Please refer to Section 4-Risk Considerations for more information of the risks regarding the CIBM and Bond Connect.

The investment risk will be measured using quantitative techniques. The investment risk of using derivatives is also incorporated in these quantitative techniques. For more information regarding e.g. the exposure calculation method, the maximum leverage or the expected levels of leverage as a result of the use of derivatives as well as a brief explanation as to the basis for such calculation, please consult APPENDIX III — RISK MANAGEMENT PROCESS.

Base currency EUR

Type of Currency Hedged Share Classes (H)

Issue date 19 December 2020

Share Class	Management fee	Service fee	Туре	Performance Fee portion		
Regular share classes						
Class A	1.30%	0.16%	Accumulating	N/A	<u>.</u>	
Class AH	1.30%	0.16%	Accumulating	N/A	<u>.</u>	
Class A1	1.30%	0.16%	Distributing	N/A	-	

January 2023 359 / 1075

Class A1H	1.30%	0.16%	Distributing	N/A	
Class B	0.70%	0.16%	Distributing	N/A	
Class BH	0.70%	0.16%	Distributing	N/A	
Class Bx	0.70%	0.16%	Distributing	N/A	
Class BxH	0.70%	0.16%	Distributing	N/A	
Class D	0.70%	0.16%	Accumulating	N/A	
Class DH	0.70%	0.16%	Accumulating	N/A	
Class D2H	1.50%	0.16%	Accumulating	N/A	
Class D3H	1.50%	0.16%	Distributing	N/A	
Class EH	0.70%	0.16%	Distributing	N/A	
Class M	1.75%	0.16%	Accumulating	N/A	
Class MH	1.75%	0.16%	Accumulating	N/A	
Class M2	2.50%	0.16%	Accumulating	N/A	
Class M2H	2.50%	0.16%	Accumulating	N/A	
Class M3	2.50%	0.16%	Distributing	N/A	
Class M3H	2.50%	0.16%	Distributing	N/A	
Privileged share cla	asses				
Class C	0.35%	0.16%	Distributing	N/A	
Class CH	0.35%	0.16%	Distributing	N/A	
Class F	0.35%	0.16%	Accumulating	N/A	
Class FH	0.35%	0.16%	Accumulating	N/A	
Class G	0.35%	0.16%	Distributing	N/A	
Class GH	0.35%	0.16%	Distributing	N/A	
Institutional share	classes				
Class I	0.35%	0.12%	Accumulating	N/A	
Class IH	0.35%	0.12%	Accumulating	N/A	
Class IBH	0.35%	0.12%	Distributing	N/A	
Class IEH	0.35%	0.12%	Distributing	N/A	
Class Z	0.00%	0.00%	Accumulating	N/A	
Class ZH	0.00%	0.00%	Accumulating	N/A	
	. , , , , ,				

January 2023 360 / 1075

o) Robeco Emerging Markets Debt

Investment policy

Objective

The Sub-fund aims to provide long term capital growth, while at the same time promoting certain ESG (i.e. Environmental, Social and corporate Governance) characteristics and integrating sustainability risks in the investment process.

Strategy

The Sub-fund invests at least two-thirds of its total assets in bonds and similar fixed income securities, with a rating in the range of "AAA" to "B-"or equivalent by at least one of the recognized rating agencies (such as Moody's, Standard & Poor's and Fitch), issued by governments of emerging countries or by entities having their registered office or exercising a preponderant part of their economic activities in emerging countries. The investment universe of the Sub-fund comprises both Local currency as well as Hard currency debt.

The Sub-fund promotes environmental and/or social characteristics within the meaning of Article 8 of the Regulation (EU) 2019/2088 of 27 November 2019 on sustainability-related disclosures in the financial sector. The Sub-fund strives for economic results, while at the same time taking into account environmental, social and governance characteristics which are further explained in Appendix VIII.

The Sub-fund is actively managed. The majority of bonds selected will be components of the Benchmark, but bonds outside the Benchmark may be selected too. The Sub-fund can deviate substantially from the weightings of the Benchmark. The Sub-fund aims to outperform the Benchmark over the long run, whilst still controlling relative risk through the applications of limits (on currencies and issuers) to the extent of deviation from the Benchmark. This will consequently limit the deviation of the performance relative to the Benchmark.

The Benchmark is a broad market weighted index that is not consistent with the environmental, social and governance characteristics promoted by the Sub-fund.

Financial Instruments and Investment restrictions Except for a maximum of 10% of its net assets (as permitted by investment restriction I (2) in Appendix II), the Sub-fund will (without limiting the possibility to invest in compliance with its investment policy in assets referred to under investment restrictions I (1) c), d), e) and f)) only invest in transferable securities and money market instruments traded or listed on markets falling under investment restrictions I (1) a) and b).

The Sub-fund may also invest in money market instruments, bank deposits (other than deposits at sight) and other eligible liquid assets for treasury purposes and in case of unfavourable market conditions.

The Sub-fund may hold up to 20% of its net assets in ancillary liquid assets (bank deposits at sight, such as cash held in current accounts). Under exceptionally unfavourable market conditions and if justified in the interest of the Shareholders, the Sub-fund may temporarily exceed the aforementioned limit for investment in ancillary liquid assets and other liquid instruments.

The Sub-fund may invest up to 10% of its net assets in onshore debt securities issued within the PRC through Bond Connect.

The Sub-fund will invest in financial derivative instruments for hedging and optimal portfolio management purposes but also to actively take positions in the global bond, money market and currency markets.

In case the Sub-fund uses derivatives for other purposes than duration and/or currency adjustments and/or inflation adjustments, the underlying of such investments respects the investment policy.

The buying or selling of exchange traded and over-the-counter derivatives are permitted, including but not limited to interest rate futures, bond futures, swap note futures), options, swaps (including but not limited to interest rate swaps, credit default swaps ("CDS"), index swaps, CDS basket swaps and cross currency swaps) and currency forwards.

The investment strategy of the Sub-fund includes investment in bonds and similar fixed income securities issued by emerging countries which are rated below investment grade. Therefore, to make use of the best risk-return investment opportunities, the Sub-fund may invest more than 10% of its net asset value

January 2023 361 / 1075

(with a maximum of 20% of its net asset value) in securities issued and/or guaranteed by a single sovereign issuer with a credit rating below investment grade given the Sub-fund's investment policy as an emerging debt fund and the prevailing market conditions.

The Sub-fund may invest the remaining one third of its total assets in the full spectrum of available securities (e.g. (i) fixed income securities which do not fall within the two-thirds of the Sub-fund's net assets category, as described above, (ii) equities and (iii) derivatives).

The Sub-fund may not invest more than:

- 10% of its total assets in equities or other participation rights (these holdings may only result from corporate actions and/or debt restructuring and not from direct investments by the Sub-fund), or asset backed securities, other UCIs and/or UCITS that may be managed by an Affiliated Entity and/or Shares in Sub-funds of the Company;
- 25% of its total assets in convertible bonds; and
- one third of its total assets in money market instruments.

The Sub-fund may use derivatives extensively for investment purposes as well as for hedging and efficient portfolio management. The Sub-fund does not however use a specific derivatives strategy but will use derivatives for investment purposes in accordance with its investment policies and for efficiently managing the investments of the Sub-fund. The Sub-fund will not invest directly in:

- equities (with the exception of equities which are received as a result of a corporate action and/or debt restructuring),
- swaptions.

Currency

The Sub-fund aims to align the currency exposure of the Sub-fund with the Benchmark including through the use of derivatives.

Profile of the typical Investor

The Sub-fund is suitable for Investors who seek ESG considerations to be integrated as binding element in the investment process, while still seeking optimum returns. It is also suitable for informed and/or experienced Investors wishing to attain defined investment objectives. The Sub-fund does not provide a capital guarantee. The Investor must be able to accept volatility. This Sub-fund is suitable for Investors who can afford to set aside the capital for at least 4-5 years. It can accommodate the investment objective of capital growth, income and/or portfolio diversification.

Please note that such information is provided for reference only and investors should consider their own circumstances, including without limitation, their own risk tolerance level, financial circumstance, investment objective etc., before making any investment decisions. If in doubt, investors should seek professional advice.

Risk profile of the Sub-fund

Investors should consider that for investments in bonds and other marketable debt securities and debt instruments which are rated "BB+" or lower or equivalent by at least one of the recognized rating agencies, the factors giving security to principal and interest can be considered less than adequate over a great length of time.

In emerging and less developed markets the legal, judicial and regulatory infrastructure is still developing and there may be legal uncertainty both for local market participants and their overseas counterparts. Some markets may carry higher risks for investors who should therefore ensure that, before investing, they understand the risks involved and are satisfied that despite the substantial risk of loss of investment, their investment is suitable as part of their portfolio.

Also, the investments in bonds and debt instruments may involve risks (for example linked to the default of the issuers, downgrading, exchange rates, interest rates, liquidity and inflation). The Sub-fund's investments are subject to market fluctuations. No assurance can, therefore, be given that the Sub-fund's investment objective will be achieved. It cannot be guaranteed either that the value of a Share in the Sub-fund will not fall below its value at the time of acquisition.

The sustainability risk profile can be split into different sustainability risk sources and expressed using five categories, ranging from (1) very low risk till (5) very high risk. The risk classification relates to both the probability and potential negative impact of sustainability risk on the portfolio return. The classification relates to the portfolio only: there is no comparison to any benchmark.

January 2023 362 / 1075

Robeco distinguishes between sustainability risk of companies and governments. For companies, there is a total risk classification, a classification of environmental risks, a classification of social risks, and a classification of governance risk. The classifications are based on a variety of Environmental, Social, and Governance (ESG) issues provided by a third party that is specialized in the assessment of sustainability risks. The classification provides an indication of the probability and potential impact of an ESG event in the period of one year.

Company Risk	← Lowest		Highest →
Sustainability Risk (Overa		Χ	
Environmental Risk		Χ	
Social Risk		Χ	
Governance Risk		X	

For investments in government bonds, there is a total sustainability risk classification, a classification of environmental risk, a classification of social risk, and a classification of governance risk. The classifications are based on an internal sustainability risk metric for country sustainability risk. These indicators are based on a fixed set of Environmental, Social, and Governance criteria. The classification provides an indication of the probability and potential impact of at least one year.

Government Risk	←Lowest		Highest →
Sustainability Risk (Overall)		Χ	
Environmental Risk		Χ	
Social Risk		Χ	
Governance Risk		Χ	

Robeco makes use of a climate risk metric provided by a third party specialized in climate risk. Based on a 1.5-degrees decarbonization pathway, the potential impact of climate transition risk is estimated. This is a reflection of the potential decarbonization costs for the next 80 years, of which the heavy point is estimated to be approximately in 15 years. This impact on return is compared to the market risk profile of the fund and turned into risk classification.

Company Risk	← Lowest		Highest →
Climate Transition Risk		Х	

Climate change leads to extreme weather events that may have a negative economic impact on investments. Based on a climate risk model provided by a third party specialized in climate risk, the physical risks that the portfolio is most vulnerable to are assessed. This Sub-fund's primary physical risks are (1) Extreme Heat, (2) Coastal Flooding, and (3) Tropical Cyclone.

Climate risk models are complex and surrounded by a high degree of uncertainty as result of assumptions and availability of data. As result, a change in the methodology may lead to a change in the risk classification. The climate risk model assesses the potential costs for decarbonizing for companies. Active policies and ambitions of companies are not taken into account contrary to the 'ESG' scores that focus on policies and ambitions.

Risk considerations for the Sub-fund

Investors should note that, in addition to the above mentioned risks, the investment strategy and risks inherent to the Sub-fund are not typically encountered in traditional fixed income long only funds. The Sub-fund may use derivatives as part of its investment strategy and such investments are inherently volatile and the Sub-fund could potentially be exposed to additional risks and costs should the market move against it. The Sub-fund may also use derivatives to take short positions in

January 2023 363 / 1075

some investments. Should the value of such investment increase, it will have a negative effect on the Sub-fund's value. In extreme market conditions, the Sub-fund may be faced with theoretically unlimited losses. Such extreme market conditions could mean that investors could, in certain circumstances, face minimal or no returns, or may even suffer a loss on such investments.

Emerging debt securities are by nature relatively less liquid, which may negatively affect the value of the Sub-fund.

The Sub-fund may invest in mainland China in the CIBM through Bond Connect. Please refer to Section 4 Risk Considerations for more information of the risks regarding the CIBM and Bond Connect.

The investment risk will be measured using quantitative techniques. The investment risk of using derivatives is also incorporated in these quantitative techniques. For more information regarding e.g. the exposure calculation method, the maximum leverage or the expected levels of leverage as a result of the use of derivatives as well as a brief explanation as to the basis for such calculation, please consult APPENDIX III — RISK MANAGEMENT PROCESS.

Base currency	USD
Type of Currency Hedged Share Classes (H)	Benchmark Hedge
Issue date	To be determined by the Company

Share Classes	Management fee	Service fee	Туре	Performance Fee	
Regular share classes				portion	
Class A	2.50%	0.16%	Accumulating	N/A	
Class AH	2.50%	0.16%	Accumulating	N/A	
Class A1	2.50%	0.16%	Distributing	N/A	
Class A1H	2.50%	0.16%	Distributing	N/A	
Class B	1.20%	0.16%	Distributing	N/A	
Class BH	1.20%	0.16%	Distributing	N/A	
Class Bx	1.20%	0.16%	Distributing	N/A	
Class D	1.20%	0.16%	Accumulating	N/A	
Class DH	1.20%	0.16%	Accumulating	N/A	
Class D2	1.50%	0.16%	Accumulating	N/A	
Class D2H	1.50%	0.16%	Accumulating	N/A	
Class D3	1.50%	0.16%	Distributina	N/A	
Class D3H	1.50%	0.16%	Distributing	N/A	
Class E	1.20%	0.16%	Distributing	N/A	
Class EH	1.20%	0.16%	Distributing	N/A	
Class M	1.75%	0.16%	Accumulating	N/A	
Class MH	1.75%	0.16%	Accumulating	N/A	
Class M2	2.50%	0.16%	Accumulating	N/A	
Class M2H	2.50%	0.16%	Accumulating	N/A	
Class M3	2.50%	0.16%	Distributing	N/A	
Class M3H	2.50%	0.16%	Distributing	N/A	
Privileged share classes					
Class C	0.60%	0.16%	Distributing	N/A	
Class CH	0.60%	0.16%	Distributing	N/A	
Class Cx	0.60%	0.16%	Distributing	N/A	
Class CxH	0.60%	0.16%	Distributing	N/A	
Class F	0.60%	0.16%	Accumulating	N/A	
Class FH	0.60%	0.16%	Accumulating	N/A	
Class G	0.60%	0.16%	Distributing	N/A	

January 2023 364 / 1075

Class GH	0.60%	0.16%	Distributing	N/A	
Class S	0.60%	0.16%	Accumulating	N/A	
Class SH	0.60%	0.16%	Accumulating	N/A	
Class X	0.60%	0.16%	Accumulating	N/A	
Class XH	0.60%	0.16%	Accumulating	N/A	
Institutional share cla	asses		-		
Class I	0.60%	0.12%	Accumulating	N/A	
Class IH	0.60%	0.12%	Accumulating	N/A	
Class IB	0.60%	0.12%	Distributing	N/A	
Class IBx	0.60%	0.12%	Distributing	N/A	
Class IBH	0.60%	0.12%	Distributing	N/A	
Class IBxH	0.60%	0.12%	Distributing	N/A	
Class IE	0.60%	0.12%	Distributing	N/A	
Class IEH	0.60%	0.12%	Distributing	N/A	
Class Y	0.60%	0.12%	Accumulating	N/A	
Class YH	0.60%	0.12%	Accumulating	N/A	
Class Z	0.00%	0.00%	Accumulating	N/A	
Class ZH	0.00%	0.00%	Accumulating	N/A	
Class ZB	0.00%	0.00%	Distributing	N/A	
Class ZBH	0.00%	0.00%	Distributing	N/A	

See Section 3.1 for a more detailed description of all Fees and Expenses.

January 2023 365 / 1075

p) RobecoSAM QI Global SDG & Climate Multi-Factor Credits

Investment policy

Objective

The Sub-fund has as its sustainable investment objectives to advance the United Nations Sustainable Development Goals (UN SDGs) by investing in companies whose business models and operational practices are aligned with targets defined by the 17 UN SDGs, and to contribute to keeping the maximum global temperature rise well-below 2°C by reducing the carbon footprint of the portfolio in line with the Solactive Paris Aligned Global Corporate Index. The Sub-fund also aims to provide long term capital growth and to integrate ESG (i.e. Environmental, Social and corporate Governance) while at the same time integrating sustainability risks in the investment process.

Strategy

The Sub-fund invests systematically in predominantly investment grade credits and focuses on offering exposure to a number of quantitative strategies in a diversified way, such as, but not limited to, a strategy focusing on bonds with a low level of expected risk (Low volatility); a strategy focusing on bonds with an attractive valuation (Value) and a strategy focusing on bonds of companies with a medium term attractive performance trend (Momentum).

The Sub-fund invests at least two-thirds of its total assets in non-government bonds and similar nongovernment fixed income securities from all around the world with a minimal rating of "BBB-" or equivalent by at least one of the recognized rating agencies. The Sub-fund may not invest in bonds and similar fixed income securities with a rating below "BB-".

The Sub-fund has sustainable investment as its objective, within the meaning of Article 9 of the Regulation (EU) 2019/2088 of 27 November 2019 on sustainability-related disclosures in the financial sector. The Subfund takes explicitly into account the contribution of a company to the UN SDGs. The portfolio is built on the basis of the eligible investment universe and an internally developed SDG framework for mapping and measuring SDG contributions, about which more information can be obtained via the website www.robeco.com/si. The Sub-fund strives for economic results, while at the same time pursuing the objective to reduce the carbon footprint of the portfolio. The Sub-fund also takes into account environmental, social and governance characteristics which are further explained in Appendix VIII.

The Sub-fund is actively managed against a Benchmark that is consistent with the sustainable investment objectives pursued by the Sub-fund. It aims to align with the Paris Agreement requirements on greenhouse gas emission reduction. For corporate bonds the Benchmark aims to represent the performance of an investment strategy that is aligned with the technical standards for EU Paris Aligned Benchmarks in areas such as exclusions and carbon reduction objectives. The Benchmark differs from a broad market index in that the latter does not take into account in its methodology any criteria for alignment with the Paris Agreement on greenhouse gas emission reduction and related exclusions.

Financial instruments and Investment Restrictions The Sub-fund will invest in financial derivative instruments for hedging and liquidity portfolio management purposes. This includes the usage of derivatives to manage currency and duration exposures in a cost-effective manner.

The buying or selling of the following exchange traded and over-the-counter derivatives are permitted: bond and FX futures, interest rate swaps and currency forwards. The Sub-fund will invest in financial derivative instruments for hedging and optimal portfolio management purposes.

The Sub-fund may also invest in money market instruments, bank deposits (other than deposits at sight) and other eligible liquid assets for treasury purposes and in case of unfavourable market conditions.

The Sub-fund may hold up to 20% of its net assets in ancillary liquid assets (bank deposits at sight, such as cash held in current accounts). Under exceptionally unfavourable market conditions and if justified in the interest of the Shareholders, the Sub-fund may temporarily exceed the aforementioned limit for investment in ancillary liquid assets and other liquid instruments.

The Sub-fund may not invest more than:

- 10% of its total assets in equities or other participation rights (these holdings may only result from corporate actions and/or debt restructuring and not from direct investments by the Sub-fund) or in other UCIs and/or UCITS that may be managed by an Affiliated Entity;
- 10% of its total assets in convertible bonds; and

January 2023 366 / 1075

- one third of its total assets in money market instruments.

The Sub-fund will not invest directly in:

- equities (with the exception of equities which are received as a result of a corporate action and/or debt restructuring), or
- options, or
- swaptions.

Currency

The Sub-fund aims to align the currency exposure of the Sub-fund with the Benchmark including through the use of derivatives.

Profile of the typical Investor

The Sub-fund is suitable for Investors who want their investment to fully contribute to a sustainable objective. It is also suitable for informed and/or experienced Investors wishing to attain defined investment objectives. The Sub-fund does not provide a capital guarantee. The Investor must be able to accept volatility. This Sub-fund is suitable for Investors who can afford to set aside the capital for at least 4-5 years. It can accommodate the investment objective of capital growth, income and/or portfolio diversification.

Please note that such information is provided for reference only and Investors should consider their own circumstances, including without limitation, their own risk tolerance level, financial circumstance, investment objective etc., before making any investment decisions. If in doubt, Investors should seek professional advice.

Risk profile of the Sub-fund

The investments in bonds and debt instruments may involve risks (for example linked to the default of the issuers, downgrading, exchange rates, interest rates, liquidity and inflation). The Sub-fund's investments are subject to market fluctuations. No assurance can, therefore, be given that the Sub-fund's investment objective will be achieved. It cannot be guaranteed either that the value of a Share in the Sub-fund will not fall below its value at the time of acquisition.

The sustainability risk profile can be split into different sustainability risk sources and expressed using five categories, ranging from (1) very low risk till (5) very high risk. The risk classification relates to both the probability and potential negative impact of sustainability risk on the portfolio return. The classification relates to the portfolio only: there is no comparison to any benchmark.

Robeco distinguishes between sustainability risk of companies and governments. For companies, there is a total risk classification, a classification of environmental risks, a classification of social risks, and a classification of governance risk. The classifications are based on a variety of Environmental, Social, and Governance (ESG) issues provided by a third party that is specialized in the assessment of sustainability risks. The classification provides an indication of the probability and potential impact of an ESG event in the period of one year.

Company Risk	← Lowest			Highest →
Sustainability Risk (Overall)		Χ		
Environmental Risk	Χ			
Social Risk			Χ	
Governance Risk		Χ		

Robeco makes use of a climate risk metric provided by a third party specialized in climate risk. Based on a 1.5-degrees decarbonization pathway, the potential impact of climate transition risk is estimated. This is a reflection of the potential decarbonization costs for the next 80 years, of which the heavy point is estimated to be approximately in 15 years. This impact on return is compared to the market risk profile of the fund and turned into risk classification.

Company Risk	← Lowest	Highest →
Climate Transition Risk	Х	

January 2023 367 / 1075

Climate change leads to extreme weather events that may have a negative economic impact on investments. Based on a climate risk model provided by a third party specialized in climate risk, the physical risks that the portfolio is most vulnerable to are assessed. This Sub-fund's primary physical risks are (1) Extreme Heat, (2) Coastal Flooding, and (3) Tropical Cyclone.

Climate risk models are complex and surrounded by a high degree of uncertainty as result of assumptions and availability of data. As result, a change in the methodology may lead to a change in the risk classification. The climate risk model assesses the potential costs for decarbonizing for companies. Active policies and ambitions of companies are not taken into account contrary to the 'ESG' scores that focus on policies and ambitions.

Risk considerations for the Subfund Investors should note that, in addition to the above mentioned risks, the investment strategy and risks inherent to the Sub-fund are not typically encountered in traditional fixed income long only funds. The Sub-fund may use derivatives as part of its investment strategy and such investments are inherently volatile and the Sub-fund could potentially be exposed to additional risks and costs should the market move against it. The Sub-fund may also use derivatives to take short positions in some investments. Should the value of such investment increase, it will have a negative effect on the Sub-fund's value. In extreme market conditions, the Sub-fund may be faced with the theoretically unlimited losses. Such extreme market conditions could mean that Investors could, in certain circumstances, face minimal or no returns, or may even suffer a loss on such investments.

The investment risk will be measured using quantitative techniques. The investment risk of using derivatives is also incorporated in these quantitative techniques. For more information regarding e.g. the exposure calculation method, the maximum leverage or the expected levels of leverage as a result of the use of derivatives as well as a brief explanation as to the basis for such calculation, please consult APPENDIX III — RISK MANAGEMENT PROCESS.

Base currency

EUR

Type of Currency Hedged Share Classes (H)

Benchmark Hedge

Issue date

24 May 2022

Share Classes	Management fee	Service fee	Туре	Performance Fee portion	
Regular share classes				·	
Class A	1.30%	0.16%	Accumulating	N/A	
Class AH	1.30%	0.16%	Accumulating	N/A	
Class A1	1.30%	0.16%	Distributing	N/A	
Class A1H	1.30%	0.16%	Distributing	N/A	
Class B	0.60%	0.16%	Distributing	N/A	
Class BH	0.60%	0.16%	Distributing	N/A	
Class Bx	0.60%	0.16%	Distributing	N/A	
Class BxH	0.60%	0.16%	Distributing	N/A	
Class D	0.60%	0.16%	Accumulating	N/A	
Class DH	0.60%	0.16%	Accumulating	N/A	
Class D2	1.50%	0.16%	Accumulating	N/A	
Class D2H	1.50%	0.16%	Accumulating	N/A	
Class D3	1.50%	0.16%	Distributing	N/A	
Class D3H	1.50%	0.16%	Distributing	N/A	
Class E	0.60%	0.16%	Distributing	N/A	
Class EH	0.60%	0.16%	Distributing	N/A	
Class M	1.75%	0.16%	Accumulating	N/A	
Class MH	1.75%	0.16%	Accumulating	N/A	
Class M2	2.50%	0.16%	Accumulating	N/A	
Class M2H	2.50%	0.16%	Accumulating	N/A	
Class M3	2.50%	0.16%	Distributing	N/A	
Class M3H	2.50%	0.16%	Distributing	N/A	

January 2023 368 / 1075

Privileged share class	sses				
Class C	0.30%	0.16%	Distributing	N/A	
Class CH	0.30%	0.16%	Distributing	N/A	
Class Cx	0.30%	0.16%	Distributing	N/A	
Class CxH	0.30%	0.16%	Distributing	N/A	
Class F	0.30%	0.16%	Accumulating	N/A	
Class FH	0.30%	0.16%	Accumulating	N/A	
Class G	0.30%	0.16%	Distributing	N/A	
Class GH	0.30%	0.16%	Distributing	N/A	
Class S	0.30%	0.16%	Accumulating	N/A	
Class SH	0.30%	0.16%	Accumulating	N/A	
Class X	0.30%	0.16%	Accumulating	N/A	
Class XH	0.30%	0.16%	Accumulating	N/A	
Institutional share c	lasses				
Class I	0.30%	0.12%	Accumulating	N/A	
Class IB	0.30%	0.12%	Distributing	N/A	
Class IBx	0.30%	0.12%	Distributing	N/A	
Class IBH	0.30%	0.12%	Distributing	N/A	
Class IBxH	0.30%	0.12%	Distributing	N/A	
Class IH	0.30%	0.12%	Accumulating	N/A	
Class IE	0.30%	0.12%	Distributing	N/A	
Class IEH	0.30%	0.12%	Distributing	N/A	
Class IM	0.40%	0.12%	Accumulating	N/A	
Class IMH	0.40%	0.12%	Accumulating	N/A	
Class Y	0.30%	0.12%	Accumulating	N/A	
Class YH	0.30%	0.12%	Accumulating	N/A	
Class Z	0.00%	0.00%	Accumulating	N/A	
Class ZH	0.00%	0.00%	Accumulating	N/A	
Class ZB	0.00%	0.00%	Distributing	N/A	
Class ZBH	0.00%	0.00%	Distributing	N/A	

See Section 3.1 for a more detailed description of all Fees and Expenses.

January 2023 369 / 1075

q) Robeco Sustainable Emerging Credits

Investment policy

Objective

The Sub-fund aims to provide long term capital growth while at the same time promoting certain ESG (i.e. Environmental, Social and corporate Governance) characteristics and integrating sustainability risks in the investment process.

Strategy

The Sub-fund invests at least two-thirds of its total assets in bonds (which may include contingent convertible bonds (also "CoCo" bonds)), asset backed securities and similar fixed income securities issued by entities incorporated or exercising a preponderant part of their economic activities in Emerging Countries. The investment universe of the Sub-fund comprises both Local currency as well as Hard currency debt.

The Sub-fund promotes environmental and/or social characteristics, within the meaning of Article 8 of the Regulation (EU) 2019/2088 of 27 November 2019 on sustainability-related disclosures in the financial sector. The Sub-fund takes explicitly into account the contribution of a company to the United Nations Sustainable Development Goals (SDG). The Sub-fund strives for economic results, while at the same time taking into account environmental, social and governance characteristics which are further explained in Appendix VIII.

The Sub-fund is actively managed. The majority of bonds selected will be components of the Benchmark, but bonds outside the Benchmark may be selected too. The Sub-fund can deviate substantially from the weightings of the Benchmark. The Sub-fund aims to outperform the Benchmark over the long run, whilst still controlling relative risk through the applications of limits (on currencies and issuers) to the extent of deviation from the Benchmark. This will consequently limit the deviation of the performance relative to the Benchmark.

The Benchmark is a broad market weighted index that is not consistent with the environmental, social and governance characteristics promoted by the Sub-fund.

Financial instruments and Investment Restrictions

Except for a maximum of 10% of its net assets (as permitted by investment restriction I (2) in Appendix II), the Sub-fund will (without limiting the possibility to invest in compliance with its investment policy in assets referred to under investment restrictions I (1) c), d), e) and f)) only invest in transferable securities and money market instruments traded or listed on markets falling under investment restrictions I (1) a) and b).

The Sub-fund may also invest in money market instruments, bank deposits (other than deposits at sight) and other eligible liquid assets for treasury purposes and in case of unfavourable market conditions.

The Sub-fund may hold up to 20% of its net assets in ancillary liquid assets (bank deposits at sight, such as cash held in current accounts). Under exceptionally unfavourable market conditions and if justified in the interest of the Shareholders, the Sub-fund may temporarily exceed the aforementioned limit for investment in ancillary liquid assets and other liquid instruments.

The Sub-fund may invest up to 10% of its net assets in onshore debt securities issued within the PRC through Bond Connect.

The Sub-fund will invest in financial derivative instruments for hedging and optimal portfolio management purposes but also to actively take positions in the global bond, money market and currency markets.

In case the Sub-fund uses derivatives for other purposes than duration and/or currency adjustments and/or inflation adjustments, the underlying of such investments respects the investment policy.

The buying or selling of exchange traded and over-the-counter derivatives are permitted, including but not limited to futures (including but not limited to interest rate futures, bond futures, swap note futures), options, swaps (including but not limited to interest rate swaps, credit default swaps ("CDS"), index swaps, CDS basket swaps and cross currency swaps) and currency forwards.

The Sub-fund may not invest more than:

- 20% of its total assets in asset backed securities;
- 10% of its total assets in equities or other participation rights (these holdings may only result from corporate actions and/or debt restructuring and not from direct investments by the Sub-fund), or in other UCIs and/or UCITS that may be managed by an Affiliated Entity;
- 25% of its total assets in convertible bonds (including up to 20% of its total assets in contingent

January 2023 370 / 1075



convertible bonds (also "CoCo" bonds); and

one third of its total assets in money market instruments.

The Sub-fund may use derivatives extensively for investment purposes as well as for hedging and efficient portfolio management. The Sub-fund does not however use a specific derivatives strategy but will use derivatives for investment purposes in accordance with its investment policies and for efficiently managing the investments of the Sub-fund.

The Sub-fund will not invest directly in:

- equities (with the exception of equities which are received as a result of a corporate action and/or debt restructuring), or
- swaptions.

Currency

The Sub-fund aims to align the currency exposure of the Sub-fund with the Benchmark including through the use of derivatives.

Profile of the typical Investor

The Sub-fund is suitable for Investors who seek ESG considerations to be integrated as binding element in the investment process, while still seeking optimum returns. It is also suitable for informed and/or experienced Investors wishing to attain defined investment objectives. The Sub-fund does not provide a capital guarantee. The Investor must be able to accept volatility. This Sub-fund is suitable for Investors who can afford to set aside the capital for at least 4-5 years. It can accommodate the investment objective of capital growth, income and/or portfolio diversification.

Please note that such information is provided for reference only and Investors should consider their own circumstances, including without limitation, their own risk tolerance level, financial circumstance, investment objective etc., before making any investment decisions. If in doubt, Investors should seek professional advice.

Risk profile of the Sub-fund

Investors should consider that for investments in bonds and other marketable debt securities and debt instruments which are rated "BB+" or lower or equivalent by at least one of the recognized rating agencies, the factors giving security to principal and interest can be considered less than adequate over a great length of time.

In emerging and less developed markets the legal, judicial and regulatory infrastructure is still developing and there may be legal uncertainty both for local market participants and their overseas counterparts. Some markets may carry higher risks for Investors who should therefore ensure that, before investing, they understand the risks involved and are satisfied that despite the substantial risk of loss of investment, their investment is suitable as part of their portfolio.

Also, the investments in bonds and debt instruments may involve risks (for example linked to the default of the issuers, downgrading, exchange rates, interest rates, liquidity and inflation). The Sub-fund's investments are subject to market fluctuations. No assurance can, therefore, be given that the Sub-fund's investment objective will be achieved. It cannot be guaranteed either that the value of a Share in the Sub-fund will not fall below its value at the time of acquisition.

The sustainability risk profile can be split into different sustainability risk sources and expressed using five categories, ranging from (1) very low risk till (5) very high risk. The risk classification relates to both the probability and potential negative impact of sustainability risk on the portfolio return. The classification relates to the portfolio only: there is no comparison to any benchmark.

Robeco distinguishes between sustainability risk of companies and governments. For companies, there is a total risk classification, a classification of environmental risks, a classification of social risks, and a classification of governance risk. The classifications are based on a variety of Environmental, Social, and Governance (ESG) issues provided by a third party that is specialized in the assessment of sustainability risks. The classification provides an indication of the probability and potential impact of an ESG event in the period of one year.

Company Risk	Very Low	Low	Medium	High	Very High
Sustainability Risk (Overall)			Χ		
Environmental Risk		Χ			

January 2023 371 / 1075

Social Risk	X
Governance Risk	Х

Robeco makes use of a climate risk metric provided by a third party specialized in climate risk. Based on a 1.5-degrees decarbonization pathway, the potential impact of climate transition risk is estimated. This is a reflection of the potential decarbonization costs for the next 80 years, of which the heavy point is estimated to be approximately in 15 years. This impact on return is compared to the market risk profile of the fund and turned into risk classification.

Company Risk	Very Low	Low	Medium	High	Very High
Climate Transition Risk					Χ

Climate change leads to extreme weather events that may have a negative economic impact on investments. Based on a climate risk model provided by a third party specialized in climate risk, the physical risks that the portfolio is most vulnerable to are assessed. This Sub-fund's primary physical risks are (1) Extreme Heat, (2) Coastal Flooding, and (3) Extreme Precipitation.

Climate risk models are complex and surrounded by a high degree of uncertainty as result of assumptions and availability of data. As result, a change in the methodology may lead to a change in the risk classification. The climate risk model assesses the potential costs for decarbonizing for companies. Active policies and ambitions of companies are not taken into account contrary to the 'ESG' scores that focus on policies and ambitions.

Risk considerations for the Subfund Investors should note that, in addition to the above mentioned risks, the investment strategy and risks inherent to the Sub-fund are not typically encountered in traditional fixed income long only funds. The Sub-fund may use derivatives as part of its investment strategy and such investments are inherently volatile and the Sub-fund could potentially be exposed to additional risks and costs should the market move against it. The Sub-fund may also use derivatives to take short positions in some investments. Should the value of such investment increase, it will have a negative effect on the Subfund's value. In extreme market conditions, the Sub-fund may be faced with the theoretically unlimited losses. Such extreme market conditions could mean that Investors could, in certain circumstances, face minimal or no returns, or may even suffer a loss on such investments.

Emerging debt securities are by nature relatively less liquid, which may negatively affect the value of the Sub-fund.

The Sub-fund may invest in mainland China in the CIBM through Bond Connect. Please refer to Section 4—Risk Considerations for more information of the risks regarding the CIBM and Bond Connect.

The investment risk will be measured using quantitative techniques. The investment risk of using derivatives is also incorporated in these quantitative techniques. For more information regarding e.g. the exposure calculation method, the maximum leverage or the expected levels of leverage as a result of the use of derivatives as well as a brief explanation as to the basis for such calculation, please consult APPENDIX III — RISK MANAGEMENT PROCESS.

Base currency	USD
Type of Currency Hedged Share Classes (H)	NAV Hedge
Issue date	4 June 2014

January 2023 372 / 1075

Share Classes	Management fee	Service fee	Туре	Performance	
	O		,	Fee portion	
Regular share classes	S				
Class A	1.30%	0.16%	Accumulating	N/A	
Class AH	1.30%	0.16%	Accumulating	N/A	
Class A1	1.30%	0.16%	Distributing	N/A	
Class A1H	1.30%	0.16%	Distributing	N/A	
Class B	1.20%	0.16%	Distributing	N/A	
Class BH	1.20%	0.16%	Distributing	N/A	
Class Bx	1.20%	0.16%	Distributing	N/A	
Class BxH	1.20%	0.16%	Distributing	N/A	
Class D	1.20%	0.16%	Accumulating	N/A	
Class DH	1.20%	0.16%	Accumulating	N/A	
Class D2	1.50%	0.16%	Accumulating	N/A	
Class D2H	1.50%	0.16%	Accumulating	N/A	
Class D3	1.50%	0.16%	Distributing	N/A	
Class D3H	1.50%	0.16%	Distributing	N/A	
Class E	1.20%	0.16%	Distributing	N/A	
Class EH	1.20%	0.16%	Distributing	N/A	
Class M	1.75%	0.16%	Accumulating	N/A	
Class MH	1.75%	0.16%	Accumulating	N/A	
Class M2	2.50%	0.16%	Accumulating	N/A	
Class M2H	2.50%	0.16%	Accumulating	N/A	
Class M3	2.50%	0.16%	Distributing	N/A	
Class M3H	2.50%	0.16%	Distributing	N/A	
Privileged share class	ses				
Class C	0.60%	0.16%	Distributing	N/A	
Class CH	0.60%	0.16%	Distributing	N/A	
Class Cx	0.60%	0.16%	Distributing	N/A	
Class CxH	0.60%	0.16%	Distributing	N/A	
Class F	0.60%	0.16%	Accumulating	N/A	
Class FH	0.60%	0.16%	Accumulating	N/A	
Class G	0.60%	0.16%	Distributing	N/A	
Class GH	0.60%	0.16%	Distributing	N/A	
Class S	0.60%	0.16%	Accumulating	N/A	
Class SH	0.60%	0.16%	Accumulating	N/A	
Class SE	0.60%	0.16%	Distributing	N/A	
Class SEH	0.60%	0.16%	Distributing	N/A	
Institutional share cl					
Class I	0.60%	0.12%	Accumulating	N/A	
Class IH	0.60%	0.12%	Accumulating	N/A	
Class IB	0.60%	0.12%	Distributing	N/A	
Class IBx	0.60%	0.12%	Distributing	N/A	
Class IBH	0.60%	0.12%	Distributing	N/A	
Class IBxH	0.60%	0.12%	Distributing	N/A	
Class IE	0.60%	0.12%	Distributing	N/A	
Class IEH	0.60%	0.12%	Distributing	N/A	
Class Z	0.00%	0.00%	Accumulating	N/A	
Class Z2	0.00%	0.00%	Accumulating	N/A	
Class ZH	0.00%	0.00%	Accumulating	N/A	
Class Z2H	0.00%	0.00%	Accumulating	N/A	
Class ZB	0.00%	0.00%	Distributing	N/A	
Class ZBH	0.00%	0.00%	Distributing	N/A	

See Section 3.1 for a more detailed description of all Fees and Expenses.

January 2023 373 / 1075

p) Robeco Global Inflation Linked Bonds

Investment policy

Objective

The Sub-fund aims to provide long term capital growth while at the same time promoting certain ESG (i.e. Environmental, Social and corporate Governance) characteristics and integrating sustainability risks in the investment process.

Strategy

The Sub-fund invests at least two thirds of its total assets in inflation-linked government bonds and other marketable inflation-linked securities and instruments of issuers from any member State of the OECD or (supranational) issuers guaranteed by one or more member States of the OECD.

The Sub-fund promotes environmental and/or social characteristics within the meaning of Article 8 of the Regulation (EU) 2019/2088 of 27 November 2019 on sustainability-related disclosures in the financial sector. The Sub-fund strives for economic results, while at the same time taking into account environmental, social and governance characteristics which are further explained in Appendix VIII.

The Sub-fund is actively managed. The majority of bonds selected will be components of the Benchmark, but bonds outside the Benchmark may be selected too. The Sub-fund can deviate substantially from the weightings of the Benchmark. The Sub-fund aims to outperform the Benchmark over the long run, whilst still controlling relative risk through the applications of limits (on currencies) to the extent of deviation from the Benchmark. This will consequently limit the deviation of the performance relative to the Benchmark.

The Benchmark is a broad market weighted index that is not consistent with the environmental, social and governance characteristics promoted by the Sub-fund.

Financial instruments and Investment restrictions

The Sub-fund may also invest in money market instruments, bank deposits (other than deposits at sight) and other eligible liquid assets for treasury purposes and in case of unfavourable market conditions.

The Sub-fund may hold up to 20% of its net assets in ancillary liquid assets (bank deposits at sight, such as cash held in current accounts). Under exceptionally unfavourable market conditions and if justified in the interest of the Shareholders, the Sub-fund may temporarily exceed the aforementioned limit for investment in ancillary liquid assets and other liquid instruments.

The Sub-fund will invest in financial derivative instruments for hedging and optimal portfolio management purposes but also to actively take positions in the global bond, money market and currency markets.

In case the Sub-fund uses derivatives for other purposes than duration and/or currency adjustments and/or inflation adjustments, the underlying of such investments respects the investment policy.

The buying or selling of exchange traded and over-the-counter derivatives are permitted, including but not limited to futures (interest rate futures, bond futures), swaps (interest rate swaps, credit default swaps ("CDS"), index swaps, CDS basket swaps and cross currency swaps), currency forwards and options (credit index options and bond future options).

The Sub-fund may not invest more than:

- 20% of its total assets in asset backed securities;
- 10% of its total assets in equities or other participation rights (these holdings may only result from corporate actions and/or debt restructuring and not from direct investments by the Sub-fund) or in other UCIs and/or UCITS that may be managed by an Affiliated Entity; and
- one third of its total assets in money market instruments.

The Sub-fund will not invest directly in:

- equities (with the exception of equities which are received as a result of a corporate action and/or debt restructuring), or
- swaptions.

The Sub-fund may use derivatives extensively for investment purposes as well as for hedging and efficient portfolio management. The Sub-fund does not however use a specific derivatives strategy but will use derivatives for investment purposes in accordance with its investment policy and for efficiently managing the investments of the Sub-fund.

January 2023 374 / 1075

Currency

The Sub-fund aims to align its currency exposure (excluding active currency positions) with the Benchmark including through the use of derivatives. The Sub-fund may take active currency positions including through the use of derivatives. The active currency positions may cause the Sub-fund to deviate from the weights of the respective currencies in the relevant Benchmark.

Profile of the typical Investor

The Sub-fund is suitable for Investors who seek ESG considerations to be integrated as binding element in the investment process, while still seeking optimum returns. It is also suitable for informed and/or experienced Investors wishing to attain defined investment objectives. The Sub-fund does not provide a capital guarantee. The Investor must be able to accept moderate volatility. The Sub-fund is suitable for Investors who can afford to set aside the capital for at least 2-3 years. It can accommodate the investment objective of capital growth, income and/or portfolio diversification. Please note that such information is provided for reference only and Investors should consider their own circumstances, including without limitation, their own risk tolerance level, financial circumstance, investment objective etc., before making any investment decisions. If in doubt, Investors should seek professional advice.

Risk profile of the Sub-fund

The investments in bonds and debt instruments may involve risks (for example linked to the default of the issuers, downgrading, exchange rates, interest rates, liquidity and inflation). The Sub-fund's investments are subject to market fluctuations. No assurance can, therefore, be given that the Sub-fund's investment objective will be achieved. It cannot be guaranteed either that the value of a Share in the Sub-fund will not fall below its value at the time of acquisition.

The sustainability risk profile can be split into different sustainability risk sources and expressed using five categories, ranging from (1) very low risk till (5) very high risk. The risk classification relates to both the probability and potential negative impact of sustainability risk on the portfolio return. The classification relates to the portfolio only: there is no comparison to any benchmark.

Robeco distinguishes between sustainability risk of companies and governments. For companies, there is a total risk classification, a classification of environmental risks, a classification of social risks, and a classification of governance risk. The classifications are based on a variety of Environmental, Social, and Governance (ESG) issues provided by a third party that is specialized in the assessment of sustainability risks. The classification provides an indication of the probability and potential impact of an ESG event in the period of one year.

Company Risk	←Lowest	Highest →
Sustainability Risk (Overall)	Χ	
Environmental Risk	Χ	
Social Risk	Χ	
Governance Risk	Χ	

For investments in government bonds, there is a total sustainability risk classification, a classification of environmental risk, a classification of social risk, and a classification of governance risk. The classifications are based on an internal sustainability risk metric for country sustainability risk. These indicators are based on a fixed set of Environmental, Social, and Governance criteria. The classification provides an indication of the probability and potential impact of at least one year.

Government Risk	←Lowest	Highest →
Sustainability Risk (Overall)	Χ	
Environmental Risk	Χ	
Social Risk	Χ	
Governance Risk	Χ	

Climate risk models are complex and surrounded by a high degree of uncertainty as result of assumptions and availability of data. As result, a change in the methodology may lead to a change in the risk classification. The climate risk model assesses the potential costs for decarbonizing for companies. Active

January 2023 375 / 1075

policies and ambitions of companies are not taken into account contrary to the 'ESG' scores that focus on policies and ambitions.

Risk considerations for the Subfund Investors should note that, in addition to the above mentioned risks, the investment strategy and risks inherent to the Sub-fund are not typically encountered in traditional fixed income long only funds. The Sub-fund uses cash, cash equivalents and derivatives as part of its investment strategy and such investments are inherently volatile and the Sub-fund is exposed to additional risks (e.g. counterparty risk and risks subject to the use of derivatives) and costs should the market move against it. The Sub-fund may also use derivatives to take short positions in some investments. Should the value of such investment increase, it will have a negative effect on the Sub-fund's value. In extreme market conditions, the Sub-fund may be faced with the theoretically unlimited losses. Such extreme market conditions could mean that Investors could, in certain circumstances, face minimal or no returns, or may even suffer a loss on such investments.

The investment risk will be measured using quantitative techniques. The investment risk of using derivatives is also incorporated in these quantitative techniques. For more information regarding e.g. the exposure calculation method, the maximum leverage or the expected levels of leverage as a result of the use of derivatives as well as a brief explanation as to the basis for such calculation, please consult APPENDIX III — RISK MANAGEMENT PROCESS.

Base currency

EUR

Type of Currency Hedged Share Classes (H) Benchmark Hedge

Issue date

To be determined by the Company

Share Classes	Management fee	Service fee	Туре	Performance Fee portion
Regular share cla	isses			
Class B	0.60%	0.16%	Distributing	N/A
Class BH	0.60%	0.16%	Distributing	N/A
Class D	0.60%	0.16%	Accumulating	N/A
Class DH	0.60%	0.16%	Accumulating	N/A
Class E	0.60%	0.16%	Distributing	N/A
Class EH	0.60%	0.16%	Distributing	N/A
Class M	2.50%	0.16%	Accumulating	N/A
Class MH	2.50%	0.16%	Accumulating	N/A
Class MB	2.50%	0.16%	Distributing	N/A
Class MBH	2.50%	0.16%	Accumulating	N/A
Class M2	2.50%	0.16%	Accumulating	N/A
Class M2H	2.50%	0.16%	Accumulating	N/A
Class M3	2.50%	0.16%	Distributing	N/A
Class M3H	2.50%	0.16%	Distributing	N/A
Privileged share of	classes			
Class C	0.30%	0.16%	Distributing	N/A
Class CH	0.30%	0.16%	Distributing	N/A
Class Cx	0.30%	0.16%	Distributing	N/A
Class CxH	0.30%	0.16%	Distributing	N/A
Class F	0.30%	0.16%	Accumulating	N/A
Class FH	0.30%	0.16%	Accumulating	N/A
Class G	0.30%	0.16%	Distributing	N/A
Class GH	0.30%	0.16%	Distributing	N/A
Class S	0.30%	0.16%	Accumulating	N/A
Class SH	0.30%	0.16%	Accumulating	N/A
Institutional shar	e classes			
Class I	0.35%	0.12%	Accumulating	N/A
Class IH	0.35%	0.12%	Accumulating	N/A
Class IHL	0.35%	0.12%	Accumulating	N/A
Class IB	0.35%	0.12%	Distributing	N/A

January 2023 376 / 1075

Class IBx	0.35%	0.12%	Distributing	N/A
			Distributing	
Class IBH	0.35%	0.12%		N/A
Class IBxH	0.35%	0.12%	Distributing	N/A
Class IE	0.35%	0.12%	Distributing	N/A
Class IEH	0.35%	0.12%	Distributing	N/A
Class IL	0.35%	0.12%	Accumulating	N/A
Class Z	0.00%	0.00%	Accumulating	N/A
Class Z2	0.00%	0.00%	Accumulating	N/A
Class ZH	0.00%	0.00%	Accumulating	N/A
Class Z2H	0.00%	0.00%	Accumulating	N/A
Class ZB	0.00%	0.00%	Distributing	N/A
Class ZBH	0.00%	0.00%	Distributing	N/A

See Section 3.1 for a more detailed description of all Fees and Expenses.

January 2023 377 / 1075

5. Regional Bond Sub-funds

a) Robeco Euro Government Bonds

Investment policy

Objective

The Sub-fund aims to provide long term capital growth while at the same time promoting certain ESG (i.e. Environmental, Social and Governance) characteristics and integrating sustainability risks in the investment process.

Strategy

The Sub-fund invests at least two-thirds of its total assets in bonds and similar fixed income securities denominated in the EURO currency, with a minimal rating of "BBB-" or equivalent by at least one of the recognized rating agencies, and issued by EMU member countries.

The Sub-fund promotes environmental and/or social characteristics within the meaning of Article 8 of the Regulation (EU) 2019/2088 of 27 November 2019 on sustainability-related disclosures in the financial sector. The Sub-fund strives for economic results, while at the same time taking into account environmental, social and governance characteristics which are further explained in Appendix VIII.

The Sub-fund is actively managed. The majority of bonds selected will be components of the Benchmark, but bonds outside the Benchmark may be selected too. The Sub-fund can deviate substantially from the weightings of the Benchmark. The Sub-fund aims to outperform the Benchmark over the long run, whilst still controlling relative risk through the applications of limits (on currencies) to the extent of deviation from the Benchmark. This will consequently limit the deviation of the performance relative to the Benchmark.

The Benchmark is a broad market weighted index that is not consistent with the environmental, social and governance characteristics promoted by the Sub-fund.

Financial instruments and Investment restrictions

The Sub-fund may also invest in money market instruments, bank deposits (other than deposits at sight) and other eligible liquid assets for treasury purposes and in case of unfavourable market conditions.

The Sub-fund may hold up to 20% of its net assets in ancillary liquid assets (bank deposits at sight, such as cash held in current accounts). Under exceptionally unfavourable market conditions and if justified in the interest of the Shareholders, the Sub-fund may temporarily exceed the aforementioned limit for investment in ancillary liquid assets and other liquid instruments.

The Sub-fund will invest in financial derivative instruments for hedging and optimal portfolio management purposes but also to actively take positions in the global bond, money market and currency markets.

In case the Sub-fund uses derivatives for other purposes than duration and/or currency adjustments and/or inflation adjustments, the underlying of such investments respects the investment policy.

The buying or selling of exchange traded and over-the-counter derivatives are permitted, including but not limited to interest rate futures, bond futures, swap note futures), options, swaps (including but not limited to interest rate swaps, credit default swaps ("CDS"), index swaps, CDS basket swaps and cross currency swaps) and currency forwards.

The Sub-fund may not invest more than:

- 10% of its total assets in equities or other participation rights (these holdings may only result from corporate actions and/or debt restructuring and not from direct investments by the Sub-fund) or in other UCIs and/or UCITS that may be managed by an Affiliated Entity;
- 25% of its total assets in convertible bonds; and
- one third of its total assets in money market instruments.

The Sub-fund may use derivatives extensively for investment purposes as well as for hedging and efficient portfolio management. The Sub-fund does not however use a specific derivatives strategy but will use derivatives for investment purposes in accordance with its investment policies and for efficiently managing the investments of the Sub-fund.

The Sub-fund will not invest directly in:

equities (with the exception of equities which are received as a result of a corporate action and/or debt restructuring), or

January 2023 378 / 1075

- swaptions.

Currency

The Sub-fund aims to align the currency exposure of the Sub-fund with the Benchmark including through the use of derivatives.

Profile of the typical Investor

The Sub-fund is suitable for Investors who seek ESG considerations to be integrated as binding element in the investment process, while still seeking optimum returns. It is also suitable for informed and/or experienced Investors wishing to attain defined investment objectives. The Sub-fund does not provide a capital guarantee. The Investor must be able to accept moderate volatility. This Sub-fund is suitable for Investors who can afford to set aside the capital for at least 4-5 years. It can accommodate the investment objective of capital growth, income and/or portfolio diversification.

Please note that such information is provided for reference only and Investors should consider their own circumstances, including without limitation, their own risk tolerance level, financial circumstance, investment objective etc., before making any investment decisions. If in doubt, Investors should seek professional advice.

Risk profile of the Sub-fund

The investments in bonds and debt instruments may involve risks (for example linked to the default of the issuers, downgrading, exchange rates, interest rates, liquidity and inflation). The Sub-fund's investments are subject to market fluctuations. No assurance can, therefore, be given that the Sub-fund's investment objective will be achieved. It cannot be guaranteed either that the value of a Share in the Sub-fund will not fall below its value at the time of acquisition.

The sustainability risk profile can be split into different sustainability risk sources and expressed using five categories, ranging from (1) very low risk till (5) very high risk. The risk classification relates to both the probability and potential negative impact of sustainability risk on the portfolio return. The classification relates to the portfolio only: there is no comparison to any benchmark.

Robeco distinguishes between sustainability risk of companies and governments. For companies, there is a total risk classification, a classification of environmental risks, a classification of social risks, and a classification of governance risk. The classifications are based on a variety of Environmental, Social, and Governance (ESG) issues provided by a third party that is specialized in the assessment of sustainability risks. The classification provides an indication of the probability and potential impact of an ESG event in the period of one year.

Company Risk	← Lowest	Highest ->
Sustainability Risk (Overall)	Χ	
Environmental Risk	Χ	
Social Risk	Χ	
Governance Risk	Χ	

For investments in government bonds, there is a total sustainability risk classification, a classification of environmental risk, a classification of social risk, and a classification of governance risk. The classifications are based on an internal sustainability risk metric for country sustainability risk. These indicators are based on a fixed set of Environmental, Social, and Governance criteria. The classification provides an indication of the probability and potential impact of at least one year.

Government Risk	← Lowest	Highest →
Sustainability Risk (Overall)	X	
Environmental Risk	X	
Social Risk	X	
Governance Risk	X	

January 2023 379 / 1075

Climate risk models are complex and surrounded by a high degree of uncertainty as result of assumptions and availability of data. As result, a change in the methodology may lead to a change in the risk classification. The climate risk model assesses the potential costs for decarbonizing for companies. Active policies and ambitions of companies are not taken into account contrary to the 'ESG' scores that focus on policies and ambitions.

Risk considerations for the Subfund Investors should note that, in addition to the above mentioned risks, the investment strategy and risks inherent to the Sub-fund are not typically encountered in traditional fixed income long only funds. The Sub-fund may use derivatives as part of its investment strategy and such investments are inherently volatile and the Sub-fund could potentially be exposed to additional risks and costs should the market move against it. The Sub-fund may also use derivatives to take short positions in some investments. Should the value of such investment increase, it will have a negative effect on the Subfund's value. In extreme market conditions, the Sub-fund may be faced with the theoretically unlimited losses. Such extreme market conditions could mean that Investors could, in certain circumstances, face minimal or no returns, or may even suffer a loss on such investments.

The investment risk will be measured using quantitative techniques. The investment risk of using derivatives is also incorporated in these quantitative techniques. For more information regarding e.g. the exposure calculation method, the maximum leverage or the expected levels of leverage as a result of the use of derivatives as well as a brief explanation as to the basis for such calculation, please consult APPENDIX III — RISK MANAGEMENT PROCESS.

Base currency

EUR

Type of Currency Hedged Share Classes (H) NAV Hedge

Issue date

1 April 2005

Share	Management fee	Service fee	Туре	Performance Fee	
Classes			,	portion	
Regular share o	classes				
Class A	1.00%	0.16%	Accumulating	N/A	
Class AH	1.00%	0.16%	Accumulating	N/A	
Class A1	1.00%	0.16%	Distributing	N/A	
Class A1H	1.00%	0.16%	Distributing	N/A	
Class B	0.42%	0.16%	Distributing	N/A	
Class BH	0.42%	0.16%	Distributing	N/A	
Class Bx	0.42%	0.16%	Distributing	N/A	
Class BxH	0.42%	0.16%	Distributing	N/A	
Class D	0.42%	0.16%	Accumulating	N/A	
Class DH	0.42%	0.16%	Accumulating	N/A	
Class D2	1.50%	0.16%	Accumulating	N/A	
Class D2H	1.50%	0.16%	Accumulating	N/A	
Class D3	1.50%	0.16%	Distributing	N/A	
Class D3H	1.50%	0.16%	Distributing	N/A	
Class 2E	0.42%	0.16%	Distributing	N/A	
Class 2EH	0.42%	0.16%	Distributing	N/A	
Class E	0.42%	0.16%	Distributing	N/A	
Class EH	0.42%	0.16%	Distributing	N/A	
Class M	1.25%	0.16%	Accumulating	N/A	
Class MH	1.25%	0.16%	Accumulating	N/A	
Class M2	2.50%	0.16%	Accumulating	N/A	
Class M2H	2.50%	0.16%	Accumulating	N/A	
Class M3	2.50%	0.16%	Distributing	N/A	
Class M3H	2.50%	0.16%	Distributing	N/A	
Privileged share	e classes				
Class 2C	0.25%	0.16%	Distributing	N/A	
Class 2CH	0.25%	0.16%	Distributing	N/A	
Class C	0.25%	0.16%	Distributing	N/A	

January 2023 380 / 1075

Class CH	0.25%	0.16%	Distributing	N/A	
Class Cx	0.25%	0.16%	Distributing	N/A	
Class CxH	0.25%	0.16%	Distributing	N/A	
Class F	0.25%	0.16%	Accumulating	N/A	
Class FH	0.25%	0.16%	Accumulating	N/A	
Class 2F	0.25%	0.16%	Accumulating	N/A	
Class 2FH	0.25%	0.16%	Accumulating	N/A	
Class G	0.25%	0.16%	Distributing	N/A	
Class GH	0.25%	0.16%	Distributing	N/A	
Institutional share	classes				
Class I	0.25%	0.12%	Accumulating	N/A	
Class IH	0.25%	0.12%	Accumulating	N/A	
Class 2I	0.25%	0.12%	Accumulating	N/A	
Class 2IH	0.25%	0.12%	Accumulating	N/A	
Class IHi	0.30%	0.12%	Accumulating	N/A	
Class IHHi	0.30%	0.12%	Accumulating	N/A	
Class IB	0.25%	0.12%	Distributing	N/A	
Class IBx	0.25%	0.12%	Distributing	N/A	_
Class IBH	0.25%	0.12%	Distributing	N/A	_
Class IBxH	0.25%	0.12%	Distributing	N/A	
Class IE	0.25%	0.12%	Distributing	N/A	
Class IEH	0.25%	0.12%	Distributing	N/A	
Class Z	0.00%	0.00%	Accumulating	N/A	
Class ZH	0.00%	0.00%	Accumulating	N/A	
Class ZB	0.00%	0.00%	Distributing	N/A	
Class ZBH	0.00%	0.00%	Distributing	N/A	_

See Section 3.1 for a more detailed description of all Fees and Expenses.

January 2023 381 / 1075

b) Robeco Euro Credit Bonds

Investment policy

Objective

The Sub-fund aims to provide long term capital growth while at the same time promoting certain ESG (i.e. Environmental, Social and corporate Governance) characteristics and integrating sustainability risks in the investment process.

Strategy

The Sub-fund invests at least two-thirds of its total assets in non-government bonds, similar non-government fixed income securities and asset backed securities, denominated in the EURO currency, with a minimal rating of "BBB-" or equivalent by at least one of the recognized rating agencies.

The Sub-fund promotes environmental and/or social characteristics within the meaning of Article 8 of the Regulation (EU) 2019/2088 of 27 November 2019 on sustainability-related disclosures in the financial sector. The Sub-fund strives for economic results, while at the same time taking into account environmental, social and governance characteristics which are further explained in Appendix VIII.

The Sub-fund is actively managed. The majority of bonds selected will be components of the Benchmark, but bonds outside the Benchmark may be selected too. The Sub-fund can deviate substantially from the weightings of the Benchmark. The Sub-fund aims to outperform the Benchmark over the long run, whilst still controlling relative risk through the applications of limits (on currencies and issuers) to the extent of deviation from the Benchmark. This will consequently limit the deviation of the performance relative to the Benchmark.

The Benchmark is a broad market weighted index that is not consistent with the environmental, social and governance characteristics promoted by the Sub-fund.

Financial instruments and Investment restrictions

The Sub-fund may also invest in money market instruments, bank deposits (other than deposits at sight) and other eligible liquid assets for treasury purposes and in case of unfavourable market conditions.

The Sub-fund may hold up to 20% of its net assets in ancillary liquid assets (bank deposits at sight, such as cash held in current accounts). Under exceptionally unfavourable market conditions and if justified in the interest of the Shareholders, the Sub-fund may temporarily exceed the aforementioned limit for investment in ancillary liquid assets and other liquid instruments.

The Sub-fund will invest in financial derivative instruments for hedging and optimal portfolio management purposes but also to actively take positions in the global bond, money market and currency markets.

In case the Sub-fund uses derivatives for other purposes than duration and/or currency adjustments and/or inflation adjustments, the underlying of such investments respects the investment policy.

The buying or selling of exchange traded and over-the-counter derivatives are permitted, including but not limited to interest rate futures, bond futures, swap note futures), options, swaps (including but not limited to interest rate swaps, credit default swaps ("CDS"), index swaps, CDS basket swaps and cross currency swaps) and currency forwards.

The Sub-fund may not invest more than:

- 20% of its total assets in asset backed securities;
- 10% of its total assets in equities or other participation rights (these holdings may only result from corporate actions and/or debt restructuring and not from direct investments by the Sub-fund) or in other UCIs and/or UCITS that may be managed by an Affiliated Entity and/or Shares in Sub-funds of the Company;
- 25% of its total assets in convertible bonds, including up to 20% of its total assets in contingent convertible bonds (also "CoCo" bonds); and
- one third of its total assets in money market instruments.

The Sub-fund will not invest directly in:

- equities (with the exception of equities which are received as a result of a corporate action and/or debt restructuring), or
- swaptions.

January 2023 382 / 1075

Currency

The Sub-fund aims to align the currency exposure of the Sub-fund with the Benchmark including through the use of derivatives.

Profile of the typical Investor

The Sub-fund is suitable for Investors who seek ESG considerations to be integrated as binding element in the investment process, while still seeking optimum returns. It is also suitable for informed and/or experienced Investors wishing to attain defined investment objectives. The Sub-fund does not provide a capital guarantee. The Investor must be able to accept moderate volatility. This Sub-fund is suitable for Investors who can afford to set aside the capital for at least 4-5 years. It can accommodate the investment objective of capital growth, income and/or portfolio diversification.

Please note that such information is provided for reference only and Investors should consider their own circumstances, including without limitation, their own risk tolerance level, financial circumstance, investment objective etc., before making any investment decisions. If in doubt, Investors should seek professional advice.

Risk profile of the Sub-fund

The investments in bonds and debt instruments may involve risks (for example linked to the default of the issuers, downgrading, exchange rates, interest rates, liquidity and inflation). The Sub-fund's investments are subject to market fluctuations. No assurance can, therefore, be given that the Sub-fund's investment objective will be achieved. It cannot be guaranteed either that the value of a Share in the Sub-fund will not fall below its value at the time of acquisition.

The sustainability risk profile can be split into different sustainability risk sources and expressed using five categories, ranging from (1) very low risk till (5) very high risk. The risk classification relates to both the probability and potential negative impact of sustainability risk on the portfolio return. The classification relates to the portfolio only: there is no comparison to any benchmark.

Robeco distinguishes between sustainability risk of companies and governments. For companies, there is a total risk classification, a classification of environmental risks, a classification of social risks, and a classification of governance risk. The classifications are based on a variety of Environmental, Social, and Governance (ESG) issues provided by a third party that is specialized in the assessment of sustainability risks. The classification provides an indication of the probability and potential impact of an ESG event in the period of one year.

Company Risk	Very Low	Low	Medium	High	Very High
Sustainability Risk (Overall)			X		
Environmental Risk	Χ				
Social Risk			X		
Governance Risk			Χ		

Robeco makes use of a climate risk metric provided by a third party specialized in climate risk. Based on a 1.5-degrees decarbonization pathway, the potential impact of climate transition risk is estimated. This is a reflection of the potential decarbonization costs for the next 80 years, of which the heavy point is estimated to be approximately in 15 years. This impact on return is compared to the market risk profile of the fund and turned into risk classification.

Company Risk	Very Low	Low	Medium	High	Very High
Climate Transition Risk		Χ			

Climate change leads to extreme weather events that may have a negative economic impact on investments. Based on a climate risk model provided by a third party specialized in climate risk, the physical risks that the portfolio is most vulnerable to are assessed. This Sub-fund's primary physical risks are (1) Coastal Flooding, (2) Extreme Heat, and (3) Extreme Precipitation.

January 2023 383 / 1075

Climate risk models are complex and surrounded by a high degree of uncertainty as result of assumptions and availability of data. As result, a change in the methodology may lead to a change in the risk classification. The climate risk model assesses the potential costs for decarbonizing for companies. Active policies and ambitions of companies are not taken into account contrary to the 'ESG' scores that focus on policies and ambitions.

Risk considerations for the Subfund Investors should note that, in addition to the above mentioned risks, the investment strategy and risks inherent to the Sub-fund are not typically encountered in traditional fixed income long only funds. The Sub-fund may use derivatives as part of its investment strategy and such investments are inherently volatile and the Sub-fund could potentially be exposed to additional risks and costs should the market move against it. The Sub-fund may also use derivatives to take short positions in some investments. Should the value of such investment increase, it will have a negative effect on the Subfund's value. In extreme market conditions, the Sub-fund may be faced with the theoretically unlimited losses. Such extreme market conditions could mean that Investors could, in certain circumstances, face minimal or no returns, or may even suffer a loss on such investments.

The investment risk will be measured using quantitative techniques. The investment risk of using derivatives is also incorporated in these quantitative techniques. For more information regarding e.g. the exposure calculation method, the maximum leverage or the expected levels of leverage as a result of the use of derivatives as well as a brief explanation as to the basis for such calculation, please consult APPENDIX III — RISK MANAGEMENT PROCESS.

Base currency

EUR

Type of Currency Hedged Share Classes (H) NAV Hedge

Issue date

1 April 2005

Share	Management fee	Service fee	Type	Performance Fee	
Classes				portion	
Regular share cla	isses				
Class A	1.30%	0.16%	Accumulating	N/A	
Class AH	1.30%	0.16%	Accumulating	N/A	
Class A1	1.30%	0.16%	Distributing	N/A	
Class A1H	1.30%	0.16%	Distributing	N/A	
Class B	0.70%	0.16%	Distributing	N/A	
Class BH	0.70%	0.16%	Distributing	N/A	
Class Bx	0.70%	0.16%	Distributing	N/A	
Class BxH	0.70%	0.16%	Distributing	N/A	
Class D	0.70%	0.16%	Accumulating	N/A	
Class DH	0.70%	0.16%	Accumulating	N/A	
Class D2	1.50%	0.16%	Accumulating	N/A	
Class D2H	1.50%	0.16%	Accumulating	N/A	
Class D3	1.50%	0.16%	Distributing	N/A	
Class D3H	1.50%	0.16%	Distributing	N/A	
Class E	0.70%	0.16%	Distributing	N/A	
Class EH	0.70%	0.16%	Distributing	N/A	
Class M	1.75%	0.16%	Accumulating	N/A	
Class MH	1.75%	0.16%	Accumulating	N/A	
Class M2	2.50%	0.16%	Accumulating	N/A	
Class M2H	1.50%	0.16%	Accumulating	N/A	
Class M3	2.50%	0.16%	Distributing	N/A	
Class M3H	1.50%	0.16%	Distributing	N/A	
Privileged share					
Class C	0.35%	0.16%	Distributing	N/A	
Class CH	0.35%	0.16%	Distributing	N/A	
Class Cx	0.35%	0.16%	Distributing	N/A	
Class CxH	0.35%	0.16%	Distributing	N/A	
Class F	0.35%	0.16%	Accumulating	N/A	
Class FH	0.35%	0.16%	Accumulating	N/A	

January 2023 384 / 1075

Class G	0.35%	0.16%	Distributing	N/A	
Class GH	0.35%	0.16%	Distributing	N/A	
Institutional share	classes				
Class I	0.35%	0.12%	Accumulating	N/A	
Class IH	0.35%	0.12%	Accumulating	N/A	
Class IB	0.35%	0.12%	Distributing	N/A	
Class IBx	0.35%	0.12%	Distributing	N/A	
Class IBH	0.35%	0.12%	Distributing	N/A	
Class IBxH	0.35%	0.12%	Distributing	N/A	
Class IE	0.35%	0.12%	Distributing	N/A	
Class IEH	0.35%	0.12%	Distributing	N/A	
Class Z	0.00%	0.00%	Accumulating	N/A	
Class ZH	0.00%	0.00%	Accumulating	N/A	
Class ZB	0.00%	0.00%	Distributing	N/A	
Class ZBH	0.00%	0.00%	Distributing	N/A	

See Section 3.1 for a more detailed description of all Fees and Expenses.

January 2023 385 / 1075

c) Robeco All Strategy Euro Bonds

Investment policy

Objective

The Sub-fund aims to provide long term capital growth while at the same time promoting certain ESG (i.e. Environmental, Social and corporate Governance) characteristics and integrating sustainability risks in the investment process.

Strategy

The Sub-fund invests at least two-thirds of its total assets in bonds, asset backed securities and similar fixed income securities denominated in the EURO currency. The Sub-fund invests internationally, which means that a substantial part of the portfolio can at any time be invested outside the Euro-area.

The Sub-fund promotes environmental and/or social characteristics within the meaning of Article 8 of the Regulation (EU) 2019/2088 of 27 November 2019 on sustainability-related disclosures in the financial sector. The Sub-fund strives for economic results, while at the same time taking into account environmental, social and governance characteristics which are further explained in Appendix VIII.

The Sub-fund is actively managed. The majority of bonds selected will be components of the Benchmark, but bonds outside the Benchmark may be selected too. The Sub-fund can deviate substantially from the weightings of the Benchmark. The Sub-fund aims to outperform the Benchmark over the long run, whilst still controlling relative risk through the applications of limits (on currencies and issuers) to the extent of deviation from the Benchmark. This will consequently limit the deviation of the performance relative to the Benchmark.

The Benchmark is a broad market weighted index that is not consistent with the environmental, social and governance characteristics promoted by the Sub-fund.

Financial instruments and Investment restrictions

The Sub-fund may also invest in money market instruments, bank deposits (other than deposits at sight) and other eligible liquid assets for treasury purposes and in case of unfavourable market conditions.

The Sub-fund may hold up to 20% of its net assets in ancillary liquid assets (bank deposits at sight, such as cash held in current accounts). Under exceptionally unfavourable market conditions and if justified in the interest of the Shareholders, the Sub-fund may temporarily exceed the aforementioned limit for investment in ancillary liquid assets and other liquid instruments.

The Sub-fund will invest in financial derivative instruments for hedging and optimal portfolio management purposes but also to actively take positions in the global bond, money market and currency markets.

In case the Sub-fund uses derivatives for other purposes than duration and/or currency adjustments and/or inflation adjustments, the underlying of such investments respects the investment policy.

The buying or selling of exchange traded and over-the-counter derivatives are permitted, including but not limited to interest rate futures, bond futures, swap note futures), options, swaps (including but not limited to interest rate swaps, credit default swaps ("CDS"), index swaps, CDS basket swaps and cross currency swaps) and currency forwards.

The Sub-fund may invest up to 10% of its net assets in onshore debt securities issued within the PRC through Bond Connect.

The Sub-fund may not invest more than:

- 20% of its total assets in asset backed securities;
- 10% in aggregate of its total assets in equities or other participation rights (these holdings may only result from corporate actions and/or debt restructuring and not from direct investments by the Subfund), or in other UCIs and/or UCITS that may be managed by an Affiliated Entity and/or Shares in Sub-funds of the Company;
- 25% of its total assets in convertible bonds; and
- one third of its total assets in money market instruments.

The Sub-fund may use derivatives extensively for investment purposes as well as for hedging and efficient portfolio management. The Sub-fund does not however use a specific derivatives strategy but will use derivatives for investment purposes in accordance with its investment policies and for efficiently managing the investments of the Sub-fund.

January 2023 386 / 1075

The Sub-fund will not invest directly in:

- equities (with the exception of equities which are received as a result of a corporate action and/or debt restructuring), or
- swaptions.

Currency

The Sub-fund aims to align the currency exposure of the Sub-fund (excluding active currency positions) with the Benchmark including through the use of derivatives. The Sub-fund may take active currency positions including through the use of derivatives. The active currency positions may cause the Sub-fund to deviate from the weights of the respective currencies in the relevant Benchmark.

Profile of the typical Investor

The Sub-fund is suitable for Investors who seek ESG considerations to be integrated as binding element in the investment process, while still seeking optimum returns. Investors should consider that for investments in bonds and other marketable debt securities and debt instruments which are rated "BB+" or lower or equivalent by at least one of the recognized rating agencies, the factors giving security to principal and interest can be considered less than adequate over a great length of time.

This Sub-fund is suitable for Investors who see funds as a convenient way of participating in capital market developments. It is also suitable for informed and/or experienced Investors wishing to attain defined investment objectives. The Sub-fund does not provide a capital guarantee. The Investor must be able to accept moderate volatility. This Sub-fund is suitable for Investors who can afford to set aside the capital for at least 2-3 years. It can accommodate the investment objective of capital growth, income and/or portfolio diversification.

Please note that such information is provided for reference only and Investors should consider their own circumstances, including without limitation, their own risk tolerance level, financial circumstance, investment objective etc., before making any investment decisions. If in doubt, Investors should seek professional advice.

Risk profile of the Sub-fund

The investments in bonds and debt instruments may involve risks (for example linked to the default of the issuers, downgrading, exchange rates, interest rates, liquidity and inflation). The Sub-fund's investments are subject to market fluctuations. No assurance can, therefore, be given that the Sub-fund's investment objective will be achieved. It cannot be guaranteed either that the value of a Share in the Sub-fund will not fall below its value at the time of acquisition.

The sustainability risk profile can be split into different sustainability risk sources and expressed using five categories, ranging from (1) very low risk till (5) very high risk. The risk classification relates to both the probability and potential negative impact of sustainability risk on the portfolio return. The classification relates to the portfolio only: there is no comparison to any benchmark.

Robeco distinguishes between sustainability risk of companies and governments. For companies, there is a total risk classification, a classification of environmental risks, a classification of social risks, and a classification of governance risk. The classifications are based on a variety of Environmental, Social, and Governance (ESG) issues provided by a third party that is specialized in the assessment of sustainability risks. The classification provides an indication of the probability and potential impact of an ESG event in the period of one year.

Company Risk	← Lowest		Highest →
Sustainability Risk (Overall)		Χ	
Environmental Risk	Χ		
Social Risk		Χ	
Governance Risk		Χ	

For investments in government bonds, there is a total sustainability risk classification, a classification of environmental risk, a classification of social risk, and a classification of governance risk. The classifications are based on an internal sustainability risk metric for country sustainability risk. These indicators are based on a fixed set of Environmental, Social, and Governance criteria. The classification provides an indication of the probability and potential impact of at least one year.

January 2023 387 / 1075

Government Risk	←Lowest	Highest →
Sustainability Risk (Overall)	X	
Environmental Risk	X	
Social Risk	Χ	
Governance Risk	X	

Robeco makes use of a climate risk metric provided by a third party specialized in climate risk. Based on a 1.5-degrees decarbonization pathway, the potential impact of climate transition risk is estimated. This is a reflection of the potential decarbonization costs for the next 80 years, of which the heavy point is estimated to be approximately in 15 years. This impact on return is compared to the market risk profile of the fund and turned into risk classification.

Company Risk	← Lowest	Highest ->
Climate Transition Risk	X	

Climate change leads to extreme weather events that may have a negative economic impact on investments. Based on a climate risk model provided by a third party specialized in climate risk, the physical risks that the portfolio is most vulnerable to are assessed. This Sub-fund's primary physical risks are (1) Extreme heat, (2) Coastal Flooding, and (3) Extreme Precipitation.

Climate risk models are complex and surrounded by a high degree of uncertainty as result of assumptions and availability of data. As result, a change in the methodology may lead to a change in the risk classification. The climate risk model assesses the potential costs for decarbonizing for companies. Active policies and ambitions of companies are not taken into account contrary to the 'ESG' scores that focus on policies and ambitions.

Risk considerations for the Subfund Investors should note that, in addition to the above mentioned risks, the investment strategy and risks inherent to the Sub-fund are not typically encountered in traditional fixed income long only funds. The Sub-fund may use derivatives as part of its investment strategy and such investments are inherently volatile and the Sub-fund could potentially be exposed to additional risks and costs should the market move against it. The Sub-fund may also use derivatives to take short positions in some investments. Should the value of such investment increase, it will have a negative effect on the Subfund's value. In extreme market conditions, the Sub-fund may be faced with the theoretically unlimited losses. Such extreme market conditions could mean that Investors could, in certain circumstances, face minimal or no returns, or may even suffer a loss on such investments.

The investment risk will be measured using quantitative techniques. The investment risk of using derivatives is also incorporated in these quantitative techniques. For more information regarding e.g. the exposure calculation method, the maximum leverage or the expected levels of leverage as a result of the use of derivatives as well as a brief explanation as to the basis for such calculation, please consult APPENDIX III — RISK MANAGEMENT PROCESS.

Base currency	EUR
Type of Currency Hedged Share Classes (H)	NAV Hedge
Issue date	17 April 1998

January 2023 388 / 1075

Share	Management fee	Service fee	Туре	Performance Fee
Classes				portion
Regular share cl	asses			
Class A	1.30%	0.16%	Accumulating	N/A
Class AH	1.30%	0.16%	Accumulating	N/A
Class A1	1.30%	0.16%	Distributing	N/A
Class A1H	1.30%	0.16%	Distributing	N/A
Class B	0.70%	0.16%	Distributing	N/A
Class BH	0.70%	0.16%	Distributing	N/A
Class D	0.70%	0.16%	Accumulating	N/A
Class DH	0.70%	0.16%	Accumulating	N/A
Class D2	1.50%	0.16%	Accumulating	N/A
Class D2H	1.50%	0.16%	Accumulating	N/A
Class D3	1.50%	0.16%	Distributing	N/A
Class D3H	1.50%	0.16%	Distributing	N/A
Class E	0.70%	0.16%	Distributing	N/A
Class EH	0.70%	0.16%	Distributing	N/A
Class M	1.75%	0.16%	Accumulating	N/A
Class MH	1.75%	0.16%	Accumulating	N/A
Class M2	2.50%	0.16%	Accumulating	N/A
Class M2H	2.50%	0.16%	Accumulating	N/A
Class M3	2.50%	0.16%	Distributing	N/A
Class M3H	2.50%	0.16%	Distributing	N/A
Privileged share	classes		V	
Class C	0.35%	0.16%	Distributing	N/A
Class CH	0.35%	0.16%	Distributing	N/A
Class Cx	0.35%	0.16%	Distributing	N/A
Class CxH	0.35%	0.16%	Distributing	N/A
Class F	0.35%	0.16%	Accumulating	N/A
Class FH	0.35%	0.16%	Accumulating	N/A
Class G	0.35%	0.16%	Distributing	N/A
Class GH	0.35%	0.16%	Distributing	N/A
Institutional sha				
Class I	0.35%	0.12%	Accumulating	N/A
Class IH	0.35%	0.12%	Accumulating	N/A
Class IB	0.40%	0.12%	Distributing	N/A
Class IBx	0.40%	0.12%	Distributing	N/A
Class IBH	0.40%	0.12%	Distributing	N/A
Class IBxH	0.40%	0.12%	Distributing	N/A
Class IE	0.35%	0.12%	Distributing	N/A
Class IEH	0.35%	0.12%	Distributing	N/A
Class Z	0.00%	0.00%	Accumulating	N/A
Class ZH	0.00%	0.00%	Accumulating	N/A
Class ZB	0.00%	0.00%	Distributing	N/A
Class ZBH	0.00%	0.00%	Distributina	N/A

See Section 3.1 for a more detailed description of all Fees and Expenses.

January 2023 389 / 1075

d) Robeco European High Yield Bonds

Investment policy

Objective

The Sub-fund aims to provide long term capital growth while at the same time promoting certain ESG (i.e. Environmental, Social and corporate Governance) characteristics and integrating sustainability risks in the investment process.

Strategy

The Sub-fund invests at least two-thirds of its total assets in bonds, asset backed securities and similar fixed income securities, denominated in European currencies (like Euro and Pound Sterling) with a rating of "BBB+" or equivalent or lower by at least one of the recognized rating agencies or with no rating. The Sub-fund uses the Bloomberg Pan-European HY Corporate ex Financials 2.5% Issuer Constraint index as Benchmark.

The Sub-fund promotes environmental and/or social characteristics within the meaning of Article 8 of the Regulation (EU) 2019/2088 of 27 November 2019 on sustainability-related disclosures in the financial sector. The Sub-fund strives for economic results, while at the same time taking into account environmental, social and governance characteristics which are further explained in Appendix VIII.

The Sub-fund is actively managed. The majority of bonds selected will be components of the Benchmark, but bonds outside the Benchmark may be selected too. The Sub-fund can deviate substantially from the weightings of the Benchmark. The Sub-fund aims to outperform the Benchmark over the long run, whilst still controlling relative risk through the applications of limits (on currencies and issuers) to the extent of deviation from the Benchmark. This will consequently limit the deviation of the performance relative to the Benchmark.

The Benchmark is a broad market weighted index that is not consistent with the environmental, social and governance characteristics promoted by the Sub-fund.

Financial instruments

The Sub-fund may invest the remaining one third of its total assets in the full spectrum of available securities (e.g. (i) fixed income securities which do not fall within the two-thirds of the Sub-fund's net assets category, as described above, (ii) equities and (iii) derivatives).

The Sub-fund may also invest in money market instruments, bank deposits (other than deposits at sight) and other eligible liquid assets for treasury purposes and in case of unfavourable market conditions.

The Sub-fund may hold up to 20% of its net assets in ancillary liquid assets (bank deposits at sight, such as cash held in current accounts). Under exceptionally unfavourable market conditions and if justified in the interest of the Shareholders, the Sub-fund may temporarily exceed the aforementioned limit for investment in ancillary liquid assets and other liquid instruments.

The Sub-fund can use derivatives extensively for investment purposes (to actively take positions in the global bond, money market and currency markets) as well as for hedging and efficient portfolio management. The Sub-fund does not however use a specific derivatives strategy but will use derivatives for investment purposes in accordance with its investment policies and for efficiently managing the investments of the Sub-fund.

The buying or selling of exchange traded and over-the-counter derivatives are permitted, including but not limited to futures (including but not limited to interest rate futures, bond futures), options, swaps (including but not limited to interest rate swaps, credit default swaps ("CDS"), index swaps, CDS basket swaps and cross currency swaps) and currency forwards.

The underlying securities of financial derivative instruments (used both for hedging and for investment purposes) will comply with the Sub-fund's investment policy, except 1) for any long and short currency positions that may be implemented via the use of financial derivatives by the Sub-fund or 2) where the Sub-fund uses derivatives for purpose of duration adjustments and/or inflation adjustments. In these cases the underlying securities of the relevant financial derivative instruments may not be correlated to the underlying assets of the Sub-fund.

The Sub-fund will not invest directly in:

- equities (with the exception of equities which are received as a result of a corporate action and/or debt restructuring), or

January 2023 390 / 1075

- swaptions.

Investment restrictions

Notwithstanding the above, the Sub-fund may not invest more than:

- 20% of its total assets in asset backed securities;
- 10% of its total assets in issue that have no rating by at least one of the recognized rating agencies;
- 10% in aggregate of its total assets in equities or other participation rights (these holdings may only result from corporate actions and/or debt restructuring and not from direct investments by the Sub-fund), or in other UCIs and/or UCITS that may be managed by an Affiliated Entity;
- 25% of its total assets in convertible bonds;
- one third of its total assets in money market instruments; and
- 10% of its total assets in securities issued by or guaranteed by a single country (including its government, a public or local authority of that country) whose credit rating is below investment grade.

Currency

The Sub-fund aims to align the currency exposure of the Sub-fund with the Benchmark including through the use of derivatives.

Profile of the typical Investor

The Sub-fund is suitable for Investors who seek ESG considerations to be integrated as binding element in the investment process, while still seeking optimum returns. It is also suitable for informed and/or experienced Investors wishing to attain defined investment objectives. The Sub-fund does not provide a capital guarantee. The Investor must be able to accept volatility. This Sub-fund is suitable for Investors who can afford to set aside the capital for at least 4-5 years. It can accommodate the investment objective of capital growth, income and/or portfolio diversification.

Please note that such information is provided for reference only and Investors should consider their own circumstances, including without limitation, their own risk tolerance level, financial circumstance, investment objective etc., before making any investment decisions. If in doubt, Investors should seek professional advice.

Risk profile of the Sub-fund

Investors should consider that for investments in bonds and other marketable debt securities and debt instruments which are rated "BB+" or lower or equivalent by at least one of the recognized rating agencies, the factors giving security to principal and interest can be considered less than adequate over a great length of time.

The investments in bonds and debt instruments may involve risks (for example linked to the default of the issuers, downgrading, exchange rates, interest rates, liquidity and inflation). The Sub-fund's investments are subject to market fluctuations. No assurance can, therefore, be given that the Sub-fund's investment objective will be achieved. It cannot be guaranteed either that the value of a Share in the Sub-fund will not fall below its value at the time of acquisition.

The sustainability risk profile can be split into different sustainability risk sources and expressed using five categories, ranging from (1) very low risk till (5) very high risk. The risk classification relates to both the probability and potential negative impact of sustainability risk on the portfolio return. The classification relates to the portfolio only: there is no comparison to any benchmark.

Robeco distinguishes between sustainability risk of companies and governments. For companies, there is a total risk classification, a classification of environmental risks, a classification of social risks, and a classification of governance risk. The classifications are based on a variety of Environmental, Social, and Governance (ESG) issues provided by a third party that is specialized in the assessment of sustainability risks. The classification provides an indication of the probability and potential impact of an ESG event in the period of one year.

Company Risk	Very Low	Low	Medium	High	Very High
Sustainability Risk (Overall)		Χ			
Environmental Risk		Χ			
Social Risk		Χ			

January 2023 391 / 1075

Governance Risk

Χ

Robeco makes use of a climate risk metric provided by a third party specialized in climate risk. Based on a 1.5-degrees decarbonization pathway, the potential impact of climate transition risk is estimated. This is a reflection of the potential decarbonization costs for the next 80 years, of which the heavy point is estimated to be approximately in 15 years. This impact on return is compared to the market risk profile of the fund and turned into risk classification.

Company Risk	Very Low	Low	Medium	High	Very High
Climate Transition Risk			Х		

Climate change leads to extreme weather events that may have a negative economic impact on investments. Based on a climate risk model provided by a third party specialized in climate risk, the physical risks that the portfolio is most vulnerable to are assessed. This Sub-fund's primary physical risks are (1) Extreme Heat, (2) Coastal Flooding, and (3) Tropical Cyclone.

Climate risk models are complex and surrounded by a high degree of uncertainty as result of assumptions and availability of data. As result, a change in the methodology may lead to a change in the risk classification. The climate risk model assesses the potential costs for decarbonizing for companies. Active policies and ambitions of companies are not taken into account contrary to the 'ESG' scores that focus on policies and ambitions.

Risk considerations for the Sub-fund

Investors should note that, in addition to the above mentioned risks, the Sub-fund may use derivatives as part of its investment strategy and such investments are inherently volatile and the Sub-fund could potentially be exposed to additional risks and costs should the market move against it. Such market conditions could mean that Investors could, in certain circumstances, face minimal or no returns, or may even suffer a loss on such investments.

High yield corporate bonds are by nature relatively less liquid, which may negatively affect the value of the Sub-fund.

The investment risk will be measured using quantitative techniques. The investment risk of using derivatives is also incorporated in these quantitative techniques. For more information regarding e.g. the exposure calculation method, the maximum leverage or the expected levels of leverage as a result of the use of derivatives as well as a brief explanation as to the basis for such calculation, please consult APPENDIX III — RISK MANAGEMENT PROCESS.

Base currency

EUR

Type of Currency Hedged Share Classes (H) Benchmark Hedge

Issue date

3 October 2005

Share Classes	Management fee	Service fee	Туре	Performance Fee portion	
Regular share classes					
Class AH	1.30%	0.16%	Accumulating	N/A	
Class A1H	1.30%	0.16%	Distributing	N/A	
Class BH	1.10%	0.16%	Distributing	N/A	
Class BxH	1.10%	0.16%	Distributing	N/A	
Class DH	1.10%	0.16%	Accumulating	N/A	
Class D3H	1.50%	0.16%	Distributing	N/A	
Class EH	1.10%	0.16%	Distributing	N/A	
Class MBxH	1.50%	0.16%	Distributing	N/A	
Class MH	1.50%	0.16%	Accumulating	N/A	
Class M2	2.50%	0.16%	Accumulating	N/A	
Class M2H	2.50%	0.16%	Accumulating	N/A	

January 2023 392 / 1075

Class M3	2.50%	0.16%	Distributing	N/A	
Class M3H	2.50%	0.16%	Distributing	N/A	
Privileged share classes			.,,		
Class C	0.55%	0.16%	Distributing	N/A	
Class CH	0.55%	0.16%	Distributing	N/A	
Class Cx	0.55%	0.16%	Distributing	N/A	
Class CxH	0.55%	0.16%	Distributing	N/A	
Class F	0.55%	0.16%	Accumulating	N/A	
Class FH	0.55%	0.16%	Accumulating	N/A	
Class G	0.55%	0.16%	Distributing	N/A	
Class GH	0.55%	0.16%	Distributing	N/A	
Institutional share class	es				
Class IH	0.55%	0.12%	Accumulating	N/A	
Class OIH	0.55%	0.12%	Accumulating	N/A	
Class IB	0.55%	0.12%	Distributing	N/A	
Class IBx	0.55%	0.12%	Distributing	N/A	
Class IBH	0.55%	0.12%	Distributing	N/A	
Class IBxH	0.55%	0.12%	Distributing	N/A	
Class IE	0.55%	0.12%	Distributing	N/A	
Class IEH	0.55%	0.12%	Distributing	N/A	
Class IMH	0.75%	0.12%	Accumulating	N/A	
Class IMBxH	0.75%	0.12%	Distributing	N/A	
Class ZH	0.00%	0.00%	Accumulating	N/A	
Class Z2H	0.00%	0.00%	Accumulating	N/A	
Class ZB	0.00%	0.00%	Distributing	N/A	
Class ZBH	0.00%	0.00%	Distributing	N/A	

See Section 3.1 for a more detailed description of all Fees and Expenses.

January 2023 393 / 1075

e) Robeco Sustainable Asian Bonds

Investment policy

Objective

The Sub-fund aims to provide long term capital growth while at the same time promoting certain ESG (i.e. Environmental, Social and corporate Governance) characteristics and integrating sustainability risks in the investment process.

Strategy

The Sub-fund invests at least two-thirds of its total assets in bonds (which may include contingent convertible bonds (also "CoCo" bonds)) and similar fixed income securities and asset backed securities issued by entities incorporated or exercising a preponderant part of their economic activities in Asia.

The Sub-fund has sustainable investment as its objective, within the meaning of Article 8 of the Regulation (EU) 2019/2088 of 27 November 2019 on sustainability-related disclosures in the financial sector. The Sub-fund strives for economic results, while at the same time taking into account environmental, social and governance characteristics which are further explained in Appendix VIII.

The Sub-fund is actively managed. The majority of bonds selected will be components of the Benchmark, but bonds outside the Benchmark may be selected too. The Sub-fund can deviate substantially from the weightings of the Benchmark. The Sub-fund aims to outperform the Benchmark over the long run, whilst still controlling relative risk through the applications of limits (on currencies) to the extent of deviation from the Benchmark. This will consequently limit the deviation of the performance relative to the Benchmark.

The Benchmark is a broad market weighted index that is not consistent with the sustainable objective of the Sub-fund.

Financial instruments and Investment restrictions

The Sub-fund may also invest in money market instruments, bank deposits (other than deposits at sight) and other eligible liquid assets for treasury purposes and in case of unfavourable market conditions.

The Sub-fund may hold up to 20% of its net assets in ancillary liquid assets (bank deposits at sight, such as cash held in current accounts). Under exceptionally unfavourable market conditions and if justified in the interest of the Shareholders, the Sub-fund may temporarily exceed the aforementioned limit for investment in ancillary liquid assets and other liquid instruments.

The Sub-fund will invest in financial derivative instruments for hedging and optimal portfolio management purposes but also to actively take positions in the global bond, money market, interest rates and currency markets.

In case the Sub-fund uses derivatives for other purposes than duration and/or currency adjustments and/or inflation adjustments, the underlying of such investments shall comply with the investment policy.

The buying or selling of exchange traded and over-the-counter derivatives are permitted, including but not limited to interest rate futures, bond futures, swap note futures), options, swaps (including but not limited to interest rate swaps, credit default swaps ("CDS"), index swaps, CDS basket swaps and cross currency swaps) and currency forwards.

The Sub-fund may invest up to 20% of its net assets in onshore debt securities issued within the PRC through Bond Connect.

The Sub-fund may not invest more than:

- 20% of its total assets in asset backed securities;
- 10% of its total assets in equities or other participation rights (these holdings may only result from corporate actions and/or debt restructuring and not from direct investments by the Sub-fund) or in other UCIs and/or UCITS that may be managed by an Affiliated Entity;
- 25% of its total assets in convertible bonds (including up to 20% of its total assets in contingent convertible bonds (also "CoCo" bonds); and
- one third of its total assets in money market instruments.

The Sub-fund will not invest directly in:

 equities (with the exception of equities which are received as a result of a corporate action and/or debt restructuring), or

January 2023 394 / 1075

- swaptions.

Currency

The Sub-fund aims to align the currency exposure of the Sub-fund with the Benchmark including through the use of derivatives.

Profile of the typical Investor

The Sub-fund is suitable for Investors who seek ESG considerations to be integrated as binding element in the investment process, while still seeking optimum returns. It is also suitable for informed and/or experienced Investors wishing to attain defined investment objectives. The Sub-fund does not provide a capital guarantee. The Investor must be able to accept volatility. This Sub-fund is suitable for Investors who can afford to set aside the capital for at least 4-5 years. It can accommodate the investment objective of capital growth, income and/or portfolio diversification.

Please note that such information is provided for reference only and Investors should consider their own circumstances, including without limitation, their own risk tolerance level, financial circumstance, investment objective etc., before making any investment decisions. If in doubt, Investors should seek professional advice.

Risk profile of the Sub-fund

The investments in bonds and debt instruments may involve risks (for example linked to the default of the issuers, downgrading, exchange rates, interest rates, liquidity and inflation). The Sub-fund's investments are subject to market fluctuations. No assurance can, therefore, be given that the Sub-fund's investment objective will be achieved. It cannot be guaranteed either that the value of a Share in the Sub-fund will not fall below its value at the time of acquisition.

The sustainability risk profile can be split into different sustainability risk sources and expressed using five categories, ranging from (1) very low risk till (5) very high risk. The risk classification relates to both the probability and potential negative impact of sustainability risk on the portfolio return. The classification relates to the portfolio only: there is no comparison to any benchmark.

Robeco distinguishes between sustainability risk of companies and governments. For companies, there is a total risk classification, a classification of environmental risks, a classification of social risks, and a classification of governance risk. The classifications are based on a variety of Environmental, Social, and Governance (ESG) issues provided by a third party that is specialized in the assessment of sustainability risks. The classification provides an indication of the probability and potential impact of an ESG event in the period of one year.

Company Risk	←Lowest			Highest →
Sustainability Risk (Overall)			Χ	
Environmental Risk		Χ		
Social Risk			Χ	
Governance Risk			Χ	

For investments in government bonds, there is a total sustainability risk classification, a classification of environmental risk, a classification of social risk, and a classification of governance risk. The classifications are based on an internal sustainability risk metric for country sustainability risk. These indicators are based on a fixed set of Environmental, Social, and Governance criteria. The classification provides an indication of the probability and potential impact of at least one year.

Government Risk	← Lowest				Highest →
Sustainability Risk (Overall)			Χ		
Environmental Risk				Χ	
Social Risk			Χ		
Governance Risk		Χ			

January 2023 395 / 1075

Robeco makes use of a climate risk metric provided by a third party specialized in climate risk. Based on a 1.5-degrees decarbonization pathway, the potential impact of climate transition risk is estimated. This is a reflection of the potential decarbonization costs for the next 80 years, of which the heavy point is estimated to be approximately in 15 years. This impact on return is compared to the market risk profile of the fund and turned into risk classification.

Company Risk	← Lowest	Highest →
Climate Transition Risk		X

Climate change leads to extreme weather events that may have a negative economic impact on investments. Based on a climate risk model provided by a third party specialized in climate risk, the physical risks that the portfolio is most vulnerable to are assessed. This Sub-fund's primary physical risks are (1) Coastal Flooding, (2) Extreme Heat, and (3) Fluvial Flooding.

Climate risk models are complex and surrounded by a high degree of uncertainty as result of assumptions and availability of data. As result, a change in the methodology may lead to a change in the risk classification. The climate risk model assesses the potential costs for decarbonizing for companies. Active policies and ambitions of companies are not taken into account contrary to the 'ESG' scores that focus on policies and ambitions.

Risk considerations for the Subfund Investors should note that, in addition to the above mentioned risks, the investment strategy and risks inherent to the Sub-fund are not typically encountered in traditional fixed income long only funds. The Sub-fund may use derivatives as part of its investment strategy and such investments are inherently volatile and the Sub-fund could potentially be exposed to additional risks and costs should the market move against it. The Sub-fund may also use derivatives to take short synthetic positions in some investments. Should the value of such investment increase, it will have a negative effect on the Sub-fund's value. In extreme market conditions, the Sub-fund may be faced with the theoretically unlimited losses. Such extreme market conditions could mean that Investors could, in certain circumstances, face minimal or no returns, or may even suffer a loss on such investments.

The Sub-fund may invest in mainland China in the CIBM through Bond Connect. Please refer to Section 4-Risk Considerations for more information of the risks regarding the CIBM and Bond Connect.

The Sub-fund aims to be eligible for the Singapore offshore fund tax exemption regime. As with tax law and regulations in general, the offshore fund exemption regime is subject to interpretation and application by the tax authorities may deviate, which could lead to additional tax costs for the Subfund.

The investment risk will be measured using quantitative techniques. The investment risk of using derivatives is also incorporated in these quantitative techniques. For more information regarding e.g. the exposure calculation method, the maximum leverage or the expected levels of leverage as a result of the use of derivatives as well as a brief explanation as to the basis for such calculation, please consult APPENDIX III — RISK MANAGEMENT PROCESS.

Portfolio Manager

The Management Company has appointed Robeco Singapore Private Limited as Portfolio Manager. Accordingly, Robeco Singapore Private Limited may be in charge of all or part of the day-to-day management of the assets of the Sub-fund. The agreement with Robeco Singapore Private Limited shall terminate immediately on termination of the Management Company Services Agreement.

Base currency USD

Type of Currency Hedged Share Classes (H)

Issue date 17 May 2022

January 2023 396 / 1075

Cut-off time Cut-off time, as described in Section 2.3 "Issue of Shares" and Section 2.5 "Redemption of Shares", is 16:00 CET the Valuation Day preceding the Valuation Day for which the order is made.

Share Class	Management fee	Service fee	Туре	Performance Fee portion
Regular share cla	sses			
Class A	1.30%	0.16%	Accumulating	N/A
Class AH	1.30%	0.16%	Accumulating	N/A
Class A1	1.30%	0.16%	Distributing	N/A
Class A1H	1.30%	0.16%	Distributing	N/A
Class B	1.00%	0.16%	Distributing	N/A
Class BH	1.00%	0.16%	Distributing	N/A
Class Bx	1.00%	0.16%	Distributing	N/A
Class BxH	1.00%	0.16%	Distributing	N/A
Class D	1.00%	0.16%	Accumulating	N/A
Class DH	1.00%	0.16%	Accumulating	N/A
Class D2H	1.50%	0.16%	Accumulating	N/A
Class D3H	1.50%	0.16%	Distributing	N/A
Class EH	1.00%	0.16%	Distributing	N/A
Class M	1.75%	0.16%	Accumulating	N/A
Class MH	1.75%	0.16%	Accumulating	N/A
Class M2	2.50%	0.16%	Accumulating	N/A
Class M2H	2.50%	0.16%	Accumulating	N/A
Class M3	2.50%	0.16%	Distributing	N/A
Class M3H	2.50%	0.16%	Distributing	N/A
Privileged share of				
Class C	0.50%	0.16%	Distributing	N/A
Class CH	0.50%	0.16%	Distributing	N/A
Class Cx	0.50%	0.16%	Distributing	N/A
Class CxH	0.50%	0.16%	Distributing	N/A
Class F	0.50%	0.16%	Accumulating	N/A
Class FH	0.50%	0.16%	Accumulating	N/A
Class G	0.50%	0.16%	Distributing	N/A
Class GH	0.50%	0.16%	Distributing	N/A
Class S	0.50%	0.16%	Accumulating	N/A
Class SH	0.50%	0.16%	Accumulating	N/A
Institutional share		0.100/		***
Class I	0.50%	0.12%	Accumulating	N/A
Class IH	0.50%	0.12%	Accumulating	N/A
Class IB	0.50%	0.12%	Distributing	N/A
Class IBH	0.50%	0.12%	Distributing	N/A
Class IBx	0.50%	0.12%	Distributing	N/A
Class IBxH	0.50%	0.12%	Distributing	N/A
Class IE	0.50%	0.12%	Distributing	N/A
Class IEH	0.50%	0.12%	Distributing	N/A
Class IExH	0.50%	0.12%	Distributing	N/A
Class Z	0.00%	0.00%	Accumulating	N/A
Class ZH	0.00%	0.00%	Accumulating	N/A
Class ZB	0.00%	0.00%	Distributing	N/A
Class ZBH	0.00%	0.00%	Distributing	N/A

See Section 3.1 for a more detailed description of all Fees and Expenses.

January 2023 397 / 1075

f) RobecoSAM Euro SDG Credits

Investment policy

Objective

The Sub-fund aims to provide long term capital growth while at the same time promoting certain ESG (i.e. Environmental, Social and corporate Governance) characteristics and integrating sustainability risks in the investment process.

Strategy

The Sub-fund invests at least two-thirds of its total assets in non-government bonds and similar non-government fixed income securities, denominated in the EURO currency, with a minimal rating of "BBB-" or equivalent by at least one of the recognized rating agencies.

The Sub-fund promotes environmental and/or social characteristics within the meaning of Article 8 of the Regulation (EU) 2019/2088 of 27 November 2019 on sustainability-related disclosures in the financial sector. The Sub-fund strives for economic results, while at the same time taking into account environmental, social and governance characteristics which are further explained in Appendix VIII.

The Sub-fund takes explicitly into account the contribution of a company to the United Nations Sustainable Development Goals (SDG). The portfolio is built on the basis of the eligible investment universe and an internally developed SDG framework for mapping and measuring SDG contributions, about which more information can be obtained via the website www.robeco.com/si. The Sub-fund also has the ability to have an active dialogue with the invested companies to motivate these companies to improve their contribution to the United Nations Sustainable Development Goals (SDG). It does however not intend to acquire a large percentage of outstanding shares with the purpose of enabling the Sub-fund to significantly influence the management of the invested companies. Next to advancing the SDGs the Sub-fund also takes into account environmental, social and governance characteristics which are further explained in Appendix VIII.

The Sub-fund is actively managed. The majority of bonds selected will be components of the Benchmark, but bonds outside the Benchmark may be selected too. The Sub-fund can deviate substantially from the weightings of the Benchmark. The Sub-fund aims to outperform the Benchmark over the long run, whilst still controlling relative risk through the applications of limits (on currencies and issuers) to the extent of deviation from the Benchmark. This will consequently limit the deviation of the performance relative to the Benchmark.

The Benchmark is a broad market weighted index that is not consistent with the environmental, social and governance characteristics promoted by the Sub-fund.

Financial instruments and Investment restrictions

The Sub-fund may also invest in money market instruments, bank deposits (other than deposits at sight) and other eligible liquid assets for treasury purposes and in case of unfavourable market conditions.

The Sub-fund may hold up to 20% of its net assets in ancillary liquid assets (bank deposits at sight, such as cash held in current accounts). Under exceptionally unfavourable market conditions and if justified in the interest of the Shareholders, the Sub-fund may temporarily exceed the aforementioned limit for investment in ancillary liquid assets and other liquid instruments.

The Sub-fund will invest in financial derivative instruments for hedging and optimal portfolio management purposes but also to actively take positions in the global bond, money market and currency markets.

In case the Sub-fund uses derivatives for other purposes than duration and/or currency adjustments and/or inflation adjustments, the underlying of such investments shall comply with the investment policy.

The buying or selling of exchange traded and over-the-counter derivatives are permitted, including but not limited to interest rate futures, bond futures, swap note futures), options, swaps (including but not limited to interest rate swaps, credit default swaps ("CDS"), index swaps, CDS basket swaps and cross currency swaps) and currency forwards.

The Sub-fund may not invest more than:

- 10% of its total assets in equities or other participation rights (these holdings may only result from corporate actions and/or debt restructuring and not from direct investments by the Sub-fund) or in other UCIs and/or UCITS that may be managed by an Affiliated Entity;
- 25% of its total assets in convertible bonds (including up to 20% of its total assets in contingent convertible bonds (also "CoCo" bonds)); and

January 2023 398 / 1075

one third of its total assets in money market instruments.

The Sub-fund will not invest directly in:

- equities (with the exception of equities which are received as a result of a corporate action and/or debt restructuring), or
- swaptions.

Currency

The Sub-fund aims to align the currency exposure of the Sub-fund with the Benchmark including through the use of derivatives.

Profile of the typical Investor

The Sub-fund is suitable for Investors who seek ESG considerations to be integrated as binding element in the investment process, while still seeking optimum returns. It is also suitable for informed and/or experienced Investors wishing to attain defined investment objectives. The Sub-fund does not provide a capital guarantee. The Investor must be able to accept moderate volatility. This Sub-fund is suitable for Investors who can afford to set aside the capital for at least 4-5 years. It can accommodate the investment objective of capital growth, income and/or portfolio diversification.

Please note that such information is provided for reference only and Investors should consider their own circumstances, including without limitation, their own risk tolerance level, financial circumstance, investment objective etc., before making any investment decisions. If in doubt, Investors should seek professional advice.

Risk profile of the Sub-fund

The investments in bonds and debt instruments may involve risks (for example linked to the default of the issuers, downgrading, exchange rates, interest rates, liquidity and inflation). The Sub-fund's investments are subject to market fluctuations. No assurance can, therefore, be given that the Sub-fund's investment objective will be achieved. It cannot be guaranteed either that the value of a Share in the Sub-fund will not fall below its value at the time of acquisition.

The sustainability risk profile can be split into different sustainability risk sources and expressed using five categories, ranging from (1) very low risk till (5) very high risk. The risk classification relates to both the probability and potential negative impact of sustainability risk on the portfolio return. The classification relates to the portfolio only: there is no comparison to any benchmark.

Robeco distinguishes between sustainability risk of companies and governments. For companies, there is a total risk classification, a classification of environmental risks, a classification of social risks, and a classification of governance risk. The classifications are based on a variety of Environmental, Social, and Governance (ESG) issues provided by a third party that is specialized in the assessment of sustainability risks. The classification provides an indication of the probability and potential impact of an ESG event in the period of one year.

Company Risk	Very Low	Low	Medium	High	Very High
Sustainability Risk (Overall)		Χ			
Environmental Risk	Χ				
Social Risk			Χ		
Governance Risk			Χ		

Robeco makes use of a climate risk metric provided by a third party specialized in climate risk. Based on a 1.5-degrees decarbonization pathway, the potential impact of climate transition risk is estimated. This is a reflection of the potential decarbonization costs for the next 80 years, of which the heavy point is estimated to be approximately in 15 years. This impact on return is compared to the market risk profile of the fund and turned into risk classification.

Company Risk	Very Low	Low	Medium	High	Very High
Climate Transition Risk	Χ				

January 2023 399 / 1075

Climate change leads to extreme weather events that may have a negative economic impact on investments. Based on a climate risk model provided by a third party specialized in climate risk, the physical risks that the portfolio is most vulnerable to are assessed. This Sub-fund's primary physical risks are (1) Extreme Heat, (2) Coastal Flooding, and (3) Fluvial Flooding.

Climate risk models are complex and surrounded by a high degree of uncertainty as result of assumptions and availability of data. As result, a change in the methodology may lead to a change in the risk classification. The climate risk model assesses the potential costs for decarbonizing for companies. Active policies and ambitions of companies are not taken into account contrary to the 'ESG' scores that focus on policies and ambitions.

Risk considerations for the Subfund Investors should note that, in addition to the above mentioned risks, the investment strategy and risks inherent to the Sub-fund are not typically encountered in traditional fixed income long only funds. The Sub-fund may use derivatives as part of its investment strategy and such investments are inherently volatile and the Sub-fund could potentially be exposed to additional risks and costs should the market move against it. The Sub-fund may also use derivatives to take short synthetic positions in some investments. Should the value of such investment increase, it will have a negative effect on the Sub-fund's value. In extreme market conditions, the Sub-fund may be faced with the theoretically unlimited losses. Such extreme market conditions could mean that Investors could, in certain circumstances, face minimal or no returns, or may even suffer a loss on such investments.

The investment risk will be measured using quantitative techniques. The investment risk of using derivatives is also incorporated in these quantitative techniques. For more information regarding e.g. the exposure calculation method, the maximum leverage or the expected levels of leverage as a result of the use of derivatives as well as a brief explanation as to the basis for such calculation, please consult APPENDIX III — RISK MANAGEMENT PROCESS.

Base currency

EUR

Type of Currency Hedged Share Classes (H)

NAV Hedge

Issue date

18 May 2010

Share Class	Management fee	Service fee	Туре	Performance Fee portion	
Regular share classes					
Class A	1.30%	0.16%	Accumulating	N/A	
Class AH	1.30%	0.16%	Accumulating	N/A	
Class A1	1.30%	0.16%	Distributing	N/A	
Class A1H	1.30%	0.16%	Distributing	N/A	
Class B	0.70%	0.16%	Distributing	N/A	
Class BH	0.70%	0.16%	Distributing	N/A	
Class Bx	0.70%	0.16%	Distributing	N/A	
Class BxH	0.70%	0.16%	Distributing	N/A	
Class D	0.70%	0.16%	Accumulating	N/A	
Class DH	0.70%	0.16%	Accumulating	N/A	
Class D2	1.50%	0.16%	Accumulating	N/A	
Class D2H	1.50%	0.16%	Accumulating	N/A	
Class D3	1.50%	0.16%	Distributing	N/A	
Class D3H	1.50%	0.16%	Distributing	N/A	
Class E	0.70%	0.16%	Distributing	N/A	
Class EH	0.70%	0.16%	Distributing	N/A	
Class OE	0.70%	0.16%	Distributing	N/A	
Class OEH	0.70%	0.16%	Distributing	N/A	
Class M	1.75%	0.16%	Accumulating	N/A	
Class MH	1.75%	0.16%	Accumulating	N/A	
Class M2	1.50%	0.16%	Accumulating	N/A	
Class M2H	1.50%	0.16%	Accumulating	N/A	
Class M3	1.50%	0.16%	Distributing	N/A	

January 2023 400 / 1075

Class M3H	1.50%	0.16%	Distributing	N/A	
Privileged share class	es				
Class C	0.35%	0.16%	Distributing	N/A	
Class CH	0.35%	0.16%	Distributing	N/A	
Class Cx	0.35%	0.16%	Distributing	N/A	
Class CxH	0.35%	0.16%	Distributing	N/A	
Class F	0.35%	0.16%	Accumulating	N/A	
Class FH	0.35%	0.16%	Accumulating	N/A	
Class G	0.35%	0.16%	Distributing	N/A	
Class GH	0.35%	0.16%	Distributing	N/A	
Institutional share cla	isses				
Class I	0.35%	0.12%	Accumulating	N/A	
Class IH	0.35%	0.12%	Accumulating	N/A	
Class OI	0.35%	0.12%	Accumulating	N/A	
Class OIH	0.35%	0.12%	Accumulating	N/A	
Class IB	0.35%	0.12%	Distributing	N/A	
Class IBx	0.35%	0.12%	Distributing	N/A	
Class IBH	0.35%	0.12%	Distributing	N/A	
Class IBxH	0.35%	0.12%	Distributing	N/A	
Class IE	0.35%	0.12%	Distributing	N/A	
Class IEH	0.35%	0.12%	Distributing	N/A	
Class Z	0.00%	0.00%	Accumulating	N/A	
Class ZH	0.00%	0.00%	Accumulating	N/A	
Class ZB	0.00%	0.00%	Distributing	N/A	
Class ZBH	0.00%	0.00%	Distributing	N/A	

See Section 3.1 for a more detailed description of all Fees and Expenses.

January 2023 401 / 1075

g) Robeco Financial Institutions Bonds

Investment policy

Objective

The Sub-fund aims to provide long term capital growth while at the same time promoting certain ESG (i.e. Environmental, Social and corporate Governance) characteristics and integrating sustainability risks in the investment process.

Strategy

The Sub-fund invests primarily (at least 70% of its total assets) in subordinated non-government bonds and similar non-government fixed income securities (contingent convertible bonds (also "CoCo" bonds) included) with a minimal rating of "BBB-" or equivalent by at least one of the recognized rating agencies, and which are issued by financial institutions, denominated in the EURO currency. The Sub-fund may continue to hold such non-government bonds and similar non-government fixed income securities even if they are subsequently downgraded.

The Sub-fund promotes environmental and/or social characteristics within the meaning of Article 8 of the Regulation (EU) 2019/2088 of 27 November 2019 on sustainability-related disclosures in the financial sector. The Sub-fund strives for economic results, while at the same time taking into account environmental, social and governance characteristics which are further explained in Appendix VIII.

The Sub-fund is actively managed. The majority of bonds selected will be components of the Benchmark, but bonds outside the Benchmark may be selected too. The Sub-fund can deviate substantially from the weightings of the Benchmark. The Sub-fund aims to outperform the Benchmark over the long run, whilst still controlling relative risk through the applications of limits (on currencies and issuers) to the extent of deviation from the Benchmark. This will consequently limit the deviation of the performance relative to the Benchmark.

The Benchmark is a broad market weighted index that is not consistent with the environmental, social and governance characteristics promoted by the Sub-fund.

Financial instruments and Investment restrictions

The Sub-fund may also invest in money market instruments, bank deposits (other than deposits at sight) and other eligible liquid assets for treasury purposes and in case of unfavourable market conditions.

The Sub-fund may hold up to 20% of its net assets in ancillary liquid assets (bank deposits at sight, such as cash held in current accounts). Under exceptionally unfavourable market conditions and if justified in the interest of the Shareholders, the Sub-fund may temporarily exceed the aforementioned limit for investment in ancillary liquid assets and other liquid instruments.

The Sub-fund will invest in financial derivative instruments for hedging and optimal portfolio management as well as investment purposes. The Company will take active positions in the global bond, money market and currency markets.

In case the Sub-fund uses derivatives for other purposes than duration and/or currency adjustments and/or inflation adjustments, the underlying of such investments respects the investment policy.

The buying or selling of exchange traded and over-the-counter derivatives are permitted, including but not limited to interest rate futures, bond futures, swap note futures), options, swaps (including but not limited to interest rate swaps, credit default swaps ("CDS"), index swaps, CDS basket swaps and cross currency swaps) and currency forwards.

The Sub-fund may not invest more than:

- 10% of its total assets in equities or other participation rights (these holdings may only result from corporate actions and/or debt restructuring and not from direct investments by the Sub-fund) or in other UCIs and/or UCITS that may be managed by an Affiliated Entity;
- 25% of its total assets in convertible bonds (including up to 20% of its total assets in contingent convertible bonds (also "CoCo" bonds)); and
- one third of its total assets in money market instruments.

The Sub-fund will not invest directly in:

- equities (with the exception of equities which are received as a result of a corporate action and/or debt restructuring), or
- swaptions.

January 2023 402 / 1075



Currency

The Sub-fund aims to align the currency exposure of the Sub-fund with the Benchmark including through the use of derivatives.

Profile of the typical Investor

The Sub-fund is suitable for Investors who seek ESG considerations to be integrated as binding element in the investment process, while still seeking optimum returns. It is also suitable for informed and/or experienced Investors wishing to attain defined investment objectives. The Sub-fund does not provide a capital guarantee. The Investor must be able to accept volatility. This Sub-fund is suitable for Investors who can afford to set aside the capital for at least 4-5 years. It can accommodate the investment objective of capital growth, income and/or portfolio diversification.

Please note that such information is provided for reference only and Investors should consider their own circumstances, including without limitation, their own risk tolerance level, financial circumstance, investment objective etc., before making any investment decisions. If in doubt, Investors should seek professional advice.

Risk profile of the Sub-fund

The investments in bonds and debt instruments may involve risks (for example linked to the default of the issuers, downgrading, exchange rates, interest rates, liquidity and inflation). The Sub-fund's investments are subject to market fluctuations. No assurance can, therefore, be given that the Sub-fund's investment objective will be achieved. It cannot be guaranteed either that the value of a Share in the Sub-fund will not fall below its value at the time of acquisition.

The sustainability risk profile can be split into different sustainability risk sources and expressed using five categories, ranging from (1) very low risk till (5) very high risk. The risk classification relates to both the probability and potential negative impact of sustainability risk on the portfolio return. The classification relates to the portfolio only: there is no comparison to any benchmark.

Robeco distinguishes between sustainability risk of companies and governments. For companies, there is a total risk classification, a classification of environmental risks, a classification of social risks, and a classification of governance risk. The classifications are based on a variety of Environmental, Social, and Governance (ESG) issues provided by a third party that is specialized in the assessment of sustainability risks. The classification provides an indication of the probability and potential impact of an ESG event in the period of one year.

Company Risk	Very Low	Low	Medium	High	Very High
Sustainability Risk (Overall)		Χ			
Environmental Risk	Χ				
Social Risk		Χ			
Governance Risk			Χ		

Robeco makes use of a climate risk metric provided by a third party specialized in climate risk. Based on a 1.5-degrees decarbonization pathway, the potential impact of climate transition risk is estimated. This is a reflection of the potential decarbonization costs for the next 80 years, of which the heavy point is estimated to be approximately in 15 years. This impact on return is compared to the market risk profile of the fund and turned into risk classification.

Company Risk	Very Low	Low	Medium	High	Very High
Climate Transition Risk	Χ				

Climate change leads to extreme weather events that may have a negative economic impact on investments. Based on a climate risk model provided by a third party specialized in climate risk, the physical risks that the portfolio is most vulnerable to are assessed. This Sub-fund's primary physical risks are (1) Extreme Heat, (2) Coastal Flooding, and (3) Tropical Cyclone.

January 2023 403 / 1075

Climate risk models are complex and surrounded by a high degree of uncertainty as result of assumptions and availability of data. As result, a change in the methodology may lead to a change in the risk classification. The climate risk model assesses the potential costs for decarbonizing for companies. Active policies and ambitions of companies are not taken into account contrary to the 'ESG' scores that focus on policies and ambitions.

Risk considerations for the Subfund Investors should note that, in addition to the above mentioned risks, the investment strategy and risks inherent to the Sub-fund are not typically encountered in traditional fixed income long only funds. The Sub-fund may use derivatives as part of its investment strategy and such investments are inherently volatile and the Sub-fund could potentially be exposed to additional risks and costs should the market move against it. The Sub-fund may also use derivatives to take short positions in some investments. Should the value of such investment increase, it will have a negative effect on the Subfund's value. In extreme market conditions, the Sub-fund may be faced with the theoretically unlimited losses. Such extreme market conditions could mean that Investors could, in certain circumstances, face minimal or no returns, or may even suffer a loss on such investments. The portfolio may have significant exposure to less creditworthy and less liquid instrument types, such as high yield bonds and subordinated bonds: High yield bonds are by nature relatively less liquid. Subordinated bonds have a lower priority than other bonds of the issuer in case of liquidation during bankruptcy in the hierarchy of creditors.

The Sub-fund may invest in contingent convertible bonds. If the financial strength of a bond's issuer falls by a predetermined threshold, the bond may suffer substantial or total losses of capital.

The investment risk will be measured using quantitative techniques. The investment risk of using derivatives is also incorporated in these quantitative techniques. For more information regarding e.g. the exposure calculation method, the maximum leverage or the expected levels of leverage as a result of the use of derivatives as well as a brief explanation as to the basis for such calculation, please consult APPENDIX III — RISK MANAGEMENT PROCESS.

Base currency

EUR

Type of Currency Hedged Share Classes (H) NAV Hedge

Issue date

16 May 2011

Share Classes	Management fee	Service fee	Туре	Performance Fee portion
Regular share classes				
Class AH	1.30%	0.16%	Accumulating	N/A
Class A1H	1.30%	0.16%	Distributing	N/A
Class BH	0.80%	0.16%	Distributing	N/A
Class BxH	0.80%	0.16%	Distributing	N/A
Class DH	0.80%	0.16%	Accumulating	N/A
Class ODH	0.80%	0.16%	Accumulating	N/A
Class D2H	1.50%	0.16%	Accumulating	N/A
Class D3H	1.50%	0.16%	Distributing	N/A
Class EH	0.80%	0.16%	Distributing	N/A
Class MH	1.00%	0.16%	Accumulating	N/A
Class M2	2.50%	0.16%	Accumulating	N/A
Class M2H	1.75%	0.16%	Accumulating	N/A
Class M3	2.50%	0.16%	Distributing	N/A
Class M3H	1.75%	0.16%	Distributing	N/A
Privileged share classe	S			
Class C	0.40%	0.16%	Distributing	N/A
Class CH	0.40%	0.16%	Distributing	N/A
Class Cx	0.40%	0.16%	Distributing	N/A
Class CxH	0.40%	0.16%	Distributing	N/A
Class F	0.40%	0.16%	Accumulating	N/A

January 2023 404 / 1075

Class FH	0.40%	0.16%	Accumulating	N/A	
Class OFH	0.40%	0.16%	Accumulating	N/A	
Class G	0.40%	0.16%	Distributing	N/A	
Class GH	0.40%	0.16%	Distributing	N/A	
Institutional share clas	ses				
Class IH	0.40%	0.12%	Accumulating	N/A	
Class OIH	0.40%	0.12%	Accumulating	N/A	
Class IB	0.40%	0.12%	Distributing	N/A	
Class IBx	0.40%	0.12%	Distributing	N/A	
Class IBH	0.40%	0.12%	Distributing	N/A	
Class IBxH	0.40%	0.12%	Distributing	N/A	
Class IE	0.40%	0.12%	Distributing	N/A	
Class IEH	0.40%	0.12%	Distributing	N/A	
Class IExH	0.40%	0.12%	Distributing	N/A	
Class Y	0.40%	0.12%	Distributing	N/A	
Class YE	0.40%	0.12%	Distributing	N/A	
Class ZH	0.00%	0.00%	Accumulating	N/A	
Class Z2H	0.00%	0.00%	Accumulating	N/A	
Class ZB	0.00%	0.00%	Distributing	N/A	
Class ZBH	0.00%	0.00%	Distributing	N/A	
Class ZEH	0.00%	0.00%	Distributing	N/A	

See Section 3.1 for a more detailed description of all Fees and Expenses.

January 2023 405 / 1075

h) Robeco Investment Grade Corporate Bonds

Investment policy

Objective

The Sub-fund aims to provide long term capital growth while at the same time promoting certain ESG (i.e. Environmental, Social and corporate Governance) characteristics and integrating sustainability risks in the investment process.

Strategy

The Sub-fund invests at least two-thirds of its total assets in non-government bonds and similar non-government fixed income securities with a minimal rating of "BBB-" or equivalent by at least one of the recognized rating agencies, and which are issued by non-financial institutions, denominated in the EURO currency. The Sub-fund may continue to hold such non-government bonds and similar non-government fixed income securities even if they are subsequently downgraded.

The Sub-fund promotes environmental and/or social characteristics within the meaning of Article 8 of the Regulation (EU) 2019/2088 of 27 November 2019 on sustainability-related disclosures in the financial sector. The Sub-fund strives for economic results, while at the same time taking into account environmental, social and governance characteristics which are further explained in Appendix VIII.

The Sub-fund is actively managed. The majority of bonds selected will be components of the Benchmark, but bonds outside the Benchmark may be selected too. The Sub-fund can deviate substantially from the weightings of the Benchmark. The Sub-fund aims to outperform the Benchmark over the long run, whilst still controlling relative risk through the applications of limits (on currencies and issuers) to the extent of deviation from the Benchmark. This will consequently limit the deviation of the performance relative to the Benchmark.

The Benchmark is a broad market weighted index that is not consistent with the environmental, social and governance characteristics promoted by the Sub-fund.

Financial instruments and Investment restrictions

The Sub-fund may also invest in money market instruments, bank deposits (other than deposits at sight) and other eligible liquid assets for treasury purposes and in case of unfavourable market conditions.

The Sub-fund may hold up to 20% of its net assets in ancillary liquid assets (bank deposits at sight, such as cash held in current accounts). Under exceptionally unfavourable market conditions and if justified in the interest of the Shareholders, the Sub-fund may temporarily exceed the aforementioned limit for investment in ancillary liquid assets and other liquid instruments.

The Sub-fund will invest in financial derivative instruments for hedging and optimal portfolio management as well as investment purposes. The Company will take active positions in the global bond, money market and currency markets.

In case the Sub-fund uses derivatives for other purposes than duration and/or currency adjustments and/or inflation adjustments, the underlying of such investments respects the investment policy.

The buying or selling of exchange traded and over-the-counter derivatives are permitted, including but not limited to interest rate futures, bond futures, swap note futures), options, swaps (including but not limited to interest rate swaps, credit default swaps ("CDS"), index swaps, CDS basket swaps and cross currency swaps) and currency forwards.

The Sub-fund may not invest more than:

- 10% of its total assets in equities or other participation rights (these holdings may only result from corporate actions and/or debt restructuring and not from direct investments by the Sub-fund) or in other UCIs and/or UCITS that may be managed by an Affiliated Entity;
- 10% of its total assets in issue that have a rating below BBB- by at least one of the recognized rating agencies;
- 25% of its total assets in convertible bonds; and
- one third of its total assets in money market instruments.

The Sub-fund will not invest directly in:

- equities (with the exception of equities which are received as a result of a corporate action and/or debt restructuring), or
- swaptions.

January 2023 406 / 1075

Currency

The Sub-fund aims to align the currency exposure of the Sub-fund with the Benchmark including through the use of derivatives.

Profile of the typical Investor

The Sub-fund is suitable for Investors who seek ESG considerations to be integrated as binding element in the investment process, while still seeking optimum returns. It is also suitable for informed and/or experienced Investors wishing to attain defined investment objectives. The Sub-fund does not provide a capital guarantee. The Investor must be able to accept moderate volatility. This Sub-fund is suitable for Investors who can afford to set aside the capital for at least 4-5 years. It can accommodate the investment objective of capital growth, income and/or portfolio diversification.

Please note that such information is provided for reference only and Investors should consider their own circumstances, including without limitation, their own risk tolerance level, financial circumstance, investment objective etc., before making any investment decisions. If in doubt, Investors should seek professional advice.

Risk profile of the Sub-fund

The investments in bonds and debt instruments may involve risks (for example linked to the default of the issuers, downgrading, exchange rates, interest rates, liquidity and inflation). The Sub-fund's investments are subject to market fluctuations. No assurance can, therefore, be given that the Sub-fund's investment objective will be achieved. It cannot be guaranteed either that the value of a Share in the Sub-fund will not fall below its value at the time of acquisition.

The sustainability risk profile can be split into different sustainability risk sources and expressed using five categories, ranging from (1) very low risk till (5) very high risk. The risk classification relates to both the probability and potential negative impact of sustainability risk on the portfolio return. The classification relates to the portfolio only: there is no comparison to any benchmark.

Robeco distinguishes between sustainability risk of companies and governments. For companies, there is a total risk classification, a classification of environmental risks, a classification of social risks, and a classification of governance risk. The classifications are based on a variety of Environmental, Social, and Governance (ESG) issues provided by a third party that is specialized in the assessment of sustainability risks. The classification provides an indication of the probability and potential impact of an ESG event in the period of one year.

Company Risk	Very Low	Low	Medium	High	Very High
Sustainability Risk (Overall)			Χ		
Environmental Risk		Χ			
Social Risk			Χ		
Governance Risk		Χ			

Robeco makes use of a climate risk metric provided by a third party specialized in climate risk. Based on a 1.5-degrees decarbonization pathway, the potential impact of climate transition risk is estimated. This is a reflection of the potential decarbonization costs for the next 80 years, of which the heavy point is estimated to be approximately in 15 years. This impact on return is compared to the market risk profile of the fund and turned into risk classification.

Company Risk	Very Low	Low	Medium	High	Very High
Climate Transition Risk		Χ			

Climate change leads to extreme weather events that may have a negative economic impact on investments. Based on a climate risk model provided by a third party specialized in climate risk, the physical risks that the portfolio is most vulnerable to are assessed. This Sub-fund's primary physical risks are (1) Extreme Heat, (2) Coastal Flooding, and (3) Extreme Precipitation.

January 2023 407 / 1075

Climate risk models are complex and surrounded by a high degree of uncertainty as result of assumptions and availability of data. As result, a change in the methodology may lead to a change in the risk classification. The climate risk model assesses the potential costs for decarbonizing for companies. Active policies and ambitions of companies are not taken into account contrary to the 'ESG' scores that focus on policies and ambitions.

Risk considerations for the Sub-fund

Investors should note that, in addition to the above mentioned risks, the investment strategy and risks inherent to the Sub-fund are not typically encountered in traditional fixed income long only funds. The Sub-fund may use derivatives as part of its investment strategy and such investments are inherently volatile and the Sub-fund could potentially be exposed to additional risks and costs should the market move against it. The Sub-fund may also use derivatives to take short positions in some investments. Should the value of such investment increase, it will have a negative effect on the Sub-fund's value. In extreme market conditions, the Sub-fund may be faced with the theoretically unlimited losses. Such extreme market conditions could mean that Investors could, in certain circumstances, face minimal or no returns, or may even suffer a loss on such investments.

The investment risk will be measured using quantitative techniques. The investment risk of using derivatives is also incorporated in these quantitative techniques. For more information regarding e.g. the exposure calculation method, the maximum leverage or the expected levels of leverage as a result of the use of derivatives as well as a brief explanation as to the basis for such calculation, please consult APPENDIX III — RISK MANAGEMENT PROCESS.

Base currency

EUR

Type of Currency Hedged Share Classes (H) NAV Hedge

Issue date

27 March 2009

Share Classes	Management fee	Service fee	Туре	Performance Fee portion	
Regular share classe	es .				
Class A	1.30%	0.16%	Accumulating	N/A	
Class AH	1.30%	0.16%	Accumulating	N/A	
Class A1	1.30%	0.16%	Distributing	N/A	
Class A1H	1.30%	0.16%	Distributing	N/A	
Class B	0.70%	0.16%	Distributing	N/A	
Class BH	0.70%	0.16%	Distributing	N/A	
Class Bx	0.70%	0.16%	Distributing	N/A	
Class BxH	0.70%	0.16%	Distributing	N/A	
Class D	0.70%	0.16%	Accumulating	N/A	
Class DH	0.70%	0.16%	Accumulating	N/A	
Class D2	1.50%	0.16%	Accumulating	N/A	
Class D2H	1.50%	0.16%	Accumulating	N/A	
Class D3	1.50%	0.16%	Distributing	N/A	
Class D3H	1.50%	0.16%	Distributing	N/A	
Class E	0.70%	0.16%	Distributing	N/A	
Class EH	0.70%	0.16%	Distributing	N/A	
Class M	1.75%	0.16%	Accumulating	N/A	
Class MH	1.75%	0.16%	Accumulating	N/A	
Class M2	2.50%	0.16%	Accumulating	N/A	
Class M2H	2.50%	0.16%	Accumulating	N/A	
Class M3	2.50%	0.16%	Distributing	N/A	
Class M3H	2.50%	0.16%	Distributing	N/A	
Privileged share class	sses				
Class C	0.35%	0.16%	Distributing	N/A	
Class CH	0.35%	0.16%	Distributing	N/A	
Class Cx	0.35%	0.16%	Distributing	N/A	
Class CxH	0.35%	0.16%	Distributing	N/A	
Class F	0.35%	0.16%	Accumulating	N/A	
Class FH	0.35%	0.16%	Accumulating	N/A	

January 2023 408 / 1075

Class G	0.35%	0.16%	Distributing	N/A	
Class GH	0.35%	0.16%	Distributing	N/A	
Institutional share	classes				
Class I	0.35%	0.12%	Accumulating	N/A	
Class IH	0.35%	0.12%	Accumulating	N/A	
Class OI	0.35%	0.12%	Accumulating	N/A	
Class OIH	0.35%	0.12%	Accumulating	N/A	
Class IHi	0.40%	0.12%	Accumulating	N/A	
Class IHHi	0.40%	0.12%	Accumulating	N/A	
Class IB	0.35%	0.12%	Distributing	N/A	
Class IBx	0.35%	0.12%	Distributing	N/A	
Class IBH	0.35%	0.12%	Distributing	N/A	
Class IBxH	0.35%	0.12%	Distributing	N/A	
Class IE	0.35%	0.12%	Distributing	N/A	
Class IEH	0.35%	0.12%	Distributing	N/A	_
Class Z	0.00%	0.00%	Accumulating	N/A	
Class ZH	0.00%	0.00%	Accumulating	N/A	
Class Z2	0.00%	0.00%	Accumulating	N/A	
Class Z2H	0.00%	0.00%	Accumulating	N/A	
Class ZB	0.00%	0.00%	Distributing	N/A	
Class ZBH	0.00%	0.00%	Distributing	N/A	

See Section 3.1 for a more detailed description of all Fees and Expenses.

January 2023 409 / 1075

i) RobecoSAM US Green Bonds

Investment policy

Objective

The Sub-fund has as its sustainable investment objective to finance or re-finance in part or in full new and/or existing environmentally-friendly projects by investing in USD-denominated Green Bonds, while at the same time aiming to provide long term capital growth. The portfolio is managed against the Bloomberg MSCI US Green Bond Index.

Strategy

The Sub-fund invests at least two-thirds of its total assets in USD-denominated green bonds with a minimal rating of "BBB-" or equivalent by at least one of the recognized rating agencies. Green bonds are bonds that are recognized as such by external sources and which proceeds are used to finance or refinance in part or in full new and / or existing environmentally-friendly projects. RIAM's green bonds selection is based on external vendor data or the internally developed framework, about which more information can be obtained via the website www.robeco.com/si.

The Sub-fund has sustainable investment as its objective, within the meaning of Article 9 of the Regulation (EU) 2019/2088 of 27 November 2019 on sustainability-related disclosures in the financial sector. The Sub-fund strives for economic results and pursues environmental, social and governance objectives.

The Sub-fund is actively managed. The majority of bonds selected will be components of the Benchmark, but bonds outside the Benchmark may be selected too. The Sub-fund can deviate substantially from the weightings of the Benchmark. The Sub-fund aims to outperform the Benchmark over the long run, whilst still controlling relative risk through the applications of limits (on currencies and issuers) to the extent of deviation from the Benchmark. This will consequently limit the deviation of the performance relative to the Benchmark.

The Benchmark is aligned with the sustainable investment objective of the Sub-fund by applying clearly defined rules for classifying green bonds.

Financial instruments and Investment restrictions

The Sub-fund may also invest in money market instruments, bank deposits (other than deposits at sight) and other eligible liquid assets for treasury purposes and in case of unfavourable market conditions.

The Sub-fund may hold up to 20% of its net assets in ancillary liquid assets (bank deposits at sight, such as cash held in current accounts). Under exceptionally unfavourable market conditions and if justified in the interest of the Shareholders, the Sub-fund may temporarily exceed the aforementioned limit for investment in ancillary liquid assets and other liquid instruments.

The Sub-fund will invest in financial derivative instruments for hedging, liquidity management (including the usage to manage currency and duration exposures in a cost-effective manner) and optimal portfolio management purposes, but also to actively take positions in the global bond, money market, interest rates and currency markets.

In case the Sub-fund uses derivatives for other purposes than duration and/or currency adjustments and/or inflation adjustments, the underlying of such investments respects the investment policy.

The buying or selling of the following exchange traded and over-the-counter derivatives are permitted: bond and FX futures, interest rate swaps and currency forwards.

The Sub-fund may invest up to 10% of its net assets in onshore debt securities issued within the PRC through Bond Connect.

The Sub-fund may not invest more than:

- 10% of its total assets in equities or other participation rights (these holdings may only result from corporate actions and/or debt restructuring and not from direct investments by the Sub-fund) or in other UCIs and/or UCITS that may be managed by an Affiliated Entity;
- 25% of its total assets in convertible bonds; and
- one third of its total assets in money market instruments.

The Sub-fund will not invest directly in:

- equities (with the exception of equities which are received as a result of a corporate action and/or debt restructuring), or
- swaptions.

January 2023 410 / 1075



Currency

The Sub-fund aims to align the currency exposure of the Sub-fund with the Benchmark including through the use of derivatives.

Profile of the typical Investor

The Sub-fund is suitable for Investors who want their investment to fully contribute to a sustainable objective. It is also suitable for informed and/or experienced Investors wishing to attain defined investment objectives. The Sub-fund does not provide a capital guarantee. The Investor must be able to accept moderate volatility. This Sub-fund is suitable for Investors who can afford to set aside the capital for at least 4-5 years. It can accommodate the investment objective of capital growth, income and/or portfolio diversification.

Please note that such information is provided for reference only and Investors should consider their own circumstances, including without limitation, their own risk tolerance level, financial circumstance, investment objective etc., before making any investment decisions. If in doubt, Investors should seek professional advice.

Risk profile of the Sub-fund

The investments in bonds and debt instruments may involve risks (for example linked to the default of the issuers, downgrading, exchange rates, interest rates, liquidity and inflation). The Sub-fund's investments are subject to market fluctuations. No assurance can, therefore, be given that the Sub-fund's investment objective will be achieved. It cannot be guaranteed either that the value of a Share in the Sub-fund will not fall below its value at the time of acquisition.

The sustainability risk profile can be split into different sustainability risk sources and expressed using five categories, ranging from (1) very low risk till (5) very high risk. The risk classification relates to both the probability and potential negative impact of sustainability risk on the portfolio return. The classification relates to the portfolio only: there is no comparison to any benchmark.

Robeco distinguishes between sustainability risk of companies and governments. For companies, there is a total risk classification, a classification of environmental risks, a classification of social risks, and a classification of governance risk. The classifications are based on a variety of Environmental, Social, and Governance (ESG) issues provided by a third party that is specialized in the assessment of sustainability risks. The classification provides an indication of the probability and potential impact of an ESG event in the period of one year.

Company Risk	← Lowest		Highest →
Sustainability Risk (Overall)		Χ	
Environmental Risk	Χ		
Social Risk		Χ	
Governance Risk		Χ	

For investments in government bonds, there is a total sustainability risk classification, a classification of environmental risk, a classification of social risk, and a classification of governance risk. The classifications are based on an internal sustainability risk metric for country sustainability risk. These indicators are based on a fixed set of Environmental, Social, and Governance criteria. The classification provides an indication of the probability and potential impact of at least one year.

Government Risk	←Lowest	Highest →
Sustainability Risk (Overall)	Χ	
Environmental Risk	Χ	
Social Risk	Χ	
Governance Risk	Χ	

Robeco makes use of a climate risk metric provided by a third party specialized in climate risk. Based on a 1.5-degrees decarbonization pathway, the potential impact of climate transition risk is estimated. This

January 2023 411 / 1075

is a reflection of the potential decarbonization costs for the next 80 years, of which the heavy point is estimated to be approximately in 15 years. This impact on return is compared to the market risk profile of the fund and turned into risk classification.

Company Risk	← Lowest		Highest →
Climate Transition Risk		Χ	

Climate change leads to extreme weather events that may have a negative economic impact on investments. Based on a climate risk model provided by a third party specialized in climate risk, the physical risks that the portfolio is most vulnerable to are assessed. This Sub-fund's primary physical risks are (1) Coastal Flooding, (2) Extreme Heat, and (3) Tropical Cyclone.

Climate risk models are complex and surrounded by a high degree of uncertainty as result of assumptions and availability of data. As result, a change in the methodology may lead to a change in the risk classification. The climate risk model assesses the potential costs for decarbonizing for companies. Active policies and ambitions of companies are not taken into account contrary to the 'ESG' scores that focus on policies and ambitions.

Risk considerations for the Sub-fund

Investors should note that, in addition to the above mentioned risks, the investment strategy and risks inherent to the Sub-fund are not typically encountered in traditional fixed income long only funds. The Sub-fund may use derivatives as part of its investment strategy and such investments are inherently volatile and the Sub-fund could potentially be exposed to additional risks and costs should the market move against it. The Sub-fund may also use derivatives to take short positions in some investments. Should the value of such investment increase, it will have a negative effect on the Sub-fund's value. In extreme market conditions, the Sub-fund may be faced with the theoretically unlimited losses. Such extreme market conditions could mean that Investors could, in certain circumstances, face minimal or no returns, or may even suffer a loss on such investments.

The investment risk will be measured using quantitative techniques. The investment risk of using derivatives is also incorporated in these quantitative techniques. For more information regarding e.g. the exposure calculation method, the maximum leverage or the expected levels of leverage as a result of the use of derivatives as well as a brief explanation as to the basis for such calculation, please consult APPENDIX III — RISK MANAGEMENT PROCESS

Base currency USD

Type of Currency Hedged Share Classes (H) NAV Hedge

Issue date 27 July 2021

Share Classes	Management fee	Service fee	Туре	Performance Fee portion
Regular share class	es			
Class A	1.00%	0.16%	Accumulating	N/A
Class AH	1.00%	0.16%	Accumulating	N/A
Class B	0.60%	0.16%	Distributing	N/A
Class BH	0.60%	0.16%	Distributing	N/A
Class Bx	0.60%	0.16%	Distributing	N/A
Class BxH	0.60%	0.16%	Distributing	N/A
Class D	0.60%	0.16%	Accumulating	N/A
Class DH	0.60%	0.16%	Accumulating	N/A
Class D2	1.50%	0.16%	Accumulating	N/A
Class D2H	1.50%	0.16%	Accumulating	N/A
Class D3	1.50%	0.16%	Distributing	N/A
Class D3H	1.50%	0.16%	Distributing	N/A
Class E	0.60%	0.16%	Distributing	N/A
Class EH	0.60%	0.16%	Distributing	N/A
Class M	1.25%	0.16%	Accumulating	N/A

January 2023 412 / 1075

Class MH	1.25%	0.16%	Accumulating	N/A	
Class M2	2.50%	0.16%	Accumulating	N/A	
Class M2H	2.50%	0.16%	Accumulating	N/A	
Class M3	2.50%	0.16%	Distributing	N/A	
Class M3H	2.50%	0.16%	Distributing	N/A	-
Privileged share cla		0.1070	Distributing	14/74	
Class C	0.25%	0.16%	Distributina	N/A	
Class CH	0.25%	0.16%	Distributing	N/A	
Class Cx	0.25%	0.16%	Distributing	N/A	
Class CxH	0.25%	0.16%	Distributing	N/A	
Class F	0.25%	0.16%	Accumulating	N/A	
Class FH	0.25%	0.16%	Accumulating	N/A	
Class G	0.25%	0.16%	Distributina	N/A	
Class GH	0.25%	0.16%	Distributing	N/A	
Class S	0.15%	0.16%	Accumulating	N/A	
Class SH	0.15%	0.16%	Accumulating	N/A	
Class SEH	0.15%	0.16%	Distributing	N/A	
Institutional share of	classes		•		
Class I	0.30%	0.12%	Accumulating	N/A	
Class IH	0.30%	0.12%	Accumulating	N/A	
Class IB	0.30%	0.12%	Distributing	N/A	
Class IBx	0.30%	0.12%	Distributing	N/A	
Class IBH	0.30%	0.12%	Distributing	N/A	
Class IBxH	0.30%	0.12%	Distributing	N/A	
Class IE	0.30%	0.12%	Distributing	N/A	
Class IEH	0.30%	0.12%	Distributing	N/A	
Class K	0.30%	0.12%	Accumulating	N/A	
Class KH	0.30%	0.12%	Accumulating	N/A	
Class KE	0.30%	0.12%	Distributing	N/A	
Class KEH	0.30%	0.12%	Distributing	N/A	
Class Z	0.00%	0.00%	Accumulating	N/A	
Class ZH	0.00%	0.00%	Accumulating	N/A	
Class Z2	0.00%	0.00%	Accumulating	N/A	
Class Z2H	0.00%	0.00%	Accumulating	N/A	

See Section 3.1 for a more detailed description of all Fees and Expenses.

January 2023 413 / 1075

6. Asset Allocation Sub-funds

a) Robeco QI Multi Factor Absolute Return

Investment policy

Objective

The aim of the Sub-fund is to provide long term capital growth and low return correlation to the traditional asset classes while at the same time promoting certain ESG (i.e. Environmental, Social and corporate Governance) characteristics and integrating sustainability risks in the investment process.

Strategy

The Sub-fund applies an absolute return strategy, which means the Sub-fund aims for a positive return regardless of market direction. This is a systematic strategy, using quantitative models to signal positions within and across all major asset classes. In this strategy a factor based approach is applied in asset class allocation as well as security selection. The factor exposures include, but are not limited to: value, low-risk, momentum, quality, carry and flow.

- The value factor seeks to take long positions in undervalued assets and short positions in overvalued assets;
- The low-risk factor seeks to take long positions in low-risk assets and/or underweighting or selling high-risk assets;
- The momentum factor stands for buying recent winners assets and/or selling recent losers;
- The quality factor means buying assets with supportive or sound fundamentals and/or selling assets with weak fundamentals;
- The carry factor seeks to take long positions in higher yielding assets and/or short positions in lower yielding assets; and
- The flow factor assesses price distortions that result from seasonal and liquidity providing measures.

The Sub-fund promotes environmental and/or social characteristics within the meaning of Article 8 of the Regulation (EU) 2019/2088 of 27 November 2019 on sustainability-related disclosures in the financial sector. The Sub-fund strives for economic results, while at the same time taking into account environmental, social and governance characteristics which are further explained in Appendix VIII.

The Sub-fund is actively managed. The investment policy is not constrained by a benchmark but the Sub-fund may use a benchmark for comparison purposes.

Financial Instruments and Investment Restrictions The Sub-fund will use financial derivatives extensively to implement the investment policy. The Sub-fund may also use equities, bonds and other fixed income securities, money market instruments, other UCIs and/or UCITS, certificates (including commodity certificates without embedded derivatives), cash deposits and cash equivalents, alternative investments and other generally accepted asset classes to achieve the investment goals of the Sub-fund.

The Sub-fund may also invest in money market instruments, bank deposits (other than deposits at sight) and other eligible liquid assets for treasury purposes and in case of unfavourable market conditions.

The Sub-fund may hold up to 20% of its net assets in ancillary liquid assets (bank deposits at sight, such as cash held in current accounts). Under exceptionally unfavourable market conditions and if justified in the interest of the Shareholders, the Sub-fund may temporarily exceed the aforementioned limit for investment in ancillary liquid assets and other liquid instruments.

The Sub-fund can take long and synthetic short exposures to the main equity, bond and currency markets. At the moment of rebalancing the strategy aims to limit the net equity market exposure to 60% per region. The global exposure limits and leverage levels are listed in APPENDIX III—RISK MANAGEMENT PROCESS.

The buying or selling of exchange traded and over-the-counter derivatives are permitted, including but not limited to futures, swaps, options and currency forwards. Investors should be aware that

January 2023 414 / 1075



the use of derivatives may result in increased volatility of the price of the Shares.

The Sub-fund will not directly invest in:

- Asset Backed Securities; and
- Swaptions.

Currency

The Sub-fund is exposed to the exchange rate movements of the currencies in which the assets of the Sub-fund are denominated. The Sub-fund will take active currency positions including through the use of derivatives. The active currency positions will cause the Sub-fund to deviate from the weights of the respective currencies in the relevant benchmark.

Profile of the typical Investor

The Sub-fund is suitable for Investors who seek ESG considerations to be integrated as binding element in the investment process, while still seeking optimum returns. This Sub-fund is suitable for informed and/or experienced Investors who are highly interested in specialized capital markets, and are aware of the risks. The Sub-fund does not provide a capital guarantee. The Investor must be able to accept substantial volatility. This Sub-fund is suitable for Investors who can afford to set aside the capital for at least 2-3 years. It can accommodate the investment objective of capital growth, income and/or portfolio diversification.

The Sub-fund is suitable for Investors who are capable of assessing and understanding the risks associated with funds with extensive use of financial derivatives

Please note that such information is provided for reference only and Investors should consider their own circumstances, including without limitation, their own risk tolerance level, financial circumstance, investment objective etc., before making any investment decisions. If in doubt, Investors should seek professional advice.

Risk profile of the Sub-fund

The investments in equity, bonds and derivatives may involve risks (for example linked to transferable securities and stock markets and to the default of the issuers, exchange rates, interest rates, liquidity and inflation). The Sub-fund's investments are subject to market fluctuations. No assurance can, therefore, be given that the Sub-fund's investment objective will be achieved. It cannot be guaranteed either that the value of a Share in the Sub-fund will not fall below its value at the time of acquisition.

The sustainability risk profile can be split into different sustainability risk sources and expressed using five categories, ranging from (1) very low risk till (5) very high risk. The risk classification relates to both the probability and potential negative impact of sustainability risk on the portfolio return. The classification relates to the portfolio only: there is no comparison to any benchmark.

Robeco distinguishes between sustainability risk of companies and governments. For companies, there is a total risk classification, a classification of environmental risks, a classification of social risks, and a classification of governance risk. The classifications are based on a variety of Environmental, Social, and Governance (ESG) issues provided by a third party that is specialized in the assessment of sustainability risks. The classification provides an indication of the probability and potential impact of an ESG event in the period of one year.

Company Risk	← Lowest			Highest ->
Sustainability Risk (Overall)		Χ		
Environmental Risk	Χ			
Social Risk			X	
Governance Risk		Χ		

For investments in government bonds, there is a total sustainability risk classification, a classification of environmental risk, a classification of social risk, and a classification of governance risk. The classifications are based on an internal sustainability risk metric for country sustainability risk. These indicators are based on a fixed set of Environmental, Social, and

January 2023 415 / 1075

Governance criteria. The classification provides an indication of the probability and potential impact of at least one year.

Government Risk	← Lowest	Highest →
Sustainability Risk (Overall)	Χ	
Environmental Risk	Χ	
Social Risk	Χ	
Governance Risk	Χ	

Robeco makes use of a climate risk metric provided by a third party specialized in climate risk. Based on a 1.5-degrees decarbonization pathway, the potential impact of climate transition risk is estimated. This is a reflection of the potential decarbonization costs for the next 80 years, of which the heavy point is estimated to be approximately in 15 years. This impact on return is compared to the market risk profile of the fund and turned into risk classification.

Company Risk	← Lowest		Highest →
Climate Transition Risk		X	

Climate change leads to extreme weather events that may have a negative economic impact on investments. Based on a climate risk model provided by a third party specialized in climate risk, the physical risks that the portfolio is most vulnerable to are assessed. This Sub-fund's primary physical risks are (1) Extreme Heat, (2) Coastal Flooding, and (3) Tropical Cyclone.

Climate risk models are complex and surrounded by a high degree of uncertainty as result of assumptions and availability of data. As result, a change in the methodology may lead to a change in the risk classification. The climate risk model assesses the potential costs for decarbonizing for companies. Active policies and ambitions of companies are not taken into account contrary to the 'ESG'scores that focus on policies and ambitions.

Risk considerations for the Sub-fund

Investors should note that, in addition to the above mentioned risks, the investment strategy and risks inherent to the Sub-fund are not typically encountered in traditional equity long only funds. The Sub-fund uses cash, cash equivalents and derivatives as part of its investment strategy and such investments are inherently volatile and the Sub-fund is exposed to additional risks (e.g. counterparty risk and risks subject to the use of derivatives) and costs should the market move against it. The Sub-fund may also use derivatives to take short positions in some investments. Should the value of such investment increase, it will have a negative effect on the Sub-fund's value. In extreme market conditions, the Sub-fund may be faced with the theoretically unlimited losses. Such extreme market conditions could mean that Investors could, in certain circumstances, face minimal or no returns, or may even suffer a loss on such investments.

A high degree of leverage is contemplated for the Sub-fund through the use of financial derivative instruments. Although the use of leverage increases the magnitude of possible gains, relative to the capital of the Sub-fund, it also increases the risk of loss. Such increases are due to the fact that fluctuations in the value of a Sub-fund's portfolio will have a greater effect relative to such Sub-fund's capital than would be the case in the absence of leverage.

The investment risk will be measured using quantitative techniques. The investment risk of using derivatives is also incorporated in these quantitative techniques. For more information regarding e.g. the exposure calculation method, the maximum leverage or the expected levels of leverage as a result of the use of derivatives as well as a brief explanation as to the basis for such calculation, please consult APPENDIX III — RISK MANAGEMENT PROCESS.

Base currency

EUR

January 2023 416 / 1075

Type of Currency NAV Hedge Hedged Share Classes (H)

Issue date 7 August 2018

Share Classes	Management fee	Service fee	Туре	Performance Fee portion	
Regular share classes					
Class B	1.40%	0.16%	Distributing	N/A	
Class BH	1.40%	0.16%	Distributing	N/A	
Class D	1.40%	0.16%	Accumulating	N/A	
Class DH	1.40%	0.16%	Accumulating	N/A	
Class E	1.40%	0.16%	Distributing	N/A	
Class EH	1.40%	0.16%	Distributing	N/A	
Class M	2.00%	0.16%	Accumulating	N/A	
Class MH	2.00%	0.16%	Accumulating	N/A	
Class MB	2.00%	0.16%	Distributing	N/A	
Class MBH	2.00%	0.16%	Accumulating	N/A	
Class M2	2.50%	0.16%	Accumulating	N/A	
Class M2H	2.50%	0.16%	Accumulating	N/A	
Class M3	2.50%	0.16%	Distributing	N/A	
Class M3H	2.50%	0.16%	Distributing	N/A	
Privileged share classes					
Class C	0.70%	0.16%	Distributing	N/A	
Class CH	0.70%	0.16%	Distributing	N/A	
Class Cx	0.70%	0.16%	Distributing	N/A	
Class CxH	0.70%	0.16%	Distributing	N/A	
Class F	0.70%	0.16%	Accumulating	N/A	
Class FH	0.70%	0.16%	Accumulating	N/A	
Class G	0.70%	0.16%	Distributing	N/A	
Class GH	0.70%	0.16%	Distributing	N/A	
Class S	0.70%	0.16%	Accumulating	N/A	
Class SH	0.70%	0.16%	Accumulating	N/A	
Institutional share classes					
Class I	0.70%	0.12%	Accumulating	N/A	
Class IH	0.70%	0.12%	Accumulating	N/A	
Class IHL	0.70%	0.12%	Accumulating	N/A	
Class IB	0.70%	0.12%	Distributing	N/A	
Class IBx	0.70%	0.12%	Distributing	N/A	
Class IBH	0.70%	0.12%	Distributing	N/A	
Class IBxH	0.70%	0.12%	Distributing	N/A	
Class IE	0.70%	0.12%	Distributing	N/A	
Class IEH	0.70%	0.12%	Distributing	N/A	
Class IL	0.70%	0.12%	Accumulating	N/A	
Class Z	0.00%	0.00%	Accumulating	N/A	
Class Z2	0.00%	0.00%	Accumulating	N/A	
Class ZH	0.00%	0.00%	Accumulating	N/A	_
Class Z2H	0.00%	0.00%	Accumulating	N/A	_
Class ZB	0.00%	0.00%	Distributing	N/A	
Class ZBH	0.00%	0.00%	Distributing	N/A	

See Section 3.1 for a more detailed description of all Fees and Expenses.

January 2023 417 / 1075

APPENDIX II – INVESTMENT RESTRICTIONS

Under the Articles of Incorporation of the Company, the Board of Directors has broad investment powers. In connection with the implementation of the above policy, the Board has fixed the following investment restrictions. In this context, the following terms shall mean the following:

Definitions:

"other UCI"

"FU" European Union; any Member State of the EU or any other state in Eastern and Western Europe, Asia, Africa, "Eligible State" Australia, North and South America and Oceania; means a Member State of the EU as defined in the Law; "Member State" "money market instruments" shall mean instruments normally dealt in on the money market which are liquid, and have a value which can be accurately determined at any time; "Regulated Market" a market within the meaning of Article 4.1.14 of Directive 2004/39/EC or any other Directive amending or replacing Directive 2004/39/EC and any other market which is regulated, operates regularly and is recognized and open to the public in an Eligible State; "third country" A state other than a Member State; "transferable securities" shall mean: Shares and other securities equivalent to Shares, bonds and other debt instruments, any other negotiable securities which carry the right to acquire any such transferable securities by subscription or exchange; "UCITS" an Undertaking for Collective Investment in Transferable Securities authorized pursuant to Directive 2009/65/EEC, as may be amended;

an Undertaking for Collective Investment within the meaning of the first and second

indents of Article 1 (2) of Directive 2009/65/EEC, as may be amended.

January 2023 418 / 1075



- I. (1) The Company, for each Sub-fund, may invest in:
 - a) transferable securities and money market instruments admitted to or dealt in on a Regulated Market;
 - b) recently issued transferable securities and money market instruments, provided that the terms of issue include an undertaking that application will be made for admission to official listing on a Regulated Market and such admission is secured within one year of the issue;
 - c) units of UCITS and/or other UCI, whether situated in a Member State or not, provided that:
 - such other UCIs have been authorized under the laws of any Member State or under the laws
 of those countries which can provide that they are subject to supervision considered by the
 CSSF to be equivalent to that laid down in European Community law and that cooperation
 between authorities is sufficiently ensured,
 - the level of protection for unitholders in such other UCIs is equivalent to that provided for unitholders in a UCITS, and in particular that the rules on assets segregation, borrowing, lending, and uncovered sales of transferable securities and money market instruments are equivalent to the requirements of Directive, 2009/65/EEC,
 - the business of such other UCIs is reported in half-yearly and annual reports to enable an assessment of the assets and liabilities, income and operations over the reporting period,
 - no more than 10% of the assets of the UCITS or of the other UCIs, whose acquisition is contemplated, can, according to their constitutional documents, in aggregate be invested in units of other UCITS or other UCIs;
 - d) deposits with credit institutions which are repayable on demand or have the right to be withdrawn, and maturing in no more than 12 months, provided that the credit institution is incorporated in a Member State or if the credit institution is incorporated in a third country provided that it is subject to prudential rules considered by the Luxembourg regulator as equivalent to those laid down in Community law;
 - e) financial derivative instruments, including equivalent cash-settled instruments, dealt in on a Regulated Market and/or financial derivative instruments dealt in over-the-counter ("OTC derivatives"), provided that:
 - the underlying consists of instruments covered by this section (I) (1), financial indices, interest rates, foreign exchange rates or currencies, in which the Sub-funds may invest according to their investment objective,
 - the counterparties to OTC derivative transactions are institutions subject to prudential supervision and belonging to categories approved by the CSSF,
 - the OTC derivatives are subject to reliable and verifiable valuation on a daily basis and can be sold, liquidated or closed by an offsetting transaction at any time at their fair value at the Company's initiative;
 - f) money market instruments other than those dealt in on a Regulated Market and referred to under "Definitions", if the issue or the issuer of such instruments are themselves regulated for the purpose of protecting investors and savings, and provided that such instruments are:
 - issued or guaranteed by a central, regional or local authority or by a central bank of a Member State, the European Central Bank, the EU or the European Investment Bank, a third country or, in case of a Federal State, by one of the members making up the federation, or by a public international body to which one or more Member States belong, or
 - issued by an undertaking any securities of which are dealt in on Regulated Markets, or
 - issued or guaranteed by an establishment subject to prudential supervision, in accordance with criteria defined by Community law, or by an establishment which is subject to and complies with prudential rules considered by the Luxembourg regulator to be at least as stringent as those laid down by Community law, or
 - issued by other bodies belonging to the classes approved by the Luxembourg supervisory authority provided that investments in such instruments are subject to investor protection equivalent to that laid down in the first, the second or the third indent and provided that the issuer is a company whose capital and reserves amount to at least EUR 10 million and which

January 2023 419 / 1075

presents and publishes its annual accounts in accordance with Directive 78/660/EEC¹, is an entity which, within a group of companies which includes one or several listed companies, is dedicated to the financing of the group or is an entity which is dedicated to the financing of securitization vehicles which benefit from a banking liquidity line;

- (2) In addition, the Company may invest a maximum of 10% of the net assets of any Sub-fund in transferable securities and money market instruments other than those referred to under (1) above.
- II. The Company may hold ancillary liquid assets.
- III. a) (i) The Company will invest no more than 10% of the net assets of any Sub-fund in transferable securities or money market instruments issued by the same issuing body.
 - (ii) The Company may not invest more than 20% of the net assets of any Sub-fund in deposits made with the same body. The risk exposure of a Sub-fund to a counterparty in an OTC derivative transaction may not exceed 10% of its net assets when the counterparty is a credit institution referred to in I. d) above or 5% of its net assets in other cases.
 - b) Moreover, where the Company holds on behalf of a Sub-fund investments in transferable securities and money market instruments of issuing bodies which individually exceed 5% of the net assets of such Sub-fund, the total of all such investments must not account for more than 40% of the total net assets of such Sub-fund.

This limitation does not apply to deposits and OTC derivative transactions made with financial institutions subject to prudential supervision.

Notwithstanding the individual limits laid down in paragraph a), the Company may not combine for each Sub-fund where this would lead to investment of more than 20% of its assets in a single body, any of the following:

- investments in transferable securities or money market instruments issued by that body,
- deposits made with that body, and/or
- exposures arising from OTC derivative transactions undertaken with that body.
- c) The limit of 10% laid down in sub-paragraph a) (i) above is increased to a maximum of 35% in respect of transferable securities or money market instruments which are issued or guaranteed by a Member State, by its public local authorities, or by another Eligible State or by public international bodies to which one or more Member States belong.
- d) The limit of 10% laid down in sub-paragraph a) (i) is increased to 25% for covered bonds as defined under article 3, point 1 of Directive (EU) 2019/2162 of the European Parliament and of the Council of 27 November 2019 on the issue of covered bonds and covered bond public supervision and amending Directives 2009/65/EC and 2014/59/EU, and for certain bonds when they are issued before 8 July 2022 by a credit institution which has its registered office in a Member State and is subject by law, to special public supervision designed to protect bondholders. In particular, sums deriving from the issue of these bonds before 8 July 2022 must be invested in conformity with the law in assets which, during the whole period of validity of the bonds, are capable of covering claims attaching to the bonds and which, in case of bankruptcy of the issuer, would be used on a priority basis for the repayment of principal and payment of the accrued interest.

If a Sub-fund invests more than 5% of its net assets in the bonds referred to in this sub-paragraph and issued by one issuer, the total value of such investments may not exceed 80% of the net assets of the Sub-fund.

e) The transferable securities and money market instruments referred to in paragraphs c) and d) shall not be included in the calculation of the limit of 40% in paragraph b).

The limits set out in sub-paragraphs a), b), c) and d) may not be aggregated and, accordingly, investments in transferable securities or money market instruments issued by the same issuing body, in deposits or in derivative instruments effected with the same issuing body may not, in any event, exceed a total of 35% of any Sub-fund's net assets.

Companies which are part of the same group for the purposes of the establishment of consolidated accounts, as defined in accordance with Directive 83/349/EEC or in accordance with recognized

January 2023 420 / 1075

¹ This directive has been repealed and replaced by Directive 2013/34/EU.

international accounting rules, are regarded as a single body for the purpose of calculating the limits contained in this paragraph III).

The Company may cumulatively invest up to 20% of the net assets of a Sub-fund in transferable securities and money market instruments within the same group.

- Notwithstanding the above provisions, the Company is authorized to invest up to 100% of the net assets of any Sub-fund, in accordance with the principle of risk spreading, in transferable securities and money market instruments issued or guaranteed by a Member State, by its local authorities or agencies, or by another member state of the OECD or by Singapore, or by Brazil, or by India, or by Indonesia, or by Russia or by South Africa or by public international bodies of which one or more Member States are members, provided that such Sub-fund must hold securities from at least six different issues and securities from one issue do not account for more than 30% of the net assets of such Sub-fund.
- IV. Without prejudice to the limits laid down in paragraph V., the limits provided in paragraph III. are raised to a maximum of 20% for investments in Shares and/or debt securities issued by the same issuing body if the aim of the investment policy of a Sub-fund is to replicate the composition of a certain stock or debt securities index which is sufficiently diversified, represents an adequate benchmark for the market to which it refers, is published in an appropriate manner and disclosed in the relevant Sub-fund's investment policy.
 - The limit laid down in paragraph a) is raised to 35% where this proves to be justified by exceptional market conditions, in particular on Regulated Markets where certain transferable securities or money market instruments are highly dominant. The investment up to this limit is only permitted for a single issuer.
 - The Company may not acquire Shares carrying voting rights which should enable it to exercise significant influence over the management of an issuing body.
 - The Company may acquire no more than:
 - 10% of the non-voting Shares of the same issuer;
 - 10% of the debt securities of the same issuer:
 - 10% of the money market instruments of the same issuer.

These limits under second and third indents may be disregarded at the time of acquisition, if at that time the gross amount of debt securities or of the money market instruments or the net amount of the instruments in issue cannot be calculated.

The provisions of paragraph V. shall not be applicable to transferable securities and money market instruments issued or guaranteed by a Member State or its local authorities or by any other Eligible State, or issued by public international bodies of which one or more Member States of the EU are members.

The provisions of this paragraph V. are also waived as regards Shares held by the Company in the capital of a company incorporated in a third country of the EU which invests its assets mainly in the securities of issuing bodies incorporated in that State, where under the legislation of that State, such a holding represents the only way in which the Company can invest in the securities of issuing bodies of that State provided that the investment policy of the company from the third country of the EU complies with the limits laid down in paragraph III., V. and VI. a), b), c) and d).

- The Company may acquire units of the UCITS and/or other UCIs referred to in paragraph I) (1) c), provided that no more than 10% of a Sub-fund's net assets be invested in the units of UCITS or other UCI unless otherwise provided expressly in the specifications of a Sub-fund described under Appendix
- The underlying investments held by the UCITS or other UCIs in which the Company invests do not have to be considered for the purpose of the investment restrictions set forth under III above.
- When the Company, the Management Company or the Portfolio Managers invest in the units of UCITS c) and/or other UCIs that are managed, directly or by delegation, by the Management Company or by any other company with which the Management Company is linked by common management or control, or by a direct or indirect stake of more than 10% of the capital or votes, or any other entity of an Affiliated Entity, the Management Company or other company cannot charge management,

٧.

January 2023

VI.

- subscription or redemption fees on account of the Company's investment in the units of such UCITS and/or other UCIs.
- d) The Company may acquire no more than 25% of the units of the same UCITS or other UCI. This limit may be disregarded at the time of acquisition if at that time the gross amount of the units in issue cannot be calculated. In case of a UCITS or other UCI with multiple compartments, this restriction is applicable by reference to all units issued by the UCITS or other UCI concerned, all compartments combined.
- e) Units of UCITS and/or other UCIs in which the Company invests may have different investment restrictions. Robeco carries out proportionate due diligence to ensure that the investments in UCITS or other UCIs fit with the investment strategies or restrictions set out in the Company's investment restrictions, the Articles of Incorporation and the Prospectus.
- VII. The Company shall ensure for each Sub-fund that the global exposure relating to derivative instruments does not exceed the net assets of the relevant Sub-fund.

The exposure is calculated taking into account the current value of the underlying assets, the counterparty risk, foreseeable market movements and the time available to liquidate the positions. This shall also apply to the following sub-paragraphs.

If the Company invests in financial derivative instruments, the exposure to the underlying assets may not exceed in aggregate the investment limits laid down in paragraph III above. When the Company invests in index-based financial derivative instruments, these investments do not have to be combined to the limits laid down in paragraph III.

When a transferable security or money market instrument embeds a derivative, the latter must be taken into account when complying with the requirements of this paragraph VII.

- VIII. a) The Company may not borrow for the account of any Sub-fund amounts in excess of 10% of the net assets of that Sub-fund, any such borrowings to be from banks and to be effected only on a temporary basis, provided that the Company may acquire foreign currencies by means of back to back loans.
 - b) The Company may not grant loans to or act as guarantor on behalf of third parties.

 This restriction shall not prevent the Company from acquiring transferable securities, money market instruments or other financial instruments referred to in I. (1) c), e) and f) which are not fully paid.
 - c) The Company may not carry out uncovered sales of transferable securities, money market instruments or other financial instruments.
 - d) The Company may only acquire movable or immovable property which is essential for the direct pursuit of its business.
 - e) The Company may not acquire either precious metals or certificates representing them. Indirect investment exposure is allowed through permitted investments outlined in this Appendix.
- IX. a) The Company needs not comply with the limits laid down in this chapter when exercising subscription rights attaching to transferable securities or money market instruments which form part of its assets. While ensuring observance of the principle of risk spreading, recently created Sub-funds may derogate from paragraphs III., IV. and VI. a), b) and c) for a period of six months following the date of their creation.
 - b) If the limits referred to in paragraph a) are exceeded for reasons beyond the control of the Company or as a result of the exercise of subscription rights, it must adopt as a priority objective for its sales transactions the remedying of that situation, taking due account of the interest of its Shareholders.
 - c) To the extent that an issuer is a legal entity with multiple compartments where the assets of the compartment are exclusively reserved to the Investors in such compartment and to those creditors whose claim has arisen in connection with the creation, operation or liquidation of that compartment, each compartment is to be considered as a separate issuer for the purpose of the application of the risk spreading rules set out in paragraphs III., IV. and VI.
- X. Under the conditions and within the limits laid down by the Law, the Company may, to the widest extent permitted by Luxembourg laws and regulations (i) create any Sub-fund qualifying either as a feeder UCITS (a "Feeder UCITS") or as a master UCITS (a "Master UCITS"), (ii) convert any existing Sub-fund into a Feeder UCITS or Master UCITS, or (iii) change the Master UCITS of any of its Feeder UCITS.

January 2023 422 / 1075



A Feeder UCITS shall invest at least 85% of its assets in the units of another Master UCITS. A Feeder UCITS may hold up to 15% of its assets in one or more of the following:

- ancillary liquid assets in accordance with paragraph II. above;
- financial derivative instruments, which may be used only for hedging purposes.

For the purposes of compliance with the Appendix IV "Financial Derivative Instruments and Techniques and Instruments" below, the Feeder UCITS shall calculate its global exposure relating to financial derivative instruments by combining its own direct exposure under the second indent of the preceding paragraph with either:

- the Master UCITS' actual exposure to financial derivative instruments in proportion to the Feeder UCITS' investment into the Master UCITS; or
- the Master UCITS' potential maximum global exposure to financial derivative instruments provided for in the Master UCITS' management regulations or instruments of incorporation in proportion to the Feeder UCITS' investment into the Master UCITS.

For the avoidance of doubt, please note that such a section derogates from the above investment restrictions.

- A Sub-fund (the "Investing Fund") may subscribe, acquire and/or hold securities to be issued by one or more Sub-funds (each, a "Target Fund") without the Company being subject to the requirements of the amended law of 10 August 1915 on commercial companies with respect to the subscription, acquisition and/or the holding by a company of its own shares, under the condition however that:
 - a) the Target Fund does not, in turn, invest in the Investing Fund invested in this Target Fund; and
 - b) no more than 10% of the assets than the Target Fund whose acquisition is contemplated may, according to its investment policy, be invested in units of UCITS or other UCIs; and
 - c) the Investing Fund may not invest more than 20% of its net assets in units of a single Target Fund; and
 - d) voting rights, if any, attaching to the Shares of the Target Fund are suspended for as long as they are held by the Investing Fund concerned and without prejudice to the appropriate processing in the accounts and the periodic reports; and
 - e) for as long as these securities are held by the Investing Fund, their value will not be taken into consideration for the calculation of the net assets of the Company for the purposes of verifying the minimum threshold of the net assets imposed by the Law.; and
 - f) to the extent required there is no duplication of management/subscription or redemption fees between those at the level of the Investing Fund having invested in the Target Fund, and this Target Fund.

For the avoidance of doubt, please note that such a section derogates from the above investment restrictions, especially paragraph VI.

Additional investment restrictions for Taiwan:

For so long as the Company is registered in Taiwan, the Sub-funds offered and sold in Taiwan will be subject to the following restrictions:

- (a) Unless otherwise approved or announced for exemption by the Securities and Futures Bureau of the Financial Supervisory Commission (the "FSC"), the total value of open interest in long positions on derivatives, other than for hedging purposes, held by each Sub-fund may not, at any time, exceed 40% of its net asset value; the total value of open interest in short positions on derivatives held by each Sub-fund may not, at any time, exceed the total market value of the corresponding securities held by the Sub-fund;
- (b) A Sub-fund may not invest in gold, direct commodities or direct real estate;
- (c) A Sub-fund's holdings in stocks listed on exchanges in mainland China or in China related stock (as defined by the FSC) may not, at any time, exceed certain percentage limits as stipulated by the FSC from time to time;
- (d) The total investment in such Sub-fund by domestic Investors in Taiwan may not, at any time, exceed certain percentage limits as stipulated by the FSC from time to time, and
- (e) The securities market of Taiwan may not constitute a major investment region in the portfolio of any Sub-fund. The investment amount of each Sub-fund in the securities market of Taiwan shall be subject to a percentage stipulated by

January 2023 423 / 1075

the FSC from time to time.

Additional investment restrictions for German tax purposes:

The Sub-funds of the following categories:

- (a) Global Equity Sub-funds (Appendix I Section 1.);
- (b) Regional & Country Equity Sub-funds (Appendix I Section 2.); and
- (c) Theme Equity Sub-funds (Appendix I Section 3.) (except for the Sub-fund Robeco Sustainable Property Equities),

intend to qualify for German tax purposes as a so-called "Equity Funds" in terms of sec. 2(6) of the GlnvTA as applicable from 1 January 2018 onwards.

"Equity Funds" are defined as funds, which according to their investment conditions invest continuously more than 50% of their gross assets (defined as the value of the assets without considering liabilities) in "Equity Participations" within the meaning of sec. 2(8) GInvTA.

To this end, the aforementioned Sub-funds will invest continuously more than 50% of their gross assets in Equity Participations within the meaning of sec. 2(8) GlnvTA.

Corporate actions, subscriptions/redemptions and market movements may temporarily cause a Sub-fund not to meet this Equity Participation-ratio. In such a case, the Sub-fund will take possible and reasonable measures to re-establish the indicated investment level without undue delay after getting knowledge of the shortfall.

"Equity Participations" within the meaning of sec. 2(8) of the GInvTA are defined as:

- shares in a corporation, which are admitted to official trading at an exchange or an organized market recognized by the German Federal Financial Supervisory Authority (Bundesanstalt für Finanzdienstleistungsaufsicht);
- shares in a corporation, which does not qualify as a "real estate company" for German purposes and which either (i) is resident in an EU member state or an EEA member state and is subject to corporate income tax in that state without being exempted from such tax or (ii) is resident in a third country and is subject to a corporate income tax in that state at a rate of at least 15% without being exempted from such tax;
- fund units in an Equity Fund with 51% of the Equity Fund units' value or, if the investment conditions of the Equity Fund provide for a higher minimum Equity Participation-ratio, with the respective higher percentage of the Equity Fund units' value;
- fund units in a so-called "Mixed Fund" (i.e. a fund, which according to its investment conditions invests continuously at least 25% of its gross assets in Equity Participations within the meaning of sec. 2(8) GlnvTA) with 25% of the Mixed Fund units' value or, if the investment conditions of the Mixed Fund provide for a higher minimum Equity Participation-ratio, with the respective higher percentage of the Mixed Fund units' value.

In accordance with sec. 2 (6) sentences 2 and 3 and sec. 2(7) sentences 2 and 3 of the GlnvTA, for purposes of calculating their own Equity Participation-ratios, the Sub-funds will also consider the actual Equity Participation-ratios of target funds published on each valuation day, provided that a valuation takes place at least once per week.

Pursuant to sec. 2(8) sentence 5 GInvTA the following participations do not gualify as Equity Participations:

- shares in partnerships, even if the partnerships are holding themselves shares in corporations;
- shares in corporations, which pursuant to sec. 2(9) sentence 6 of the GInvTA qualify as real estate;
- shares in corporations which are exempt from income taxation, to the extent these corporations are distributing their profits, unless the distributions are subject to a taxation of at least 15% and the investment fund is not exempt from this taxation;
- shares in corporations,

January 2023 424 / 1075



- whose income is directly or indirectly to more than 10% derived from shares in corporations that do not fulfil the requirements of sec. 2(8) sentence no. 2 lit. a) or b) of the GInvTA, or
- whose market value consists to more than 10% of directly or indirectly held shares in corporations that do not fulfil the requirements of sec. 2(8) sentence 1 no. 2 lit. a) or b) of the GlnvTA.

January 2023 425 / 1075

APPENDIX III – RISK MANAGEMENT PROCESS

The Management Company, on behalf of the Company, employs a risk-management process which enables it to monitor and measure the financial risk of the positions and their contribution to the overall risk profile of each Sub-fund. The Management Company, on behalf of the Company employs, if applicable, a process for accurate and independent assessment of the value of any OTC derivative instruments.

An independent risk management team is responsible for the implementation of financial risk management controls on behalf of the Management Company. From a financial risk management perspective, four main risk classifications are discerned, market risk, counterparty risk, liquidity risk and sustainability risk. These are treated separately in this appendix.

Counterparty risk

With respect to counterparty risk, procedures are in place with regard to the selection of counterparties, focusing on external credit ratings and market implied default probabilities (credit spreads). Counterparty exposure and concentration limits are computed and monitored on a frequent basis. In addition, counterparty risk is mitigated by securing appropriate collateral.

For counterparties to OTC derivative transactions to be accepted they are assessed on their creditworthiness based on external resources quoting the short-and long term rating and on credit spread as well as guarantees issued by the parent company of such counterparties, if any. The minimum acceptance level for such counterparties to be accepted is that it must have a long term mid rating higher or equal to A3 and a short term mid rating equal to P-1, except for specific cases or circumstances. In addition to the external ratings, soft indicators are also examined when evaluating a new counterparty. While there are no predetermined legal status or geographical criteria applied in the selection of the counterparties, these elements are typically taken into account in the selection process.

The creditworthiness of the derivative counterparty will determine whether derivatives may be entered into with the respective counterparty. The Company will only enter into new financial derivatives transactions with counterparties specialized in this type of transaction and adhering to the acceptance criteria as set out above. In addition, the use of financial derivatives must comply with the investment objective and policy and risk profile of the Company. These internal guidelines are determined in the best interest of the client by the Company and are subject to change without prior notice.

Counterparties to securities lending transactions/repurchase agreements are assessed on their creditworthiness (based on external resources), credit spread, prudential status, as well as the availability of a guarantee provided by its parent company or the lending agent. These internal guidelines are determined in the best interest of the client by the Company and are subject to change without prior notice.

Whenever the delivery of an asset is due by a Sub-fund to a counterparty stemming from a financial derivative instrument, the Sub-fund must be able either to deliver the asset immediately or be able to acquire the asset in time for delivery. Whenever a payment is due by a Sub-fund to a counterparty stemming from a financial derivative instrument, the Sub-fund must either hold cash or have sufficient liquidity in order to meet such obligations. A coverage policy is in place to ensure that the assets in a Sub-fund are sufficiently liquid to enable the Sub-fund to fulfil its payment obligations.

Liquidity risk

The Management Company employs a liquidity risk framework that reflects the dynamic that exists between asset liquidity risk and funding liquidity risk.

Asset liquidity risk arises when transactions cannot be executed in a timely fashion at quoted market prices and/or at acceptable transaction cost levels due to the size of the trade. Or in more extreme cases, when they cannot be conducted at all. Asset liquidity risk is a function of transaction size, transaction time and transaction cost. For each Sub-fund asset liquidity risk is evaluated by calculating how much of the portfolio can be sold within a certain timeframe against acceptable transaction costs.

Funding liquidity risk occurs when the redemption requirements of clients or other liabilities cannot be met without significantly impacting the value of the portfolio. Funding liquidity risk will only arise if there is also asset liquidity risk. Funding liquidity risk is estimated by applying several redemption scenarios, and taking into account funding obligations that arise due to collateral or margin requirements from derivative positions.

Both asset and funding liquidity risks are estimated in normal and in stressed conditions. In compliance with ESMA Guidelines on liquidity stress testing in UCITS and AIFs (Final Guidelines published on 16/07/2020; ESMA34-39-897 EN) and CSSF Circular 19/733 regarding the IOSCO recommendations on liquidity risk management for open-ended UCIs, the liquidity risk management framework incorporates liquidity stress testing, which is conducted on a regular basis. The liquidity stress testing is applied separately on asset and on funding side. The results are combined in order to determine the overall effect on a Sub-

January 2023 426 / 1075

fund's liquidity.

Liquidity coverage ratio is used to measure the ability of a Sub-fund's assets to meet funding obligations. Sub-funds with liquidity coverage ratios below defined thresholds are discussed in relevant risk committees and, if deemed necessary, appropriate measures are taken.

The liquidity risk management framework is applicable at all stages of a Sub-fund's lifecycle.

Sustainability risk

The Management Company systematically incorporates sustainability factors, to the extent these present a material risk to a Sub-fund, into its investment and portfolio construction processes, alongside traditional financial risk factors. This is done through ESG scoring methodologies using proprietary sustainability research and external resources which are built into the portfolio construction process.

Processes and controls for sustainability risk integration are embedded in a designated Sustainability Risk Policy which is maintained by the risk management function and governed by the Risk Management Committee (RMC). The Sustainability Risk Policy is built on three pillars. The environmental or social characteristics promoted by a Sub-fund or sustainable investment objective of a Sub-fund is used to identify and assess the relevant material sustainability risk topics. Based on these characteristics or investment objectives sustainability risk is monitored. Sensitivity and scenario analyses are conducted on a frequent basis to assess any material impact climate change risk may have on the portfolio of a Sub-fund.

Assessment of the likely impact of sustainability risks on returns

The financial position of investments in the portfolios managed by the Management Company may deteriorate due to material sustainability related risks, depending on the investment universe.

The financial position of the securities owned by a Sub-fund in the portfolios managed by the Management Company may deteriorate due to geological or environmental risks these companies are exposed to, which in turn may impact the market value of these investments referred to a as physical climate risk. Furthermore the financial position of investments in the portfolio's managed by the Management Company may deteriorate due to increasing government regulation or a shift in consumer behavior that in turn may impact the market value of these investments referred to as climate transition risk.

Failing to mitigate against the consequences of climate change could potentially have a negative impact on the underlying assets of a Sub-fund. A Sub-fund may also experience liquidity risk after a natural disaster in a relevant market, potentially resulting in redemptions.

A climate risk scenario analysis for the Sub-fund is performed as a quantitative assessment of the potential impact of climate transition scenarios. In addition sustainable investment objectives of a Sub-fund, i.e. carbon reduction, may reduce the impact on the market value of the portfolio and is less impacted by any climate transition or physical risks in general and/or market risk stemming from issuers with insufficient environmental management.

Market risk

Risk controls are designed to limit the Sub-funds' market risk. The internal risk management methodology applied by the Management Company focuses on the tracking error, relative volatility versus the benchmark, and absolute volatility. Where appropriate, the extent to which the Sub-funds are exposed to market risk is restricted by means of limits on these risk measures. Derivative positions are included in the market risk calculations, by taking into account the economic exposures of each instrument to its underlying value(s). The use of market risk limits implicitly caps the economic exposure introduced by derivatives that can be part of the portfolio. In circumstances where the market risk of a Sub-fund is measured relative to an appropriate benchmark, where possible, the Sub-fund uses a widely accepted index as benchmark. On top of the above mentioned risk measures, results of stress scenarios are analyzed and monitored. Both the absolute and relative (to the benchmark) stress test results are measured and monitored. In addition, concentration limits (e.g. on countries or sectors) visa-vis the benchmark may apply.

Next to the internal market risk measures, the table "Global exposure method and leverage" below presents an overview for the different Sub-funds of the method used to calculate global exposure (i.e. commitment approach, relative VaR or absolute VaR).

For Sub-funds using the commitment approach to calculate global exposure, the positions in financial derivative instruments are converted into equivalent positions of the underlying assets. The total commitment is quantified as the sum of the absolute values of the individual commitments, after consideration of the possible effects of netting and hedging. For Sub-funds using the commitment approach to calculate global exposure, the global exposure of the Sub-fund may reach 210% of its net assets, the possibility to effect borrowings up to 10% of the net assets of the Sub-fund included.

January 2023 427 / 1075

For Sub-funds using the VaR approach, the expected and maximum expected levels of leverage are calculated by using sum of notional approach. The level of leverage using the sum of notional approach is expressed as a ratio between the aggregate of the notional values of all FDI entered into by the Sub-fund (including FDI that are used for investment purposes and/or for hedging purposes) and its NAV.

Global exposure method and leverage

	Method used to	Expected level	Leverage is not			
Sub-funds Name	calculate the global	of leverage	expected to			
	exposure	orieverage	exceed			
Global Equity Sub-funds						
Robeco BP Global Premium Equities	Commitment approach					
Robeco Emerging Markets Equities	Commitment approach					
Robeco Sustainable Emerging Stars Equities	Commitment approach					
Robeco Emerging Stars Equities	Commitment approach					
Robeco Global Consumer Trends	Commitment approach					
Robeco Sustainable Global Stars Equities	Commitment approach					
Robeco QI Customized Emerging Markets Enhanced Index	Commitment approach					
Equities I						
Robeco QI Emerging Conservative Equities	Commitment approach					
Robeco QI Emerging Markets Active Equities	Commitment approach					
Robeco QI Emerging Markets Enhanced Index Equities	Commitment approach					
Robeco QI Emerging Markets Sustainable Active Equities	Commitment approach					
Robeco QI Global Conservative Equities	Commitment approach					
Robeco QI Global Developed Active Equities	Commitment approach					
Robeco QI Global Developed Conservative Equities	Commitment approach					
Robeco QI Global Developed Enhanced Index Equities	Commitment approach					
Robeco QI Global Developed Multi-Factor Equities	Commitment approach					
Robeco QI Global Momentum Equities	Commitment approach					
Robeco QI Global Quality Equities	Commitment approach					
RobecoSAM QI Global SDG & Climate Conservative Equities	Commitment approach					
Robeco QI Global Value Equities	Commitment approach					
Robeco QI Global Developed Sustainable Enhanced Index	Commitment approach					
Equities	остинители арргоаст					
Robeco QI Emerging Markets Sustainable Enhanced Index	Commitment approach					
Equities						
RobecoSAM Global SDG Equities	Commitment approach					
RobecoSAM Global SDG Engagement Equities	Commitment approach					
RobecoSAM QI Emerging SDG & Climate Conservative	Commitment approach					
Equities						
RobecoSAM QI Global SDG & Climate Multi-Factor Equities	Commitment approach					
RobecoSAM QI Global SDG & Climate Beta Equities	Commitment approach					
RobecoSAM QI Emerging SDG & Climate Beta Equities	Commitment approach					
Robeco Quantum Equities	Commitment approach					
Regional & Country Equity Sub-funds						
Robeco Asian Stars Equities	Commitment approach					
Robeco Sustainable Asian Stars Equities	Commitment approach					
Robeco Asia-Pacific Equities	Commitment approach					
Robeco BP US Large Cap Equities	Commitment approach					
Robeco BP US Premium Equities	Commitment approach					
Robeco BP US Select Opportunities Equities	Commitment approach					
Robeco Chinese A-share Equities	Commitment approach					
Robeco Chinese Equities	Commitment approach					
Robeco Indian Equities	Commitment approach					
Robeco QI Chinese A-share Active Equities	Commitment approach					
Robeco QI Chinese A-share Conservative Equities	Commitment approach					
Robeco QI European Conservative Equities	Commitment approach					
Robeco QI European Active Equities	Commitment approach					
Robeco QI European Value Equities	Commitment approach					
Robeco QI US Conservative Equities	Commitment approach					
Hebber 21 00 consolitative Equition	communicity approach					

January 2023 428 / 1075

Sub-funds Name	Method used to calculate the global	Expected level	Leverage is not expected to
oub fullus Nullio	exposure	of leverage	exceed
RobecoSAM QI US Climate Beta Equities	Commitment approach		<u> </u>
Robeco Sustainable European Stars Equities	Commitment approach		
Theme Equity Sub-funds			
Robeco FinTech	Commitment approach		
Robeco MegaTrends	Commitment approach		
Robeco Digital Innovations	Commitment approach		
Robeco New World Financials	Commitment approach		
Robeco Sustainable Property Equities	Commitment approach		
RobecoSAM Circular Economy Equities	Commitment approach		
RobecoSAM Smart Energy Equities	Commitment approach		
RobecoSAM Smart Materials Equities	Commitment approach		
RobecoSAM Smart Mobility Equities	Commitment approach		
RobecoSAM Sustainable Healthy Living Equities	Commitment approach		
RobecoSAM Sustainable Water Equities	Commitment approach		
RobecoSAM Global Gender Equality Equities	Commitment approach		
Robeco Next Digital Billion	Commitment approach		
RobecoSAM Biodiversity Equities	Commitment approach		
RobecoSAM Net Zero 2050 Climate Equities	Commitment approach		
Global Bond Sub-funds	communiciti approach		
Robeco Global Credits	Relative VaR	75%	300%
Robeco Global Credits — Short Maturity	Relative VaR	50%	300%
RobecoSAM SDG Credit Income	Absolute VaR	125%	300%
RobecoSAM Global SDG Credits	Relative VaR	75%	300%
RobecoSAM SDG High Yield Bonds	Relative VaR	50%	200%
Robeco High Yield Bonds	Relative VaR	50%	200%
Robeco QI Dynamic High Yield	Relative VaR	175%	300%
Robeco QI Global Multi-Factor Bonds	Relative VaR	150%	300%
Robeco QI Global Multi-Factor Credits	Relative VaR	100%	200%
Robeco QI Global Multi-Factor Credits Robeco QI Global Multi-Factor High Yield	Relative VaR	75%	200%
RobecoSAM Global Multi-Factor Flight Held RobecoSAM Global Green Bonds	Relative VaR	100%	200%
RobecoSAM Climate Global Credits	Relative VaR	75%	200%
RobecoSAM Climate Global Bonds	Relative VaR	150%	400%
Robeco Emerging Markets Debt	Relative VaR	100%	300%
RobecoSAM QI Global SDG & Climate Multi-Factor Credits	Relative VaR	125%	200%
	Commitment approach	12370	200%
Robeco Sustainable Emerging Credits		15.00/	4000/
Robeco Global Inflation Linked Bonds	Relative VaR Approach	150%	400%
Regional Bond Sub-funds	Doloth - V-D	1000/	2500/
Robeco All Strategy Euro Bonds	Relative VaR	100%	350%
Robeco Corporate Hybrid Bonds	Relative VaR	50%	300%
Robeco Euro Credit Bonds	Relative VaR	50%	100%
Robeco Euro Government Bonds	Relative VaR	75%	200%
Robeco Sustainable Asian Bonds	Commitment approach	250/	10.007
RobecoSAM Euro SDG Credits	Relative VaR	25%	100%
Robeco European High Yield Bonds	Relative VaR	25%	200%
Robeco Financial Institutions Bonds	Relative VaR	25%	100%
Robeco Investment Grade Corporate Bonds	Relative VaR	25%	50%
RobecoSAM US Green Bonds	Relative VaR	50%	200%
Asset Allocation Sub-Funds	M 1 : 1/2	(500)	400.000
Robeco QI Multi Factor Absolute Return	Absolute VaR	650%	1200%*

^{*} The expected maximum level of leverage results from the fact that this strategy will use financial derivatives (including but not limited to futures, swaps and currency forwards) extensively to implement the investment policy. Monitoring is performed to ensure that the leverage does not result in excessive concentration risk.

January 2023 429 / 1075

APPENDIX IV — FINANCIAL DERIVATIVE INSTRUMENTS, EFFICIENT PORTFOLIO MANAGEMENT TECHNIQUES AND INSTRUMENTS

The Company can employ (i) financial derivatives on eligible assets and (ii) techniques and instruments relating to transferable securities and money market instruments under the conditions and within the limits laid down by the Law and the regulations of the supervisory authority. The Company will employ derivatives for efficient portfolio management, for hedging purposes and for investment purposes.

The conditions of use and the limits applicable shall in all circumstances comply with the provisions laid down in the Law.

Under no circumstances shall these operations cause the Company and its Sub-funds to diverge from its investment policies and restrictions.

Techniques and Instruments (including but not limited to securities lending and (reverse) repurchase agreements) relating to transferable securities and money market instruments can be used by each Sub-fund for the purpose of efficient portfolio management as further described hereafter.

Unless otherwise provided in sub-section "Levels securities lending and (reverse) repurchase agreements", a Sub-fund can make use of reverse repurchase transactions and securities lending on a continuous basis.

Securities lending is used to improve the performance either through the fee paid by the borrower for the use of the securities or the reinvestment of the cash collateral. The maximum level of securities lending for a Sub-fund is set at 75%, this level is only expected to be reached in exceptional market circumstances. As indicated below, the Sub-fund Robeco QI Emerging Markets Enhanced Index Equities is excluded from engaging in securities lending transactions.

Reverse repurchase agreements are used to collateralise cash positions and mitigate counterparty exposure as indicated below.

For the avoidance of doubt, even if the expected exposure to securities lending or reverse repurchase transactions can vary between Sub-funds, the objectives of the use of such transactions remain the same for all relevant Sub-funds. The proportion of a Sub-fund's net assets subject to securities lending and reverse repurchase transactions will be dependent on factors such as, but not limited to, the Sub-fund's total net assets, the demand from the underlying market and seasonal trends in the underlying market. During periods of little or no demand from the market, the proportion of a Sub-fund's net assets subject to securities lending and/or reverse repurchase transactions can be lower, while there may also be periods of higher demand, in which case the proportion will be higher.

Repurchase agreements can be used in exceptional circumstances to obtain liquidity at a low rate of interest to meet sudden redemptions. Total return swaps, buy-sell back transactions, sell-buy back transactions and margin lending transactions will not be used.

As indicated below, the Sub-fund Robeco Global Consumer Trends is excluded from entering into reverse repurchase agreements and repurchase agreements.

SECURITIES LENDING AND (REVERSE) REPURCHASE AGREEMENTS

To the maximum extent allowed by, and within the limits set forth in the laws and regulations applicable to the Company, in particular the provisions of (i) Article 11 of the Grand Ducal regulation of 8 February 2008 relating to certain definitions of the Law, of (ii) CSSF Circular 08/356 relating to the rules applicable to undertakings for collective investments when they use certain techniques and instruments relating to transferable securities and money market instruments and of (iii) CSSF Circular 14/592 relating to ESMA Guidelines 2014/937 on ETFs and other UCITS issues (as these pieces of regulations may be amended or replaced from time to time).

The income of securities lending transactions will be for the benefit of the Sub-fund except for a fee applied by the Lending Agent (i.e. the percentage of the income of the securities lending transactions that is retained by the Lending Agent), based on the securities lending returns. This fee amounts to (A) 25% of the income from these securities lending transactions for any Loans which generate a return of 0.5% (i.e. the relevant Sub-fund retains 75% of the gross revenues generated from securities lending activities) or less and (B) 10% of the income from these securities lending transactions for any Loans which generate a return greater than 0.5% (i.e. the relevant Sub-fund retains 90% of the gross revenues). All operational costs / fees of running the programme are paid from the Lending Agent's fee. This includes all direct and indirect costs / fees generated by the securities

January 2023 430 / 1075

lending activities. The Lending Agent receives its fee for providing its operational support, its expertise and risk management in relation to the securities lending activities as well as collateral management activities in relation to securities lending.

If cash collateral is received, the Lending Agent will conduct reverse repurchase transactions in order to mitigate counterparty exposures, the result generated by these transactions will be for the benefit/cost of the Sub-fund except for a fee applied by the Lending Agent (i.e. the percentage of the income of the reverse repurchase transactions that is retained by the Lending Agent), based on the returns. This fee amounts to (A) 25% of the income from these transactions if the return is 0.5% (i.e. the relevant Sub-fund retains 75% of the gross revenues generated from reverse repurchase transactions) or less and (B) 10% of the income from these transactions if the return is greater than 0.5% (i.e. the relevant Sub-fund retains 90% of the gross revenues).

The Management Company conducts repurchase / reverse repurchase transactions with respect to cash positions of the relevant Sub-fund on behalf of the Company. The Management Company may appoint a third party, that may be related to the Depositary, to conduct these transactions. The net revenues from repurchase / reverse repurchase transactions will be solely for the account of the relevant Sub-fund, net of reasonable operational costs and fees. The annual report of the Company shall contain details of the revenues arising from the repurchase / reverse repurchase, together with the direct and indirect operational costs and fees incurred.

Counterparties to securities lending transactions/repurchase agreements are assessed as described in APPENDIX III - RISK MANAGEMENT PROCESS.

The maximum and expected level of leverage in respect of securities lending transactions/repurchase agreements is mentioned in the table below. The securities lending transactions/repurchase agreements must not affect the management of the Company in accordance with their investment policy.

The collateral can be enforced if there is an event of default under the relevant agreement. The collateral can be subject to the right of set-off if the relevant agreement stipulates so.

Specific risks linked to securities lending and (reverse) repurchase agreements

Use of the aforesaid techniques and instruments involves certain risks, some of which are listed in the following paragraphs (in addition to the general information provided under Section 4 of the Prospectus), and there can be no assurance that the objective sought to be obtained from such use will be achieved.

The use of securities lending transactions and/or (reverse) repurchase agreements could, in the event of default (and specifically an event of default of a counterparty) have a negative impact on the performance of the Sub-fund. The risk management process implemented by the Management Company (as described in APPENDIX III — RISK MANAGEMENT PROCESS) aims at mitigating such a risk.

Levels securities lending and (reverse) repurchase agreements

Sub-funds Name	Repurchase	Repurchase agreements		Reverse repurchase agreements		Securities lending	
	Expected	Maximum	Expected	Maximum	Expected	Maximum	
	level	level	level	level	level	level	
Global Equity Sub-funds							
Robeco BP Global Premium Equities	0%	10%	0-5%	15%	10%	49%	
Robeco Emerging Markets Equities	0%	10%	0-5%	15%	10%	49%	
Robeco Sustainable Emerging Stars Equities	0%	10%	0-5%	15%	15%	49%	
Robeco Emerging Stars Equities	0%	10%	0-5%	15%	5%	49%	
Robeco Global Consumer Trends	N/A	N/A	N/A	N/A	10%	49%	
Robeco Sustainable Global Stars Equities	0%	10%	0-5%	15%	5%	49%	
Robeco QI Customized Emerging Markets Enhanced Index Equities I	0%	10%	0-5%	15%	5%	49%	
Robeco QI Emerging Conservative Equities	0%	10%	0-5%	15%	5%	49%	
Robeco QI Emerging Markets Active Equities	0%	10%	0-5%	15%	10%	49%	
Robeco QI Emerging Markets Enhanced Index Equities	0%	10%	0-5%	15%	N/A	N/A	
Robeco QI Emerging Markets Sustainable Active Equities	0%	10%	0-5%	15%	5%	49%	
Robeco QI Global Conservative Equities	0%	10%	0-5%	15%	10%	49%	
Robeco QI Global Developed Active Equities	0%	10%	0-5%	15%	10%	49%	
Robeco QI Global Developed Conservative Equities	0%	10%	0-5%	15%	10%	49%	
Robeco QI Global Developed Enhanced Index Equities	0%	10%	0-5%	15%	10%	49%	
Robeco QI Global Developed Multi-Factor Equities	0%	10%	0-5%	15%	5%	49%	
Robeco QI Global Momentum Equities	0%	10%	0-5%	15%	10%	75%	
Robeco QI Global Quality Equities	0%	10%	0-5%	15%	15%	49%	
RobecoSAM QI Global SDG & Climate Conservative Equities	0%	10%	0-5%	15%	10%	49%	

January 2023 431 / 1075

Sub-funds Name	Repurchase	Repurchase agreements		Reverse repurchase agreements		Securities lending	
	Expected level	Maximum level	Expected level	Maximum level	Expected level	Maximum level	
Robeco QI Global Value Equities	0%	10%	0-5%	15%	15%	49%	
Robeco QI Global Developed Sustainable Enhanced Index Equities	0%	10%	0-5%	15%	10%	49%	
Robeco QI Emerging Markets Sustainable Enhanced Index Equities	0%	10%	0-5%	15%	15%	49%	
RobecoSAM Global SDG Equities	0%	10%	0-5%	15%	10%	49%	
RobecoSAM Global SDG Engagement Equities	0%	10%	0-5%	15%	10%	49%	
RobecoSAM QI Emerging SDG & Climate Conservative Equities	0%	10%	0-5%	15%	5%	49%	
RobecoSAM QI Global SDG & Climate Multi-Factor Equities	0%	10%	0-5%	15%	5%	49%	
RobecoSAM QI Global SDG & Climate Beta Equities	0%	10%	0-5%	15%	10%	49%	
RobecoSAM QI Emerging SDG & Climate Beta Equities	0%	10%	0-5%	15%	15%	49%	
Robeco Quantum Equities	0%	10%	0-5%	15%	5%	49%	
Regional & Country Equity Sub-funds Robeco Asian Stars Equities	0%	10%	0-5%	15%	10%	49%	
Robeco Sustainable Asian Stars Equities	0%	10%	0-5%	15%	30%	75%	
Robeco Asia-Pacific Equities	0%	10%	0-5%	15%	10%	75%	
Robeco P US Large Cap Equities	0%	10%	0-5%	15%	5%	49%	
Robeco BP US Premium Equities	0%	10%	0-5%	15%	5%	49%	
Robeco BP US Select Opportunities Equities	0%	10%	0-5%	15%	10%	49%	
Robeco Chinese A-share Equities	0%	10%	0-5%	15%	5%	49%	
Robeco Chinese Equities	0%	10%	0-5%	15%	10%	49%	
Robeco Indian Equities	0%	10%	0-5%	15%	5%	49%	
Robeco QI Chinese A-share Active Equities	0%	10%	0-5%	15%	5%	49%	
Robeco QI Chinese A-share Conservative Equities	0%	10%	0-5%	15%	5%	49%	
Robeco QI European Conservative Equities	0%	10%	0-5%	15%	10%	49%	
Robeco QI European Active Equities	0%	10%	0-5%	15%	10%	75%	
Robeco QI European Value Equities	0%	10%	0-5%	15%	10%	49%	
Robeco QI US Conservative Equities	0%	10%	0-5% 0-5%	15% 15%	10% 10%	49% 49%	
RobecoSAM QI US Climate BetaEquities Robeco Sustainable European Stars Equities	0%	10%	0-5%	15%	10%	49%	
Theme Equity Sub-funds	076	1070	0-376	1370	1076	47/0	
Robeco FinTech	0%	10%	0-5%	15%	10%	49%	
Robeco MegaTrends	0%	10%	0-5%	15%	10%	49%	
Robeco Digital Innovations	0%	10%	0-5%	15%	10%	49%	
Robeco New World Financials	0%	10%	0-5%	15%	10%	49%	
Robeco Sustainable Property Equities	0%	10%	0-5%	15%	10%	49%	
RobecoSAM Circular Economy Equities	0%	10%	0-5%	15%	0-5%	49%	
RobecoSAM Smart Energy Equities	0%	10%	0-5%	15%	0-5%	49%	
RobecoSAM Smart Materials Equities	0%	10%	0-5%	15%	0-5%	49%	
RobecoSAM Smart Mobility Equities	0%	10%	0-5%	15%	0-5%	49%	
RobecoSAM Sustainable Healthy Living Equities	0%	10%	0-5%	15%	0-5%	49%	
RobecoSAM Sustainable Water Equities RobecoSAM Global Gender Equality Equities	0%	10%	0-5% 0-5%	15% 15%	0-5% 0-5%	49% 49%	
Robeco Next Digital Billion	0%	10%	0-5%	15%	10%	49%	
RobecoSAM Biodiversity Equities	0%	10%	0-5%	15%	5%	49%	
RobecoSAM Net Zero 2050 Climate Equities	0%	10%	0-5%	15%	5%	49%	
Global Bond Sub-funds							
Robeco Global Credits	0%	10%	0-5%	15%	10%	49%	
Robeco Global Credits – Short Maturity	0%	10%	0-5%	15%	10%	49%	
RobecoSAM SDG Credit Income	0%	10%	0-5%	15%	10%	49%	
RobecoSAM Global SDG Credits	0%	10%	0-5%	15%	10%	75%	
RobecoSAM SDG High Yield Bonds	0%	10%	0-5%	15%	5%	49%	
Robeco High Yield Bonds	0%	10%	0-15%	15%	10%	49%	
Robeco QI Dynamic High Yield Robeco QI Global Multi-Factor Bonds	0%	10%	0-5%	15%	20%	75% 49%	
Robeco Qi Global Multi-Factor Bonds Robeco Qi Global Multi-Factor Credits	0%	10%	0-5% 0-5%	15% 15%	5% 10%	49% 49%	
Robeco QI Global Multi-Factor Credits Robeco QI Global Multi-Factor High Yield	0%	10%	0-5%	15%	10%	49%	
Robeco Grandbar Multi-ractor High Heid RobecoSAM Global Green Bonds	0%	10%	0-5%	15%	20%	49%	
RobecoSAM Climate Global Credits	0%	10%	0-5%	15%	0-5%	49%	
RobecoSAM Climate Global Bonds	0%	10%	0-5%	15%	0-5%	49%	
Robeco Emerging Markets Debt	0%	10%	0-5%	15%	10%	49%	
RobecoSAM QI Global SDG & Climate Multi-Factor Credits	0%	10%	0-5%	15%	10%	49%	
Robeco Sustainable Emerging Credits	0%	10%	0-5%	15%	10%	49%	
Robeco Global Inflation Linked Bonds	0%	10%	0-5%	15%	25%	75%	
Regional Bond Sub-funds							
Robeco All Strategy Euro Bonds	0%	10%	0-5%	15%	20%	75%	

January 2023 432 / 1075

Sub-funds Name		Repurchase agreements		Reverse repurchase agreements		Securities lending	
	Expected	Maximum	Expected	Maximum	Expected	Maximum	
	level	level	level	level	level	level	
Robeco Corporate Hybrid Bonds	0%	10%	0-5%	15%	10%	75%	
Robeco Euro Credit Bonds	0%	10%	0-5%	15%	10%	49%	
Robeco Euro Government Bonds	0%	10%	0-5%	15%	20%	75%	
Robeco Sustainable Asian Bonds	0%	10%	0-5%	15%	10%	49%	
RobecoSAM Euro SDG Credits	0%	10%	0-5%	15%	15%	49%	
Robeco European High Yield Bonds	0%	10%	0-5%	15%	15%	75%	
Robeco Financial Institutions Bonds	0%	10%	0-10%	15%	10%	49%	
Robeco Investment Grade Corporate Bonds	0%	10%	0-5%	15%	10%	75%	
RobecoSAM US Green Bonds	0%	10%	0-5%	15%	20%	49%	
Asset Allocation Sub-Funds							
Robeco QI Multi Factor Absolute Return	0%	10%	0-30%	50%	10%	49%	

FINANCIAL DERIVATIVE INSTRUMENTS

To the maximum extent allowed by, and within the limits set forth in the laws and regulations applicable to the Company, in particular the provisions of (i) Article 11 of the Grand Ducal regulation of 8 February 2008 relating to certain definitions of the Law, of (ii) CSSF Circular 08/356 relating to the rules applicable to undertakings for collective investments when they use certain techniques and instruments relating to transferable securities and money market instruments and of (iii) CSSF Circular 14/592 relating to ESMA Guidelines on ETFs and other UCITS issues (as these pieces of regulations may be amended or replaced from time to time), the Company can for the purpose of generating additional capital or income or for reducing costs or risks enter, into financial derivative transactions, as further indicated in Appendix I.

The derivative transactions and the collateral exchanged pursuant to those transactions are in principle governed by the ISDA Master Agreements (or an equivalent document) and the Credit Support Annex (or an equivalent document) respectively. The International Swaps and Derivatives Association ("ISDA") has produced this standardized documentation for these transactions.

Counterparties of the derivative transactions are assessed as described in Appendix III.

Should the Company invest in financial derivative instruments related to an index for investment purposes, information on the index and its rebalancing frequency would be disclosed in APPENDIX I prior thereto, by way of reference to the website of the index sponsor as appropriate.

Should a Sub-fund invest in financial derivative instruments which underlying is a financial index, it is expected that the rebalancing frequency of the index should not require a rebalancing of the portfolio of the Sub-fund considering its investment policy and should not either generate additional costs for the Sub-fund.

The Management Company transacts the financial derivative transactions on behalf of the Company. The result generated from the derivatives transactions (positive or negative) is solely for the account of the Company and is further specified in the Company's audited reports.

Please note that if any counterparty to a financial derivative transaction has discretion as indicated under point 38 d) of the ESMA Guidelines on ETFs and other UCITS issues (ESMA/2014/937 EN), the counterparty will have to be approved by the CSSF as portfolio manager in respect of the relevant Sub-fund.

Conflict of interest

Pursuant to the Management Company Services Agreement between the Company and the Management Company and, as the case may be, the Portfolio Management Agreements between the Management Company and the Portfolio Managers (if any), the Management Company and the Portfolio Managers (if any) undertake to disclose all and any conflicts of interest that may arise regarding the provision of its services in writing to the Company. Notwithstanding this, the Management Company and the Portfolio Managers (if any) shall be at liberty to act as management company to any other person or persons it might think fit and nothing herein contained shall prevent the Management Company or the Portfolio Manager (if any) from contracting or entering into any financial, banking, commercial, advisory or other transactions (including without limitation financial derivative transactions) whether on its own account or on the account of others as allowable by law and regulation.

More specifically in relation to the use of financial derivatives such as but not limited to swaps (including but not limited to credit default swaps, interest rate swaps and index swaps), futures and options, the Management Company undertakes to disclose all and any conflicts of interest that may arise regarding these transactions, in writing to the Company.

January 2023 433 / 1075



With respect to securities lending transactions and (reverse) repurchase agreements, the Lending Agent maintains a conflicts of interest policy for identifying, preventing and managing conflicts of interest between the lender and the agent or any person directly or indirectly linked to the Lending Agent or between the Lending Agent and another client of the Lending Agent. Up-to-date information on the conflicts of interest policy can be obtained via the following website link: www.jpmorganchase.com.

It is not intended to lend the securities to an affiliated entity of the Company.

Credit Default Swaps

Credit default swaps can be used to buy protection under credit default swaps or sell protection under credit default swaps in order to acquire a specific credit exposure. A credit default swap is a bilateral financial contract in which one counterpart (the protection buyer) pays a periodic fee in return for a contingent payment by the protection seller following a credit event of a reference issuer. The protection buyer must either sell particular obligations issued by the reference issuer at their par value (or some other designated reference or strike price) when a credit event occurs or receive a cash settlement based on the difference between the market price and such reference or strike price. The credit default swaps to be entered into will be marked to market daily on this basis. A credit event is commonly defined as bankruptcy, insolvency, receivership, material adverse restructuring of debt, or failure to meet payment obligations when due.

CDS basket swaps (such as iTraxx and IBOXX families of CDS basket swaps) are basket swaps that reference a range of securities or derivative instruments. The Sub-fund can invest in CDS basket swaps and CDS as protection buyer and seller. The main advantages of CDS basket swaps are instant exposure to a very diversified basket of credits with low bid and offer costs and use for example as credit hedge for an existing single name credit default swap or cash bond.

Interest rate Swaps

The Company can make use of interest rate swaps. An interest rate swap is an agreement between two counterparties whereby one stream of future interest payments is exchanged for another based on a specified principal amount. Interest rate swaps often exchange a fixed payment for a floating payment that is linked to an interest rate. A counterparty will typically use interest rate swaps to limit or manage exposure to fluctuations in interest rates, or to obtain a marginally lower interest rate than it would have been able to get without the swap. The interest rate swaps to be entered into will be marked to market daily on this basis.

Futures, Options and Forwards

The Company may use options, futures and forward contracts on currencies, securities, indices, inflation and interest rates.

Futures: Transactions in futures may carry a high degree of risk. The amount of the initial margin is small relative to the value of the futures contract so that transactions are "leveraged". A relatively small market movement will have a proportionately larger impact which may work for or against the Company. The placing of certain orders which are intended to limit losses to certain amounts may not be effective because market conditions may make it impossible to execute such orders.

Options: Transactions in options may also carry a high degree of risk. Selling ("writing" or "granting") an option generally entails considerably greater risk than purchasing options. Although the premium received by the option seller is fixed, the seller may suffer a loss well in excess of that amount as the value of the underlying exceeds the exercise price of the option. Losses would continue to accumulate as the underlying would continue to increase. As the increase of the underlying is not capped, the Company could theoretically be exposed to indefinite losses.

The seller will also be exposed to the risk of the purchaser exercising the option and the seller will be obliged either to settle the option in cash or to acquire or deliver the underlying investment. If the option is "covered" by the seller holding a corresponding position in the underlying investment or a future on another option, the risk may be reduced.

Details on the use of certain derivatives

Exchange traded and over-the-counter derivatives used, include but are not limited to futures, options, swaps (including but not limited to interest rate swaps, credit default swaps ("CDS"), index swaps and CDS basket swaps).

TBA instruments are contracts on an underlying mortgage backed security ("MBS") to buy or sell a MBS which will be delivered at an agreed-upon date in the future. In a TBA trade, the buyer and seller decide on general trade parameters, such as agency, coupon, settlement date, par amount, and price, but the buyer typically does not know which pools actually will be delivered until two days before settlement.

January 2023 434 / 1075



Specific risks linked to financial derivatives instruments

Use of financial derivatives involves certain risks, some of which are listed in the following paragraph (in addition to the information generally contained in Section 4 of this Prospectus), and there can be no assurance that the objective sought to be obtained from such use will be achieved.

In general, financial derivative transactions can be entered into to increase the overall performance of the relevant Sub-fund of the Company, but an event of default (and specifically an event of default of a counterparty) could have a negative impact on the performance of the relevant Sub-fund. The risk management process implemented by the Management Company (as described above) aims at mitigating such risk.

COLLATERAL MANAGEMENT FOR SECURITIES LENDING, REPURCHASE AGREEMENTS AND FINANCIAL DERIVATIVE TRANSACTIONS

The collateral received by a Sub-fund shall comply with applicable regulatory standards regarding especially liquidity, valuation, issuer credit quality, correlation and diversification.

The criterion of sufficient diversification with respect to issuer concentration is considered to be respected if the Sub-fund receives from a counterparty of efficient portfolio management and over-the-counter financial derivative transactions a basket of collateral with a maximum exposure to a given issuer of 20% of its Net Asset Value. When a Sub-fund is exposed to different counterparties, the different baskets of collateral shall be aggregated to calculate the 20% limit of exposure to a single issuer. To the extent permitted by the applicable regulation and by way of derogation the Sub-fund can be fully collateralized in different transferable securities and money market instruments issued or guaranteed by a Member State, one or more of its local authorities, OECD countries, or a public international body to which one or more Member States belong. In that case the Sub-fund shall receive securities from at least six different issues, but securities from any single issue shall not account for more than 30% of the Net Asset Value of the Sub-fund.

Non cash collateral received by a Sub-fund in respect of any of these transactions will not be sold, reinvested or pledged.

As the case may be, cash collateral received by a Sub-fund in relation to any of these transactions can be reinvested in a manner consistent with the investment objectives of the Sub-fund in (a) shares or units issued by short-term money market undertakings for collective investment as defined in the CESR Guidelines on a Common Definition of European Money Market Funds (Re — CESR/10-049) calculating a daily net asset value and being assigned a rating of AAA or its equivalent, (b) short-term bank deposits with a credit institution which has its registered office in a Member State or, if the registered office is located in a third country, provided that it is subject to prudential rules considered by Luxembourg regulator as equivalent to those laid down in community law, (c) highly rated bonds issued or guaranteed by a Member State, Switzerland, Canada, Japan or the United States or by their local authorities or by supranational institutions and undertakings with EU, regional or world-wide scope and (d) reverse repurchase agreement transactions provided the transactions are with credit institutions subject to prudential supervision and the Company can recall at any time the full amount of cash on an accrued basis. Such reinvestment will be taken into account for the calculation of the Company's global exposure, in particular if it creates a leverage effect.

To mitigate counterparty exposures, cash received from securities lending will be collateralised via short term reverse repurchase transactions.

The collateral received in connection with such transactions must meet the criteria set out in the CSSF Circular 08/356 which includes the following collateral:

- (i) bonds issued or guaranteed by a Member State, an OECD member state, by their local authorities or by supranational bodies and organizations with community, regional or world-wide character;
- (ii) investment grade corporate bonds issued by issuers located in a Member State or an OECD member state;
- (iii) shares or units issued by money market UCIs calculating a daily net asset value and being assigned a rating of AAA or its equivalent;
- (iv) shares or units issued by UCITS investing mainly in bonds/shares mentioned in (v) and (vi) below;
- (v) main index equity securities quoted on a stock exchange in a Member State, an OECD member state, Hong Kong or Singapore;
- (vi) shares admitted to or dealt in on a regulated market of a Member State or on a stock exchange of a member state of the OECD, on the condition that these shares are included in a main index;

January 2023 435 / 1075

(vii) cash; or

(viii) the collateral will not consist of securities issued by the borrower or any of its legal entities. The collateral will not be highly correlated to the counterparty's performance.

In respect of securities lending transactions and reverse repurchase agreements, the standard approach in respect of any Subfund is that collateral is received by a tri-party agent, whereas in specific cases (e.g. specific government bonds) the collateral can also be received bilaterally. In case of such a bilateral receipt, which is predominantly applicable to repurchase agreements, the collateral is administrated, monitored and valued by the Lending Agent and/or the Administration Agent.

The collateral received in case of a bilateral receipt is kept per Sub-fund on a segregated account at the Depositary (or sub-custodian on behalf of the Depositary). Collateral will be received by way of title transfer in the tri-party account and will be held by the Depositary (or sub-custodian on the behalf of the Depositary) on behalf of the relevant Sub-fund in accordance with applicable laws and the Depositary's safekeeping duties under the Depositary Agreement. It is valued by a tri-party agent, which acts as an intermediary between the two parties to the securities lending transactions. In this case the tri-party agent is responsible for the administration of the collateral, marking to market, and substitution of collateral. Securities lending positions and collateral are marked-to-market on a daily basis, in a similar manner and frequency as the assets of the Company, and are monitored by the Lending Agent.

Collateral margins (or "haircut") are dependent on the asset type of the out-on-loan securities (or cash) and collateral received (equities, bonds or cash), on the type of issuers (governments or companies), currency mismatches as well as on the correlation between the out-on-loan securities and the collateral received. Under normal circumstances, the collateral received as security for securities lending transactions typically ranges between 102% and 110% of the market value of the securities lent. The margin can be changed without notice to reflect current market conditions. The adequacy of the collateral received vis-à-vis the collateral margins, as well as the adequacy of the collateral margins, is assessed on a daily basis by the lending agent and the tri party collateral manager. No other re-evaluation of the collateral takes place.

Eligible Collateral	Collateral Margin
Cash	100%*
Government bonds and T-Bills	≥ 102%
Supranational bonds and municipal bonds	≥ 102%
Other bonds	≥ 102%
Equities	≥ 102%

^{*} Exposures that result for financial derivative transactions are predominantly collateralised by cash. Due to MTA's (Minimal Transfer Amounts) the actual collateralisation percentage can be lower.

The Sub-funds can also accept cash when received as collateral in securities lending transactions. Cash collateral received from securities lending is subject to a margin grid that reflects the haircut. Cash provided as collateral can be reinvested.

The collateral received as security for (reverse) repurchase agreement transactions will be at least 90% of the value of the outstanding (or incoming) money under the relevant (reverse) repurchase agreement.

In respect of financial derivative transactions, the Management Company is responsible for the administration of the transactions and the collateral, marking to market, and substitution of collateral. The transactions and collateral are marked-to-market on a daily basis.

January 2023 436 / 1075

APPENDIX V — PERFORMANCE FEE

Methodology:

A Performance Fee for the relevant Class of Shares of the Sub-fund is only due at the end of the Financial Year when the relevant Class of Shares of the Sub-fund outperforms the relevant Index or Hurdle Rate as indicated in Appendix I (i.e. yearly crystallisation frequency). Note that an outperformance of the relevant Class of Shares of the Sub-fund does not imply a positive return of the relevant Class of Shares of the Sub-fund, a performance fee is also due when the relevant Class of Shares of the Sub-fund has a negative return but an outperformance over the relevant Index or Hurdle Rate as indicated in Appendix I.

This outperformance over the relevant Index or Hurdle Rate must have taken place since inception of the relevant Class of Share of the Sub-fund or since the time that a Performance Fee was due. In the event that payment of the Performance Fee is due ("Pay-out"), the basis for the Performance Fee calculation for the next Financial Year will be reinitiated. A performance fee should only be payable in circumstances where a positive performance has been accrued during the performance reference period. In the event of no Pay-out, the basis for the Performance Fee calculation will not be reinitiated and any underperformance will be brought forward for the purpose of the calculation of the Performance Fee of the next Financial Year. Any underperformance previously incurred during the performance reference period should be recovered before a performance fee becomes payable. To this purpose, the length of the performance reference period is equal to the whole life of the relevant Sub-fund. The performance reference period is to be understood as the time horizon over which the performance is measured and compared with that of the reference indicator, at the end of which the mechanism for the compensation for past underperformance (or negative performance) can be reset.

In addition if a Shareholder redeems or switches all or part of their Shares before the end of a performance period, any accrued performance fee with respect to such Shares will crystallize on that Valuation Day and will then become payable to the Management Company. The basis for the Performance Fee calculation will not reinitiated on those Valuation Days at which performance fees crystallize following the redemption or switch of Shares.

Examples ²

	Year 1	Year 2	Year 3
NAV start of the relevant Class of Shares of the Sub-fund	100	98	108
NAV end of the relevant Class of Shares of the Sub-fund	98	108	104
Return of the Relevant Class of Shares of the Sub-fund	-2%	10%	-4%
Index / Hurdle rate start	100	105	107
Index / Hurdle rate end	105	107	101
Index / Hurdle rate return	5%	2%	-6%
Performance (Share Class return -/- Index /Hurdle rate return) in the Financial Year	-7%	8%	2%
Out- or underperformance since inception or since last Pay-out	-7%	1% (=8% - 7%)	2%
Performance Fee due	NO	Yes, (max 1% * "Portion")	Yes, (max 2% * "Portion")
Basis for the Performance Fee calculation next year	Calculation continued	Reinitiated	Reinitiated

- Year 1: Share of the relevant Class of the Sub-fund did not outperform the Index / Hurdle rate and the underperformance will be brought forward for the purpose of the calculation of the Performance Fee of Year 2.
- Year 2: Share of the relevant Class of the Sub-fund did outperform the Index / Hurdle rate. The Performance Fee is corrected for the underperformance in Year 1. As a Performance Fee is due, the basis for the Performance Fee calculation for the next Financial Year will be reinitiated.
- Year 3: Share of the relevant Class of the Sub-fund has a negative return but outperformed the Index / Hurdle rate since the last Pay-out. As a Performance Fee is due, the basis for the Performance Fee calculation for the next Financial Year will be reinitiated.

Detailed description of Calculation method

Daily process

January 2023 437 / 1075

² The figures in the table are rounded to 0 decimals.

Each Valuation Day the difference between the percentual change in the NAV per Share of the relevant Class of Shares of the Sub-fund on the first Valuation Day since inception (or since the last Pay-out) and the Valuation Day Year and the percentual change in the simple daily equivalent of the relevant Index or Hurdle rate, as defined in Appendix I over the corresponding period is calculated. In case this difference is negative (underperformance of the relevant Class of Shares of the Sub-fund), the accrual in the Net Asset Value per Share of the relevant Class of Shares of the Sub-fund will be 0. In case the difference is positive (outperformance of the relevant Class of Shares of the Sub-fund), the daily Performance fee will be calculated.

The daily Performance Fee will be calculated as follows. Each Valuation Day the difference is calculated between the percentual change in the Net Asset Value (NAV) per Share of the relevant Class of the Sub-fund of the Valuation Day compared to the previous Valuation Day and the percentual change in the simple daily equivalent of the relevant Index or Hurdle rate as defined in APPENDIX I of the Valuation Day compared to the previous Valuation day. The outcome hereof is multiplied by the NAVIA of the relevant Class of Shares of the Sub-fund and by the relevant Portion as defined in Appendix I.

daily Performance Fee = Δ (NAV per Share Valuation Day / NAV per Share previous Valuation Day)

- -/- Δ (Index/Hurdle rate Valuation Day / Index/Hurdle rate previous Valuation Day)
- X NAV of the relevant Class of the Sub-fund
- X Portion

The calculated daily Performance Fee will be included in the cumulative Performance Fee since inception (or since the last Payout). In the event that the calculated daily Performance Fee is negative, it will reduce the cumulative Performance Fee. The cumulative Performance Fee will be deducted from the Net Asset Value per Share of the relevant Class of Shares of the Subfund, provided that the cumulative Performance Fee is positive. In the event that the cumulative Performance Fee is negative, the accrual in the Net Asset Value per Share of the relevant Class of Shares of the Sub-fund will be 0.

In addition if a Shareholder redeems or switches all or part of their Shares before the end of a performance period, any accrued performance fee with respect to such Shares will crystallize on that Valuation Day and will then become payable to the Management Company. The basis for the Performance Fee calculation will not be set to 0 on those Valuation Days at which performance fees crystallize following the redemption or switch of Shares.

Annual Process

At the end of the Financial Year it will be calculated whether the criteria ("Criteria Annual Process") are met, by taking the difference between the percentual change in the NAV per Share of the relevant Class of Shares of the Sub-fund on the first Valuation Day since inception (or since the last Pay-out) and the last Valuation Day of the Financial Year and the percentual change in the simple daily equivalent of the relevant Index or Hurdle rate, as defined in Appendix I over the corresponding period.

Criteria Annual Process are met if

(NAV last Valuation Day / NAV first Valuation Day) > (Index/Hurdle rate last Valuation Day / Index/Hurdle rate first Valuation Day)

If the Criteria Annual Process are met, the positive cumulative Performance Fee accrual will become payable to the Management Company. If the cumulative Performance accrual is negative, no Performance Fee accrual will be paid to the Management Company. In both cases, the basis for the Performance Fee calculation for the next Financial Year will be set to 0 and the cumulative Performance Fee accrual will be reinitiated. If the Criteria Annual Process are not met, the basis for the Performance Fee calculation for the next Financial Year will not be reinitiated and the cumulative Performance Fee accrual will not become payable to the Management Company and will not be reinitiated.

The calculation of the (percentage change in the) Index-Adjusted Net Asset Value per Share as described above will take place in accordance with the valuation method described in 'Section 2.7 Calculation of the Net Asset Value', with the following deviations:

- the time of valuation will be aligned with the time of valuation of the Index (to the extent possible);
- dilution adjustments (as mentioned in Section 2.7 "Calculation of the Net Asset Value Swing pricing"), if any, will not be taken into account:
- it will be corrected for dividend distributions; and
- it will be net of all other fees and expenses and excluding the effect of subscriptions and redemptions.

January 2023 438 / 1075

APPENDIX VI – BENCHMARKS

The table below stipulates whether the Sub-funds use a benchmark and for which purpose:

- Asset allocation: The Sub-fund is actively managed and uses to a certain extent a Benchmark or a combination of Benchmarks in defining the asset allocation of the portfolio, still allowing the Management Company and Portfolio Managers to have discretion over the composition of its portfolio subject to the investment objectives.
- > Performance fee calculation: the Sub-fund uses the Benchmark in computing the performance fee.
- > Not in scope for the Benchmark Regulation: the Sub-fund does not use an index or uses an index in a way which is not in scope of the Benchmark Regulation.
- > ESG characteristics: The methodology of the Benchmark takes into account ESG factors that may either be aligned with the ESG characteristics promoted by the Sub-fund(s) or with the sustainable investment objectives pursued by the Sub-fund(s).

The methodology used for the calculation of the benchmarks can be found on the website of the relevant benchmark administrators.

Sub-fund	Benchmark used	Asset allocation	Performance fee calculation	Not in scope of the Benchmark Regulation	ESG characteristics
Global Equity Sub-funds				riogalation	
Robeco BP Global Premium Equities	MSCI World Index			Х	
Robeco Emerging Markets Equities	MSCI Emerging Markets Index	Х			
Robeco Sustainable Emerging Stars Equities	MSCI Emerging Markets Index		Х		
Robeco Emerging Stars Equities	MSCI Emerging Markets Index		Х		
Robeco Global Consumer Trends	MSCI All Country World Index			Х	
Robeco Sustainable Global Stars Equities	MSCI World Index		Х		
Robeco QI Customized Emerging Markets Enhanced Index Equities I	MSCI Emerging Markets Index	Х			
Robeco QI Emerging Conservative Equities	MSCI Emerging Markets Index	Х			
Robeco QI Emerging Markets Active Equities	MSCI Emerging Markets Index	Х			
Robeco QI Emerging Markets Enhanced Index Equities	MSCI Emerging Markets Index	Х			
Robeco QI Emerging Markets Sustainable Active Equities	MSCI Emerging Markets Index	Х			
Robeco QI Global Conservative Equities	MSCI All Country World Index	Х			
Robeco QI Global Developed Active Equities	MSCI World Index	Х			
Robeco QI Global Developed Conservative Equities	MSCI World Index	Х			
Robeco QI Global Developed Enhanced Index Equities	MSCI World Index	Х			
Robeco QI Global Developed Multi-Factor Equities	MSCI World Index	Х			
Robeco QI Global Momentum Equities	MSCI All Country World Index	Х			
Robeco QI Global Quality Equities	MSCI All Country World Index	Х			
RobecoSAM QI Global SDG & Climate Conservative Equities	MSCI All Country World Index	Х			
	MSCI All Country World Climate Paris Aligned Index				Х
Robeco QI Global Value Equities	MSCI All Country World Index	Х			
Robeco QI Global Developed Sustainable Enhanced Index Equities	MSCI World Index	Х			
Robeco QI Emerging Markets Sustainable Enhanced Index Equities	MSCI Emerging Markets Index	Х			
RobecoSAM Global SDG Equities	MSCI World Index			Х	
RobecoSAM Global SDG Engagement Equities	MSCI All Country World Index			Х	
RobecoSAM QI Emerging SDG & Climate	MSCI Emerging Markets Index	Х			
Conservative Equities	MSCI Emerging Markets Climate Paris Aligned Index				Х
RobecoSAM QI Global SDG & Climate Multi-	MSCI All Country World Index	Х			
Factor Equities	MSCI All Country World Climate Paris Aligned Index				Х
RobecoSAM QI Global SDG & Climate Beta	MSCI All Country World Index	Х			
Equities	MSCI All Country World Climate Paris Aligned Index				Х
RobecoSAM QI Emerging SDG & Climate Beta	MSCI Emerging Markets Index	Х			
Equities	MSCI Emerging Markets Climate Paris				Х

January 2023 439 / 1075

Sub-fund	Benchmark used	Asset allocation	Performance fee calculation	Not in scope of the Benchmark Regulation	ESG characteristics
	Aligned Index			3,	
Robeco Quantum Equities	MSCI World Index	Х			
Regional & Country Equity Sub-funds					
Robeco Asian Stars Equities	MSCI All Country Asia ex Japan		Х		
Robeco Sustainable Asian Stars Equities	MSCI All Country Asia ex Japan		Х		
Robeco Asia-Pacific Equities	MSCI All Country Asia Pacific	Х			
Robeco BP US Large Cap Equities	Russell 1000 Value Index			Χ	
Robeco BP US Premium Equities	Russell 3000 Value Index			Х	
Robeco BP US Select Opportunities Equities	Russell Mid Cap Value Index			Х	
Robeco Chinese A-share Equities	MSCI China A International Index			Χ	
Robeco Chinese Equities	MSCI China 10/40 Index			Χ	
Robeco Indian Equities	MSCI India Index	Х			
Robeco QI Chinese A-share Active Equities	MSCI China A International Index	Х			
Robeco QI Chinese A-share Conservative Equities	MSCI China A International Index	Х			
Robeco QI European Conservative Equities	MSCI Europe Index	Х			
Robeco QI European Active Equities	MSCI Europe Index	Х			
Robeco QI European Value Equities	MSCI Europe Index	Х			
Robeco QI US Conservative Equities	MSCI North America	Х			
Robeco QI US Climate Beta Equities	MSCI USA Index	Х			
·	MSCI USA Climate Paris Aligned Index				Х
Robeco Sustainable European Stars Equities	MSCI Europe Index	Х			
Theme Equity Sub-funds					
Robeco FinTech	MSCI All Country World Index			Х	
Robeco MegaTrends	MSCI All Country World Index			Х	
Robeco Digital Innovations	MSCI All Country World Index			Х	
Robeco New World Financials	MSCI All Country World Financials Index	Х			
Robeco Sustainable Property Equities	S&P Developed Property Index	Х			
RobecoSAM Circular Economy Equities	MSCI World Index			Х	
RobecoSAM Smart Energy Equities	MSCI World Index			X	
Nobeloo Wi Smart Energy Equities	Custom Bloomberg Climate Transition Benchmark			X	Х
RobecoSAM Smart Materials Equities	MSCI World Index			Х	
Nobecos NW Smart Waterials Equities	Custom Bloomberg Climate Transition Benchmark			X	X
RobecoSAM Smart Mobility Equities	MSCI World Index			X	
NobecosAivi Siriai Civiobility Equities	Custom Bloomberg Climate Transition Benchmark			^	X
RobecoSAM Sustainable Healthy Living	MSCI World Index			Х	
Equities	Wisci World Ilidex			^	
RobecoSAM Sustainable Water Equities	MSCI World Index			Х	
RobecoSAM Global Gender Equality Equities	MSCI World Index			X	
Robeco Next Digital Billion	MSCI Emerging Markets Index			X	
RobecoSAM Biodiversity Equities	MSCI World Index			X	
RobecoSAM Net Zero 2050 Climate Equities	MSCI World Climate Change Index	Х			Х
Global Bond Sub-funds	gg.				
Robeco Global Credits	Bloomberg Global Aggregate Corporates Index	Х			
Robeco Global Credits — Short Maturity	Bloomberg Global Aggregate Corporates 1-5 yr Index	Х			
RobecoSAM SDG Credit Income	No				
RobecoSAM Global SDG Credits	Bloomberg Global Aggregate Corporates Index	Х			
RobecoSAM SDG High Yield Bonds	Bloomberg Global High Yield Corporate Index	Х			
Robeco High Yield Bonds	Bloomberg US Corporate High Yield + Pan Euro HY ex Financials 2.5% Issuer Cap	Х			
Robeco QI Dynamic High Yield	Bloomberg Global HY Corporate	Х			
Robeco Qi Byriamic Right Heid Robeco Qi Global Multi-Factor Bonds	Bloomberg Global Aggregate index	X			
Robeco Qi Global Multi-Factor Borids Robeco Qi Global Multi-Factor Credits	Bloomberg Global Aggregate Index	X			
	Corporates Index				
Robeco QI Global Multi-Factor High Yield	Bloomberg Global High Yield Corporates ex. Financials	Х			
RobecoSAM Global Green Bonds	Bloomberg MSCI Global Green Bond	Х			Х

January 2023 440 / 1075

Sub-fund	Benchmark used	Asset allocation	Performance fee calculation	Not in scope of the Benchmark Regulation	ESG characteristics
	Index				
RobecoSAM Climate Global Credits	Solactive Paris Aligned Global Corporate Index	Х			Х
RobecoSAM Climate Global Bonds	Solactive Paris Aware Global Aggregate Index	Х			Х
Robeco Emerging Markets Debt	JPM EMBI Global Diversified Index	Х			
RobecoSAM QI Global SDG & Climate Multi- Factor Credits	Solactive Paris Aligned Global Corporate Index	Х			Х
Robeco Sustainable Emerging Credits	JPM Corporate EMBI Broad Diversified Index	Х			
Robeco Global Inflation Linked Bonds	Blended: 80% Bloomberg Global Inflation-Linked index (LF94TRUU) + 20% Eurozone – Euro CPI index (109013US)	Х			
Regional Bond Sub-funds					
Robeco All Strategy Euro Bonds	Bloomberg Euro Aggregate	Х			
Robeco Corporate Hybrid Bonds	Bloomberg Global Corporate Hybrids 3% Issuer Cap	Х			
Robeco Euro Credit Bonds	Bloomberg Euro Aggregate: Corporates	Х			
Robeco Euro Government Bonds	Bloomberg Euro Aggregate: Treasury	Х			
Robeco Sustainable Asian Bonds	JP Morgan Asia Credit Index	Х			
RobecoSAM Euro SDG Credits	Bloomberg Euro Aggregate: Corporates	Х			
Robeco European High Yield Bonds	Bloomberg Pan-European HY Corporate ex Financials 2.5% Issuer Constraint index	X			
Robeco Financial Institutions Bonds	Bloomberg Euro Aggregate Corporates Financials Subordinated 2% Issuer Cap	Х			
Robeco Investment Grade Corporate Bonds	Bloomberg Euro Aggregate: Corporates ex financials 2% Issuer Cap	Х			
RobecoSAM US Green Bonds	Bloomberg MSCI US Green Bond Index	Х			Х
Asset Allocation Sub-Funds	-		•		
Robeco QI Multi Factor Absolute Return	ICE BofA ESTR Overnight Rate Index			Х	

Benchmark Disclaimers

Bloomberg

Bloomberg® and Bloomberg Indices are service marks of Bloomberg Finance L.P. and its affiliates, including Bloomberg Index Services Limited ("BISL"), the administrator of the index (collectively, "Bloomberg"), and have been licensed for use for certain purposes by the Company. The products are not sponsored, endorsed, sold or promoted by Bloomberg. Bloomberg does not make any representation or warranty, express or implied, to the owners of or counterparties to the product(s) or any member of the public regarding the advisability of investing in securities generally or in the product(s) particularly. The only relationship of Bloomberg to the Company is the licensing of certain trademarks, trade names and service marks and of the Bloomberg indices, which is determined, composed and calculated by BISL without regard to the Company or the product(s). Bloomberg has no obligation to take the needs of the Company or the owners of the product(s) into consideration in determining, composing or calculating the Bloomberg indices. Bloomberg is not responsible for and has not participated in the determination of the timing of, prices at, or quantities of the product(s) to be issued. Bloomberg shall not have any obligation or liability, including, without limitation, to products customers, in connection with the administration, marketing or trading of the product(s).

BLOOMBERG DOES NOT GUARANTEE THE ACCURACY AND/OR THE COMPLETENESS OF THE BLOOMBERG INDICES OR ANY DATA RELATED THERETO AND SHALL HAVE NO LIABILITY FOR ANY ERRORS, OMISSIONS OR INTERRUPTIONS THEREIN. BLOOMBERG DOES NOT MAKE ANY WARRANTY, EXPRESS OR IMPLIED, AS TO RESULTS TO BE OBTAINED BY THE COMPANY, OWNERS OF THE PRODUCT(S) OR ANY OTHER PERSON OR ENTITY FROM THE USE OF THE BLOOMBERG INDICES OR ANY DATA RELATED THERETO. BLOOMBERG DOES NOT MAKE ANY EXPRESS OR IMPLIED WARRANTIES AND EXPRESSLY DISCLAIMS ALL WARRANTIES OF MERCHANTABILITY OR FITNESS FOR A PARTICULAR PURPOSE OR USE WITH RESPECT TO THE BLOOMBERG INDICES OR ANY DATA RELATED THERETO. WITHOUT LIMITING ANY OF THE FOREGOING, TO THE MAXIMUM EXTENT ALLOWED BY LAW, BLOOMBERG, ITS LICENSORS, AND ITS AND THEIR RESPECTIVE EMPLOYEES, CONTRACTORS, AGENTS, SUPPLIERS, AND VENDORS SHALL HAVE NO LIABILITY OR RESPONSIBILITY WHATSOEVER FOR ANY INJURY OR DAMAGES—WHETHER DIRECT, INDIRECT, CONSEQUENTIAL, INCIDENTAL, PUNITIVE OR OTHERWISE—ARISING IN CONNECTION WITH THE PRODUCT OR BLOOMBERG INDICES OR ANY DATA OR VALUES RELATING THERETO—WHETHER ARISING FROM THEIR NEGLIGENCE OR OTHERWISE, EVEN IF NOTIFIED OF THE POSSIBILITY THEREOF.

January 2023 441 / 1075

ICE Bank of America Merrill Lynch

Source ICE data indices, Ilc ("ICE data"), is used with permission. ICE® is a registered trademark of ICE data or its affiliates. ICE data, its affiliates and their respective third party suppliers disclaim any and all warranties and representations, express and/or implied, including any warranties of merchantability or fitness for a particular purpose or use, including the indices, index data and any data included in, related to, or derived therefrom. Neither ICE data, its affiliates nor their respective third party suppliers shall be subject to any damages or liability with respect to the adequacy, accuracy, timeliness or completeness of the indices or the index data or any component thereof, and the indices and index data and all components thereof are provided on an "as is" basis and your use is at your own risk. ICE data, its affiliates and their respective third party suppliers do not sponsor, endorse, or recommend the Company, or any of its products or services.

MSC

Source MSCI. MSCI makes no express or implied warranties or representations and shall have no liability whatsoever with respect to any MSCI data contained herein. The MSCI data may not be further redistributed or used as a basis for other indices or any securities or financial products. This report is not approved, endorsed, reviewed or produced by MSCI. None of the MSCI data is intended to constitute investment advice or a recommendation to make (or refrain from making) any kind of investment decision and may not be relied on as such.

Solactive

Solactive AG ("Solactive") is the licensor of the "index". The financial instruments that are based on the index are not sponsored, endorsed, promoted or sold by Solactive in any way and Solactive makes no express or implied representation, guarantee or assurance with regard to: (a) the advisability in investing in the financial instruments; (b) the quality, accuracy and/or completeness of the index; and/or (c) the results obtained or to be obtained by any person or entity from the use of the index. Solactive does not guarantee the accuracy and/or the completeness of the index and shall not have any liability for any errors or omissions with respect thereto. Notwithstanding Solactive's obligations to its licensees, Solactive reserves the right to change the methods of calculation or publication with respect to the index and Solactive shall not be liable for any miscalculation of or any incorrect, delayed or interrupted publication with respect to the index. Solactive shall not be liable for any damages, including, without limitation, any loss of profits or business, or any special, incidental, punitive, indirect or consequential damages suffered or incurred as a result of the use (or inability to use) of the index.

S&P

S&P DOW JONES INDICES DOES NOT GUARANTEE THE ADEQUACY, ACCURACY, TIMELINESS AND/OR THE COMPLETENESS OF THE INDEX, INTELLECTUAL PROPERTY, SOFTWARE, OR ANY DATA RELATED THERETO OR ANY COMMUNICATION WITH RESPECT THERETO, INCLUDING, ORAL, WRITTEN, OR ELECTRONIC COMMUNICATIONS. S&P DOW JONES INDICES SHALL NOT BE SUBJECT TO ANY DAMAGES OR LIABILITY FOR ANY ERRORS, OMISSIONS, OR DELAYS THEREIN. S&P DOW JONES INDICES MAKES NO EXPRESS OR IMPLIED WARRANTIES, AND EXPRESSLY DISCLAIMS ALL WARRANTIES, OF MERCHANTABILITY OR FITNESS FOR A PARTICULAR PURPOSE OR USE OR AS TO RESULTS TO BE OBTAINED BY THE COMPANY, OWNERS OF THE PRODUCT, OR ANY OTHER PERSON OR ENTITY FROM THE USE OF THE INDEX, INTELLECTUAL PROPERTY, SOFTWARE, OR WITH RESPECT TO ANY DATA RELATED THERETO. WITHOUT LIMITING ANY OF THE FOREGOING, IN NO EVENT WHATSOEVER SHALL S&P DOW JONES INDICES BE LIABLE FOR ANY INDIRECT, SPECIAL, INCIDENTAL, PUNITIVE, OR CONSEQUENTIAL DAMAGES, INCLUDING BUT NOT LIMITED TO, LOSS OF PROFITS, TRADING LOSSES, LOST TIME, OR GOODWILL, EVEN IF THEY HAVE BEEN ADVISED OF THE POSSIBILITY OF SUCH DAMAGES, WHETHER IN CONTRACT, TORT, STRICT LIABILITY, OR OTHERWISE.

January 2023 442 / 1075

APPENDIX VII – OVERVIEW PAYING AGENTS, REPRESENTATIVE OFFICES, FACILITY AGENTS

AUSTRIA - Paying Agent

Raiffeisen Bank International AG Am Stadtpark 9 A-1030 Wien

BELGIUM - Paying Agent

CACEIS Bank, Belgium Branch Avenue du Port 86C b 320 1000 Brussel

DENMARK - Paying Agent

Skandinaviska Enskilda Banken AB Copenhagen branch Bernstorffsgade 50 1577 Copenhagen V

GERMANY - Information Agent

Robeco Deutschland, Zweigniederlassung der Robeco Institutional Asset Management B.V. Taunusanlage 17 60325 Frankfurt am Main

FRANCE - Centralising and Financial Agent

BNP PARIBAS SECURITIES SERVICES 3 rue d'Antin 75002 Paris

IRELAND - Facility Agent

J.P. Morgan Bank Administration Services (Ireland) Limited 200 Capital Dock 79 Sir John Rogerson's Quay Dublin 2DO2 RK 57 Ireland

ITALY - Paying Agent

ALLFUNDS BANK S.A.U., Milan Branch Via Bocchetto 6 20123 Milano

Banca Sella Holding S.p.A. Servizio Banca Corrispondente Piazza Gaudenzio Sella, 1 13900 Biella

BNP Paribas Securities Services Piazza Lina Bo Bardi 3 20124 Milano

Caceis Bank Italy Branch Piazza Cavour 2 20121 Milano

January 2023 443 / 1075

Société Générale Securities Services S.p.A. Via B. Crespi 19/A - MAC2 20159 Milano

POLAND - Paying Agent

Bank Gospodarki Zywosciowej S.A. 10/16 Kasprzaka Street Warschau

SPAIN – Information Office

Robeco Spain, branch office of Robeco Institutional Asset Management B.V. Netherlands Paseo de la Castellana 42, 4 Planta Madrid 28046

SWEDEN - Paying Agent

MFEX Mutual Funds Exchange AB Linnégatan 9 – 11 SE-114 47 Stockholm

UNITED KINGDOM – Facility Agent

Northern Trust Global Services SE 50 Bank Street, Canary Wharf London E14 5NT

January 2023 444 / 1075

APPENDIX VIII – SUSTAINABILITY DISCLOSURES PER SUB-FUND

January 2023 445 / 1075

1.	Globa	al Equity Sub-funds	449
	a)	Robeco BP Global Premium Equities	449
	b)	Robeco QI Global Conservative Equities	457
	c)	Robeco Sustainable Global Stars Equities	464
	d)	Robeco Emerging Stars Equities	472
	e)	Robeco Emerging Markets Equities	479
	f)	Robeco QI Emerging Markets Active Equities	487
	g)	Robeco QI Global Momentum Equities	495
	h)	Robeco QI Global Developed Sustainable Enhanced Index Equities	502
	i)	Robeco QI Emerging Markets Enhanced Index Equities	510
	j)	Robeco QI Emerging Conservative Equities	517
	k)	Robeco QI Global Value Equities	525
	l)	Robeco QI Global Developed Multi-Factor Equities	532
	m)	Robeco QI Emerging Markets Sustainable Active Equities	539
	n)	Robeco QI Global Developed Conservative Equities	547
	o)	Robeco QI Global Developed Active Equities	555
	p)	Robeco QI Customized Emerging Markets Enhanced Index Equities I	562
	q)	Robeco QI Global Quality Equities	569
	r)	RobecoSAM QI Global SDG & Climate Conservative Equities	576
	s)	Robeco QI Global Developed Enhanced Index Equities	583
	t)	Robeco Sustainable Emerging Stars Equities	590
	u)	Robeco QI Emerging Markets Sustainable Enhanced Index Equities	597
	v)	RobecoSAM Global SDG Equities	605
	w)	RobecoSAM Global SDG Engagement Equities	611
	x)	RobecoSAM QI Emerging SDG & Climate Conservative Equities	619
	y)	RobecoSAM QI Global SDG & Climate Multi-Factor Equities	626
	Z)	RobecoSAM QI Global SDG & Climate Beta Equities	633
	aa)	RobecoSAM QI Emerging SDG & Climate Beta Equities	640
	bb)	Robeco Quantum Equities	647
2.	Regio	onal & Country Equity Sub-funds	654
	a)	Robeco Asia-Pacific Equities	654
	b)	Robeco Sustainable European Stars Equities	661
	c)	Robeco QI European Conservative Equities	669
	d)	Robeco QI US Conservative Equities	676
	e)	Robeco BP US Premium Equities	683
	f)	Robeco Chinese Equities	691
	g)	Robeco Indian Equities	698
	h)	Robeco Asian Stars Equities	706
	i)	Robeco Sustainable Asian Stars Equities	713
	j)	Robeco BP US Large Cap Equities	721
	k)	Robeco BP US Select Opportunities Equities	729
	l)	Robeco Chinese A-share Equities	737
	m)	Robert Ol Chinese Ashare Active Equities	7/15

	n)	Robeco QI Chinese A-share Conservative Equities	752
	o)	Robeco QI European Value Equities	759
	p)	RobecoSAM QI US Climate Beta Equities	766
	q)	Robeco QI European Active Equities	773
3.	Ther	me Equity Sub-funds	780
	a)	Robeco New World Financials	780
	b)	Robeco Sustainable Property Equities	788
	c)	Robeco Global Consumer Trends	795
	d)	Robeco MegaTrends	802
	e)	Robeco Digital Innovations	809
	f)	Robeco FinTech	816
	g)	RobecoSAM Circular Economy Equities	823
	h)	RobecoSAM Smart Energy Equities	829
	i)	RobecoSAM Smart Materials Equities	835
	j)	RobecoSAM Smart Mobility Equities	84
	k)	RobecoSAM Sustainable Healthy Living Equities	847
	l)	RobecoSAM Sustainable Water Equities	853
	m)	RobecoSAM Global Gender Equality Equities	859
	n)	Robeco Next Digital Billion	866
	o)	RobecoSAM Biodiversity Equities	873
	p)	RobecoSAM Net Zero 2050 Climate Equities	
4.	Glob	al Bond Sub-funds	885
	a)	Robeco High Yield Bonds	885
	b)	Robeco Global Credits	893
	c)	Robeco QI Global Multi-Factor Credits	900
	d)	Robeco QI Global Multi-Factor Bonds	907
	e)	Robeco Global Credits — Short Maturity	915
	f)	Robeco Corporate Hybrid Bonds	922
	g)	Robeco QI Global Multi-Factor High Yield	929
	h)	RobecoSAM SDG Credit Income	936
	i)	RobecoSAM Global SDG Credits	943
	j)	RobecoSAM SDG High Yield Bonds	950
	k)	RobecoSAM Global Green Bonds	957
	l)	RobecoSAM Climate Global Credits	963
	m)	RobecoSAM Climate Global Bonds	
	n)	Robeco Emerging Markets Debt	977
	o)	RobecoSAM QI Global SDG & Climate Multi-Factor Credits	
	p)	Robeco Sustainable Emerging Credits	
	d)	Robeco Global Inflation Linked Bonds	
5.	Regi	onal Bond Sub-funds	
	a)	Robeco Euro Government Bonds	
	b)	Robeco Euro Credit Bonds	
	c)	Robeco All Strategy Euro Bonds	1019

	d)	Robeco European High Yield Bonds	1027
	e)	Robeco Sustainable Asian Bonds	1035
	f)	RobecoSAM Euro SDG Credits	1042
	g)	Robeco Financial Institutions Bonds	1049
	h)	Robeco Investment Grade Corporate Bonds	1056
	i)	RobecSAM US Green Bonds	1063
6.	Asset A	Allocation Sub-funds	1069
	a)	Robeco Ol Multi Factor Absolute Return	1069

January 2023 448 / 1075

1. GLOBAL EQUITY SUB-FUNDS

a) Robeco BP Global Premium Equities

Pre-contractual disclosure for the financial products referred to in Article 8, paragraphs 1, 2 and 2a, of Regulation (EU) 2019/2088 and Article 6, first paragraph, of Regulation (EU) 2020/852

Product name: Robeco BP Global Premium Equities Legal entity identifier: 2138001L9IU6WM5R6H47

Environmental and/or social characteristics

Does this financial product have a sust	Does this financial product have a sustainable investment objective?					
Yes	● ○ 🗶 No					
It will make a minimum of sustainable investments with an environmental objective:% in economic activities that qualify as environmentally sustainable under the EU Taxonomy in economic activities that do not qualify as environmentally sustainable under the EU Taxonomy	 It promotes Environmental/Social (E/S) characteristics and while it does not have as its objective a sustainable investment, it will have a minimum proportion of 50% of sustainable investments with an environmental objective in economic activities that qualify as environmentally sustainable under the EU Taxonomy with an environmental objective in economic activities that do not qualify as environmentally sustainable under the EU Taxonomy with a social objective 					
It will make a minimum of sustainable investments with a social objective:%	It promotes E/S characteristics, but will not make any sustainable investments					

Sustainable investment means an investment in an economic activity that contributes to an environmental or social objective, provided that the investment does not significantly harm any environmental or social objective and that the investee companies follow good governance practices.

The **EU Taxonomy** is a classification system laid down in Regulation (EU) 2020/852, establishing a list of environmentally sustainable economic activities. That Regulation does not lay down a list of socially sustainable economic activities. Sustainable investments with an environmental objective might be aligned with the Taxonomy or not.



Sustainability indicators measure how the environmental or social characteristics promoted by the financial product are attained.

What environmental and/or social characteristics are promoted by this financial product?

The Sub-fund has the following E/S characteristics:

- The Sub-fund promotes certain minimum environmental and social standards and therefore applies
 exclusion criteria with regards to products and business practices that Robeco believes are
 detrimental to society and incompatible with sustainable investment strategies.
- 2. The Sub-fund promotes adherence to and conducting business activities in accordance with the United Nations Universal Declaration of Human Rights, the International Labor Organization's (ILO) labor standards, the United Nations Guiding Principles for Business and Human Rights (UNGPs), the

January 2023 449 / 1075

- United Nations Global Compact (UNGC) and the OECD Guidelines for Multinational Enterprises, by scrutinizing companies that violate these principles.
- 3. The Sub-fund promotes good governance and sustainable corporate practices through proxy voting, which contributes to long-term shareholder value creation. This includes taking an active stance on social and environmental topics through Robeco's proxy voting policy.
- 4. The Sub-fund limits investing in companies with an elevated sustainability risk based on ESG risk scores whereas all such investments require separate approval of a dedicated committee that oversees that all investments are substantiated and eligible based on a fundamental review on the sustainability risk.
- 5. The Sub-fund promotes having a lower carbon footprint than the general market index.

There is no reference benchmark designated for the purpose of attaining the environmental or social characteristics promoted by the Sub-fund

What sustainability indicators are used to measure the attainment of each of the environmental or social characteristics promoted by this financial product?

The Sub-fund has the following sustainability indicators:

- 1. The % of investments in securities that are on Robeco's Exclusion list as result of the application of Robeco's Exclusion policy.
- 2. The number of companies that are in violation of the ILO standards, UNGPs, UNGC or OECD Guidelines for Multinational Enterprises and hence are a part of the Enhanced Engagement program.
- 3. The number of holdings and agenda items voted.
- 4. The % of holdings with an elevated sustainability risk profile.

The weighted carbon footprint score of the Sub-fund compared to the general market index.

What are the objectives of the sustainable investments that the financial product partially intends to make and how does the sustainable investment contribute to such objectives?

The sustainable investments aim to contribute to the UN Sustainable Development Goals, that have both social and environmental objectives. Robeco uses its proprietary SDG Framework and related SDG scores to determine which issuers constitute a sustainable investment as referred to in art 2(17) SFDR. Positive SDG scores (+1, +2, +3) are regarded as sustainable investments.

How do the sustainable investments that the financial product partially intends to make, not cause significant harm to any environmental or social sustainable investment objective?

The sustainable investments do no significant harm to any environmental or social sustainable investment objective by considering a principal adverse impact and aligning with the OECD Guidelines for Multinational Enterprises and the UN Guiding Principles on Business and Human Rights. In addition, sustainable investments score positively on Robeco's SDG Framework, and therefore do not cause significant harm.

How have the indicators for adverse impacts on sustainability factors been taken into account?

A detailed description of the incorporation of principal adverse impacts is available via Robeco's Principal Adverse Impact Statement published on the Robeco website. In this statement, Robeco sets out its approach to identifying and prioritizing principal adverse impact, and how principal adverse impacts are considered as part of Robeco's investment due diligence process and procedures relating to research and analysis, exclusions and restrictions and/or voting and engagement. For sustainable investments, the PAI indicators have been taken into account by ensuring that the investments do no significant harm to any environmental or social objective. For this purpose, many PAI indicators are either directly or indirectly included in Robeco's SDG Framework to determine whether a company has significant impacts on the SDGs related to the PAI indicators.

January 2023 450 / 1075

How are the sustainable investments aligned with the OECD Guidelines for Multinational Enterprises and the UN Guiding Principles on Business and Human Rights? Details:

The sustainable investments are aligned with the OECD Guidelines for Multinational Enterprises and the UN Guiding Principles on Business and Human Rights via both Robeco's Exclusion Policy and Robeco's SDG Framework.

Robeco's Exclusion Policy includes an explanation of how Robeco acts in accordance with the International Labor Organization (ILO) standards, United Nations Guiding Principles (UNGPs), United Nations Global Compact (UNGC) Principles and the Organization for Economic Co-operation and Development (OECD) Guidelines for Multinational Enterprises and is guided by these international treaties to assess the behavior of companies. Robeco continuously screens its investments for breaches of these principles. In case of a breach, the company will be excluded or engaged with, and is not considered a sustainable investment. Robeco's SDG Framework screens for breaches on these principles in the final step of the framework. In this step, Robeco checks whether the company concerned has been involved in any controversies. Involvement in any controversy will result in a negative SDG score for the company, meaning it is not a sustainable investment.

The EU Taxonomy sets out a "do not significant harm" principle by which Taxonomy-aligned investments should not significantly harm EU Taxonomy objectives and is accompanied by specific EU criteria.

The "do no significant harm" principle applies only to those investments underlying the financial product that take into account the EU criteria for environmentally sustainable economic activities. The investments underlying the remaining portion of this financial product do not take into account the EU criteria for environmentally sustainable economic activities.

Any other sustainable investments must also not significantly harm any environmental or social objectives.



Does this financial product consider principal adverse impacts on sustainability factors?

×

Yes, _____

The Sub-fund considers principal adverse impacts on sustainability factors as referred to in Annex I of the SFDR Delegated Act.

Pre-investment, the following principal adverse impacts on sustainability factors are considered:

- o Via the applied normative and activity-based exclusions, the following PAIs are considered:
- Exposure to companies active in the fossil fuel sector (PAI 4, Table 1)
- Violations of the UN Global Compact Principles and Organisation for Economic Cooperation and Development (OECD) Guidelines for Multinational Enterprises (PAI 10, Table 1)
- Activities negatively affecting biodiversity-sensitive areas (PAI 7, Table 1). The consideration of this PAI is currently restricted to applying exclusions to palm oil producing companies and for any breaches to the UNGC, UNGP and OECD Guidelines for Multinational Enterprises in relation to biodiversity.
- Exposure to controversial weapons (anti-personnel mines, cluster munitions, chemical weapons (PAI 14, Table 1)
- o Via the ESG integration process, as part of the investment due diligence policies and procedures, the following PAIs are considered:

Principal adverse impacts are the most significant negative impacts of investment decisions on sustainability factors relating to environmental, social and employee matters, respect for human rights, anticorruption and antibribery matters.

January 2023 451 / 1075

452 / 1075

- All indicators related to GHG emissions, as part of the required Climate Risk analysis (PAI 1-6, Table 1, PAI 4, Table 2)
- Biodiversity, water and waste indicators (PAI 7-9, Table 1)
- Board gender diversity (PAI 13, Table 1)

Post-investment, the following principal adverse impacts on sustainability factors are taken into account:

- o Via the application of the voting policy, the following PAIs are considered:
- All indicators related to GHG emissions (PAI 1-6, Table 1)
- Indicators related to social and employee matters (PAI 10-13, Table 1; PAI 5-8, Table 3)
- o Via Robeco's entity engagement program, the following PAIs are considered:
- All indicators related to Climate and other environment-related indicators (PAI 1-9, Table 1)
- Violations of the UN Global Compact Principles and Organisation for Economic Cooperation and Development (OECD) Guidelines for Multinational Enterprises (PAI 10, Table 1). On an ongoing basis, the investment universe is scanned for controversial behavior in relation to the aforementioned principles and guidelines.
- In addition, based on a yearly review of Robeco's performance on all mandatory and selected voluntary indicators, holdings of the Sub-fund that cause adverse impact might be selected for engagement.

More information is available via Robeco's Principal Adverse Impact Statement, published on Robeco's website. The Sub-fund will periodically report how it has considered the principal adverse impacts of its investments in the Company's annual report, which will be made available each year on or before 30 April at the Sub-fund page highlighted in final section of this document.



No

What investment strategy does this financial product follow?

Robeco BP Global Premium Equities is an actively managed fund that invests in stocks globally. The selection of these stocks is based on fundamental analysis as described in the Investment policy strategy paragraph in Appendix I of this Prospectus. The strategy integrates sustainability indicators on a continuous basis as part of the stock selection process. Amongst others, the Sub-fund applies norms-based and activity-based exclusions, Robeco's good governance policy and considers Principal Adverse Impacts in the investment process.

What are the binding elements of the investment strategy used to select the investments to attain each of the environmental or social characteristics promoted by this financial product?

The Sub-fund has the following binding elements:

- 1. The Sub-fund's portfolio complies with Robeco's Exclusion Policy (https://www.robeco.com/docm/docu-exclusion-policy.pdf), that is based on exclusion criteria with regards to products and business practices that Robeco believes are detrimental to society and incompatible with sustainable investment strategies. This means that the Sub-fund has 0% exposure to excluded securities, taking into account a grace period. Information with regards to the effects of the exclusions on the Sub-fund's universe can be found at https://www.robeco.com/docm/docu-exclusion-list.pdf.
- The Sub-fund scrutinizes investment in companies that are in breach of the ILO standards, UNGPs, UNGC or OECD Guidelines for Multinational Enterprises. If a company in the portfolio breaches one of the international guidelines during the investment period, the company will become part of the Enhanced Engagement program.
- 3. All equity holdings have a granted right to vote and Robeco exerts that right by voting according to Robeco's Proxy Voting Policy, unless impediments occur (e.g. share blocking). Robeco's Proxy Voting Policy can be found at https://www.robeco.com/docm/docu-robeco-stewardship-policy.pdf.

The investment strategy guides investment decisions based on factors such as investment objectives and risk tolerance.

January 2023

pondy.psi.

- 4. Investments with an elevated sustainability risk are defined by Robeco as companies with an ESG Risk Rating of 40 and higher. The Sub-fund is limited to a maximum exposure of 3% to investments with an elevated sustainability risk, based on the market weight in the portfolio taking into account regional differences and benchmark. Each investment with an ESG Risk rating of higher than 40 requires separate approval by a dedicated committee of SI specialists, compliance and risk management that oversees the bottom-up sustainability analysis.
- 5. The Sub-fund's weighted carbon footprint score is better than that of the market index.
 - What is the committed minimum rate to reduce the scope of the investments considered prior to the application of that investment strategy?

The Sub-Fund does not commit to a minimum rate to reduce the scope of investments prior to the application of the investment strategy.

What is the policy to assess good governance practices of the investee companies?

Robeco has a Good Governance policy to assess governance practices of companies. The policy describes how Robeco determines if and when a company does not follow good governance practices and is therefore excluded from the initial investment universe for Article 8 and 9 products. Robeco's Good Governance policy applies to the Sub-fund and tests on a set of governance criteria that reflect widely recognized industry-established norms and include topics as employee relations, management structure, tax compliance and remuneration. A link to the good governance test is made available in the final section of this document.

What is the asset allocation planned for this financial product?

At least 90% of the investments are aligned with the E/S characteristics of the Sub-fund. The Sub-fund plans to make a minimum of 50% sustainable investments, measured by positive scores via Robeco's SDG Framework. The investments in the category Other, estimated between 0-10%, are mostly in cash and cash equivalents. The planned asset allocation is monitored continuously, and evaluated on a yearly basis.



#1 Aligned with E/S characteristics includes the investments of the financial product used to attain the environmental or social characteristics promoted by the financial product.

#20ther includes the remaining investments of the financial product which are neither aligned with the environmental or social characteristics, nor are qualified as sustainable investments.

The category **#1 Aligned with E/S characteristics** covers:

- The sub-category **#1A Sustainable** covers sustainable investments with environmental or social objectives.
- The sub-category **#1B Other E/S characteristics** covers investments aligned with the environmental or social characteristics that do not qualify as sustainable investments.

Good governance practices include sound management structures, employee relations, remuneration of staff and tax compliance.



Asset allocation describes the share of investments in specific assets.

January 2023 453 / 1075

Taxonomy-aligned activities are expressed as a share of:

- turnover
 reflecting the
 share of revenue
 from green
 activities of
 investee
 companies
- capital
 expenditure
 (CapEx) showing
 the green
 investments made
 by investee
 companies, e.g. for
 a transition to a
 green economy.
- operational expenditure (OpEx) reflecting green operational activities of investee companies.

Enabling activities directly enable other activities to make a substantial contribution to an environmental objective. **Transitional** activities are activities for which low-carbon alternatives are not yet available and among others have greenhouse gas emission levels corresponding to the best performance.

How does the use of derivatives attain the environmental or social characteristics promoted by the financial product?

The Sub-fund does not make use of derivatives to attain the environmental or social characteristics promoted by the financial product. The Sub-fund may make use of derivatives for both hedging, liquidity and efficient portfolio management as well as investment purposes. Exchange traded and over-the-counter derivatives are permitted, including but not limited to futures, swaps, options and currency forwards. Whilst the Subfund may use derivatives both for investment purposes as well as for hedging and efficient portfolio management, it does not utilize derivatives for such purposes outside the intended share of investments allocated to the 'Other' category.


In case the Sub-fund uses derivatives, the underlying shall comply with the investment policy. Where relevant, minimum environmental or social safeguards are taken into account.




To what minimum extent are sustainable investments with an environmental objective aligned with the EU Taxonomy?

0%. The Sub-fund does not intend to make Taxonomy-aligned investments. It cannot be excluded that among the Sub-fund's holdings certain investments are Taxonomy aligned. The Sub-fund will report on Taxonomy-aligned investment in the periodic disclosures. In the future, once data-availability in relation to the EU Taxonomy will improve, Robeco might consider setting a target based on turnover or CAPEX. Robeco currently relies on third-party data, including data in relation to companies that do not disclose on the EU Taxonomy alignment of their activities. EU Taxonomy-alignment data is not yet subject to a review by third parties. The Sub-fund only makes investments in equity and therefore it does not have sovereign exposures. The expected level of alignment with and without sovereign bonds is the same.

The two graphs below show in green the minimum percentage of investments that are aligned with the EU Taxonomy. As there is no appropriate methodology to determine the Taxonomy-alignment of sovereign bonds*, the first graph shows the Taxonomy alignment in relation to all the investments of the financial product including sovereign bonds, while the second graph shows the Taxonomy alignment only in relation to the investments of the financial product other than sovereign bonds.





- * For the purpose of these graphs, 'sovereign bonds' consist of all sovereign exposures
 - What is the minimum share of investments in transitional and enabling activities?

0%.



What is the minimum share of sustainable investments with an environmental objective that are not aligned with the EU Taxonomy?

The Sub-fund intends to make sustainable investments, measured as positive scores via Robeco's SDG Framework. Among those could be investments with environmental objectives that do not qualify as Taxonomy-aligned. The environmental objectives of the Sub-fund are attained by investing in companies that score positively on SDG 12 (Responsible consumption and production), SDG 13 (Climate action), SDG 14 (Life below water), and SDG 15 (Life on land) in Robeco's SDG Framework. While the sum of sustainable

January 2023 454 / 1075

investments with an environmental objective and socially sustainable investments always adds up to the Subfund's minimum proportion of 50% sustainable investments, we do not commit to a minimum share of sustainable investments with an environmental objective because the Sub-fund's investment strategy does not have a specific environmental investment objective. Therefore, the minimum share of sustainable investments with an environmental objective is 0%.



What is the minimum share of socially sustainable investments?

The Sub-fund intends to make sustainable investments, measured as positive scores via Robeco's SDG Framework. Among those could be investments with social objectives. The social objectives of the Sub-fund are attained by investing in companies that score positively on SDG 1 (No poverty), SDG 2 (Zero hunger), SDG 3 (Good health and well-being), SDG 4 (Quality education), SDG 5 (Gender equality), SDG 6 (Clear water and sanitation), SDG 7 (Affordable and clean energy), SDG 8 (Decent work and economic growth), SDG 9 (Industry, innovation and infrastructure), SDG 10 (Reduced inequalities), SDG 11 (Sustainable cities and communities), SDG 16 (Peace, justice and strong institutions) and SDG 17 (Partnerships for the goals), in Robeco's SDG Framework. While the sum of socially sustainable investments and sustainable investments with an environmental objective always adds up to the Sub-fund's minimum proportion of 50% sustainable investments, we do not commit to a minimum share of socially sustainable investment objective. Therefore, the minimum share of socially sustainable investment objective. Therefore, the minimum share of socially sustainable investments is 0%.



What investments are included under "#2 Other", what is their purpose and are there any minimum environmental or social safeguards?

The type of instruments included under "#2 Other" and their purpose are outlined in Annex I of this Prospectus under the header 'Financial instruments and investment restrictions'. Amongst others, the use of cash, cash equivalents and derivatives is included under "#2 Other". The Sub-fund may make use of derivatives for hedging, liquidity and efficient portfolio management as well as investment purposes (in line with the investment policy). Where relevant, minimum environmental or social safeguards apply to the underlying securities.



Is a specific index designated as a reference benchmark to determine whether this financial product is aligned with the environmental and/or social characteristics that it promotes?

Not applicable

How is the reference benchmark continuously aligned with each of the environmental or social characteristics promoted by the financial product?

Not applicable

How is the alignment of the investment strategy with the methodology of the index ensured on a continuous basis?

Not applicable

How does the designated index differ from a relevant broad market index?

Not applicable

Where can the methodology used for the calculation of the designated index be found?

Not applicable

Reference benchmarks are indexes to measure whether the financial product attains the environmental or social characteristics that they promote.

sustainable

environmental

not take into

sustainable economic activities under the EU

Taxonomy.

objective that do

investments with an

account the criteria

for environmentally

January 2023 455 / 1075





Where can I find more product specific information online?

- More product-specific information can be found on the website: https://www.robeco.com/en/funds/
- Robeco's PAI Statement can be accessed via the following link: https://www.robeco.com/docm/docu-robeco-principal-adverse-impact-statement.pdf
- o Robeco's Good Governance test can be accessed via the following link: https://www.robeco.com/docm/docu-robeco-good-governance-policy.pdf

January 2023 456 / 1075

Sustainable investment means an investment in an

economic activity

social objective, provided that the investment does not significantly harm any environmental or social objective and that the investee companies

follow good governance practices.

The **EU Taxonomy** is a classification system laid down in Regulation (EU) 2020/852,

establishing a list of environmentally sustainable

economic activities. That Regulation does not lay down a list of socially sustainable economic activities.

investments with an

Sustainable

that contributes to an environmental or

b) Robeco QI Global Conservative Equities

Pre-contractual disclosure for the financial products referred to in Article 8, paragraphs 1, 2 and 2a, of Regulation (EU) 2019/2088 and Article 6, first paragraph, of Regulation (EU) 2020/852

Product name: Robeco QI Global Conservative Equities Legal entity identifier: 2138000YIDN8AF8MZF04

Environmental and/or social characteristics

Does this financial product have a sustainable investment objective?					
Yes	• No				
It will make a minimum of sustainable investments with an environmental objective:% in economic activities that qualify as environmentally sustainable under the EU Taxonomy in economic activities that do not qualify as environmentally sustainable under the EU Taxonomy	It promotes Environmental/Social (E/S) characteristics and while it does not have as its objective a sustainable investment, it will have a minimum proportion of 50% of sustainable investments with an environmental objective in economic activities that qualify as environmentally sustainable under the EU Taxonomy with an environmental objective in economic activities that do not qualify as environmentally sustainable under the EU Taxonomy with a social objective				
It will make a minimum of sustainable investments with a social objective:%	It promotes E/S characteristics, but will not make any sustainable investments				





What environmental and/or social characteristics are promoted by this financial product?

The Sub-fund has the following E/S characteristics:

- 1. The Sub-fund promotes good governance and sustainable corporate practices through proxy voting, which contributes to long-term shareholder value creation. This includes taking an active stance on social and environmental topics through Robeco's proxy voting policy.
- 2. The Sub-fund promotes certain minimum environmental and social safeguards through applying exclusion criteria with regards to products and business practices that Robeco believes are detrimental to society and incompatible with sustainable investment strategies.
- 3. The Sub-fund promotes having a lower environmental footprint than the general market index.
- 4. The Sub-fund promotes adherence to and conducting business activities in accordance with the United Nations Universal Declaration of Human Rights, the International Labor Organization's (ILO)

Sustainability indicators measure how the environmental or social characteristics promoted by the financial product are attained.

January 2023 457 / 1075

labor standards, the United Nations Guiding Principles for Business and Human Rights (UNGPs), the United Nations Global Compact (UNGC) and the OECD Guidelines for Multinational Enterprises, by scrutinizing companies that violate these principles.

5. The Sub-fund's promotes having a weighted average ESG score that is better than that of the general market index.

There is no reference benchmark designated for the purpose of attaining the environmental or social characteristics promoted by the Sub-fund.

What sustainability indicators are used to measure the attainment of each of the environmental or social characteristics promoted by this financial product?

The Sub-fund has the following sustainability indicators:

- 1. The number of holdings and agenda items voted.
- 2. The % of investments in securities that are on Robeco's Exclusion list as result of the application of Robeco's Exclusion policy.
- 3. The Sub-fund's weighted carbon, water and waste footprint score compared to the general market index
- 4. The number of companies that are in violation of the ILO standards, UNGPs, UNGC or OECD Guidelines for Multinational Enterprises and hence are a part of the Enhanced Engagement program.
- 5. The Sub-fund's weighted average ESG score compared to the general market index.
- What are the objectives of the sustainable investments that the financial product partially intends to make and how does the sustainable investment contribute to such objectives?

The sustainable investments aim to contribute to the UN Sustainable Development Goals, that have both social and environmental objectives. Robeco uses its proprietary SDG Framework and related SDG scores to determine which issuers constitute a sustainable investment as referred to in art 2(17) SFDR. Positive SDG scores (+1, +2, +3) are regarded as sustainable investments.

How do the sustainable investments that the financial product partially intends to make, not cause significant harm to any environmental or social sustainable investment objective?

The sustainable investments do no significant harm to any environmental or social sustainable investment objective by considering a principal adverse impact and aligning with the OECD Guidelines for Multinational Enterprises and the UN Guiding Principles on Business and Human Rights. In addition, sustainable investments score positively on Robeco's SDG Framework, and therefore do not cause significant harm.

How have the indicators for adverse impacts on sustainability factors been taken into account?

A detailed description of the incorporation of principal adverse impacts is available via Robeco's Principal Adverse Impact Statement published on the Robeco website. In this statement, Robeco sets out its approach to identifying and prioritizing principal adverse impact, and how principal adverse impacts are considered as part of Robeco's investment due diligence process and procedures relating to research and analysis, exclusions and restrictions and/or voting and engagement. For sustainable investments, the PAI indicators have been taken into account by ensuring that the investments do no significant harm to any environmental or social objective. For this purpose, many PAI indicators are either directly or indirectly included in Robeco's SDG Framework to determine whether a company has significant impacts on the SDGs related to the PAI indicators.

How are the sustainable investments aligned with the OECD Guidelines for Multinational Enterprises and the UN Guiding Principles on Business and Human Rights? Details:

The sustainable investments are aligned with the OECD Guidelines for Multinational Enterprises and the UN Guiding Principles on Business and Human Rights via both Robeco's Exclusion Policy as well as Robeco's SDG Framework.

Principal adverse impacts are the most significant negative impacts of investment decisions on sustainability factors relating to environmental, social and employee matters, respect for human rights, anticorruption and antibribery matters.

January 2023 458 / 1075

Robeco's Exclusion Policy includes an explanation of how Robeco acts in accordance with the International Labor Organization (ILO) standards, United Nations Guiding Principles (UNGPs), United Nations Global Compact (UNGC) Principles and the Organization for Economic Co-operation and Development (OECD) Guidelines for Multinational Enterprises and is guided by these international treaties to assess the behavior of companies. Robeco continuously screens its investments for breaches of these principles. In case of a breach, the company will be excluded or engaged with, and is not considered a sustainable investment. Robeco's SDG Framework screens for breaches on these principles in the final step of the framework. In this step, Robeco checks whether the company concerned has been involved in any controversies. Involvement in any controversy will result in a negative SDG score for the company, meaning it is not a sustainable investment.

The EU Taxonomy sets out a "do not significant harm" principle by which Taxonomy-aligned investments should not significantly harm EU Taxonomy objectives and is accompanied by specific EU criteria.

The "do no significant harm" principle applies only to those investments underlying the financial product that take into account the EU criteria for environmentally sustainable economic activities. The investments underlying the remaining portion of this financial product do not take into account the EU criteria for environmentally sustainable economic activities.

Any other sustainable investments must also not significantly harm any environmental or social objectives.



Does this financial product consider principal adverse impacts on sustainability factors?



Yes, _____

The Sub-fund considers principal adverse impacts on sustainability factors as referred to in Annex I of the SFDR Delegated Act.

Pre-investment, the following principal adverse impacts on sustainability factors are considered:

- o Via the applied normative and activity-based exclusions, the following PAIs are considered:
- Exposure to companies active in the fossil fuel sector (PAI 4, Table 1)
- Violations of the UN Global Compact Principles and Organisation for Economic Cooperation and Development (OECD) Guidelines for Multinational Enterprises (PAI 10, Table 1)
- Activities negatively affecting biodiversity-sensitive areas (PAI 7, Table 1). The consideration of this
 PAI is currently restricted to applying exclusions to palm oil producing companies and for any
 breaches to the UNGC, UNGP and OECD Guidelines for Multinational Enterprises in relation to
 biodiversity.
- Exposure to controversial weapons (anti-personnel mines, cluster munitions, chemical weapons (PAI 14, Table 1)
- o Via the environmental footprint performance targets of the Sub-Fund, the following PAIs are considered:
- Carbon footprint (PAI 2, Table 1)
- Water and waste indicators (PAI 7-9, Table 1). Robeco will use on water and waste footprint until data quality and coverage of the PAIs will improve.

Post-investment, the following principal adverse impacts on sustainability factors are taken into account:

- o Via the application of the voting policy, the following PAIs are considered:
- All indicators related to GHG emissions (PAI 1-6, Table 1)
- Indicators in related to social and employee matters (PAI 10-13, Table 1; PAI 5-8, Table 3)

January 2023 459 / 1075

- o Via Robeco's entity engagement program, the following PAIs are considered:
- All indicators related to Climate and other environment-related indicators (PAI 1-9, Table 1)
- Violations of the UN Global Compact Principles and Organisation for Economic Cooperation and Development (OECD) Guidelines for Multinational Enterprises (PAI 10, Table 1)
- In addition, based on a yearly review of Robeco's performance on all mandatory and selected voluntary indicators, holdings of the Sub-fund that cause adverse impact might be selected for engagement.

More information is available via Robeco's Principal Adverse Impact Statement, published on Robeco's website. The Sub-fund will periodically report how it has considered the principal adverse impacts of its investments in the Company's annual report, which will be made available each year on or before 30 April at the Sub-fund page highlighted in final section of this document.



No

What investment strategy does this financial product follow?

Robeco QI Global Conservative Equities is an actively managed fund that invests in low-volatility stocks in developed and emerging countries across the world. The selection of these stocks is based on a quantitative model as described in the Investment policy strategy paragraph in Appendix I of this Prospectus. Conservative refers to the focus on equities that show a lower expected volatility than average global equity.

The strategy integrates sustainability indicators on a continuous basis as part of the stock selection process. Amongst others, the Sub-fund applies norms-based and activity-based exclusions, Robeco's good governance policy and considers Principal Adverse Impacts in the investment process.

What are the binding elements of the investment strategy used to select the investments to attain each of the environmental or social characteristics promoted by this financial product?

The Sub-fund has the following binding elements:

- 1. All equity holdings have a granted right to vote and Robeco exerts that right by voting according to Robeco's Proxy Voting Policy, unless impediments occur (e.g. share blocking). Robeco's Proxy Voting Policy can be found at https://www.robeco.com/docm/docu-robeco-stewardship-policy.pdf.
- 2. The Sub-fund's portfolio complies with Robeco's Exclusion Policy (https://www.robeco.com/docm/docu-exclusion-policy.pdf), that is based on exclusion criteria with regards to products and business practices that Robeco believes are detrimental to society and incompatible with sustainable investment strategies. This means that the Sub-fund has 0% exposure to excluded securities, taking into account a grace period. Information with regards to the effects of the exclusions on the Sub-fund's universe can be found at https://www.robeco.com/docu-exclusion-list.pdf
- 3. The Sub-fund's weighted carbon, water and waste footprint score is a better than that of the general market index.
- 4. The Sub-fund scrutinizes investment in companies that are in breach of the ILO standards, UNGPs, UNGC or OECD Guidelines for Multinational Enterprises. If a company in the portfolio breaches one of the international guidelines during the investment period, the company will become part of the Enhanced Engagement program. When engagement is deemed highly unlikely to succeed, the company might be excluded directly.
- 5. The Sub-fund's weighted average ESG score is better than that of the general market index.
 - What is the committed minimum rate to reduce the scope of the investments considered prior to the application of that investment strategy?

The Sub-Fund does not commit to a minimum rate to reduce the scope of investments prior to the a pplication of the investment strategy.

What is the policy to assess good governance practices of the investee companies?

Robeco has a Good Governance policy to assess governance practices of companies. The policy describes how Robeco determines if and when a company does not follow good governance practices and is therefore

The investment

The investment strategy guides investment decisions based on factors such as investment objectives and risk tolerance.

Good governance practices include sound management structures, employee relations, remuneration of staff and tax compliance.

January 2023 460 / 1075

excluded from the initial investment universe for Article 8 and 9 products. Robeco's Good Governance policy applies to the Sub-fund and tests on a set of governance criteria that reflect widely recognized industry-established norms and include topics as employee relations, management structure, tax compliance and remuneration. A link to the good governance test is made available in the final section of this document.



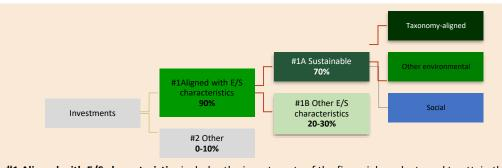
What is the asset allocation planned for this financial product?

At least 90% of the investments are aligned with the E/S characteristics of the Sub-fund. The Sub-fund plans to make a minimum of 50% sustainable investments, measured by positive scores via Robeco's SDG Framework. The investments in the category Other, estimated between 0-10%, are mostly in cash and cash equivalents. The planned asset allocation is monitored continuously, and evaluated on a yearly basis.

How does the use of derivatives attain the environmental or social characteristics promoted by the financial product?

The Sub-fund does not make use of derivatives to attain the environmental or social characteristics promoted by the financial product. The Sub-fund may make use of derivatives for both hedging, liquidity and efficient portfolio management as well as investment purposes. Exchange traded and over-the-counter derivatives are permitted, including but not limited to futures, swaps, options and currency forwards. Whilst the Subfund may use derivatives both for investment purposes as well as for hedging and efficient portfolio management, it does not utilize derivatives for such purposes outside the intended share of investments allocated to the 'Other' category.

In case the Sub-fund uses derivatives, the underlying shall comply with the investment policy. Where relevant, minimum environmental or social safeguards are taken into account.



#1 Aligned with E/S characteristics includes the investments of the financial product used to attain the environmental or social characteristics promoted by the financial product.

#20ther includes the remaining investments of the financial product which are neither aligned with the environmental or social characteristics, nor are qualified as sustainable investments.

The category **#1 Aligned with E/S characteristics** covers:

- The sub-category **#1A Sustainable** covers sustainable investments with environmental or social objectives.
- The sub-category **#1B Other E/S characteristics** covers investments aligned with the environmental or social characteristics that do not qualify as sustainable investments.

Asset allocation describes the share of investments in specific assets.

Taxonomy-aligned activities are expressed as a share of:

- turnover
 reflecting the
 share of revenue
 from green
 activities of
 investee
 companies
- capital
 expenditure
 (CapEx) showing
 the green
 investments made
 by investee
 companies, e.g. for
 a transition to a
 green economy.
- operational expenditure (OpEx) reflecting green operational activities of investee companies.

**** ****

To what minimum extent are sustainable investments with an environmental objective aligned with the EU Taxonomy?

O%. The Sub-fund does not intend to make Taxonomy-aligned investments. It cannot be excluded that among the Sub-fund's holdings certain investments are Taxonomy aligned. The Sub-fund will report on Taxonomy-aligned investment in the periodic disclosures. In the future, once data-availability in relation to the EU Taxonomy will improve, Robeco might consider setting a target based on turnover or CAPEX. Robeco currently relies on third-party data, including data in relation to companies that do not disclose on the EU Taxonomy alignment of their activities. EU Taxonomy-alignment data is not yet subject to a review by third parties. The Sub-fund only makes investments in equity and therefore it does not have sovereign exposures. The expected level of alignment with and without sovereign bonds is the same.


January 2023 461 / 1075

Enabling activities directly enable other activities to make a substantial contribution to an environmental objective. Transitional activities are activities for which low-carbon alternatives are not yet available and among others have greenhouse gas emission levels corresponding to the best performance.

are sustainable investments with an environmental objective that do not take into account the criteria for environmentally sustainable economic activities under the EU Taxonomy.

The two graphs below show in green the minimum percentage of investments that are aligned with the EU Taxonomy. As there is no appropriate methodology to determine the Taxonomy-alignment of sovereign bonds*, the first graph shows the Taxonomy alignment in relation to all the investments of the financial product including sovereign bonds, while the second graph shows the Taxonomy alignment only in relation to the investments of the financial product other than sovereign bonds.





- * For the purpose of these graphs, 'sovereign bonds' consist of all sovereign exposures
 - What is the minimum share of investments in transitional and enabling activities?

0%.



What is the minimum share of sustainable investments with an environmental objective that are not aligned with the EU Taxonomy?

The Sub-fund intends to make sustainable investments, measured as positive scores via Robeco's SDG Framework. Among those could be investments with environmental objectives that do not qualify as Taxonomy-aligned. The environmental objectives of the Sub-fund are attained by investing in companies that score positively on SDG 12 (Responsible consumption and production), SDG 13 (Climate action), SDG 14 (Life below water), and SDG 15 (Life on land) in Robeco's SDG Framework. While the sum of sustainable investments with an environmental objective and socially sustainable investments always adds up to the Subfund's minimum proportion of 50% sustainable investments, we do not commit to a minimum share of sustainable investments with an environmental objective because the Sub-fund's investment strategy does not have a specific environmental investment objective. Therefore, the minimum share of sustainable investments with an environmental objective is 0%.



What is the minimum share of socially sustainable investments?

The Sub-fund intends to make sustainable investments, measured as positive scores via Robeco's SDG Framework. Among those could be investments with social objectives. The social objectives of the Sub-fund are attained by investing in companies that score positively on SDG 1 (No poverty), SDG 2 (Zero hunger), SDG 3 (Good health and well-being), SDG 4 (Quality education), SDG 5 (Gender equality), SDG 6 (Clear water and sanitation), SDG 7 (Affordable and clean energy), SDG 8 (Decent work and economic growth), SDG 9 (Industry, innovation and infrastructure), SDG 10 (Reduced inequalities), SDG 11 (Sustainable cities and communities), SDG 16 (Peace, justice and strong institutions) and SDG 17 (Partnerships for the goals), in Robeco's SDG Framework. While the sum of socially sustainable investments and sustainable investments with an environmental objective always adds up to the Sub-fund's minimum proportion of 50% sustainable investments, we do not commit to a minimum share of socially sustainable investment objective. Therefore, the minimum share of socially sustainable investment objective. Therefore, the minimum share of socially sustainable investments is 0%.



What investments are included under "#2 Other", what is their purpose and are there any minimum environmental or social safeguards?

The type of instruments included under "#2 Other" and their purpose are outlined in Annex I of this Prospectus under the header 'Financial instruments and investment restrictions'. Amongst others, the use of

January 2023 462 / 1075

cash, cash equivalents and derivatives is included under "#2 Other". The Sub-fund may make use of derivatives for hedging, liquidity and efficient portfolio management as well as investment purposes (in line with the investment policy). Where relevant, minimum environmental or social safeguards apply to the underlying securities.



Is a specific index designated as a reference benchmark to determine whether this financial product is aligned with the environmental and/or social characteristics that it promotes?

Not applicable

How is the reference benchmark continuously aligned with each of the environmental or social characteristics promoted by the financial product?

Not applicable

How is the alignment of the investment strategy with the methodology of the index ensured on a continuous basis?

Not applicable

How does the designated index differ from a relevant broad market index?

Not applicable

Where can the methodology used for the calculation of the designated index be found?

Not applicable



Where can I find more product specific information online?

- More product-specific information can be found on the website: https://www.robeco.com/en/funds/
- Robeco's PAI Statement can be accessed via the following link: https://www.robeco.com/docm/docu-robeco-principal-adverse-impact-statement.pdf
- Robeco's Good Governance test can be accessed via the following link: https://www.robeco.com/docm/docu-robeco-good-governance-policy.pdf

social characteristics that they promote.

Reference benchmarks are

indexes to

measure whether the financial

product attains the environmental or

January 2023 463 / 1075

Sustainable investment means an investment in an

economic activity

social objective, provided that the investment does not significantly harm any environmental or social objective and that the investee companies

follow good governance practices.

The **EU Taxonomy** is a classification system laid down in Regulation (EU) 2020/852,

establishing a list of environmentally sustainable

economic activities. That Regulation does not lay down a list of socially sustainable economic activities.

investments with an environmental objective might be aligned with the Taxonomy or not.

Sustainable

that contributes to an environmental or

c) Robeco Sustainable Global Stars Equities

Pre-contractual disclosure for the financial products referred to in Article 8, paragraphs 1, 2 and 2a, of Regulation (EU) 2019/2088 and Article 6, first paragraph, of Regulation (EU) 2020/852

Product name: Robeco Sustainable Global Stars Equities

Legal entity identifier: 213800STHRWFUZJPFC10

Environmental and/or social characteristics

Does this financial product have a sustainable investment objective?				
Yes	• No			
It will make a minimum of sustainable investments with an environmental objective:% in economic activities that qualify as environmentally sustainable under the EU Taxonomy in economic activities that do not qualify as environmentally sustainable under the EU Taxonomy	It promotes Environmental/Social (E/S) characteristics and while it does not have as its objective a sustainable investment, it will have a minimum proportion of 60% of sustainable investments with an environmental objective in economic activities that qualify as environmentally sustainable under the EU Taxonomy with an environmental objective in economic activities that do not qualify as environmentally sustainable under the EU Taxonomy with a social objective			
It will make a minimum of sustainable investments with a social objective:%	It promotes E/S characteristics, but will not make any sustainable investments			



What environmental and/or social characteristics are promoted by this financial product?

The Sub-fund has the following E/S characteristics:

- 1. The Sub-fund promotes certain minimum environmental and social safeguards through applying exclusion criteria with regards to products and business practices that Robeco believes are detrimental to society and incompatible with sustainable investment strategies.
- 2. The Sub-fund promotes adherence to and conducting business activities in accordance with the United Nations Universal Declaration of Human Rights, the International Labor Organization's (ILO) labor standards, the United Nations Guiding Principles for Business and Human Rights (UNGPs), the United Nations Global Compact (UNGC) and the OECD Guidelines for Multinational Enterprises, by scrutinizing companies that violate these principles.

Sustainability indicators measure how the environmental or social characteristics promoted by the financial product are attained.

January 2023 464 / 1075



- 3. The Sub-fund promotes good governance and sustainable corporate practices through proxy voting, which contributes to long-term shareholder value creation. This includes taking an active stance on social and environmental topics through Robeco's proxy voting policy.
- 4. The Sub-fund promotes having a substantially lower environmental footprint than the general market index.
- 5. The Sub-fund's promotes having a weighted average ESG score that is better than that of the general market index.
- 6. The Sub-fund limits investing in companies with an elevated sustainability risk based on ESG risk scores whereas all such investments require separate approval of a dedicated committee that oversees that all investments are substantiated and eligible based on a fundamental review on the sustainability risk.

There is no reference benchmark designated for the purpose of attaining the environmental or social characteristics promoted by the Sub-fund.

What sustainability indicators are used to measure the attainment of each of the environmental or social characteristics promoted by this financial product?

The Sub-fund has the following sustainability indicators:

- 1. The % of investments in securities that are on Robeco's Exclusion list as result of the application of Robeco's Exclusion policy.
- 2. The number of companies that are in violation of the ILO standards, UNGPs, UNGC or OECD Guidelines for Multinational Enterprises and hence are a part of the Enhanced Engagement program.
- 3. The number of holdings and agenda items voted.
- The Sub-fund's weighted carbon, water and waste footprint score compared to the general market index
- 5. The Sub-fund's weighted average ESG score compared to the general market index.
- 6. The % of holdings with an elevated sustainability risk profile.
 - What are the objectives of the sustainable investments that the financial product partially intends to make and how does the sustainable investment contribute to such objectives?

The sustainable investments aim to contribute to the UN Sustainable Development Goals, that have both social and environmental objectives. Robeco uses its proprietary SDG Framework and related SDG scores to determine which issuers constitute a sustainable investment as referred to in art 2(17) SFDR. Positive SDG scores (+1, +2, +3) are regarded as sustainable investments.

How do the sustainable investments that the financial product partially intends to make, not cause significant harm to any environmental or social sustainable investment objective?

The sustainable investments do no significant harm to any environmental or social sustainable investment objective by considering a principal adverse impact and aligning with the OECD Guidelines for Multinational Enterprises and the UN Guiding Principles on Business and Human Rights. In addition, sustainable investments score positively on Robeco's SDG Framework, and therefore do not cause significant harm.

How have the indicators for adverse impacts on sustainability factors been taken into account?

The sustainable investments do no significant harm to any environmental or social sustainable investment objective by considering a principal adverse impact and aligning with the OECD Guidelines for Multinational Enterprises and the UN Guiding Principles on Business and Human Rights. In addition, sustainable investments score positively on Robeco's SDG Framework, and therefore do not cause significant harm.

How are the sustainable investments aligned with the OECD Guidelines for Multinational Enterprises and the UN Guiding Principles on Business and Human Rights? Details:

January 2023 465 / 1075

The sustainable investments are aligned with the OECD Guidelines for Multinational Enterprises and the UN Guiding Principles on Business and Human Rights via both Robeco's Exclusion Policy and Robeco's SDG Framework.

Robeco's Exclusion Policy includes an explanation of how Robeco acts in accordance with the International Labor Organization (ILO) standards, United Nations Guiding Principles (UNGPs), United Nations Global Compact (UNGC) Principles and the Organization for Economic Co-operation and Development (OECD) Guidelines for Multinational Enterprises and is guided by these international treaties to assess the behavior of companies. Robeco continuously screens its investments for breaches of these principles. In case of a breach, the company will be excluded or engaged with, and is not considered a sustainable investment. Robeco's SDG Framework screens for breaches on these principles in the final step of the framework. In this step, Robeco checks whether the company concerned has been involved in any controversies. Involvement in any controversy will result in a negative SDG score for the company, meaning it is not a sustainable investment.

The EU Taxonomy sets out a "do not significant harm" principle by which Taxonomy-aligned investments should not significantly harm EU Taxonomy objectives and is accompanied by specific EU criteria.

The "do no significant harm" principle applies only to those investments underlying the financial product that take into account the EU criteria for environmentally sustainable economic activities. The investments underlying the remaining portion of this financial product do not take into account the EU criteria for environmentally sustainable economic activities.

Any other sustainable investments must also not significantly harm any environmental or social objectives.



Does this financial product consider principal adverse impacts on sustainability factors?

×

Yes, ____

The Sub-fund considers principal adverse impacts on sustainability factors as referred to in Annex I of the SFDR Delegated Act.

Pre-investment, the following principal adverse impacts on sustainability factors are considered:

- o Via the applied normative and activity-based exclusions, the following PAIs are considered:
- Exposure to companies active in the fossil fuel sector (PAI 4, Table 1)
- Violations of the UN Global Compact Principles and Organisation for Economic Cooperation and Development (OECD) Guidelines for Multinational Enterprises (PAI 10, Table 1)
- Activities negatively affecting biodiversity-sensitive areas (PAI 7, Table 1). The consideration of this PAI is currently restricted to applying exclusions to palm oil producing companies and for any breaches to the UNGC, UNGP and OECD Guidelines for Multinational Enterprises in relation to biodiversity.
- Exposure to controversial weapons (anti-personnel mines, cluster munitions, chemical weapons (PAI 14, Table 1)
- o Via the ESG integration process, as part of the investment due diligence policies and procedures, the following PAIs are considered:

Principal adverse impacts are the most significant negative impacts of investment decisions on sustainability factors relating to environmental, social and employee matters, respect for human rights, anticorruption and antibribery matters.

January 2023 466 / 1075

- All indicators related to GHG emissions, as part of the required Climate Risk analysis (PAI 1-6, Table 1, PAI 4, Table 2)
- Biodiversity, water and waste indicators (PAI 7-9, Table 1) when relevant for the sector
- Board gender diversity (PAI 13, Table 1)
- Via the environmental footprint performance targets of the Sub-Fund, the following PAIs are considered:
- Carbon footprint (PAI 2, Table 1)
- Water and waste indicators (PAI 7-9, Table 1). Robeco will use on water and waste footprint until data quality and coverage of the PAIs will improve.

Post-investment, the following principal adverse impacts on sustainability factors are taken into account:

- Via the application of the voting policy, the following PAIs are considered:
- All indicators related to GHG emissions (PAI 1-6, Table 1)
- Indicators in related to social and employee matters (PAI 10-13, Table 1; PAI 5-8, Table 3)
- o Via Robeco's entity engagement program, the following PAIs are considered:
- All indicators related to Climate and other environment-related indicators (PAI 1-9, Table 1)
- Violations of the UN Global Compact Principles and Organisation for Economic Cooperation and Development (OECD) Guidelines for Multinational Enterprises (PAI 10, Table 1)
- In addition, based on a yearly review of Robeco's performance on all mandatory and selected voluntary indicators, holdings of the Sub-fund that cause adverse impact might be selected for engagement.

More information is available via Robeco's Principal Adverse Impact Statement, published on Robeco's website. The Sub-fund will periodically report how it has considered the principal adverse impacts of its investments in the Company's annual report, which will be made available each year on or before 30 April at the Sub-fund page highlighted in final section of this document.



No



What investment strategy does this financial product follow?

Robeco Sustainable Global Stars Equities is an actively managed fund that invests in stocks in developed countries across the world. The selection of these stocks is based on fundamental analysis as described in the Investment policy strategy paragraph in Appendix I of this Prospectus. The strategy integrates sustainability indicators on a continuous basis as part of the stock selection process. Amongst others, the Sub-fund applies norms-based and activity-based exclusions, Robeco's good governance policy and considers Principal Adverse Impacts in the investment process.

What are the binding elements of the investment strategy used to select the investments to attain each of the environmental or social characteristics promoted by this financial product?

The Sub-fund has the following binding elements:

- The Sub-fund's portfolio complies with Robeco's Exclusion Policy (https://www.robeco.com/docm/docu-exclusion-policy.pdf), that is based on exclusion criteria with regards to products and business practices that Robeco believes are detrimental to society and incompatible with sustainable investment strategies. This means that the Sub-fund has 0% exposure to excluded securities, taking into account a grace period. Information with regards to the effects of the exclusions on the Sub-fund's universe can be found at https://www.robeco.com/docm/docu-exclusion-list.pdf
- 2. The Sub-fund avoids investment in companies that are in breach of the ILO standards, UNGPs, UNGC or OECD Guidelines for Multinational Enterprises. Companies that breach the international norms will be excluded from the investment universe. All equity holdings have a granted right to vote and Robeco exerts that right by voting according to Robeco's Proxy Voting Policy, unless impediments occur (e.g. share blocking). Robeco's Proxy Voting Policy can be found at https://www.robeco.com/docm/docu-robeco-stewardship-policy.pdf.

The investment strategy guides investment decisions based on factors such as investment objectives and risk tolerance.

January 2023 467 / 1075

- 3. The Sub-fund's weighted carbon, water and waste footprint score is 20% better than that of the market index.
- 4. The Sub-fund's weighted average ESG score is better than that of the general market index.

Investments with an elevated sustainability risk are defined by Robeco as companies with an ESG Risk Rating of 40 and higher. The Sub-fund is limited to a maximum exposure of 2% to investments with an elevated sustainability risk, based on the market weight in the portfolio taking into account regional differences and benchmark. Each investment with an ESG Risk rating of higher than 40 requires separate approval by a dedicated committee of SI specialists, compliance and risk management that oversees the bottom-up sustainability analysis.

What is the committed minimum rate to reduce the scope of the investments considered prior to the application of that investment strategy?

The Sub-Fund does not commit to a minimum rate to reduce the scope of investments prior to the application of the investment strategy.

What is the policy to assess good governance practices of the investee companies?

Robeco has a Good Governance policy to assess governance practices of companies. The policy describes how Robeco determines if and when a company does not follow good governance practices and is therefore excluded from the initial investment universe for Article 8 and 9 products. Robeco's Good Governance policy applies to the Sub-fund and tests on a set of governance criteria that reflect widely recognized industry-established norms and include topics as employee relations, management structure, tax compliance and remuneration. A link to the good governance test is made available in the final section of this document.

What is the asset allocation planned for this financial product?

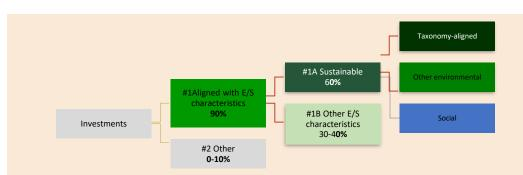
At least 90% of the investments are aligned with the E/S characteristics of the Sub-fund. The Sub-fund plans to make a minimum of 60% sustainable investments, measured by positive scores via Robeco's SDG Framework. The investments in the category Other, estimated between 0-10%, are mostly in cash and cash equivalents. The planned asset allocation is monitored continuously, and evaluated on a yearly basis.

practices include sound management structures, employee relations, remuneration of staff and tax compliance.

Good governance



Asset allocation describes the share of investments in specific assets.



#1 Aligned with E/S characteristics includes the investments of the financial product used to attain the environmental or social characteristics promoted by the financial product.

#20ther includes the remaining investments of the financial product which are neither aligned with the environmental or social characteristics, nor are qualified as sustainable investments.

The category **#1 Aligned with E/S characteristics** covers:

- The sub-category **#1A Sustainable** covers sustainable investments with environmental or social objectives.
- The sub-category **#1B Other E/S characteristics** covers investments aligned with the environmental or social characteristics that do not qualify as sustainable investments.

January 2023 468 / 1075

Taxonomy-aligned activities are expressed as a share of:

- turnover
 reflecting the
 share of revenue
 from green
 activities of
 investee
 companies
- capital
 expenditure
 (CapEx) showing
 the green
 investments made
 by investee
 companies, e.g. for
 a transition to a
 green economy.
- operational expenditure (OpEx) reflecting green operational activities of investee companies.

Enabling activities
directly enable
other activities to
make a substantial
contribution to an
environmental
objective.
Transitional
activities are
activities for which
low-carbon
alternatives are not
yet available and
among others have
greenhouse gas

emission levels

performance.

the best

corresponding to

How does the use of derivatives attain the environmental or social characteristics promoted by the financial product?

The Sub-fund does not make use of derivatives to attain the environmental or social characteristics promoted by the financial product. The Sub-fund may make use of derivatives for both hedging, liquidity and efficient portfolio management as well as investment purposes. Exchange traded and over-the-counter derivatives are permitted, including but not limited to futures, swaps, options and currency forwards. Whilst the Subfund may use derivatives both for investment purposes as well as for hedging and efficient portfolio management, it does not utilize derivatives for such purposes outside the intended share of investments allocated to the 'Other' category.


In case the Sub-fund uses derivatives, the underlying shall comply with the investment policy. Where relevant, minimum environmental or social safeguards are taken into account.

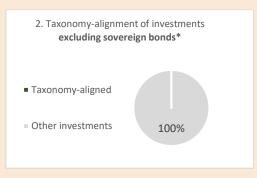


To what minimum extent are sustainable investments with an environmental objective aligned with the EU Taxonomy?

O%. The Sub-fund does not intend to make Taxonomy-aligned investments. It cannot be excluded that among the Sub-fund's holdings certain investments are Taxonomy aligned. The Sub-fund will report on Taxonomy-aligned investment in the periodic disclosures. In the future, once data-availability in relation to the EU Taxonomy will improve, Robeco might consider setting a target based on turnover or CAPEX. Robeco currently relies on third-party data, including data in relation to companies that do not disclose on the EU Taxonomy alignment of their activities. EU Taxonomy-alignment data is not yet subject to a review by third parties. The Sub-fund only makes investments in equity and therefore it does not have sovereign exposures. The expected level of alignment with and without sovereign bonds is the same.

The two graphs below show in green the minimum percentage of investments that are aligned with the EU Taxonomy. As there is no appropriate methodology to determine the Taxonomy-alignment of sovereign bonds*, the first graph shows the Taxonomy alignment in relation to all the investments of the financial product including sovereign bonds, while the second graph shows the Taxonomy alignment only in relation to the investments of the financial product other than sovereign bonds.





- * For the purpose of these graphs, 'sovereign bonds' consist of all sovereign exposures
 - What is the minimum share of investments in transitional and enabling activities?

0%.



What is the minimum share of sustainable investments with an environmental objective that are not aligned with the EU Taxonomy?

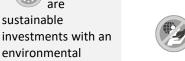
The Sub-fund intends to make sustainable investments, measured as positive scores via Robeco's SDG Framework. Among those could be investments with environmental objectives that do not qualify as Taxonomy-aligned. The environmental objectives of the Sub-fund are attained by investing in companies that score positively on SDG 12 (Responsible consumption and production), SDG 13 (Climate action), SDG 14 (Life below water), and SDG 15 (Life on land) in Robeco's SDG Framework. While the sum of sustainable investments with an environmental objective and socially sustainable investments always adds up to the Subfund's minimum proportion of 60% sustainable investments, we do not commit to a minimum share of sustainable investments with an environmental objective because the Sub-fund's investment strategy does not have a specific environmental investment objective. Therefore, the minimum share of sustainable investments with an environmental objective is 0%.

January 2023 469 / 1075



What is the minimum share of socially sustainable investments?

The Sub-fund intends to make sustainable investments, measured as positive scores via Robeco's SDG Framework. Among those could be investments with social objectives. The social objectives of the Sub-fund are attained by investing in companies that score positively on SDG 1 (No poverty), SDG 2 (Zero hunger), SDG 3 (Good health and well-being), SDG 4 (Quality education), SDG 5 (Gender equality), SDG 6 (Clear water and sanitation), SDG 7 (Affordable and clean energy), SDG 8 (Decent work and economic growth), SDG 9 (Industry, innovation and infrastructure), SDG 10 (Reduced inequalities), SDG 11 (Sustainable cities and communities), SDG 16 (Peace, justice and strong institutions) and SDG 17 (Partnerships for the goals), in Robeco's SDG Framework. While the sum of socially sustainable investments and sustainable investments with an environmental objective always adds up to the Sub-fund's minimum proportion of 60% sustainable investments, we do not commit to a minimum share of socially sustainable investment objective. Therefore, the minimum share of socially sustainable investment objective. Therefore, the minimum share of socially sustainable investments is 0%.



objective that **do not take into**

account the criteria

for environmentally

economic activities

sustainable

under the EU

Taxonomy.

What investments are included under "#2 Other", what is their purpose and are there any minimum environmental or social safeguards?

The type of instruments included under "#2 Other" and their purpose are outlined in Annex I of this Prospectus under the header 'Financial instruments and investment restrictions'. Amongst others, the use of cash, cash equivalents and derivatives is included under "#2 Other". The Sub-fund may make use of derivatives for hedging, liquidity and efficient portfolio management as well as investment purposes (in line with the investment policy). Where relevant, minimum environmental or social safeguards apply to the underlying securities.



Is a specific index designated as a reference benchmark to determine whether this financial product is aligned with the environmental and/or social characteristics that it promotes?

Not applicable

How is the reference benchmark continuously aligned with each of the environmental or social characteristics promoted by the financial product?

Not applicable

How is the alignment of the investment strategy with the methodology of the index ensured on a continuous basis?

Not applicable

How does the designated index differ from a relevant broad market index?

Not applicable

Where can the methodology used for the calculation of the designated index be found?

Not applicable

Reference benchmarks are indexes to measure whether the financial product attains the environmental or social characteristics that they promote.

January 2023 470 / 1075



Where can I find more product specific information online?

More product-specific information can be found on the website:

- o https://www.robeco.com/en/funds/
- o Robeco's PAI Statement can be accessed via the following link: https://www.robeco.com/docm/docu-robeco-principal-adverse-impact-statement.pdf
- o Robeco's Good Governance test can be accessed via the following link: https://www.robeco.com/docm/docu-robeco-good-governance-policy.pdf

January 2023 471 / 1075

d) Robeco Emerging Stars Equities

Pre-contractual disclosure for the financial products referred to in Article 8, paragraphs 1, 2 and 2a, of Regulation (EU) 2019/2088 and Article 6, first paragraph, of Regulation (EU) 2020/852

Product name: Robeco Emerging Stars Equities Legal entity identifier: 213800QZQKHD6N2C0791

Environmental and/or social characteristics

Does this financial product have a sustainable investment objective?		
Yes	• No	
It will make a minimum of sustainable investments with an environmental objective:% in economic activities that qualify as environmentally sustainable under the EU Taxonomy in economic activities that do not qualify as environmentally sustainable under the EU Taxonomy	 It promotes Environmental/Social (E/S) characteristics and while it does not have as its objective a sustainable investment, it will have a minimum proportion of 60% of sustainable investments with an environmental objective in economic activities that qualify as environmentally sustainable under the EU Taxonomy with an environmental objective in economic activities that do not qualify as environmentally sustainable under the EU Taxonomy with a social objective 	
It will make a minimum of sustainable investments with a social objective:%	It promotes E/S characteristics, but will not make any sustainable investments	

an environmental or social objective, provided that the investment does not significantly harm any environmental or social objective and that the investee companies follow good governance practices.

The EU Taxonomy is a classification

Sustainable investment means
an investment in an

economic activity

that contributes to

system laid down in Regulation (EU) 2020/852, establishing a list of environmentally sustainable economic activities. That Regulation does not lay down a list of socially sustainable economic activities. Sustainable investments with an environmental objective might be aligned with the

Taxonomy or not.

Sustainability indicators measure how the environmental or social characteristics promoted by the financial product are

attained.

What environmental and/or social characteristics are promoted by this financial product?

The Sub-fund has the following E/S characteristics:

- 1. The Sub-fund promotes certain minimum environmental and social safeguards through applying exclusion criteria with regards to products and business practices that Robeco believes are detrimental to society and incompatible with sustainable investment strategies.
- 2. The Sub-fund promotes adherence to and conducting business activities in accordance with the United Nations Universal Declaration of Human Rights, the International Labor Organization's (ILO) labor standards, the United Nations Guiding Principles for Business and Human Rights (UNGPs), the United Nations Global Compact (UNGC) and the OECD Guidelines for Multinational Enterprises, by scrutinizing companies that violate these principles.

January 2023 472 / 1075

- 3. The Sub-fund promotes good governance and sustainable corporate practices through proxy voting, which contributes to long-term shareholder value creation. This includes taking an active stance on social and environmental topics through Robeco's proxy voting policy.
- 4. The Sub-fund limits investing in companies with an elevated sustainability risk based on ESG risk scores whereas all such investments require separate approval of a dedicated committee that oversees that all investments are substantiated and eligible based on a fundamental review on the sustainability risk.

There is no reference benchmark designated for the purpose of attaining the environmental or social characteristics promoted by the Sub-fund.

What sustainability indicators are used to measure the attainment of each of the environmental or social characteristics promoted by this financial product?

The Sub-fund has the following sustainability indicators:

- 1. The % of investments in securities that are on Robeco's Exclusion list as result of the application of Robeco's Exclusion policy.
- 2. The number of companies that are in violation of the ILO standards, UNGPs, UNGC or OECD Guidelines for Multinational Enterprises and hence are a part of the Enhanced Engagement program.
- 3. The number of holdings and agenda items voted.

The % of holdings with an elevated sustainability risk profile.

What are the objectives of the sustainable investments that the financial product partially intends to make and how does the sustainable investment contribute to such objectives?

The sustainable investments aim to contribute to the UN Sustainable Development Goals, that have both social and environmental objectives. Robeco uses its proprietary SDG Framework and related SDG scores to determine which issuers constitute a sustainable investment as referred to in art 2(17) SFDR. Positive SDG scores (+1, +2, +3) are regarded as sustainable investments.

How do the sustainable investments that the financial product partially intends to make, not cause significant harm to any environmental or social sustainable investment objective?

The sustainable investments do no significant harm to any environmental or social sustainable investment objective by considering a principal adverse impact and aligning with the OECD Guidelines for Multinational Enterprises and the UN Guiding Principles on Business and Human Rights. In addition, sustainable investments score positively on Robeco's SDG Framework, and therefore do not cause significant harm.

How have the indicators for adverse impacts on sustainability factors been taken into account?

A detailed description of the incorporation of principal adverse impacts is available via Robeco's Principal Adverse Impact Statement published on the Robeco website. In this statement, Robeco sets out its approach to identifying and prioritizing principal adverse impact, and how principal adverse impacts are considered as part of Robeco's investment due diligence process and procedures relating to research and analysis, exclusions and restrictions and/or voting and engagement. For sustainable investments, the PAI indicators have been taken into account by ensuring that the investments do no significant harm to any environmental or social objective. For this purpose, many PAI indicators are either directly or indirectly included in Robeco's SDG Framework to determine whether a company has significant impacts on the SDGs related to the PAI indicators.

How are the sustainable investments aligned with the OECD Guidelines for Multinational Enterprises and the UN Guiding Principles on Business and Human Rights? Details:

Principal adverse impacts are the most significant negative impacts of investment decisions on sustainability factors relating to environmental, social and employee matters, respect for human rights, anticorruption and antibribery matters.

January 2023 473 / 1075

The sustainable investments are aligned with the OECD Guidelines for Multinational Enterprises and the UN Guiding Principles on Business and Human Rights via both Robeco's Exclusion Policy and Robeco's SDG Framework.

Robeco's Exclusion Policy includes an explanation of how Robeco acts in accordance with the International Labor Organization (ILO) standards, United Nations Guiding Principles (UNGPs), United Nations Global Compact (UNGC) Principles and the Organization for Economic Co-operation and Development (OECD) Guidelines for Multinational Enterprises and is guided by these international treaties to assess the behavior of companies. Robeco continuously screens its investments for breaches of these principles. In case of a breach, the company will be excluded or engaged with, and is not considered a sustainable investment. Robeco's SDG Framework screens for breaches on these principles in the final step of the framework. In this step, Robeco checks whether the company concerned has been involved in any controversies. Involvement in any controversy will result in a negative SDG score for the company, meaning it is not a sustainable investment.

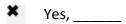
The EU Taxonomy sets out a "do not significant harm" principle by which Taxonomy-aligned investments should not significantly harm EU Taxonomy objectives and is accompanied by specific EU criteria.

The "do no significant harm" principle applies only to those investments underlying the financial product that take into account the EU criteria for environmentally sustainable economic activities. The investments underlying the remaining portion of this financial product do not take into account the EU criteria for environmentally sustainable economic activities.

Any other sustainable investments must also not significantly harm any environmental or social objectives.



Does this financial product consider principal adverse impacts on sustainability factors?



The Sub-fund considers principal adverse impacts on sustainability factors as referred to in Annex I of the SFDR Delegated Act.

Pre-investment, the following principal adverse impacts on sustainability factors are considered:

- o Via the applied normative and activity-based exclusions, the following PAIs are considered:
- Exposure to companies active in the fossil fuel sector (PAI 4, Table 1)
- Violations of the UN Global Compact Principles and Organisation for Economic Cooperation and Development (OECD) Guidelines for Multinational Enterprises (PAI 10, Table 1)
- Activities negatively affecting biodiversity-sensitive areas (PAI 7, Table 1). The consideration of this
 PAI is currently restricted to applying exclusions to palm oil producing companies and for any
 breaches to the UNGC, UNGP and OECD Guidelines for Multinational Enterprises in relation to
 biodiversity.
- Exposure to controversial weapons (anti-personnel mines, cluster munitions, chemical weapons (PAI 14, Table 1)
- o Via the ESG integration process, as part of the investment due diligence policies and procedures, the following PAIs are considered:
- All indicators related to GHG emissions, as part of the required Climate Risk analysis (PAI 1-6, Table 1, PAI 4, Table 2)

January 2023 474 / 1075

- Biodiversity, water and waste indicators (PAI 7-9, Table 1)
- Board gender diversity (PAI 13, Table 1)

Post-investment, the following principal adverse impacts on sustainability factors are taken into account:

- o Via the application of the voting policy, the following PAIs are considered:
- All indicators related to GHG emissions (PAI 1-6, Table 1)
- Indicators related to social and employee matters (PAI 10-13, Table 1; PAI 5-8, Table 3)
- o Via Robeco's entity engagement program, the following PAIs are considered:
- All indicators related to Climate and other environment-related indicators (PAI 1-9, Table 1)
- Violations of the UN Global Compact Principles and Organisation for Economic Cooperation and Development (OECD) Guidelines for Multinational Enterprises (PAI 10, Table 1). On an ongoing basis, the investment universe is scanned for controversial behavior in relation to the aforementioned principles and guidelines.
- In addition, based on a yearly review of Robeco's performance on all mandatory and selected voluntary indicators, holdings of the Sub-fund that cause adverse impact might be selected for engagement.

More information is available via Robeco's Principal Adverse Impact Statement, published on Robeco's website. The Sub-fund will periodically report how it has considered the principal adverse impacts of its investments in the Company's annual report, which will be made available each year on or before 30 April at the Sub-fund page highlighted in final section of this document.

No



What investment strategy does this financial product follow?

Robeco Emerging Stars Equities is an actively managed fund that invests in emerging countries equities all over the world. The selection of these stocks is based on fundamental analysis as described in the Investment policy strategy paragraph in Appendix I of this Prospectus. The strategy integrates sustainability indicators on a continuous basis as part of the stock selection process. Amongst others, the Sub-fund applies norms-based and activity-based exclusions, Robeco's good governance policy and considers Principal Adverse Impacts in the investment process.

What are the binding elements of the investment strategy used to select the investments to attain each of the environmental or social characteristics promoted by this financial product?

The Sub-fund has the following binding elements:

- Robeco's Exclusion 1 The Sub-fund's portfolio complies with Policy (https://www.robeco.com/docm/docu-exclusion-policy.pdf), that is based on exclusion criteria with regards to products and business practices that Robeco believes are detrimental to society and incompatible with sustainable investment strategies. This means that the Sub-fund has 0% exposure to excluded securities, taking into account a grace period. Information with regards to the effects of the exclusions on the Sub-fund's universe can be found https://www.robeco.com/docm/docu-exclusion-list.pdf.
- 2. The Sub-fund scrutinizes investment in companies that are in breach of the ILO standards, UNGPs, UNGC or OECD Guidelines for Multinational Enterprises. If a company in the portfolio breaches one of the international guidelines during the investment period, the company will become part of the Enhanced Engagement program.
- 3. All equity holdings have a granted right to vote and Robeco exerts that right by voting according to Robeco's Proxy Voting Policy, unless impediments occur (e.g. share blocking). Robeco's Proxy Voting Policy can be found at https://www.robeco.com/docm/docu-robeco-stewardship-policy.pdf.

The investment strategy guides investment decisions based on factors such as investment objectives and risk tolerance.

January 2023 475 / 1075

- 4. Investments with an elevated sustainability risk are defined by Robeco as companies with an ESG Risk Rating of 40 and higher. The Sub-fund is limited to a maximum exposure of 10% to investments with an elevated sustainability risk, based on the market weight in the portfolio taking into account regional differences and benchmark. Each investment with an ESG Risk rating of higher than 40 requires separate approval by a dedicated committee of SI specialists, compliance and risk management that oversees the bottom-up sustainability analysis.
 - What is the committed minimum rate to reduce the scope of the investments considered prior to the application of that investment strategy?

The Sub-Fund does not commit to a minimum rate to reduce the scope of investments prior to the application of the investment strategy.

What is the policy to assess good governance practices of the investee companies?

Robeco has a Good Governance policy to assess governance practices of companies. The policy describes how Robeco determines if and when a company does not follow good governance practices and is therefore excluded from the initial investment universe for Article 8 and 9 products. Robeco's Good Governance policy applies to the Sub-fund and tests on a set of governance criteria that reflect widely recognized industry-established norms and include topics as employee relations, management structure, tax compliance and remuneration. A link to the good governance test is made available in the final section of this document.

What is the asset allocation planned for this financial product?

At least 90% of the investments are aligned with the E/S characteristics of the Sub-fund. The Sub-fund plans to make a minimum of 60% sustainable investments, measured by positive scores via Robeco's SDG Framework. The investments in the category Other, estimated between 0-10%, are mostly in cash and cash equivalents. The planned asset allocation is monitored continuously, and evaluated on a yearly basis.



#1 Aligned with E/S characteristics includes the investments of the financial product used to attain the environmental or social characteristics promoted by the financial product.

#20ther includes the remaining investments of the financial product which are neither aligned with the environmental or social characteristics, nor are qualified as sustainable investments.

The category **#1 Aligned with E/S characteristics** covers:

- The sub-category **#1A Sustainable** covers sustainable investments with environmental or social objectives.
- The sub-category **#1B Other E/S characteristics** covers investments aligned with the environmental or social characteristics that do not qualify as sustainable investments.
 - How does the use of derivatives attain the environmental or social characteristics promoted by the financial product?

The Sub-fund does not make use of derivatives to attain the environmental or social characteristics promoted by the financial product. The Sub-fund may make use of derivatives for both hedging, liquidity and efficient portfolio management as well as investment purposes. Exchange traded and over-the-counter derivatives are permitted, including but not limited to futures, swaps, options and currency forwards. Whilst the Sub-

Good governance practices include sound management structures, employee relations, remuneration of staff and tax compliance.



Asset allocation describes the share of investments in specific assets.

Taxonomy-aligned activities are expressed as a share of:

- turnover
 reflecting the
 share of revenue
 from green
 activities of
 investee
 companies
- capital
 expenditure
 (CapEx) showing
 the green
 investments made
 by investee
 companies, e.g. for
 a transition to a
 green economy.
- operational expenditure (OpEx) reflecting green operational activities of investee companies.

January 2023 476 / 1075

fund may use derivatives both for investment purposes as well as for hedging and efficient portfolio management, it does not utilize derivatives for such purposes outside the intended share of investments allocated to the 'Other' category.


In case the Sub-fund uses derivatives, the underlying shall comply with the investment policy. Where relevant, minimum environmental or social safeguards are taken into account.



To what minimum extent are sustainable investments with an environmental objective aligned with the EU Taxonomy?

O%. The Sub-fund does not intend to make Taxonomy-aligned investments. It cannot be excluded that among the Sub-fund's holdings certain investments are Taxonomy aligned. The Sub-fund will report on Taxonomy-aligned investment in the periodic disclosures. In the future, once data-availability in relation to the EU Taxonomy will improve, Robeco might consider setting a target based on turnover or CAPEX. Robeco currently relies on third-party data, including data in relation to companies that do not disclose on the EU Taxonomy alignment of their activities. EU Taxonomy-alignment data is not yet subject to a review by third parties. The Sub-fund only makes investments in equity and therefore it does not have sovereign exposures. The expected level of alignment with and without sovereign bonds is the same.

The two graphs below show in green the minimum percentage of investments that are aligned with the EU Taxonomy. As there is no appropriate methodology to determine the Taxonomy-alignment of sovereign bonds*, the first graph shows the Taxonomy alignment in relation to all the investments of the financial product including sovereign bonds, while the second graph shows the Taxonomy alignment only in relation to the investments of the financial product other than sovereign bonds.





- For the purpose of these graphs, 'sovereign bonds' consist of all sovereign exposures
- What is the minimum share of investments in transitional and enabling activities?

0%.



What is the minimum share of sustainable investments with an environmental objective that are not aligned with the EU Taxonomy?

The Sub-fund intends to make sustainable investments, measured as positive scores via Robeco's SDG Framework. Among those could be investments with environmental objectives that do not qualify as Taxonomy-aligned. The environmental objectives of the Sub-fund are attained by investing in companies that score positively on SDG 12 (Responsible consumption and production), SDG 13 (Climate action), SDG 14 (Life below water), and SDG 15 (Life on land) in Robeco's SDG Framework. While the sum of sustainable investments with an environmental objective and socially sustainable investments always adds up to the Sub-fund's minimum proportion of 60% sustainable investments, we do not commit to a minimum share of sustainable investments with an environmental objective because the Sub-fund's investment strategy does not have a specific environmental investment objective. Therefore, the minimum share of sustainable investments with an environmental objective is 0%.



What is the minimum share of socially sustainable investments?

The Sub-fund intends to make sustainable investments, measured as positive scores via Robeco's SDG Framework. Among those could be investments with social objectives. The social objectives of the Sub-fund are attained by investing in companies that score positively on SDG 1 (No poverty), SDG 2 (Zero hunger), SDG 3 (Good health and well-being), SDG 4 (Quality education), SDG 5 (Gender equality), SDG 6 (Clear water and

Enabling activities directly enable other activities to make a substantial contribution to an environmental objective. **Transitional** activities are activities for which low-carbon alternatives are not yet available and among others have greenhouse gas emission levels corresponding to

the best performance.

are
sustainable
investments with an
environmental
objective that do
not take into
account the criteria
for environmentally
sustainable
economic activities
under the EU
Taxonomy.

January 2023 477 / 1075

sanitation), SDG 7 (Affordable and clean energy), SDG 8 (Decent work and economic growth), SDG 9 (Industry, innovation and infrastructure), SDG 10 (Reduced inequalities), SDG 11 (Sustainable cities and communities), SDG 16 (Peace, justice and strong institutions) and SDG 17 (Partnerships for the goals), in Robeco's SDG Framework. While the sum of socially sustainable investments and sustainable investments with an environmental objective always adds up to the Sub-fund's minimum proportion of 60% sustainable investments, we do not commit to a minimum share of socially sustainable investment because the Sub-fund's investment strategy does not have a specific socially sustainable investment objective. Therefore, the minimum share of socially sustainable investments is 0%.



What investments are included under "#2 Other", what is their purpose and are there any minimum environmental or social safeguards?

The type of instruments included under "#2 Other" and their purpose are outlined in Annex I of this Prospectus under the header 'Financial instruments and investment restrictions'. Amongst others, the use of cash, cash equivalents and derivatives is included under "#2 Other". The Sub-fund may make use of derivatives for hedging, liquidity and efficient portfolio management as well as investment purposes (in line with the investment policy). Where relevant, minimum environmental or social safeguards apply to the underlying securities.



Reference

benchmarks are indexes to

measure whether the financial

product attains the

characteristics that they promote.

environmental or

social

Is a specific index designated as a reference benchmark to determine whether this financial product is aligned with the environmental and/or social characteristics that it promotes?

Not applicable

How is the reference benchmark continuously aligned with each of the environmental or social characteristics promoted by the financial product?

Not applicable

How is the alignment of the investment strategy with the methodology of the index ensured on a continuous basis?

Not applicable

How does the designated index differ from a relevant broad market index?

Not applicable

Where can the methodology used for the calculation of the designated index be found?

Not applicable



Where can I find more product specific information online?

- More product-specific information can be found on the website: https://www.robeco.com/en/funds/
- o Robeco's PAI Statement can be accessed via the following link: https://www.robeco.com/docm/docu-robeco-principal-adverse-impact-statement.pdf
- Robeco's Good Governance test can be accessed via the following link: https://www.robeco.com/docm/docu-robeco-good-governance-policy.pdf

January 2023 478 / 1075

Sustainable investment means an investment in an

economic activity

social objective, provided that the investment does not significantly harm any environmental or social objective and that the investee companies

follow good governance practices.

The **EU Taxonomy** is a classification system laid down in Regulation (EU) 2020/852,

establishing a list of environmentally sustainable

economic activities. That Regulation does not lay down a list of socially sustainable economic activities.

investments with an environmental objective might be aligned with the Taxonomy or not.

Sustainable

that contributes to an environmental or Robeco Emerging Markets Equities

Pre-contractual disclosure for the financial products referred to in Article 8, paragraphs 1, 2 and 2a, of Regulation (EU) 2019/2088 and Article 6, first paragraph, of Regulation (EU) 2020/852

Product name: Robeco Emerging Markets Equities Legal entity identifier: 213800G7572JDNM7PW92

Environmental and/or social characteristics

Does this financial product have a sustainable investment objective?		
Yes	● ○ 🗶 No	
It will make a minimum of sustainable investments with an environmental objective:% in economic activities that qualify as environmentally sustainable under the EU Taxonomy in economic activities that do not qualify as environmentally sustainable under the EU Taxonomy	 It promotes Environmental/Social (E/S) characteristics and while it does not have as its objective a sustainable investment, it will have a minimum proportion of 60% of sustainable investments with an environmental objective in economic activities that qualify as environmentally sustainable under the EU Taxonomy with an environmental objective in economic activities that do not qualify as environmentally sustainable under the EU Taxonomy with a social objective 	
It will make a minimum of sustainable investments with a social objective:%	It promotes E/S characteristics, but will not make any sustainable investments	

Sustainability indicators measure how the environmental or

social characteristics promoted by the financial product are

attained.

What environmental and/or social characteristics are promoted by this financial product?

The Sub-fund has the following E/S characteristics:

- The Sub-fund promotes certain minimum environmental and social safeguards through applying exclusion criteria with regards to products and business practices that Robeco believes are detrimental to society and incompatible with sustainable investment strategies.
- 2. The Sub-fund promotes adherence to and conducting business activities in accordance with the United Nations Universal Declaration of Human Rights, the International Labor Organization's (ILO) labor standards, the United Nations Guiding Principles for Business and Human Rights (UNGPs), the United Nations Global Compact (UNGC) and the OECD Guidelines for Multinational Enterprises, by scrutinizing companies that violate these principles.

January 2023 479 / 1075

- 3. The Sub-fund promotes good governance and sustainable corporate practices through proxy voting, which contributes to long-term shareholder value creation. This includes taking an active stance on social and environmental topics through Robeco's proxy voting policy.
- 4. The Sub-fund limits investing in companies with an elevated sustainability risk based on ESG risk scores whereas all such investments require separate approval of a dedicated committee that oversees that all investments are substantiated and eligible based on a fundamental review on the sustainability risk.

There is no reference benchmark designated for the purpose of attaining the environmental or social characteristics promoted by the Sub-fund.

What sustainability indicators are used to measure the attainment of each of the environmental or social characteristics promoted by this financial product?

The Sub-fund has the following sustainability indicators:

- 1. The % of investments in securities that are on Robeco's Exclusion list as result of the application of Robeco's Exclusion policy.
- 2. The number of companies that are in violation of the ILO standards, UNGPs, UNGC or OECD Guidelines for Multinational Enterprises and hence are a part of the Enhanced Engagement program.
- 3. The number of holdings and agenda items voted.

The % of holdings with an elevated sustainability risk profile.

What are the objectives of the sustainable investments that the financial product partially intends to make and how does the sustainable investment contribute to such objectives?

The sustainable investments aim to contribute to the UN Sustainable Development Goals, that have both social and environmental objectives. Robeco uses its proprietary SDG Framework and related SDG scores to determine which issuers constitute a sustainable investment as referred to in art 2(17) SFDR. Positive SDG scores (+1, +2, +3) are regarded as sustainable investments.

How do the sustainable investments that the financial product partially intends to make, not cause significant harm to any environmental or social sustainable investment objective?

The sustainable investments do no significant harm to any environmental or social sustainable investment objective by considering a principal adverse impact and aligning with the OECD Guidelines for Multinational Enterprises and the UN Guiding Principles on Business and Human Rights. In addition, sustainable investments score positively on Robeco's SDG Framework, and therefore do not cause significant harm.

How have the indicators for adverse impacts on sustainability factors been taken into account?

A detailed description of the incorporation of principal adverse impacts is available via Robeco's Principal Adverse Impact Statement published on the Robeco website. In this statement, Robeco sets out its approach to identifying and prioritizing principal adverse impact, and how principal adverse impacts are considered as part of Robeco's investment due diligence process and procedures relating to research and analysis, exclusions and restrictions and/or voting and engagement. For sustainable investments, the PAI indicators have been taken into account by ensuring that the investments do no significant harm to any environmental or social objective. For this purpose, many PAI indicators are either directly or indirectly included in Robeco's SDG Framework to determine whether a company has significant impacts on the SDGs related to the PAI indicators.

How are the sustainable investments aligned with the OECD Guidelines for Multinational Enterprises and the UN Guiding Principles on Business and Human Rights? Details:

The sustainable investments are aligned with the OECD Guidelines for Multinational Enterprises and the UN Guiding Principles on Business and Human Rights via both Robeco's Exclusion Policy and Robeco's SDG Framework.

Principal adverse impacts are the most significant negative impacts of investment decisions on sustainability factors relating to environmental, social and employee matters, respect for human rights, anticorruption and antibribery matters.

January 2023 480 / 1075

Robeco's Exclusion Policy includes an explanation of how Robeco acts in accordance with the International Labor Organization (ILO) standards, United Nations Guiding Principles (UNGPs), United Nations Global Compact (UNGC) Principles and the Organization for Economic Co-operation and Development (OECD) Guidelines for Multinational Enterprises and is guided by these international treaties to assess the behavior of companies. Robeco continuously screens its investments for breaches of these principles. In case of a breach, the company will be excluded or engaged with, and is not considered a sustainable investment. Robeco's SDG Framework screens for breaches on these principles in the final step of the framework. In this step, Robeco checks whether the company concerned has been involved in any controversies. Involvement in any controversy will result in a negative SDG score for the company, meaning it is not a sustainable investment.

The EU Taxonomy sets out a "do not significant harm" principle by which Taxonomy-aligned investments should not significantly harm EU Taxonomy objectives and is accompanied by specific EU criteria.

The "do no significant harm" principle applies only to those investments underlying the financial product that take into account the EU criteria for environmentally sustainable economic activities. The investments underlying the remaining portion of this financial product do not take into account the EU criteria for environmentally sustainable economic activities.

Any other sustainable investments must also not significantly harm any environmental or social objectives.



Does this financial product consider principal adverse impacts on sustainability factors?

×	Yes,	

The Sub-fund considers principal adverse impacts on sustainability factors as referred to in Annex I of the SFDR Delegated Act.

Pre-investment, the following principal adverse impacts on sustainability factors are considered:

- o Via the applied normative and activity-based exclusions, the following PAIs are considered:
- Exposure to companies active in the fossil fuel sector (PAI 4, Table 1)
- Violations of the UN Global Compact Principles and Organisation for Economic Cooperation and Development (OECD) Guidelines for Multinational Enterprises (PAI 10, Table 1)
- Activities negatively affecting biodiversity-sensitive areas (PAI 7, Table 1). The consideration of this PAI is currently restricted to applying exclusions to palm oil producing companies and for any breaches to the UNGC, UNGP and OECD Guidelines for Multinational Enterprises in relation to biodiversity.
- Exposure to controversial weapons (anti-personnel mines, cluster munitions, chemical weapons (PAI 14, Table 1)

January 2023 481 / 1075

- Via the ESG integration process, as part of the investment due diligence policies and procedures, the following PAIs are considered:
- All indicators related to GHG emissions, as part of the required Climate Risk analysis (PAI 1-6, Table 1, PAI 4, Table 2)
- Biodiversity, water and waste indicators (PAI 7-9, Table 1)
- Board gender diversity (PAI 13, Table 1)

Post-investment, the following principal adverse impacts on sustainability factors are taken into account:

- o Via the application of the voting policy, the following PAIs are considered:
- All indicators related to GHG emissions (PAI 1-6, Table 1)
- Indicators related to social and employee matters (PAI 10-13, Table 1; PAI 5-8, Table 3)
- o Via Robeco's entity engagement program, the following PAIs are considered:
- All indicators related to Climate and other environment-related indicators (PAI 1-9, Table 1)
- Violations of the UN Global Compact Principles and Organisation for Economic Cooperation and Development (OECD) Guidelines for Multinational Enterprises (PAI 10, Table 1). On an ongoing basis, the investment universe is scanned for controversial behavior in relation to the aforementioned principles and guidelines.
- In addition, based on a yearly review of Robeco's performance on all mandatory and selected voluntary indicators, holdings of the Sub-fund that cause adverse impact might be selected for engagement.

More information is available via Robeco's Principal Adverse Impact Statement, published on Robeco's website. The Sub-fund will periodically report how it has considered the principal adverse impacts of its investments in the Company's annual report, which will be made available each year on or before 30 April at the Sub-fund page highlighted in final section of this document.





What investment strategy does this financial product follow?

Robeco Emerging Markets Equities is an actively managed fund that invests in stocks in emerging countries across the world. The selection of these stocks is based on fundamental analysis as described in the Investment policy strategy paragraph in Appendix I of this Prospectus. The strategy integrates sustainability indicators on a continuous basis as part of the stock selection process. Amongst others, the Sub-fund applies norms-based and activity-based exclusions, Robeco's good governance policy and considers Principal Adverse Impacts in the investment process.

What are the binding elements of the investment strategy used to select the investments to attain each of the environmental or social characteristics promoted by this financial product?

The Sub-fund has the following binding elements:

1. The Sub-fund's portfolio complies with Robeco's Exclusion Policy (https://www.robeco.com/docm/docu-exclusion-policy.pdf), that is based on exclusion criteria with regards to products and business practices that Robeco believes are detrimental to society and incompatible with sustainable investment strategies. This means that the Sub-fund has 0% exposure to excluded securities, taking into account a grace period. Information with regards to the effects of the exclusions on the Sub-fund's universe can be found at https://www.robeco.com/docm/docu-exclusion-list.pdf.

The investment strategy guides investment decisions based on factors such as investment objectives and risk tolerance.

January 2023 482 / 1075

- 2. The Sub-fund scrutinizes investment in companies that are in breach of the ILO standards, UNGPs, UNGC or OECD Guidelines for Multinational Enterprises. If a company in the portfolio breaches one of the international guidelines during the investment period, the company will become part of the Enhanced Engagement program.
- 3. All equity holdings have a granted right to vote and Robeco exerts that right by voting according to Robeco's Proxy Voting Policy, unless impediments occur (e.g. share blocking). Robeco's Proxy Voting Policy can be found at https://www.robeco.com/docm/docu-robeco-stewardship-policy.pdf.
- 4. Investments with an elevated sustainability risk are defined by Robeco as companies with an ESG Risk Rating of 40 and higher. The Sub-fund is limited to a maximum exposure of 10% to investments with an elevated sustainability risk, based on the market weight in the portfolio taking into account regional differences and benchmark. Each investment with an ESG Risk rating of higher than 40 requires separate approval by a dedicated committee of SI specialists, compliance and risk management that oversees the bottom-up sustainability analysis.
 - What is the committed minimum rate to reduce the scope of the investments considered prior to the application of that investment strategy?

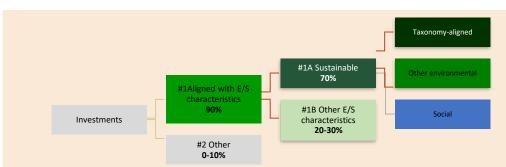
The Sub-Fund does not commit to a minimum rate to reduce the scope of investments prior to the application of the investment strategy.

What is the policy to assess good governance practices of the investee companies?

Robeco has a Good Governance policy to assess governance practices of companies. The policy describes how Robeco determines if and when a company does not follow good governance practices and is therefore excluded from the initial investment universe for Article 8 and 9 products. Robeco's Good Governance policy applies to the Sub-fund and tests on a set of governance criteria that reflect widely recognized industry-established norms and include topics as employee relations, management structure, tax compliance and remuneration. A link to the good governance test is made available in the final section of this document.

What is the asset allocation planned for this financial product?

At least 90% of the investments are aligned with the E/S characteristics of the Sub-fund. The Sub-fund plans to make a minimum of 60% sustainable investments, measured by positive scores via Robeco's SDG Framework. The investments in the category Other, estimated between 0-10%, are mostly in cash and cash equivalents. The planned asset allocation is monitored continuously, and evaluated on a yearly basis.



#1 Aligned with E/S characteristics includes the investments of the financial product used to attain the environmental or social characteristics promoted by the financial product.

#20ther includes the remaining investments of the financial product which are neither aligned with the environmental or social characteristics, nor are qualified as sustainable investments.

The category **#1 Aligned with E/S characteristics** covers:

- The sub-category **#1A Sustainable** covers sustainable investments with environmental or social objectives.
- The sub-category **#1B Other E/S characteristics** covers investments aligned with the environmental or social characteristics that do not qualify as sustainable investments.

Good governance practices include sound management structures, employee relations, remuneration of staff and tax compliance.



Asset allocation describes the share of investments in specific assets.

January 2023 483 / 1075

Taxonomy-aligned activities are expressed as a share of:

- turnover
 reflecting the
 share of revenue
 from green
 activities of
 investee
 companies
- capital
 expenditure
 (CapEx) showing
 the green
 investments made
 by investee
 companies, e.g. for
 a transition to a
 green economy.
- operational expenditure (OpEx) reflecting green operational activities of investee companies.

Enabling activities
directly enable
other activities to
make a substantial
contribution to an
environmental
objective.
Transitional
activities are
activities for which
low-carbon
alternatives are not

yet available and among others have

greenhouse gas

emission levels

performance.

the best

corresponding to

How does the use of derivatives attain the environmental or social characteristics promoted by the financial product?

The Sub-fund does not make use of derivatives to attain the environmental or social characteristics promoted by the financial product. The Sub-fund may make use of derivatives for both hedging, liquidity and efficient portfolio management as well as investment purposes. Exchange traded and over-the-counter derivatives are permitted, including but not limited to futures, swaps, options and currency forwards. Whilst the Subfund may use derivatives both for investment purposes as well as for hedging and efficient portfolio management, it does not utilize derivatives for such purposes outside the intended share of investments allocated to the 'Other' category.


In case the Sub-fund uses derivatives, the underlying shall comply with the investment policy. Where relevant, minimum environmental or social safeguards are taken into account.




To what minimum extent are sustainable investments with an environmental objective aligned with the EU Taxonomy?

O%. The Sub-fund does not intend to make Taxonomy-aligned investments. It cannot be excluded that among the Sub-fund's holdings certain investments are Taxonomy aligned. The Sub-fund will report on Taxonomy-aligned investment in the periodic disclosures. In the future, once data-availability in relation to the EU Taxonomy will improve, Robeco might consider setting a target based on turnover or CAPEX. Robeco currently relies on third-party data, including data in relation to companies that do not disclose on the EU Taxonomy alignment of their activities. EU Taxonomy-alignment data is not yet subject to a review by third parties. The Sub-fund only makes investments in equity and therefore it does not have sovereign exposures. The expected level of alignment with and without sovereign bonds is the same.

The two graphs below show in green the minimum percentage of investments that are aligned with the EU Taxonomy. As there is no appropriate methodology to determine the Taxonomy-alignment of sovereign bonds*, the first graph shows the Taxonomy alignment in relation to all the investments of the financial product including sovereign bonds, while the second graph shows the Taxonomy alignment only in relation to the investments of the financial product other than sovereign bonds.





- * For the purpose of these graphs, 'sovereign bonds' consist of all sovereign exposures
 - What is the minimum share of investments in transitional and enabling activities?

0%.

What is the minimum share of sustainable investments with an environmental objective that are not aligned with the EU Taxonomy?

The Sub-fund intends to make sustainable investments, measured as positive scores via Robeco's SDG Framework. Among those could be investments with environmental objectives that do not qualify as Taxonomy-aligned. The environmental objectives of the Sub-fund are attained by investing in companies that score positively on SDG 12 (Responsible consumption and production), SDG 13 (Climate action), SDG 14 (Life below water), and SDG 15 (Life on land) in Robeco's SDG Framework. While the sum of sustainable

January 2023 484 / 1075

are
sustainable
investments with an
environmental
objective that do
not take into
account the criteria
for environmentally
sustainable
economic activities
under the EU
Taxonomy.

investments with an environmental objective and socially sustainable investments always adds up to the Subfund's minimum proportion of 60% sustainable investments, we do not commit to a minimum share of sustainable investments with an environmental objective because the Sub-fund's investment strategy does not have a specific environmental investment objective. Therefore, the minimum share of sustainable investments with an environmental objective is 0%.

What is the minimum share of socially sustainable investments?

The Sub-fund intends to make sustainable investments, measured as positive scores via Robeco's SDG Framework. Among those could be investments with social objectives. The social objectives of the Sub-fund are attained by investing in companies that score positively on SDG 1 (No poverty), SDG 2 (Zero hunger), SDG 3 (Good health and well-being), SDG 4 (Quality education), SDG 5 (Gender equality), SDG 6 (Clear water and sanitation), SDG 7 (Affordable and clean energy), SDG 8 (Decent work and economic growth), SDG 9 (Industry, innovation and infrastructure), SDG 10 (Reduced inequalities), SDG 11 (Sustainable cities and communities), SDG 16 (Peace, justice and strong institutions) and SDG 17 (Partnerships for the goals), in Robeco's SDG Framework. While the sum of socially sustainable investments and sustainable investments with an environmental objective always adds up to the Sub-fund's minimum proportion of 60% sustainable investments, we do not commit to a minimum share of socially sustainable investment objective. Therefore, the minimum share of socially sustainable investment objective. Therefore, the minimum share of socially sustainable investments is 0%.



What investments are included under "#2 Other", what is their purpose and are there any minimum environmental or social safeguards?

The type of instruments included under "#2 Other" and their purpose are outlined in Annex I of this Prospectus under the header 'Financial instruments and investment restrictions'. Amongst others, the use of cash, cash equivalents and derivatives is included under "#2 Other". The Sub-fund may make use of derivatives for hedging, liquidity and efficient portfolio management as well as investment purposes (in line with the investment policy). Where relevant, minimum environmental or social safeguards apply to the underlying securities.



Is a specific index designated as a reference benchmark to determine whether this financial product is aligned with the environmental and/or social characteristics that it promotes?

Not applicable

How is the reference benchmark continuously aligned with each of the environmental or social characteristics promoted by the financial product?

Not applicable

How is the alignment of the investment strategy with the methodology of the index ensured on a continuous basis?

Not applicable

How does the designated index differ from a relevant broad market index?

Not applicable

Reference benchmarks are indexes to measure whether the financial product attains the environmental or social characteristics that they promote.

January 2023 485 / 1075

Where can the methodology used for the calculation of the designated index be found?

Not applicable



Where can I find more product specific information online?

- More product-specific information can be found on the website: https://www.robeco.com/en/funds/
- o Robeco's PAI Statement can be accessed via the following link: https://www.robeco.com/docm/docu-robeco-principal-adverse-impact-statement.pdf
- o Robeco's Good Governance test can be accessed via the following link: https://www.robeco.com/docm/docu-robeco-good-governance-policy.pdf

January 2023 486 / 1075

Sustainable investment means an investment in an

economic activity

social objective, provided that the investment does not significantly harm any environmental or social objective and that the investee companies

follow good governance practices.

The **EU Taxonomy** is a classification system laid down in Regulation (EU) 2020/852,

establishing a list of environmentally sustainable

economic activities. That Regulation does not lay down a list of socially sustainable economic activities.

investments with an environmental objective might be aligned with the Taxonomy or not.

Sustainable

that contributes to an environmental or

f) Robeco QI Emerging Markets Active Equities

Pre-contractual disclosure for the financial products referred to in Article 8, paragraphs 1, 2 and 2a, of Regulation (EU) 2019/2088 and Article 6, first paragraph, of Regulation (EU) 2020/852

Product name: Robeco QI Emerging Markets Active Equities

Legal entity identifier: 21380047HP5WHXG9ER08

Environmental and/or social characteristics

Does this financial product have a sustainable investment objective?		
Yes	● ○ 🗶 No	
It will make a minimum of sustainable investments with an environmental objective:% in economic activities that qualify as environmentally sustainable under the EU Taxonomy in economic activities that do not qualify as environmentally sustainable under the EU Taxonomy	 It promotes Environmental/Social (E/S) characteristics and while it does not have as its objective a sustainable investment, it will have a minimum proportion of 50% of sustainable investments with an environmental objective in economic activities that qualify as environmentally sustainable under the EU Taxonomy with an environmental objective in economic activities that do not qualify as environmentally sustainable under the EU Taxonomy with a social objective 	
It will make a minimum of sustainable investments with a social objective:%	It promotes E/S characteristics, but will not make any sustainable investments	



What environmental and/or social characteristics are promoted by this financial product?

The Sub-fund has the following E/S characteristics:

- 1. The Sub-fund promotes good governance and sustainable corporate practices through proxy voting, which contributes to long-term shareholder value creation. This includes taking an active stance on social and environmental topics through Robeco's proxy voting policy.
- 2. The Sub-fund promotes certain minimum environmental and social safeguards through applying exclusion criteria with regards to products and business practices that Robeco believes are detrimental to society and incompatible with sustainable investment strategies.
- 3. The Sub-fund promotes having a lower environmental footprint than the general market index.

Sustainability indicators measure how the environmental or social characteristics promoted by the financial product are attained.

January 2023 487 / 1075

- 4. The Sub-fund promotes adherence to and conducting business activities in accordance with the United Nations Universal Declaration of Human Rights, the International Labor Organization's (ILO) labor standards, the United Nations Guiding Principles for Business and Human Rights (UNGPs), the United Nations Global Compact (UNGC) and the OECD Guidelines for Multinational Enterprises, by scrutinizing companies that violate these principles.
- 5. The Sub-fund's promotes having a weighted average ESG score that is better than that of the general market index.

There is no reference benchmark designated for the purpose of attaining the environmental or social characteristics promoted by the Sub-fund.

What sustainability indicators are used to measure the attainment of each of the environmental or social characteristics promoted by this financial product?

The Sub-fund has the following sustainability indicators:

- 1. The number of holdings and agenda items voted.
- 2. The % of investments in securities that are on Robeco's Exclusion list as result of the application of Robeco's Exclusion policy.
- 3. The Sub-fund's weighted carbon, water and waste footprint score compared to the general market index.
- 4. The number of companies that are in violation of the ILO standards, UNGPs, UNGC or OECD Guidelines for Multinational Enterprises and hence are a part of the Enhanced Engagement program.

The Sub-fund's weighted average ESG score compared to the general market index.

What are the objectives of the sustainable investments that the financial product partially intends to make and how does the sustainable investment contribute to such objectives?

The sustainable investments aim to contribute to the UN Sustainable Development Goals, that have both social and environmental objectives. Robeco uses its proprietary SDG Framework and related SDG scores to determine which issuers constitute a sustainable investment as referred to in art 2(17) SFDR. Positive SDG scores (+1, +2, +3) are regarded as sustainable investments.

How do the sustainable investments that the financial product partially intends to make, not cause significant harm to any environmental or social sustainable investment objective?

The sustainable investments do no significant harm to any environmental or social sustainable investment objective by considering a principal adverse impact and aligning with the OECD Guidelines for Multinational Enterprises and the UN Guiding Principles on Business and Human Rights. In addition, sustainable investments score positively on Robeco's SDG Framework, and therefore do not cause significant harm.

How have the indicators for adverse impacts on sustainability factors been taken into account?

A detailed description of the incorporation of principal adverse impacts is available via Robeco's Principal Adverse Impact Statement published on the Robeco website. In this statement, Robeco sets out its approach to identifying and prioritizing principal adverse impact, and how principal adverse impacts are considered as part of Robeco's investment due diligence process and procedures relating to research and analysis, exclusions and restrictions and/or voting and engagement. For sustainable investments, the PAI indicators have been taken into account by ensuring that the investments do no significant harm to any environmental or social objective. For this purpose, many PAI indicators are either directly or indirectly included in Robeco's SDG Framework to determine whether a company has significant impacts on the SDGs related to the PAI indicators.

How are the sustainable investments aligned with the OECD Guidelines for Multinational Enterprises and the UN Guiding Principles on Business and Human Rights? Details:

Principal adverse impacts are the most significant negative impacts of investment decisions on sustainability factors relating to environmental, social and employee matters, respect for human rights, anticorruption and antibribery matters.

January 2023 488 / 1075

The sustainable investments are aligned with the OECD Guidelines for Multinational Enterprises and the UN Guiding Principles on Business and Human Rights via both Robeco's Exclusion Policy as well as Robeco's SDG Framework.

Robeco's Exclusion Policy includes an explanation of how Robeco acts in accordance with the International Labor Organization (ILO) standards, United Nations Guiding Principles (UNGPs), United Nations Global Compact (UNGC) Principles and the Organization for Economic Co-operation and Development (OECD) Guidelines for Multinational Enterprises and is guided by these international treaties to assess the behavior of companies. Robeco continuously screens its investments for breaches of these principles. In case of a breach, the company will be excluded or engaged with, and is not considered a sustainable investment. Robeco's SDG Framework screens for breaches on these principles in the final step of the framework. In this step, Robeco checks whether the company concerned has been involved in any controversies. Involvement in any controversy will result in a negative SDG score for the company, meaning it is not a sustainable investment.

The EU Taxonomy sets out a "do not significant harm" principle by which Taxonomy-aligned investments should not significantly harm EU Taxonomy objectives and is accompanied by specific EU criteria.

The "do no significant harm" principle applies only to those investments underlying the financial product that take into account the EU criteria for environmentally sustainable economic activities. The investments underlying the remaining portion of this financial product do not take into account the EU criteria for environmentally sustainable economic activities.

Any other sustainable investments must also not significantly harm any environmental or social objectives.



Does this financial product consider principal adverse impacts on sustainability factors?



Yes, _____

The Sub-fund considers principal adverse impacts on sustainability factors as referred to in Annex I of the SFDR Delegated Act.

Pre-investment, the following principal adverse impacts on sustainability factors are considered:

- o Via the applied normative and activity-based exclusions, the following PAIs are considered:
- Exposure to companies active in the fossil fuel sector (PAI 4, Table 1)
- Violations of the UN Global Compact Principles and Organisation for Economic Cooperation and Development (OECD) Guidelines for Multinational Enterprises (PAI 10, Table 1)
- Activities negatively affecting biodiversity-sensitive areas (PAI 7, Table 1). The consideration of this
 PAI is currently restricted to applying exclusions to palm oil producing companies and for any
 breaches to the UNGC, UNGP and OECD Guidelines for Multinational Enterprises in relation to
 biodiversity.

January 2023 489 / 1075

- Exposure to controversial weapons (anti-personnel mines, cluster munitions, chemical weapons (PAI 14, Table 1)
- o Via the environmental footprint performance targets of the Sub-Fund, the following PAIs are considered:
- Carbon footprint (PAI 2, Table 1)
- Water and waste indicators (PAI 7-9, Table 1). Robeco will use on water and waste footprint until data quality and coverage of the PAIs will improve.

Post-investment, the following principal adverse impacts on sustainability factors are taken into account:

- o Via the application of the voting policy, the following PAIs are considered:
- All indicators related to GHG emissions (PAI 1-6, Table 1)
- Indicators in related to social and employee matters (PAI 10-13, Table 1; PAI 5-8, Table 3)
- o Via Robeco's entity engagement program, the following PAIs are considered:
- All indicators related to Climate and other environment-related indicators (PAI 1-9, Table 1)
- Violations of the UN Global Compact Principles and Organisation for Economic Cooperation and Development (OECD) Guidelines for Multinational Enterprises (PAI 10, Table 1)
- In addition, based on a yearly review of Robeco's performance on all mandatory and selected voluntary indicators, holdings of the Sub-fund that cause adverse impact might be selected for engagement.

More information is available via Robeco's Principal Adverse Impact Statement, published on Robeco's website. The Sub-fund will periodically report how it has considered the principal adverse impacts of its investments in the Company's annual report, which will be made available each year on or before 30 April at the Sub-fund page highlighted in final section of this document.





What investment strategy does this financial product follow?

Robeco QI Emerging Markets Active Equities is an actively managed fund and invests in stocks of companies in emerging markets. The selection of these stocks is based on a quantitative model as described in the Investment policy strategy paragraph in Appendix I of this Prospectus. The strategy integrates sustainability indicators on a continuous basis as part of the stock selection process. Amongst others, the Sub-fund applies norms-based and activity-based exclusions, Robeco's good governance policy and considers Principal Adverse Impacts in the investment process.

What are the binding elements of the investment strategy used to select the investments to attain each of the environmental or social characteristics promoted by this financial product?

The Sub-fund has the following binding elements:

- 1. All equity holdings have a granted right to vote and Robeco exerts that right by voting according to Robeco's Proxy Voting Policy, unless impediments occur (e.g. share blocking). Robeco's Proxy Voting Policy can be found at https://www.robeco.com/docm/docu-robeco-stewardship-policy.pdf.
- 2. The Sub-fund's portfolio complies with Robeco's Exclusion Policy (https://www.robeco.com/docm/docu-exclusion-policy.pdf), that is based on exclusion criteria with regards to products and business practices that Robeco believes are detrimental to society and incompatible with sustainable investment strategies. This means that the Sub-fund has 0% exposure to excluded securities, taking into account a grace period. Information with regards to the

The investment strategy guides investment decisions based on factors such as investment objectives and risk tolerance.

January 2023 490 / 1075

- effects of the exclusions on the Sub-fund's universe can be found at https://www.robeco.com/docm/docu-exclusion-list.pdf.
- 3. The Sub-fund's weighted carbon, water and waste footprint score is a better than that of the general market index.
- 4. The Sub-fund scrutinizes investment in companies that are in breach of the ILO standards, UNGPs, UNGC or OECD Guidelines for Multinational Enterprises. If a company in the portfolio breaches one of the international guidelines during the investment period, the company will become part of the Enhanced Engagement program. When engagement is deemed highly unlikely to succeed, the company might be excluded directly.
- 5. The Sub-fund's weighted average ESG score is better than that of the general market index.
 - What is the committed minimum rate to reduce the scope of the investments considered prior to the application of that investment strategy?

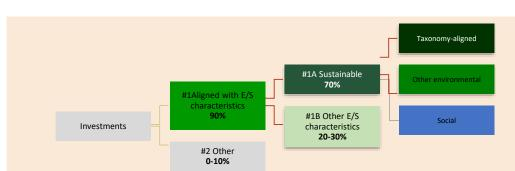
The Sub-Fund does not commit to a minimum rate to reduce the scope of investments prior to the application of the investment strategy.

What is the policy to assess good governance practices of the investee companies?

Robeco has a Good Governance policy to assess governance practices of companies. The policy describes how Robeco determines if and when a company does not follow good governance practices and is therefore excluded from the initial investment universe for Article 8 and 9 products. Robeco's Good Governance policy applies to the Sub-fund and tests on a set of governance criteria that reflect widely recognized industry-established norms and include topics as employee relations, management structure, tax compliance and remuneration. A link to the good governance test is made available in the final section of this document.

What is the asset allocation planned for this financial product?

At least 90% of the investments are aligned with the E/S characteristics of the Sub-fund. The Sub-fund plans to make a minimum of 50% sustainable investments, measured by positive scores via Robeco's SDG Framework. The investments in the category Other, estimated between 0-10%, are mostly in cash and cash equivalents. The planned asset allocation is monitored continuously, and evaluated on a yearly basis.



#1 Aligned with E/S characteristics includes the investments of the financial product used to attain the environmental or social characteristics promoted by the financial product.

#20ther includes the remaining investments of the financial product which are neither aligned with the environmental or social characteristics, nor are qualified as sustainable investments.

The category **#1 Aligned with E/S characteristics** covers:

- The sub-category **#1A Sustainable** covers sustainable investments with environmental or social objectives.
- The sub-category **#1B Other E/S characteristics** covers investments aligned with the environmental or social characteristics that do not qualify as sustainable investments.

Good governance practices include sound management structures, employee relations, remuneration of staff and tax compliance.



Asset allocation describes the share of investments in specific assets.

January 2023 491 / 1075

Taxonomy-aligned activities are expressed as a share of:

- turnover
 reflecting the
 share of revenue
 from green
 activities of
 investee
 companies
- capital
 expenditure
 (CapEx) showing
 the green
 investments made
 by investee
 companies, e.g. for
 a transition to a
 green economy.
- operational expenditure (OpEx) reflecting green operational activities of investee companies.

Enabling activities directly enable other activities to make a substantial contribution to an environmental objective. **Transitional** activities are activities for which low-carbon alternatives are not vet available and among others have greenhouse gas emission levels corresponding to the best performance.

How does the use of derivatives attain the environmental or social characteristics promoted by the financial product?

The Sub-fund does not make use of derivatives to attain the environmental or social characteristics promoted by the financial product. The Sub-fund may make use of derivatives for both hedging, liquidity and efficient portfolio management as well as investment purposes. Exchange traded and over-the-counter derivatives are permitted, including but not limited to futures, swaps, options and currency forwards. Whilst the Subfund may use derivatives both for investment purposes as well as for hedging and efficient portfolio management, it does not utilize derivatives for such purposes outside the intended share of investments allocated to the 'Other' category.

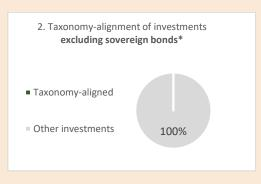
In case the Sub-fund uses derivatives, the underlying shall comply with the investment policy. Where relevant, minimum environmental or social safeguards are taken into account.

To what minimum extent are sustainable investments with an environmental objective aligned with the EU Taxonomy?

0%. The Sub-fund does not intend to make Taxonomy-aligned investments. It cannot be excluded that among the Sub-fund's holdings certain investments are Taxonomy aligned. The Sub-fund will report on Taxonomy-aligned investment in the periodic disclosures. In the future, once data-availability in relation to the EU Taxonomy will improve, Robeco might consider setting a target based on turnover or CAPEX. Robeco currently relies on third-party data, including data in relation to companies that do not disclose on the EU Taxonomy alignment of their activities. EU Taxonomy-alignment data is not yet subject to a review by third parties. The Sub-fund only makes investments in equity and therefore it does not have sovereign exposures. The expected level of alignment with and without sovereign bonds is the same.

The two graphs below show in green the minimum percentage of investments that are aligned with the EU Taxonomy. As there is no appropriate methodology to determine the Taxonomy-alignment of sovereign bonds*, the first graph shows the Taxonomy alignment in relation to all the investments of the financial product including sovereign bonds, while the second graph shows the Taxonomy alignment only in relation to the investments of the financial product other than sovereign bonds.





- * For the purpose of these graphs, 'sovereign bonds' consist of all sovereign exposures
 - What is the minimum share of investments in transitional and enabling activities?

0%.

What is the minimum share of sustainable investments with an environmental objective that are not aligned with the EU Taxonomy?

The Sub-fund intends to make sustainable investments, measured as positive scores via Robeco's SDG Framework. Among those could be investments with environmental objectives that do not qualify as Taxonomy-aligned. The environmental objectives of the Sub-fund are attained by investing in companies that score positively on SDG 12 (Responsible consumption and production), SDG 13 (Climate action), SDG 14 (Life below water), and SDG 15 (Life on land) in Robeco's SDG Framework. While the sum of sustainable investments with an environmental objective and socially sustainable investments always adds up to the Subfund's minimum proportion of 50% sustainable investments, we do not commit to a minimum share of sustainable investments with an environmental objective because the Sub-fund's investment strategy does

January 2023 492 / 1075

are sustainable investments with an environmental objective that do not take into account the criteria for environmentally sustainable economic activities under the EU Taxonomy.

not have a specific environmental investment objective. Therefore, the minimum share of sustainable investments with an environmental objective is 0%.



What is the minimum share of socially sustainable investments?

The Sub-fund intends to make sustainable investments, measured as positive scores via Robeco's SDG Framework. Among those could be investments with social objectives. The social objectives of the Sub-fund are attained by investing in companies that score positively on SDG 1 (No poverty), SDG 2 (Zero hunger), SDG 3 (Good health and well-being), SDG 4 (Quality education), SDG 5 (Gender equality), SDG 6 (Clear water and sanitation), SDG 7 (Affordable and clean energy), SDG 8 (Decent work and economic growth), SDG 9 (Industry, innovation and infrastructure), SDG 10 (Reduced inequalities), SDG 11 (Sustainable cities and communities), SDG 16 (Peace, justice and strong institutions) and SDG 17 (Partnerships for the goals), in Robeco's SDG Framework. While the sum of socially sustainable investments and sustainable investments with an environmental objective always adds up to the Sub-fund's minimum proportion of 50% sustainable investments, we do not commit to a minimum share of socially sustainable investment objective. Therefore, the minimum share of socially sustainable investment objective. Therefore, the minimum share of socially sustainable investments is 0%.



What investments are included under "#2 Other", what is their purpose and are there any minimum environmental or social safeguards?

The type of instruments included under "#2 Other" and their purpose are outlined in Annex I of this Prospectus under the header 'Financial instruments and investment restrictions'. Amongst others, the use of cash, cash equivalents and derivatives is included under "#2 Other". The Sub-fund may make use of derivatives for hedging, liquidity and efficient portfolio management as well as investment purposes (in line with the investment policy). Where relevant, minimum environmental or social safeguards apply to the underlying securities.



Is a specific index designated as a reference benchmark to determine whether this financial product is aligned with the environmental and/or social characteristics that it promotes?

Not applicable

How is the reference benchmark continuously aligned with each of the environmental or social characteristics promoted by the financial product?

Not applicable

How is the alignment of the investment strategy with the methodology of the index ensured on a continuous basis?

Not applicable

How does the designated index differ from a relevant broad market index?

Not applicable

Where can the methodology used for the calculation of the designated index be found?

Not applicable

product attains the environmental or social characteristics that they promote.

Reference

benchmarks are indexes to

measure whether

the financial

January 2023 493 / 1075





Where can I find more product specific information online?

- More product-specific information can be found on the website: https://www.robeco.com/en/funds/
- Robeco's PAI Statement can be accessed via the following link: https://www.robeco.com/docm/docu-robeco-principal-adverse-impact-statement.pdf
- Robeco's Good Governance test can be accessed via the following link: https://www.robeco.com/docm/docu-robeco-good-governance-policy.pdf

January 2023 494 / 1075

Sustainable investment means an investment in an

economic activity

social objective, provided that the investment does not significantly harm any environmental or social objective and that the investee companies

follow good governance practices.

The **EU Taxonomy** is a classification system laid down in Regulation (EU) 2020/852,

establishing a list of environmentally sustainable

economic activities. That Regulation does not lay down a list of socially sustainable economic activities.

investments with an environmental objective might be aligned with the Taxonomy or not.

Sustainable

that contributes to an environmental or

g) Robeco QI Global Momentum Equities

Pre-contractual disclosure for the financial products referred to in Article 8, paragraphs 1, 2 and 2a, of Regulation (EU) 2019/2088 and Article 6, first paragraph, of Regulation (EU) 2020/852

Product name: Robeco QI Global Momentum Equities Legal entity identifier: 213800UIRPLXU9EX9K84

Environmental and/or social characteristics

Does this financial product have a sustainable investment objective?		
Yes	• No	
It will make a minimum of sustainable investments with an environmental objective:% in economic activities that qualify as environmentally sustainable under the EU Taxonomy in economic activities that do not qualify as environmentally sustainable under the EU Taxonomy	 It promotes Environmental/Social (E/S) characteristics and while it does not have as its objective a sustainable investment, it will have a minimum proportion of 50% of sustainable investments with an environmental objective in economic activities that qualify as environmentally sustainable under the EU Taxonomy with an environmental objective in economic activities that do not qualify as environmentally sustainable under the EU Taxonomy with a social objective 	
It will make a minimum of sustainable investments with a social objective:%	It promotes E/S characteristics, but will not make any sustainable investments	

Sustainability indicators measure how the environmental or social characteristics promoted by the financial product are

attained.

What environmental and/or social characteristics are promoted by this financial product?

The Sub-fund has the following E/S characteristics:

- 1. The Sub-fund promotes certain minimum environmental and social safeguards through applying exclusion criteria with regards to products and business practices that Robeco believes are detrimental to society and incompatible with sustainable investment strategies.
- 2. The Sub-fund promotes having a lower environmental footprint than the general market index.
- 3. The Sub-fund promotes adherence to and conducting business activities in accordance with the United Nations Universal Declaration of Human Rights, the International Labor Organization's (ILO) labor standards, the United Nations Guiding Principles for Business and Human Rights (UNGPs), the United

January 2023 495 / 1075

Nations Global Compact (UNGC) and the OECD Guidelines for Multinational Enterprises, by scrutinizing companies that violate these principles.

The Sub-fund's promotes having a weighted average ESG score that is better than that of the general market index.

There is no reference benchmark designated for the purpose of attaining the environmental or social characteristics promoted by the Sub-fund.

What sustainability indicators are used to measure the attainment of each of the environmental or social characteristics promoted by this financial product?

The Sub-fund has the following sustainability indicators:

- The % of investments in securities that are on Robeco's Exclusion list as result of the application of Robeco's Exclusion policy.
- The Sub-fund's weighted carbon, water and waste footprint score compared to the general market
- The number of companies that are in violation of the ILO standards, UNGPs, UNGC or OECD Guidelines for Multinational Enterprises and hence are a part of the Enhanced Engagement program.

The Sub-fund's weighted average ESG score compared to the general market index.

What are the objectives of the sustainable investments that the financial product partially intends to make and how does the sustainable investment contribute to such objectives?

The sustainable investments aim to contribute to the UN Sustainable Development Goals, that have both social and environmental objectives. Robeco uses its proprietary SDG Framework and related SDG scores to determine which issuers constitute a sustainable investment as referred to in art 2(17) SFDR. Positive SDG scores (+1, +2, +3) are regarded as sustainable investments.

How do the sustainable investments that the financial product partially intends to make, not cause significant harm to any environmental or social sustainable investment objective?

The sustainable investments do no significant harm to any environmental or social sustainable investment objective by considering a principal adverse impact and aligning with the OECD Guidelines for Multinational Enterprises and the UN Guiding Principles on Business and Human Rights. In addition, sustainable investments score positively on Robeco's SDG Framework, and therefore do not cause significant harm.

How have the indicators for adverse impacts on sustainability factors been taken into account?

A detailed description of the incorporation of principal adverse impacts is available via Robeco's Principal Adverse Impact Statement published on the Robeco website. In this statement, Robeco sets out its approach to identifying and prioritizing principal adverse impact, and how principal adverse impacts are considered as part of Robeco's investment due diligence process and procedures relating to research and analysis, exclusions and restrictions and/or voting and engagement. For sustainable investments, the PAI indicators have been taken into account by ensuring that the investments do no significant harm to any environmental or social objective. For this purpose, many PAI indicators are either directly or indirectly included in Robeco's SDG Framework to determine whether a company has significant impacts on the SDGs related to the PAI indicators.

How are the sustainable investments aligned with the OECD Guidelines for Multinational Enterprises and the UN Guiding Principles on Business and Human Rights? Details:

The sustainable investments are aligned with the OECD Guidelines for Multinational Enterprises and the UN Guiding Principles on Business and Human Rights via both Robeco's Exclusion Policy as well as Robeco's SDG Framework.

impacts are the most significant negative impacts of investment decisions on sustainability factors relating to environmental, social and employee matters, respect for human rights, anticorruption and antibribery matters.

Principal adverse

January 2023 496 / 1075 Robeco's Exclusion Policy includes an explanation of how Robeco acts in accordance with the International Labor Organization (ILO) standards, United Nations Guiding Principles (UNGPs), United Nations Global Compact (UNGC) Principles and the Organization for Economic Co-operation and Development (OECD) Guidelines for Multinational Enterprises and is guided by these international treaties to assess the behavior of companies. Robeco continuously screens its investments for breaches of these principles. In case of a breach, the company will be excluded or engaged with, and is not considered a sustainable investment. Robeco's SDG Framework screens for breaches on these principles in the final step of the framework. In this step, Robeco checks whether the company concerned has been involved in any controversies. Involvement in any controversy will result in a negative SDG score for the company, meaning it is not a sustainable investment.

The EU Taxonomy sets out a "do not significant harm" principle by which Taxonomy-aligned investments should not significantly harm EU Taxonomy objectives and is accompanied by specific EU criteria.

The "do no significant harm" principle applies only to those investments underlying the financial product that take into account the EU criteria for environmentally sustainable economic activities. The investments underlying the remaining portion of this financial product do not take into account the EU criteria for environmentally sustainable economic activities.

Any other sustainable investments must also not significantly harm any environmental or social objectives.



Does this financial product consider principal adverse impacts on sustainability factors?



Yes, _____

The Sub-fund considers principal adverse impacts on sustainability factors as referred to in Annex I of the SFDR Delegated Act.

Pre-investment, the following principal adverse impacts on sustainability factors are considered:

- o Via the applied normative and activity-based exclusions, the following PAIs are considered:
- Exposure to companies active in the fossil fuel sector (PAI 4, Table 1)
- Violations of the UN Global Compact Principles and Organisation for Economic Cooperation and Development (OECD) Guidelines for Multinational Enterprises (PAI 10, Table 1)
- Activities negatively affecting biodiversity-sensitive areas (PAI 7, Table 1). The consideration of this
 PAI is currently restricted to applying exclusions to palm oil producing companies and for any
 breaches to the UNGC, UNGP and OECD Guidelines for Multinational Enterprises in relation to
 biodiversity.
- Exposure to controversial weapons (anti-personnel mines, cluster munitions, chemical weapons (PAI 14, Table 1)
- o Via the environmental footprint performance targets of the Sub-Fund, the following PAIs are considered:
- Carbon footprint (PAI 2, Table 1)
- Water and waste indicators (PAI 7-9, Table 1). Robeco will use on water and waste footprint until data quality and coverage of the PAIs will improve.

Post-investment, the following principal adverse impacts on sustainability factors are taken into account:

o Via Robeco's entity engagement program, the following PAIs are considered:

January 2023 497 / 1075

- All indicators related to Climate and other environment-related indicators (PAI 1-9, Table 1)
- Violations of the UN Global Compact Principles and Organisation for Economic Cooperation and Development (OECD) Guidelines for Multinational Enterprises (PAI 10, Table 1)
- In addition, based on a yearly review of Robeco's performance on all mandatory and selected voluntary indicators, holdings of the Sub-fund that cause adverse impact might be selected for engagement.

More information is available via Robeco's Principal Adverse Impact Statement, published on Robeco's website. The Sub-fund will periodically report how it has considered the principal adverse impacts of its investments in the Company's annual report, which will be made available each year on or before 30 April at the Sub-fund page highlighted in final section of this document.





What investment strategy does this financial product follow?

Robeco QI Global Momentum Equities is an actively managed fund that invests in stocks in developed and emerging countries across the world. The selection of these stocks is based on a quantitative model as described in the Investment policy strategy paragraph in Appendix I of this Prospectus. The strategy integrates sustainability indicators on a continuous basis as part of the stock selection process. Amongst others, the Sub-fund applies norms-based and activity-based exclusions, Robeco's good governance policy and considers Principal Adverse Impacts in the investment process.

What are the binding elements of the investment strategy used to select the investments to attain each of the environmental or social characteristics promoted by this financial product?

The Sub-fund has the following binding elements:

- The Sub-fund's portfolio complies with Robeco's Exclusion Policy (https://www.robeco.com/docm/docu-exclusion-policy.pdf), that is based on exclusion criteria with regards to products and business practices that Robeco believes are detrimental to society and incompatible with sustainable investment strategies. This means that the Sub-fund has 0% exposure to excluded securities, taking into account a grace period. Information with regards to the effects of the exclusions on the Sub-fund's universe can be found at https://www.robeco.com/docm/docu-exclusion-list.pdf
- The Sub-fund's weighted carbon, water and waste footprint score is a better than that of the general market index.
- 3. The Sub-fund scrutinizes investment in companies that are in breach of the ILO standards, UNGPs, UNGC or OECD Guidelines for Multinational Enterprises. If a company in the portfolio breaches one of the international guidelines during the investment period, the company will become part of the Enhanced Engagement program. When engagement is deemed highly unlikely to succeed, the company might be excluded directly.
- 4. The Sub-fund's weighted average ESG score is better than that of the general market index.
 - What is the committed minimum rate to reduce the scope of the investments considered prior to the application of that investment strategy?

The Sub-Fund does not commit to a minimum rate to reduce the scope of investments prior to the application of the investment strategy.

What is the policy to assess good governance practices of the investee companies?

Robeco has a Good Governance policy to assess governance practices of companies. The policy describes how Robeco determines if and when a company does not follow good governance practices and is therefore excluded from the initial investment universe for Article 8 and 9 products. Robeco's Good Governance policy

The investment strategy guides investment decisions based on factors such as investment objectives and risk tolerance.

Good governance practices include sound management structures, employee relations, remuneration of staff and tax compliance.

January 2023 498 / 1075

applies to the Sub-fund and tests on a set of governance criteria that reflect widely recognized industryestablished norms and include topics as employee relations, management structure, tax compliance and remuneration. A link to the good governance test is made available in the final section of this document.

What is the asset allocation planned for this financial product?

At least 90% of the investments are aligned with the E/S characteristics of the Sub-fund. The Sub-fund plans to make a minimum of 50% sustainable investments, measured by positive scores via Robeco's SDG Framework. The investments in the category Other, estimated between 0-10%, are mostly in cash and cash equivalents. The planned asset allocation is monitored continuously, and evaluated on a yearly basis.



#1 Aligned with E/S characteristics includes the investments of the financial product used to attain the environmental or social characteristics promoted by the financial product.

#20ther includes the remaining investments of the financial product which are neither aligned with the environmental or social characteristics, nor are qualified as sustainable investments.

The category **#1 Aligned with E/S characteristics** covers:

- The sub-category **#1A Sustainable** covers sustainable investments with environmental or social objectives.
- The sub-category **#1B Other E/S characteristics** covers investments aligned with the environmental or social characteristics that do not qualify as sustainable investments.

Taxonomy-aligned activities are expressed as a share

of:

Asset allocation

describes the

specific assets.

share of investments in

- turnover
 reflecting the
 share of revenue
 from green
 activities of
 investee
 companies
- capital
 expenditure
 (CapEx) showing
 the green
 investments made
 by investee
 companies, e.g. for
 a transition to a
 green economy.
- operational expenditure (OpEx) reflecting green operational activities of investee companies.

How does the use of derivatives attain the environmental or social characteristics promoted by the financial product?

The Sub-fund does not make use of derivatives to attain the environmental or social characteristics promoted by the financial product. The Sub-fund may make use of derivatives for both hedging, liquidity and efficient portfolio management as well as investment purposes. Exchange traded and over-the-counter derivatives are permitted, including but not limited to futures, swaps, options and currency forwards. Whilst the Subfund may use derivatives both for investment purposes as well as for hedging and efficient portfolio management, it does not utilize derivatives for such purposes outside the intended share of investments allocated to the 'Other' category.

In case the Sub-fund uses derivatives, the underlying shall comply with the investment policy. Where relevant, minimum environmental or social safeguards are taken into account.


To what minimum extent are sustainable investments with an environmental objective aligned with the EU Taxonomy?

0%. The Sub-fund does not intend to make Taxonomy-aligned investments. It cannot be excluded that among the Sub-fund's holdings certain investments are Taxonomy aligned. The Sub-fund will report on Taxonomy-aligned investment in the periodic disclosures. In the future, once data-availability in relation to the EU Taxonomy will improve, Robeco might consider setting a target based on turnover or CAPEX. Robeco currently relies on third-party data, including data in relation to companies that do not disclose on the EU Taxonomy alignment of their activities. EU Taxonomy-alignment data is not yet subject to a review by third parties. The Sub-fund only makes investments in equity and therefore it does not have sovereign exposures. The expected level of alignment with and without sovereign bonds is the same.

January 2023 499 / 1075

The two graphs below show in green the minimum percentage of investments that are aligned with the EU Taxonomy. As there is no appropriate methodology to determine the Taxonomy-alignment of sovereign bonds*, the first graph shows the Taxonomy alignment in relation to all the investments of the financial product including sovereign bonds, while the second graph shows the Taxonomy alignment only in relation to the investments of the financial product other than sovereign bonds.





- * For the purpose of these graphs, 'sovereign bonds' consist of all sovereign exposures
 - What is the minimum share of investments in transitional and enabling activities?

0%

What is the minimum share of sustainable investments with an environmental objective that are not aligned with the EU Taxonomy?

The Sub-fund intends to make sustainable investments, measured as positive scores via Robeco's SDG Framework. Among those could be investments with environmental objectives that do not qualify as Taxonomy-aligned. The environmental objectives of the Sub-fund are attained by investing in companies that score positively on SDG 12 (Responsible consumption and production), SDG 13 (Climate action), SDG 14 (Life below water), and SDG 15 (Life on land) in Robeco's SDG Framework. While the sum of sustainable investments with an environmental objective and socially sustainable investments always adds up to the Subfund's minimum proportion of 50% sustainable investments, we do not commit to a minimum share of sustainable investments with an environmental objective because the Sub-fund's investment strategy does not have a specific environmental investment objective. Therefore, the minimum share of sustainable investments with an environmental objective is 0%.



What is the minimum share of socially sustainable investments?

The Sub-fund intends to make sustainable investments, measured as positive scores via Robeco's SDG Framework. Among those could be investments with social objectives. The social objectives of the Sub-fund are attained by investing in companies that score positively on SDG 1 (No poverty), SDG 2 (Zero hunger), SDG 3 (Good health and well-being), SDG 4 (Quality education), SDG 5 (Gender equality), SDG 6 (Clear water and sanitation), SDG 7 (Affordable and clean energy), SDG 8 (Decent work and economic growth), SDG 9 (Industry, innovation and infrastructure), SDG 10 (Reduced inequalities), SDG 11 (Sustainable cities and communities), SDG 16 (Peace, justice and strong institutions) and SDG 17 (Partnerships for the goals), in Robeco's SDG Framework. While the sum of socially sustainable investments and sustainable investments with an environmental objective always adds up to the Sub-fund's minimum proportion of 50% sustainable investments, we do not commit to a minimum share of socially sustainable investment objective. Therefore, the minimum share of socially sustainable investment objective. Therefore, the minimum share of socially sustainable investments is 0%.



What investments are included under "#2 Other", what is their purpose and are there any minimum environmental or social safeguards?

The type of instruments included under "#2 Other" and their purpose are outlined in Annex I of this Prospectus under the header 'Financial instruments and investment restrictions'. Amongst others, the use of cash, cash equivalents and derivatives is included under "#2 Other". The Sub-fund may make use of derivatives for hedging, liquidity and efficient portfolio management as well as investment purposes (in line with the investment policy). Where relevant, minimum environmental or social safeguards apply to the underlying securities.

Enabling activities
directly enable
other activities to
make a substantial
contribution to an
environmental
objective.
Transitional
activities are
activities for which
low-carbon
alternatives are not

yet available and

greenhouse gas

emission levels

performance.

the best

corresponding to

among others have

are sustainable investments with an environmental objective that do not take into account the criteria for environmentally sustainable economic activities under the EU Taxonomy.

January 2023 500 / 1075



Reference benchmarks are indexes to measure whether the financial product attains the environmental or social characteristics that they promote. Is a specific index designated as a reference benchmark to determine whether this financial product is aligned with the environmental and/or social characteristics that it promotes?

Not applicable

How is the reference benchmark continuously aligned with each of the environmental or social characteristics promoted by the financial product?

Not applicable

How is the alignment of the investment strategy with the methodology of the index ensured on a continuous basis?

Not applicable

How does the designated index differ from a relevant broad market index?

Not applicable

Where can the methodology used for the calculation of the designated index be found?

Not applicable



Where can I find more product specific information online?

- More product-specific information can be found on the website: https://www.robeco.com/en/funds/
- Robeco's PAI Statement can be accessed via the following link: https://www.robeco.com/docm/docu-robeco-principal-adverse-impact-statement.pdf
- Robeco's Good Governance test can be accessed via the following link: https://www.robeco.com/docm/docu-robeco-good-governance-policy.pdf

January 2023 501 / 1075

Sustainable investment means an investment in an

economic activity

social objective, provided that the investment does not significantly harm any environmental or social objective and that the investee companies

follow good governance practices.

The **EU Taxonomy** is a classification system laid down in Regulation (EU) 2020/852,

establishing a list of environmentally sustainable

economic activities. That Regulation does not lay down a list of socially sustainable economic activities.

investments with an environmental objective might be aligned with the Taxonomy or not.

Sustainable

that contributes to an environmental or

h) Robeco QI Global Developed Sustainable Enhanced Index Equities

Pre-contractual disclosure for the financial products referred to in Article 8, paragraphs 1, 2 and 2a, of Regulation (EU) 2019/2088 and Article 6, first paragraph, of Regulation (EU) 2020/852

Product name: Robeco QI Global Developed Sustainable Enhanced Index Equities Legal entity identifier: 213800XPIJOYMY8KOZ42

Environmental and/or social characteristics

Does this financial product have a sustainable investment objective?		
Yes	• No	
It will make a minimum of sustainable investments with an environmental objective:% in economic activities that qualify as environmentally sustainable under the EU Taxonomy in economic activities that do not qualify as environmentally sustainable under the EU Taxonomy	It promotes Environmental/Social (E/S) characteristics and while it does not have as its objective a sustainable investment, it will have a minimum proportion of 60% of sustainable investments with an environmental objective in economic activities that qualify as environmentally sustainable under the EU Taxonomy with an environmental objective in economic activities that do not qualify as environmentally sustainable under the EU Taxonomy with a social objective	
It will make a minimum of sustainable investments with a social objective:%	It promotes E/S characteristics, but will not make any sustainable investments	



Sustainability indicators measure how the environmental or social characteristics promoted by the financial product are attained.

What environmental and/or social characteristics are promoted by this financial product?

The Sub-fund has the following E/S characteristics:

- 1. The Sub-fund promotes good governance and sustainable corporate practices through proxy voting, which contributes to long-term shareholder value creation. This includes taking an active stance on social and environmental topics through Robeco's proxy voting policy.
- 2. The Sub-fund promotes having a substantially lower environmental footprint than the general
- 3. The Sub-fund promotes certain minimum environmental and social safeguards through applying exclusion criteria with regards to products and business practices that Robeco believes are detrimental to society and incompatible with sustainable investment strategies.

January 2023 502 / 1075



- 4. The Sub-fund promotes adherence to and conducting business activities in accordance with the United Nations Universal Declaration of Human Rights, the International Labor Organization's (ILO) labor standards, the United Nations Guiding Principles for Business and Human Rights (UNGPs), the United Nations Global Compact (UNGC) and the OECD Guidelines for Multinational Enterprises.
- 5. The Sub-fund promotes investment in a portfolio that avoid significant harm to the Sustainable Development Goals (SDGs).
- 6. The Sub-fund has a substantially better weighted average ESG score than the general market index.

There is no reference benchmark designated for the purpose of attaining the environmental or social characteristics promoted by the Sub-fund.

What sustainability indicators are used to measure the attainment of each of the environmental or social characteristics promoted by this financial product?

The Sub-fund has the following sustainability indicators:

- 1. The number of holdings and agenda items voted.
- 2. The Sub-fund's weighted carbon, water and waste footprint score compared to the general market index.
- 3. The % of investments in securities that are on Robeco's Exclusion list as result of the application of Robeco's Exclusion policy.
- 4. The % of holdings that are in violation of the ILO standards, UNGPs, UNGC or OECD Guidelines for Multinational Enterprises.
- 5. The proportion of companies that hold a high or medium negative SDG score (-3 or -2) based on the internally developed SDG Framework.
- 6. The Sub-fund's weighted average ESG score compared to the general market index.
 - What are the objectives of the sustainable investments that the financial product partially intends to make and how does the sustainable investment contribute to such objectives?

The sustainable investments aim to contribute to the UN Sustainable Development Goals, that have both social and environmental objectives. Robeco uses its proprietary SDG Framework and related SDG scores to determine which issuers constitute a sustainable investment as referred to in art 2(17) SFDR. Positive SDG scores (+1, +2, +3) are regarded as sustainable investments.

How do the sustainable investments that the financial product partially intends to make, not cause significant harm to any environmental or social sustainable investment objective?

The sustainable investments do no significant harm to any environmental or social sustainable investment objective by considering a principal adverse impact and aligning with the OECD Guidelines for Multinational Enterprises and the UN Guiding Principles on Business and Human Rights. In addition, sustainable investments score positively on Robeco's SDG Framework, and therefore do not cause significant harm.

How have the indicators for adverse impacts on sustainability factors been taken into account?

A detailed description of the incorporation of principal adverse impacts is available via Robeco's Principal Adverse Impact Statement published on the Robeco website. In this statement, Robeco sets out its approach to identifying and prioritizing principal adverse impact, and how principal adverse impacts are considered as part of Robeco's investment due diligence process and procedures relating to research and analysis, exclusions and restrictions and/or voting and engagement. For sustainable investments, the PAI indicators have been taken into account by ensuring that the investments do no significant harm to any environmental or social objective. For this purpose, many PAI indicators are either directly or indirectly included in Robeco's SDG Framework to determine whether a company has significant impacts on the SDGs related to the PAI indicators.

 How are the sustainable investments aligned with the OECD Guidelines for Multinational Enterprises and the UN Guiding Principles on Business and Human Rights? Details:

January 2023 503 / 1075

The sustainable investments are aligned with the OECD Guidelines for Multinational Enterprises and the UN Guiding Principles on Business and Human Rights via both Robeco's Exclusion Policy as well as Robeco's SDG Framework.

Robeco's Exclusion Policy includes an explanation of how Robeco acts in accordance with the International Labor Organization (ILO) standards, United Nations Guiding Principles (UNGPs), United Nations Global Compact (UNGC) Principles and the Organization for Economic Co-operation and Development (OECD) Guidelines for Multinational Enterprises and is guided by these international treaties to assess the behavior of companies. Robeco continuously screens its investments for breaches of these principles. In case of a breach, the company will be excluded or engaged with, and is not considered a sustainable investment. Robeco's SDG Framework screens for breaches on these principles in the final step of the framework. In this step, Robeco checks whether the company concerned has been involved in any controversies. Involvement in any controversy will result in a negative SDG score for the company, meaning it is not a sustainable investment.

The EU Taxonomy sets out a "do not significant harm" principle by which Taxonomy-aligned investments should not significantly harm EU Taxonomy objectives and is accompanied by specific EU criteria.

The "do no significant harm" principle applies only to those investments underlying the financial product that take into account the EU criteria for environmentally sustainable economic activities. The investments underlying the remaining portion of this financial product do not take into account the EU criteria for environmentally sustainable economic activities.

Any other sustainable investments must also not significantly harm any environmental or social objectives.



Does this financial product consider principal adverse impacts on sustainability factors?



Yes, _____

The Sub-fund considers principal adverse impacts on sustainability factors as referred to in Annex I of the SFDR Delegated Act.

Pre-investment, the following principal adverse impacts on sustainability factors are considered:

- Via the applied normative and activity-based exclusions, the following PAIs are considered:
- Exposure to companies active in the fossil fuel sector (PAI 4, Table 1)
- Violations of the UN Global Compact Principles and Organisation for Economic Cooperation and Development (OECD) Guidelines for Multinational Enterprises (PAI 10, Table 1)
- Activities negatively affecting biodiversity-sensitive areas (PAI 7, Table 1). The consideration of this
 PAI is currently restricted to applying exclusions to palm oil producing companies and for any
 breaches to the UNGC, UNGP and OECD Guidelines for Multinational Enterprises in relation to
 biodiversity.
- Exposure to controversial weapons (anti-personnel mines, cluster munitions, chemical weapons (PAI 14, Table 1)

Principal adverse impacts are the most significant negative impacts of investment decisions on sustainability factors relating to environmental, social and employee matters, respect for human rights, anticorruption and antibribery matters.

January 2023 504 / 1075

- o Via the environmental footprint performance targets of the Sub-Fund, the following PAIs are considered:
- Carbon footprint (PAI 2, Table 1)
- Water and waste indicators (PAI 7-9, Table 1). Robeco will use on water and waste footprint until data quality and coverage of the PAIs will improve.

Post-investment, the following principal adverse impacts on sustainability factors are taken into account:

- Via the application of the voting policy, the following PAIs are considered:
- All indicators related to GHG emissions (PAI 1-6, Table 1)
- Indicators in related to social and employee matters (PAI 10-13, Table 1; PAI 5-8, Table 3)
- o Via Robeco's entity engagement program, the following PAIs are considered:
- All indicators related to Climate and other environment-related indicators (PAI 1-9, Table 1)
- Violations of the UN Global Compact Principles and Organisation for Economic Cooperation and Development (OECD) Guidelines for Multinational Enterprises (PAI 10, Table 1)
- In addition, based on a yearly review of Robeco's performance on all mandatory and selected voluntary indicators, holdings of the Sub-fund that cause adverse impact might be selected for engagement.

More information is available via Robeco's Principal Adverse Impact Statement, published on Robeco's website. The Sub-fund will periodically report how it has considered the principal adverse impacts of its investments in the Company's annual report, which will be made available each year on or before 30 April at the Sub-fund page highlighted in final section of this document.





What investment strategy does this financial product follow?

Robeco QI Global Developed Sustainable Enhanced Index Equities is an actively managed fund that invests in stocks of companies in developed markets. The selection of these stocks is based on a quantitative model as described in the Investment policy strategy paragraph in Appendix I of this Prospectus. The strategy integrates sustainability indicators on a continuous basis as part of the stock selection process. Amongst others, the Sub-fund applies norms-based and activity-based exclusions, Robeco's good governance policy and considers Principal Adverse Impacts in the investment process.

What are the binding elements of the investment strategy used to select the investments to attain each of the environmental or social characteristics promoted by this financial product?

The Sub-fund has the following binding elements:

1. All equity holdings have a granted right to vote and Robeco exerts that right by voting according to Robeco's Proxy Voting Policy, unless impediments occur (e.g. share blocking). Robeco's Proxy Voting Policy can be found at https://www.robeco.com/docm/docu-robeco-stewardship-policy.pdf.

The investment strategy guides investment decisions based on factors such as investment objectives and risk tolerance.

January 2023 505 / 1075

- 2. The Sub-fund's weighted water and waste footprint score is at least 20% better than that of the general market index. The Sub-fund's weighted carbon footprint score is at least 30% better than that of the general market index.
- 3. Sub-fund's portfolio complies with Robeco's (https://www.robeco.com/docm/docu-exclusion-policy.pdf), that is based on exclusion criteria with regards to products and business practices that Robeco believes are detrimental to society and incompatible with sustainable investment strategies. This means that the Sub-fund has 0% exposure to excluded securities, taking into account a grace period. Information with regards to the exclusions on the Sub-fund's universe can be https://www.robeco.com/docm/docu-exclusion-list.pdf.
- 4. The Sub-fund avoids investment in companies that are in breach of the ILO standards, UNGPs, UNGC or OECD Guidelines for Multinational Enterprises. Companies that breach the international norms will be excluded from the investment universe.
- 5. The Sub-fund excludes all high or medium negative SDG scores (-3 or -2) based on the internally developed SDG Framework.
- 6. The Sub-fund's weighted average ESG score is at least 10% better than that of the general market index.
 - What is the committed minimum rate to reduce the scope of the investments considered prior to the application of that investment strategy?

The Sub-Fund does not commit to a minimum rate to reduce the scope of investments prior to the application of the investment strategy.

What is the policy to assess good governance practices of the investee companies?

Robeco has a Good Governance policy to assess governance practices of companies. The policy describes how Robeco determines if and when a company does not follow good governance practices and is therefore excluded from the initial investment universe for Article 8 and 9 products. Robeco's Good Governance policy applies to the Sub-fund and tests on a set of governance criteria that reflect widely recognized industry-established norms and include topics as employee relations, management structure, tax compliance and remuneration. A link to the good governance test is made available in the final section of this document.

What is the asset allocation planned for this financial product?

At least 90% of the investments are aligned with the E/S characteristics of the Sub-fund. The Sub-fund plans to make a minimum of 60% sustainable investments, measured by positive scores via Robeco's SDG Framework. The investments in the category Other, estimated between 0-10%, are mostly in cash and cash equivalents. The planned asset allocation is monitored continuously, and evaluated on a yearly basis.

Good governance practices include sound management structures, employee relations, remuneration of staff and tax compliance.



Asset allocation describes the share of investments in specific assets.

January 2023 506 / 1075



#1 Aligned with E/S characteristics includes the investments of the financial product used to attain the environmental or social characteristics promoted by the financial product.

#20ther includes the remaining investments of the financial product which are neither aligned with the environmental or social characteristics, nor are qualified as sustainable investments.

The category **#1 Aligned with E/S characteristics** covers:

- The sub-category **#1A Sustainable** covers sustainable investments with environmental or social objectives.
- The sub-category **#1B Other E/S characteristics** covers investments aligned with the environmental or social characteristics that do not qualify as sustainable investments.

Taxonomy-aligned activities are expressed as a share of:

- turnover
 reflecting the
 share of revenue
 from green
 activities of
 investee
 companies
- capital
 expenditure
 (CapEx) showing
 the green
 investments made
 by investee
 companies, e.g. for
 a transition to a
 green economy.
- operational expenditure (OpEx) reflecting green operational activities of investee companies.

How does the use of derivatives attain the environmental or social characteristics promoted by the financial product?

The Sub-fund does not make use of derivatives to attain the environmental or social characteristics promoted by the financial product. The Sub-fund may make use of derivatives for both hedging, liquidity and efficient portfolio management as well as investment purposes. Exchange traded and over-the-counter derivatives are permitted, including but not limited to futures, swaps, options and currency forwards. Whilst the Subfund may use derivatives both for investment purposes as well as for hedging and efficient portfolio management, it does not utilize derivatives for such purposes outside the intended share of investments allocated to the 'Other' category.


In case the Sub-fund uses derivatives, the underlying shall comply with the investment policy. Where relevant, minimum environmental or social safeguards are taken into account.


To what minimum extent are sustainable investments with an environmental objective aligned with the EU Taxonomy?

0%. The Sub-fund does not intend to make Taxonomy-aligned investments. It cannot be excluded that among the Sub-fund's holdings certain investments are Taxonomy aligned. The Sub-fund will report on Taxonomy-aligned investment in the periodic disclosures. In the future, once data-availability in relation to the EU Taxonomy will improve, Robeco might consider setting a target based on turnover or CAPEX. Robeco currently relies on third-party data, including data in relation to companies that do not disclose on the EU Taxonomy alignment of their activities. EU Taxonomy-alignment data is not yet subject to a review by third parties. The Sub-fund only makes investments in equity and therefore it does not have sovereign exposures. The expected level of alignment with and without sovereign bonds is the same.

January 2023 507 / 1075

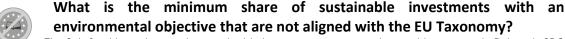
The two graphs below show in green the minimum percentage of investments that are aligned with the EU Taxonomy. As there is no appropriate methodology to determine the Taxonomy-alignment of sovereign bonds*, the first graph shows the Taxonomy alignment in relation to all the investments of the financial product including sovereign bonds, while the second graph shows the Taxonomy alignment only in relation to the investments of the financial product other than sovereign bonds.





- * For the purpose of these graphs, 'sovereign bonds' consist of all sovereign exposures
- What is the minimum share of investments in transitional and enabling activities?

0%



The Sub-fund intends to make sustainable investments, measured as positive scores via Robeco's SDG Framework. Among those could be investments with environmental objectives that do not qualify as Taxonomy-aligned. The environmental objectives of the Sub-fund are attained by investing in companies that score positively on SDG 12 (Responsible consumption and production), SDG 13 (Climate action), SDG 14 (Life below water), and SDG 15 (Life on land) in Robeco's SDG Framework. While the sum of sustainable investments with an environmental objective and socially sustainable investments always adds up to the Subfund's minimum proportion of 60% sustainable investments, we do not commit to a minimum share of sustainable investments with an environmental objective because the Sub-fund's investment strategy does not have a specific environmental investment objective. Therefore, the minimum share of sustainable investments with an environmental objective is 0%.



What is the minimum share of socially sustainable investments?

The Sub-fund intends to make sustainable investments, measured as positive scores via Robeco's SDG Framework. Among those could be investments with social objectives. The social objectives of the Sub-fund are attained by investing in companies that score positively on SDG 1 (No poverty), SDG 2 (Zero hunger), SDG 3 (Good health and well-being), SDG 4 (Quality education), SDG 5 (Gender equality), SDG 6 (Clear water and sanitation), SDG 7 (Affordable and clean energy), SDG 8 (Decent work and economic growth), SDG 9 (Industry, innovation and infrastructure), SDG 10 (Reduced inequalities), SDG 11 (Sustainable cities and communities), SDG 16 (Peace, justice and strong institutions) and SDG 17 (Partnerships for the goals), in Robeco's SDG Framework. While the sum of socially sustainable investments and sustainable investments with an environmental objective always adds up to the Sub-fund's minimum proportion of 60% sustainable investments, we do not commit to a minimum share of socially sustainable investment objective. Therefore, the minimum share of socially sustainable investment objective. Therefore, the minimum share of socially sustainable investments is 0%.



What investments are included under "#2 Other", what is their purpose and are there any minimum environmental or social safeguards?

The type of instruments included under "#2 Other" and their purpose are outlined in Annex I of this Prospectus under the header 'Financial instruments and investment restrictions'. Amongst others, the use of cash, cash equivalents and derivatives is included under "#2 Other". The Sub-fund may make use of derivatives for hedging, liquidity and efficient portfolio management as well as investment purposes (in line with the investment policy). Where relevant, minimum environmental or social safeguards apply to the underlying securities.

Enabling activities directly enable other activities to make a substantial contribution to an environmental objective. **Transitional** activities are activities for which low-carbon alternatives are not vet available and among others have greenhouse gas emission levels corresponding to the best performance.

are sustainable investments with an environmental objective that do not take into account the criteria for environmentally sustainable economic activities under the EU Taxonomy.

January 2023 508 / 1075



Reference

benchmarks are indexes to

measure whether

environmental or

characteristics that they promote.

the financial product attains the

social

Is a specific index designated as a reference benchmark to determine whether this financial product is aligned with the environmental and/or social characteristics that it promotes?

Not applicable

How is the reference benchmark continuously aligned with each of the environmental or social characteristics promoted by the financial product?

Not applicable

How is the alignment of the investment strategy with the methodology of the index ensured on a continuous basis?

Not applicable

How does the designated index differ from a relevant broad market index?

Not applicable

Where can the methodology used for the calculation of the designated index be found?

Not applicable



Where can I find more product specific information online?

- More product-specific information can be found on the website: https://www.robeco.com/en/funds/
- Robeco's PAI Statement can be accessed via the following link: https://www.robeco.com/docm/docu-robeco-principal-adverse-impact-statement.pdf
- o Robeco's Good Governance test can be accessed via the following link: https://www.robeco.com/docm/docu-robeco-good-governance-policy.pdf

January 2023 509 / 1075

i) Robeco QI Emerging Markets Enhanced Index Equities

Pre-contractual disclosure for the financial products referred to in Article 8, paragraphs 1, 2 and 2a, of Regulation (EU) 2019/2088 and Article 6, first paragraph, of Regulation (EU) 2020/852

Product name: Robeco QI Emerging Markets Enhanced Index Equities

Legal entity identifier: 213800STP25QHMJ2GM65

Environmental and/or social characteristics

Does this financial product have a susta	ainable investment objective?	
• • Yes	● ○ 🗶 No	
It will make a minimum of sustainable investments with an environmental objective:% in economic activities that qualify as environmentally sustainable under the EU Taxonomy in economic activities that do not qualify as environmentally sustainable under the EU Taxonomy	It promotes Environmental/Social (E/S) characteristics and while it does not have as its objective a sustainable investment, it will have a minimum proportion of 50% of sustainable investments with an environmental objective in economic activities that qualify as environmentally sustainable under the EU Taxonomy with an environmental objective in economic activities that do not qualify as environmentally sustainable under the EU Taxonomy with a social objective	
It will make a minimum of sustainable investments with a social objective:%	It promotes E/S characteristics, but will not make any sustainable investments	

system laid down in Regulation (EU) 2020/852, establishing a list of environmentally sustainable economic activities. That Regulation does not lay down a list of socially sustainable economic activities. Sustainable investments with an environmental objective might be aligned with the

Taxonomy or not.

The **EU Taxonomy** is a classification

Sustainable investment means an investment in an

economic activity

social objective, provided that the investment does not significantly harm any environmental or social objective and that the investee companies

follow good governance practices.

that contributes to an environmental or



What environmental and/or social characteristics are promoted by this financial product?

The Sub-fund has the following E/S characteristics:

- 1. The Sub-fund promotes good governance and sustainable corporate practices through proxy voting, which contributes to long-term shareholder value creation. This includes taking an active stance on social and environmental topics through Robeco's proxy voting policy.
- 2. The Sub-fund promotes certain minimum environmental and social safeguards through applying exclusion criteria with regards to products and business practices that Robeco believes are detrimental to society and incompatible with sustainable investment strategies.
- 3. The Sub-fund promotes having a lower environmental footprint than the general market index.

Sustainability indicators measure how the environmental or social characteristics promoted by the financial product are

attained.

January 2023 510 / 1075

- 4. The Sub-fund promotes adherence to and conducting business activities in accordance with the United Nations Universal Declaration of Human Rights, the International Labor Organization's (ILO) labor standards, the United Nations Guiding Principles for Business and Human Rights (UNGPs), the United Nations Global Compact (UNGC) and the OECD Guidelines for Multinational Enterprises, by scrutinizing companies that violate these principles.
- 5. The Sub-fund's promotes having a weighted average ESG score that is better than that of the general market index.

There is no reference benchmark designated for the purpose of attaining the environmental or social characteristics promoted by the Sub-fund.

What sustainability indicators are used to measure the attainment of each of the environmental or social characteristics promoted by this financial product?

The Sub-fund has the following sustainability indicators:

- 1. The number of holdings and agenda items voted.
- 2. The % of investments in securities that are on Robeco's Exclusion list as result of the application of Robeco's Exclusion policy.
- 3. The Sub-fund's weighted carbon, water and waste footprint score compared to the general market index
- 4. The number of companies that are in violation of the ILO standards, UNGPs, UNGC or OECD Guidelines for Multinational Enterprises and hence are a part of the Enhanced Engagement program.
- **5.** The Sub-fund's weighted average ESG score compared to the general market index.
 - What are the objectives of the sustainable investments that the financial product partially intends to make and how does the sustainable investment contribute to such objectives?

The sustainable investments aim to contribute to the UN Sustainable Development Goals, that have both social and environmental objectives. Robeco uses its proprietary SDG Framework and related SDG scores to determine which issuers constitute a sustainable investment as referred to in art 2(17) SFDR. Positive SDG scores (+1, +2, +3) are regarded as sustainable investments.

How do the sustainable investments that the financial product partially intends to make, not cause significant harm to any environmental or social sustainable investment objective?

The sustainable investments do no significant harm to any environmental or social sustainable investment objective by considering a principal adverse impact and aligning with the OECD Guidelines for Multinational Enterprises and the UN Guiding Principles on Business and Human Rights. In addition, sustainable investments score positively on Robeco's SDG Framework, and therefore do not cause significant harm.

How have the indicators for adverse impacts on sustainability factors been taken into account?

A detailed description of the incorporation of principal adverse impacts is available via Robeco's Principal Adverse Impact Statement published on the Robeco website. In this statement, Robeco sets out its approach to identifying and prioritizing principal adverse impact, and how principal adverse impacts are considered as part of Robeco's investment due diligence process and procedures relating to research and analysis, exclusions and restrictions and/or voting and engagement. For sustainable investments, the PAI indicators have been taken into account by ensuring that the investments do no significant harm to any environmental or social objective. For this purpose, many PAI indicators are either directly or indirectly included in Robeco's SDG Framework to determine whether a company has significant impacts on the SDGs related to the PAI indicators.

— How are the sustainable investments aligned with the OECD Guidelines for Multinational Enterprises and the UN Guiding Principles on Business and Human Rights? Details:

January 2023 511 / 1075

The sustainable investments are aligned with the OECD Guidelines for Multinational Enterprises and the UN Guiding Principles on Business and Human Rights via both Robeco's Exclusion Policy as well as Robeco's SDG Framework.

Robeco's Exclusion Policy includes an explanation of how Robeco acts in accordance with the International Labor Organization (ILO) standards, United Nations Guiding Principles (UNGPs), United Nations Global Compact (UNGC) Principles and the Organization for Economic Co-operation and Development (OECD) Guidelines for Multinational Enterprises and is guided by these international treaties to assess the behavior of companies. Robeco continuously screens its investments for breaches of these principles. In case of a breach, the company will be excluded or engaged with, and is not considered a sustainable investment. Robeco's SDG Framework screens for breaches on these principles in the final step of the framework. In this step, Robeco checks whether the company concerned has been involved in any controversies. Involvement in any controversy will result in a negative SDG score for the company, meaning it is not a sustainable investment.

The EU Taxonomy sets out a "do not significant harm" principle by which Taxonomy-aligned investments should not significantly harm EU Taxonomy objectives and is accompanied by specific EU criteria.

The "do no significant harm" principle applies only to those investments underlying the financial product that take into account the EU criteria for environmentally sustainable economic activities. The investments underlying the remaining portion of this financial product do not take into account the EU criteria for environmentally sustainable economic activities.

Any other sustainable investments must also not significantly harm any environmental or social objectives.



Does this financial product consider principal adverse impacts on sustainability factors?

×

Yes,

The Sub-fund considers principal adverse impacts on sustainability factors as referred to in Annex I of the SFDR Delegated Act.

Pre-investment, the following principal adverse impacts on sustainability factors are considered:

- o Via the applied normative and activity-based exclusions, the following PAIs are considered:
- Exposure to companies active in the fossil fuel sector (PAI 4, Table 1)
- Violations of the UN Global Compact Principles and Organisation for Economic Cooperation and Development (OECD) Guidelines for Multinational Enterprises (PAI 10, Table 1)
- Activities negatively affecting biodiversity-sensitive areas (PAI 7, Table 1). The consideration of this
 PAI is currently restricted to applying exclusions to palm oil producing companies and for any
 breaches to the UNGC, UNGP and OECD Guidelines for Multinational Enterprises in relation to
 biodiversity.
- Exposure to controversial weapons (anti-personnel mines, cluster munitions, chemical weapons (PAI 14, Table 1)
- Via the environmental footprint performance targets of the Sub-Fund, the following PAIs are considered:
- Carbon footprint (PAI 2, Table 1)
- Water and waste indicators (PAI 7-9, Table 1). Robeco will use on water and waste footprint until data quality and coverage of the PAIs will improve.

Principal adverse impacts are the most significant negative impacts of investment decisions on sustainability factors relating to environmental, social and employee matters, respect for human rights, anticorruption and antibribery matters.

January 2023 512 / 1075

Post-investment, the following principal adverse impacts on sustainability factors are taken into account:

- o Via the application of the voting policy, the following PAIs are considered:
- All indicators related to GHG emissions (PAI 1-6, Table 1)
- Indicators in related to social and employee matters (PAI 10-13, Table 1; PAI 5-8, Table 3)
- o Via Robeco's entity engagement program, the following PAIs are considered:
- All indicators related to Climate and other environment-related indicators (PAI 1-9, Table 1)
- Violations of the UN Global Compact Principles and Organisation for Economic Cooperation and Development (OECD) Guidelines for Multinational Enterprises (PAI 10, Table 1)
- In addition, based on a yearly review of Robeco's performance on all mandatory and selected voluntary indicators, holdings of the Sub-fund that cause adverse impact might be selected for engagement.

More information is available via Robeco's Principal Adverse Impact Statement, published on Robeco's website. The Sub-fund will periodically report how it has considered the principal adverse impacts of its investments in the Company's annual report, which will be made available each year on or before 30 April at the Sub-fund page highlighted in final section of this document.



What investment strategy does this financial product follow?

Robeco QI Emerging Markets Enhanced Index Equities is an actively managed fund that invests in stocks of companies in emerging markets. The selection of these stocks is based on a quantitative model as described in the Investment policy strategy paragraph in Appendix I of this Prospectus. Conservative refers to the focus on equities that show a lower expected volatility than average global equity. The strategy integrates sustainability indicators on a continuous basis as part of the stock selection process. Amongst others, the Sub-fund applies norms-based and activity-based exclusions, Robeco's good governance policy and considers Principal Adverse Impacts in the investment process.

What are the binding elements of the investment strategy used to select the investments to attain each of the environmental or social characteristics promoted by this financial product?

The Sub-fund has the following binding elements:

- 1. All equity holdings have a granted right to vote and Robeco exerts that right by voting according to Robeco's Proxy Voting Policy, unless impediments occur (e.g. share blocking). Robeco's Proxy Voting Policy can be found at https://www.robeco.com/docm/docu-robeco-stewardship-policy.pdf.
- The Sub-fund's portfolio Robeco's Exclusion 2. complies with Policy (https://www.robeco.com/docm/docu-exclusion-policy.pdf), that is based on exclusion criteria with regards to products and business practices that Robeco believes are detrimental to society and incompatible with sustainable investment strategies. This means that the Sub-fund has 0% exposure to excluded securities, taking into account a grace period. Information with regards to the Sub-fund's effects of the exclusions on the universe can be found https://www.robeco.com/docm/docu-exclusion-list.pdf
- 3. The Sub-fund's weighted carbon, water and waste footprint score is a better than that of the general market index.
- 4. The Sub-fund scrutinizes investment in companies that are in breach of the ILO standards, UNGPs, UNGC or OECD Guidelines for Multinational Enterprises. If a company in the portfolio breaches one of the international guidelines during the investment period, the company will become part of the Enhanced Engagement program. When engagement is deemed highly unlikely to succeed, the company might be excluded directly.
- 5. The Sub-fund's weighted average ESG score is better than that of the general market index.



The investment strategy guides investment decisions based on factors such as investment objectives and risk tolerance.

January 2023 513 / 1075

514 / 1075

What is the committed minimum rate to reduce the scope of the investments considered prior to the application of that investment strategy?

The Sub-Fund does not commit to a minimum rate to reduce the scope of investments prior to the application of the investment strategy.

What is the policy to assess good governance practices of the investee companies?

Robeco has a Good Governance policy to assess governance practices of companies. The policy describes how Robeco determines if and when a company does not follow good governance practices and is therefore excluded from the initial investment universe for Article 8 and 9 products. Robeco's Good Governance policy applies to the Sub-fund and tests on a set of governance criteria that reflect widely recognized industry-established norms and include topics as employee relations, management structure, tax compliance and remuneration. A link to the good governance test is made available in the final section of this document.

What is the asset allocation planned for this financial product?

At least 90% of the investments are aligned with the E/S characteristics of the Sub-fund. The Sub-fund plans to make a minimum of 50% sustainable investments, measured by positive scores via Robeco's SDG Framework. The investments in the category Other, estimated between 0-10%, are mostly in cash and cash equivalents. The planned asset allocation is monitored continuously, and evaluated on a yearly basis.



#1 Aligned with E/S characteristics includes the investments of the financial product used to attain the environmental or social characteristics promoted by the financial product.

#20ther includes the remaining investments of the financial product which are neither aligned with the environmental or social characteristics, nor are qualified as sustainable investments.

The category **#1 Aligned with E/S characteristics** covers:

- The sub-category **#1A Sustainable** covers sustainable investments with environmental or social objectives.
- The sub-category **#1B Other E/S characteristics** covers investments aligned with the environmental or social characteristics that do not qualify as sustainable investments.

How does the use of derivatives attain the environmental or social characteristics promoted by the financial product?

The Sub-fund does not make use of derivatives to attain the environmental or social characteristics promoted by the financial product. The Sub-fund may make use of derivatives for both hedging, liquidity and efficient portfolio management as well as investment purposes. Exchange traded and over-the-counter derivatives are permitted, including but not limited to futures, swaps, options and currency forwards. Whilst the Subfund may use derivatives both for investment purposes as well as for hedging and efficient portfolio management, it does not utilize derivatives for such purposes outside the intended share of investments allocated to the 'Other' category.

In case the Sub-fund uses derivatives, the underlying shall comply with the investment policy. Where relevant, minimum environmental or social safeguards are taken into account.

Good governance practices include sound management structures, employee relations, remuneration of staff and tax compliance.



Asset allocation describes the share of investments in specific assets.

Taxonomy-aligned activities are expressed as a share of:

- turnover
 reflecting the
 share of revenue
 from green
 activities of
 investee
 companies
- capital
 expenditure
 (CapEx) showing
 the green
 investments made
 by investee
 companies, e.g. for
 a transition to a
 green economy.
- operational expenditure (OpEx) reflecting green operational activities of investee companies.


January 2023



To what minimum extent are sustainable investments with an environmental objective aligned with the EU Taxonomy?

O%. The Sub-fund does not intend to make Taxonomy-aligned investments. It cannot be excluded that among the Sub-fund's holdings certain investments are Taxonomy aligned. The Sub-fund will report on Taxonomy-aligned investment in the periodic disclosures. In the future, once data-availability in relation to the EU Taxonomy will improve, Robeco might consider setting a target based on turnover or CAPEX. Robeco currently relies on third-party data, including data in relation to companies that do not disclose on the EU Taxonomy alignment of their activities. EU Taxonomy-alignment data is not yet subject to a review by third parties. The Sub-fund only makes investments in equity and therefore it does not have sovereign exposures. The expected level of alignment with and without sovereign bonds is the same.

The two graphs below show in green the minimum percentage of investments that are aligned with the EU Taxonomy. As there is no appropriate methodology to determine the Taxonomy-alignment of sovereign bonds*, the first graph shows the Taxonomy alignment in relation to all the investments of the financial product including sovereign bonds, while the second graph shows the Taxonomy alignment only in relation to the investments of the financial product other than sovereign bonds.





- For the purpose of these graphs, 'sovereign bonds' consist of all sovereign exposures
 - What is the minimum share of investments in transitional and enabling activities?

0%..



What is the minimum share of sustainable investments with an environmental objective that are not aligned with the EU Taxonomy?

The Sub-fund intends to make sustainable investments, measured as positive scores via Robeco's SDG Framework. Among those could be investments with environmental objectives that do not qualify as Taxonomy-aligned. The environmental objectives of the Sub-fund are attained by investing in companies that score positively on SDG 12 (Responsible consumption and production), SDG 13 (Climate action), SDG 14 (Life below water), and SDG 15 (Life on land) in Robeco's SDG Framework. While the sum of sustainable investments with an environmental objective and socially sustainable investments always adds up to the Subfund's minimum proportion of 50% sustainable investments, we do not commit to a minimum share of sustainable investments with an environmental objective because the Sub-fund's investment strategy does not have a specific environmental investment objective. Therefore, the minimum share of sustainable investments with an environmental objective is 0%.



What is the minimum share of socially sustainable investments?

The Sub-fund intends to make sustainable investments, measured as positive scores via Robeco's SDG Framework. Among those could be investments with social objectives. The social objectives of the Sub-fund are attained by investing in companies that score positively on SDG 1 (No poverty), SDG 2 (Zero hunger), SDG 3 (Good health and well-being), SDG 4 (Quality education), SDG 5 (Gender equality), SDG 6 (Clear water and sanitation), SDG 7 (Affordable and clean energy), SDG 8 (Decent work and economic growth), SDG 9 (Industry, innovation and infrastructure), SDG 10 (Reduced inequalities), SDG 11 (Sustainable cities and communities), SDG 16 (Peace, justice and strong institutions) and SDG 17 (Partnerships for the goals), in Robeco's SDG Framework. While the sum of socially sustainable investments and sustainable investments

other activities to make a substantial contribution to an environmental objective.

Transitional activities are activities for which low-carbon alternatives are not yet available and among others have greenhouse gas emission levels corresponding to

the best

performance.

Enabling activities

directly enable

are sustainable investments with an environmental objective that do not take into account the criteria for environmentally sustainable economic activities under the EU Taxonomy.

January 2023 515 / 1075

with an environmental objective always adds up to the Sub-fund's minimum proportion of 50% sustainable investments, we do not commit to a minimum share of socially sustainable investments because the Sub-fund's investment strategy does not have a specific socially sustainable investment objective. Therefore, the minimum share of socially sustainable investments is 0%.



What investments are included under "#2 Other", what is their purpose and are there any minimum environmental or social safeguards?

The type of instruments included under "#2 Other" and their purpose are outlined in Annex I of this Prospectus under the header 'Financial instruments and investment restrictions'. Amongst others, the use of cash, cash equivalents and derivatives is included under "#2 Other". The Sub-fund may make use of derivatives for hedging, liquidity and efficient portfolio management as well as investment purposes (in line with the investment policy). Where relevant, minimum environmental or social safeguards apply to the underlying securities.



Reference benchmarks are

indexes to measure whether

the financial

social

product attains the environmental or

characteristics that

they promote.

Is a specific index designated as a reference benchmark to determine whether this financial product is aligned with the environmental and/or social characteristics that it promotes?

Not applicable

How is the reference benchmark continuously aligned with each of the environmental or social characteristics promoted by the financial product?

Not applicable

How is the alignment of the investment strategy with the methodology of the index ensured on a continuous basis?

Not applicable

How does the designated index differ from a relevant broad market index?

Not applicable

Where can the methodology used for the calculation of the designated index be found?

Not applicable



Where can I find more product specific information online?

- More product-specific information can be found on the website: https://www.robeco.com/en/funds/
- Robeco's PAI Statement can be accessed via the following link: https://www.robeco.com/docm/docu-robeco-principal-adverse-impact-statement.pdf
- Robeco's Good Governance test can be accessed via the following link: https://www.robeco.com/docm/docu-robeco-good-governance-policy.pdf

January 2023 516 / 1075

Sustainable investment means an investment in an

economic activity

social objective, provided that the investment does not significantly harm any environmental or social objective and that the investee companies

follow good governance practices.

The **EU Taxonomy** is a classification system laid down in Regulation (EU) 2020/852,

establishing a list of environmentally sustainable

economic activities. That Regulation does not lay down a list of socially sustainable economic activities.

investments with an environmental objective might be aligned with the Taxonomy or not.

Sustainable

that contributes to an environmental or

j) Robeco QI Emerging Conservative Equities

Pre-contractual disclosure for the financial products referred to in Article 8, paragraphs 1, 2 and 2a, of Regulation (EU) 2019/2088 and Article 6, first paragraph, of Regulation (EU) 2020/852

Product name: Robeco QI Emerging Conservative Equities

Legal entity identifier: 213800KLJOYPGHWQQA07

Environmental and/or social characteristics

Does this financial product have a sustainable investment objective?		
Yes	• No	
It will make a minimum of sustainable investments with an environmental objective:% in economic activities that qualify as environmentally sustainable under the EU Taxonomy in economic activities that do not qualify as environmentally sustainable under the EU Taxonomy	It promotes Environmental/Social (E/S) characteristics and while it does not have as its objective a sustainable investment, it will have a minimum proportion of 50% of sustainable investments with an environmental objective in economic activities that qualify as environmentally sustainable under the EU Taxonomy with an environmental objective in economic activities that do not qualify as environmentally sustainable under the EU Taxonomy with a social objective	
It will make a minimum of sustainable investments with a social objective:%	It promotes E/S characteristics, but will not make any sustainable investments	



Sustainability indicators measure how the environmental or social characteristics promoted by the financial product are

attained.

What environmental and/or social characteristics are promoted by this financial product?

The Sub-fund has the following E/S characteristics:

- 1. The Sub-fund promotes good governance and sustainable corporate practices through proxy voting, which contributes to long-term shareholder value creation. This includes taking an active stance on social and environmental topics through Robeco's proxy voting policy.
- 2. The Sub-fund promotes certain minimum environmental and social safeguards through applying exclusion criteria with regards to products and business practices that Robeco believes are detrimental to society and incompatible with sustainable investment strategies.
- 3. The Sub-fund promotes having a lower environmental footprint than the general market index.

January 2023 517 / 1075



- 4. The Sub-fund promotes adherence to and conducting business activities in accordance with the United Nations Universal Declaration of Human Rights, the International Labor Organization's (ILO) labor standards, the United Nations Guiding Principles for Business and Human Rights (UNGPs), the United Nations Global Compact (UNGC) and the OECD Guidelines for Multinational Enterprises, by scrutinizing companies that violate these principles.
- 5. The Sub-fund's promotes having a weighted average ESG score that is better than that of the general market index.

There is no reference benchmark designated for the purpose of attaining the environmental or social characteristics promoted by the Sub-fund.

What sustainability indicators are used to measure the attainment of each of the environmental or social characteristics promoted by this financial product?

The Sub-fund has the following sustainability indicators:

- 1. The number of holdings and agenda items voted.
- 2. The % of investments in securities that are on Robeco's Exclusion list as result of the application of Robeco's Exclusion policy.
- 3. The Sub-fund's weighted carbon, water and waste footprint score compared to the general market index
- 4. The number of companies that are in violation of the ILO standards, UNGPs, UNGC or OECD Guidelines for Multinational Enterprises and hence are a part of the Enhanced Engagement program.

The Sub-fund's weighted average ESG score compared to the general market index.

What are the objectives of the sustainable investments that the financial product partially intends to make and how does the sustainable investment contribute to such objectives?

The sustainable investments aim to contribute to the UN Sustainable Development Goals, that have both social and environmental objectives. Robeco uses its proprietary SDG Framework and related SDG scores to determine which issuers constitute a sustainable investment as referred to in art 2(17) SFDR. Positive SDG scores (+1, +2, +3) are regarded as sustainable investments.

How do the sustainable investments that the financial product partially intends to make, not cause significant harm to any environmental or social sustainable investment objective?

The sustainable investments do no significant harm to any environmental or social sustainable investment objective by considering a principal adverse impact and aligning with the OECD Guidelines for Multinational Enterprises and the UN Guiding Principles on Business and Human Rights. In addition, sustainable investments score positively on Robeco's SDG Framework, and therefore do not cause significant harm.

How have the indicators for adverse impacts on sustainability factors been taken into account?

A detailed description of the incorporation of principal adverse impacts is available via Robeco's Principal Adverse Impact Statement published on the Robeco website. In this statement, Robeco sets out its approach to identifying and prioritizing principal adverse impact, and how principal adverse impacts are considered as part of Robeco's investment due diligence process and procedures relating to research and analysis, exclusions and restrictions and/or voting and engagement. For sustainable investments, the PAI indicators have been taken into account by ensuring that the investments do no significant harm to any environmental or social objective. For this purpose, many PAI indicators are either directly or indirectly included in Robeco's SDG Framework to determine whether a company has significant impacts on the SDGs related to the PAI indicators.

How are the sustainable investments aligned with the OECD Guidelines for Multinational Enterprises and the UN Guiding Principles on Business and Human Rights? Details:

January 2023 518 / 1075

The sustainable investments are aligned with the OECD Guidelines for Multinational Enterprises and the UN Guiding Principles on Business and Human Rights via both Robeco's Exclusion Policy as well as Robeco's SDG Framework.

Robeco's Exclusion Policy includes an explanation of how Robeco acts in accordance with the International Labor Organization (ILO) standards, United Nations Guiding Principles (UNGPs), United Nations Global Compact (UNGC) Principles and the Organization for Economic Co-operation and Development (OECD) Guidelines for Multinational Enterprises and is guided by these international treaties to assess the behavior of companies. Robeco continuously screens its investments for breaches of these principles. In case of a breach, the company will be excluded or engaged with, and is not considered a sustainable investment. Robeco's SDG Framework screens for breaches on these principles in the final step of the framework. In this step, Robeco checks whether the company concerned has been involved in any controversies. Involvement in any controversy will result in a negative SDG score for the company, meaning it is not a sustainable investment.

The EU Taxonomy sets out a "do not significant harm" principle by which Taxonomy-aligned investments should not significantly harm EU Taxonomy objectives and is accompanied by specific EU criteria.

The "do no significant harm" principle applies only to those investments underlying the financial product that take into account the EU criteria for environmentally sustainable economic activities. The investments underlying the remaining portion of this financial product do not take into account the EU criteria for environmentally sustainable economic activities.

Any other sustainable investments must also not significantly harm any environmental or social objectives.



Does this financial product consider principal adverse impacts on sustainability factors?

*

Yes, _____

The Sub-fund considers principal adverse impacts on sustainability factors as referred to in Annex I of the SFDR Delegated Act.

Pre-investment, the following principal adverse impacts on sustainability factors are considered:

- o Via the applied normative and activity-based exclusions, the following PAIs are considered:
- Exposure to companies active in the fossil fuel sector (PAI 4, Table 1)
- Violations of the UN Global Compact Principles and Organisation for Economic Cooperation and Development (OECD) Guidelines for Multinational Enterprises (PAI 10, Table 1)
- Activities negatively affecting biodiversity-sensitive areas (PAI 7, Table 1). The consideration of this
 PAI is currently restricted to applying exclusions to palm oil producing companies and for any
 breaches to the UNGC, UNGP and OECD Guidelines for Multinational Enterprises in relation to
 biodiversity.
- Exposure to controversial weapons (anti-personnel mines, cluster munitions, chemical weapons (PAI 14, Table 1)

Principal adverse impacts are the most significant negative impacts of investment decisions on sustainability factors relating to environmental, social and employee matters, respect for human rights, anticorruption and antibribery matters.

January 2023 519 / 1075

- o Via the environmental footprint performance targets of the Sub-Fund, the following PAIs are considered:
- Carbon footprint (PAI 2, Table 1)
- Water and waste indicators (PAI 7-9, Table 1). Robeco will use on water and waste footprint until data quality and coverage of the PAIs will improve.

Post-investment, the following principal adverse impacts on sustainability factors are taken into account:

- o Via the application of the voting policy, the following PAIs are considered:
- All indicators related to GHG emissions (PAI 1-6, Table 1)
- Indicators in related to social and employee matters (PAI 10-13, Table 1; PAI 5-8, Table 3)
- o Via Robeco's entity engagement program, the following PAIs are considered:
- All indicators related to Climate and other environment-related indicators (PAI 1-9, Table 1)
- Violations of the UN Global Compact Principles and Organisation for Economic Cooperation and Development (OECD) Guidelines for Multinational Enterprises (PAI 10, Table 1)
- In addition, based on a yearly review of Robeco's performance on all mandatory and selected voluntary indicators, holdings of the Sub-fund that cause adverse impact might be selected for engagement.

More information is available via Robeco's Principal Adverse Impact Statement, published on Robeco's website. The Sub-fund will periodically report how it has considered the principal adverse impacts of its investments in the Company's annual report, which will be made available each year on or before 30 April at the Sub-fund page highlighted in final section of this document.





What investment strategy does this financial product follow?

Robeco QI Emerging Conservative Equities is an actively managed fund that invests in low-volatility stocks in emerging countries across the world. The selection of these stocks is based on a quantitative model as described in the Investment policy strategy paragraph in Appendix I of this Prospectus. Conservative refers to the focus on equities that show a lower expected volatility than average global equity. The strategy integrates sustainability indicators on a continuous basis as part of the stock selection process. Amongst others, the Sub-fund applies norms-based and activity-based exclusions, Robeco's good governance policy and considers Principal Adverse Impacts in the investment process.

What are the binding elements of the investment strategy used to select the investments to attain each of the environmental or social characteristics promoted by this financial product?

The Sub-fund has the following binding elements:

- 1. All equity holdings have a granted right to vote and Robeco exerts that right by voting according to Robeco's Proxy Voting Policy, unless impediments occur (e.g. share blocking). Robeco's Proxy Voting Policy can be found at https://www.robeco.com/docm/docu-robeco-stewardship-policy.pdf.
- 2. The Sub-fund's portfolio complies with Robeco's Exclusion Policy (https://www.robeco.com/docm/docu-exclusion-policy.pdf), that is based on exclusion criteria with regards to products and business practices that Robeco believes are detrimental to society and incompatible with sustainable investment strategies. This means that the Sub-fund has 0% exposure to excluded securities, taking into account a grace period. Information with regards to the effects of the exclusions on the Sub-fund's universe can be found at https://www.robeco.com/docm/docu-exclusion-list.pdf

The investment strategy guides investment decisions based on factors such as investment objectives and risk tolerance.

January 2023 520 / 1075

- 3. The Sub-fund's weighted carbon, water and waste footprint score is a better than that of the general market index.
- 4. The Sub-fund scrutinizes investment in companies that are in breach of the ILO standards, UNGPs, UNGC or OECD Guidelines for Multinational Enterprises. If a company in the portfolio breaches one of the international guidelines during the investment period, the company will become part of the Enhanced Engagement program. When engagement is deemed highly unlikely to succeed, the company might be excluded directly.
- 5. The Sub-fund's weighted average ESG score is better than that of the general market index.
 - What is the committed minimum rate to reduce the scope of the investments considered prior to the application of that investment strategy?

The Sub-Fund does not commit to a minimum rate to reduce the scope of investments prior to the application of the investment strategy.

What is the policy to assess good governance practices of the investee companies?

Robeco has a Good Governance policy to assess governance practices of companies. The policy describes how Robeco determines if and when a company does not follow good governance practices and is therefore excluded from the initial investment universe for Article 8 and 9 products. Robeco's Good Governance policy applies to the Sub-fund and tests on a set of governance criteria that reflect widely recognized industry-established norms and include topics as employee relations, management structure, tax compliance and remuneration. A link to the good governance test is made available in the final section of this document.



Asset allocation describes the share of investments in specific assets.

Good governance

practices include

structures.

staff and tax

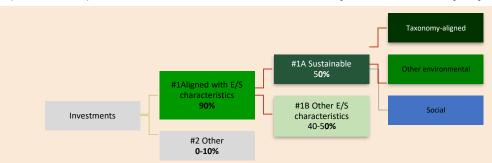
compliance.

sound management

employee relations, remuneration of

What is the asset allocation planned for this financial product?

At least 90% of the investments are aligned with the E/S characteristics of the Sub-fund. The Sub-fund plans to make a minimum of 50% sustainable investments, measured by positive scores via Robeco's SDG Framework. The investments in the category Other, estimated between 0-10%, are mostly in cash and cash equivalents. The planned asset allocation is monitored continuously, and evaluated on a yearly basis.



#1 Aligned with E/S characteristics includes the investments of the financial product used to attain the environmental or social characteristics promoted by the financial product.

#20ther includes the remaining investments of the financial product which are neither aligned with the environmental or social characteristics, nor are qualified as sustainable investments.

The category **#1 Aligned with E/S characteristics** covers:

- The sub-category **#1A Sustainable** covers sustainable investments with environmental or social objectives.
- The sub-category **#1B Other E/S characteristics** covers investments aligned with the environmental or social characteristics that do not qualify as sustainable investments.

January 2023 521 / 1075

Taxonomy-aligned activities are expressed as a share of:

- reflecting the share of revenue from green activities of investee companies
- capital
 expenditure
 (CapEx) showing
 the green
 investments made
 by investee
 companies, e.g. for
 a transition to a
 green economy.
- operational expenditure (OpEx) reflecting green operational activities of investee companies.

Enabling activities directly enable other activities to make a substantial contribution to an environmental objective. Transitional activities are activities for which low-carbon alternatives are not yet available and among others have greenhouse gas emission levels corresponding to the best performance.

How does the use of derivatives attain the environmental or social characteristics promoted by the financial product?


The Sub-fund does not make use of derivatives to attain the environmental or social characteristics promoted by the financial product. The Sub-fund may make use of derivatives for both hedging, liquidity and efficient portfolio management as well as investment purposes. Exchange traded and over-the-counter derivatives are permitted, including but not limited to futures, swaps, options and currency forwards. Whilst the Subfund may use derivatives both for investment purposes as well as for hedging and efficient portfolio management, it does not utilize derivatives for such purposes outside the intended share of investments allocated to the 'Other' category.


In case the Sub-fund uses derivatives, the underlying shall comply with the investment policy. Where relevant, minimum environmental or social safeguards are taken into account.

To what minimum extent are sustainable investments with an environmental objective aligned with the EU Taxonomy?

0%. The Sub-fund does not intend to make Taxonomy-aligned investments. It cannot be excluded that among the Sub-fund's holdings certain investments are Taxonomy aligned. The Sub-fund will report on Taxonomy-aligned investment in the periodic disclosures. In the future, once data-availability in relation to the EU Taxonomy will improve, Robeco might consider setting a target based on turnover or CAPEX. Robeco currently relies on third-party data, including data in relation to companies that do not disclose on the EU Taxonomy alignment of their activities. EU Taxonomy-alignment data is not yet subject to a review by third parties. The Sub-fund only makes investments in equity and therefore it does not have sovereign exposures. The expected level of alignment with and without sovereign bonds is the same.

The two graphs below show in green the minimum percentage of investments that are aligned with the EU Taxonomy. As there is no appropriate methodology to determine the Taxonomy-alignment of sovereign bonds*, the first graph shows the Taxonomy alignment in relation to all the investments of the financial product including sovereign bonds, while the second graph shows the Taxonomy alignment only in relation to the investments of the financial product other than sovereign bonds.





- * For the purpose of these graphs, 'sovereign bonds' consist of all sovereign exposures
 - What is the minimum share of investments in transitional and enabling activities?

0%



What is the minimum share of sustainable investments with an environmental objective that are not aligned with the EU Taxonomy?

The Sub-fund intends to make sustainable investments, measured as positive scores via Robeco's SDG Framework. Among those could be investments with environmental objectives that do not qualify as Taxonomy-aligned. The environmental objectives of the Sub-fund are attained by investing in companies that score positively on SDG 12 (Responsible consumption and production), SDG 13 (Climate action), SDG 14 (Life below water), and SDG 15 (Life on land) in Robeco's SDG Framework. While the sum of sustainable investments with an environmental objective and socially sustainable investments always adds up to the Subfund's minimum proportion of 50% sustainable investments, we do not commit to a minimum share of sustainable investments with an environmental objective because the Sub-fund's investment strategy does not have a specific environmental investment objective. Therefore, the minimum share of sustainable investments with an environmental objective is 0%.

January 2023 522 / 1075

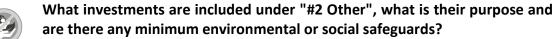


under the EU Taxonomy.



What is the minimum share of socially sustainable investments?

The Sub-fund intends to make sustainable investments, measured as positive scores via Robeco's SDG Framework. Among those could be investments with social objectives. The social objectives of the Sub-fund are attained by investing in companies that score positively on SDG 1 (No poverty), SDG 2 (Zero hunger), SDG 3 (Good health and well-being), SDG 4 (Quality education), SDG 5 (Gender equality), SDG 6 (Clear water and sanitation), SDG 7 (Affordable and clean energy), SDG 8 (Decent work and economic growth), SDG 9 (Industry, innovation and infrastructure), SDG 10 (Reduced inequalities), SDG 11 (Sustainable cities and communities), SDG 16 (Peace, justice and strong institutions) and SDG 17 (Partnerships for the goals), in Robeco's SDG Framework. While the sum of socially sustainable investments and sustainable investments with an environmental objective always adds up to the Sub-fund's minimum proportion of 50% sustainable investments, we do not commit to a minimum share of socially sustainable investment objective. Therefore, the minimum share of socially sustainable investment objective. Therefore, the minimum share of socially sustainable investments is 0%.



The type of instruments included under "#2 Other" and their purpose are outlined in Annex I of this Prospectus under the header 'Financial instruments and investment restrictions'. Amongst others, the use of cash, cash equivalents and derivatives is included under "#2 Other". The Sub-fund may make use of derivatives for hedging, liquidity and efficient portfolio management as well as investment purposes (in line with the investment policy). Where relevant, minimum environmental or social safeguards apply to the underlying securities.



Is a specific index designated as a reference benchmark to determine whether this financial product is aligned with the environmental and/or social characteristics that it promotes?

Not applicable

How is the reference benchmark continuously aligned with each of the environmental or social characteristics promoted by the financial product?

Not applicable

How is the alignment of the investment strategy with the methodology of the index ensured on a continuous basis?

Not applicable

How does the designated index differ from a relevant broad market index?

Not applicable

Where can the methodology used for the calculation of the designated index be found?

Not applicable

Reference benchmarks are indexes to measure whether the financial product attains the environmental or social characteristics that they promote.

January 2023 523 / 1075





Where can I find more product specific information online?

- More product-specific information can be found on the website: https://www.robeco.com/en/funds/
- o Robeco's PAI Statement can be accessed via the following link: https://www.robeco.com/docm/docu-robeco-principal-adverse-impact-statement.pdf
- o Robeco's Good Governance test can be accessed via the following link: https://www.robeco.com/docm/docu-robeco-good-governance-policy.pdf

January 2023 524 / 1075

k) Robeco QI Global Value Equities

Pre-contractual disclosure for the financial products referred to in Article 8, paragraphs 1, 2 and 2a, of Regulation (EU) 2019/2088 and Article 6, first paragraph, of Regulation (EU) 2020/852

Product name: Robeco QI Global Value Equities Legal entity identifier: 2138008G0SJ2FFNDBA15

Environmental and/or social characteristics

Does this financial product have a sustainable investment objective?		
Yes	• No	
It will make a minimum of sustainable investments with an environmental objective:% in economic activities that qualify as environmentally sustainable under the EU Taxonomy in economic activities that do not qualify as environmentally sustainable under the EU Taxonomy	 It promotes Environmental/Social (E/S) characteristics and while it does not have as its objective a sustainable investment, it will have a minimum proportion of 50% of sustainable investments with an environmental objective in economic activities that qualify as environmentally sustainable under the EU Taxonomy with an environmental objective in economic activities that do not qualify as environmentally sustainable under the EU Taxonomy with a social objective 	
It will make a minimum of sustainable investments with a social objective:%	It promotes E/S characteristics, but will not make any sustainable investments	

economic activities.
That Regulation does not lay down a list of socially sustainable economic activities.
Sustainable investments with an environmental objective might be aligned with the Taxonomy or not.

Sustainable investment means an investment in an

economic activity

social objective, provided that the investment does not significantly harm any environmental or social objective and that the investee companies

follow good governance practices.

The **EU Taxonomy** is a classification system laid down in Regulation (EU) 2020/852,

establishing a list of environmentally sustainable

that contributes to an environmental or



What environmental and/or social characteristics are promoted by this financial product?

The Sub-fund has the following E/S characteristics:

- 1. The Sub-fund promotes good governance and sustainable corporate practices through proxy voting, which contributes to long-term shareholder value creation. This includes taking an active stance on social and environmental topics through Robeco's proxy voting policy.
- 2. The Sub-fund promotes certain minimum environmental and social safeguards through applying exclusion criteria with regards to products and business practices that Robeco believes are detrimental to society and incompatible with sustainable investment strategies.
- 3. The Sub-fund promotes having a lower environmental footprint than the general market index.
- 4. The Sub-fund promotes adherence to and conducting business activities in accordance with the United Nations Universal Declaration of Human Rights, the International Labor Organization's

Sustainability indicators measure how the environmental or social characteristics promoted by the financial product are attained.

January 2023 525 / 1075

(ILO) labor standards, the United Nations Guiding Principles for Business and Human Rights (UNGPs), the United Nations Global Compact (UNGC) and the OECD Guidelines for Multinational Enterprises, by scrutinizing companies that violate these principles.

5. The Sub-fund's promotes having a weighted average ESG score that is better than that of the general market index.

There is no reference benchmark designated for the purpose of attaining the environmental or social characteristics promoted by the Sub-fund.

What sustainability indicators are used to measure the attainment of each of the environmental or social characteristics promoted by this financial product?

The Sub-fund has the following sustainability indicators:

- 1. The number of holdings and agenda items voted.
- 2. The % of investments in securities that are on Robeco's Exclusion list as result of the application of Robeco's Exclusion policy.
- 3. The Sub-fund's weighted carbon, water and waste footprint score compared to the general market index.
- 4. The number of companies that are in violation of the ILO standards, UNGPs, UNGC or OECD Guidelines for Multinational Enterprises and hence are a part of the Enhanced Engagement program.
- 5. The Sub-fund's weighted average ESG score compared to the general market index.
- What are the objectives of the sustainable investments that the financial product partially intends to make and how does the sustainable investment contribute to such objectives?

The sustainable investments aim to contribute to the UN Sustainable Development Goals, that have both social and environmental objectives. Robeco uses its proprietary SDG Framework and related SDG scores to determine which issuers constitute a sustainable investment as referred to in art 2(17) SFDR. Positive SDG scores (+1, +2, +3) are regarded as sustainable investments.

How do the sustainable investments that the financial product partially intends to make, not cause significant harm to any environmental or social sustainable investment objective?

The sustainable investments do no significant harm to any environmental or social sustainable investment objective by considering a principal adverse impact and aligning with the OECD Guidelines for Multinational Enterprises and the UN Guiding Principles on Business and Human Rights. In addition, sustainable investments score positively on Robeco's SDG Framework, and therefore do not cause significant harm.

How have the indicators for adverse impacts on sustainability factors been taken into account?

A detailed description of the incorporation of principal adverse impacts is available via Robeco's Principal Adverse Impact Statement published on the Robeco website. In this statement, Robeco sets out its approach to identifying and prioritizing principal adverse impact, and how principal adverse impacts are considered as part of Robeco's investment due diligence process and procedures relating to research and analysis, exclusions and restrictions and/or voting and engagement. For sustainable investments, the PAI indicators have been taken into account by ensuring that the investments do no significant harm to any environmental or social objective. For this purpose, many PAI indicators are either directly or indirectly included in Robeco's SDG Framework to determine whether a company has significant impacts on the SDGs related to the PAI indicators.

How are the sustainable investments aligned with the OECD Guidelines for Multinational Enterprises and the UN Guiding Principles on Business and Human Rights? Details:

The sustainable investments are aligned with the OECD Guidelines for Multinational Enterprises and the UN Guiding Principles on Business and Human Rights via both Robeco's Exclusion Policy as well as Robeco's SDG Framework.

Principal adverse impacts are the most significant negative impacts of investment decisions on sustainability factors relating to environmental, social and employee matters, respect for human rights, anticorruption and antibribery matters.

January 2023 526 / 1075

Robeco's Exclusion Policy includes an explanation of how Robeco acts in accordance with the International Labor Organization (ILO) standards, United Nations Guiding Principles (UNGPs), United Nations Global Compact (UNGC) Principles and the Organization for Economic Co-operation and Development (OECD) Guidelines for Multinational Enterprises and is guided by these international treaties to assess the behavior of companies. Robeco continuously screens its investments for breaches of these principles. In case of a breach, the company will be excluded or engaged with, and is not considered a sustainable investment. Robeco's SDG Framework screens for breaches on these principles in the final step of the framework. In this step, Robeco checks whether the company concerned has been involved in any controversies. Involvement in any controversy will result in a negative SDG score for the company, meaning it is not a sustainable investment.

The EU Taxonomy sets out a "do not significant harm" principle by which Taxonomy-aligned investments should not significantly harm EU Taxonomy objectives and is accompanied by specific EU criteria.

The "do no significant harm" principle applies only to those investments underlying the financial product that take into account the EU criteria for environmentally sustainable economic activities. The investments underlying the remaining portion of this financial product do not take into account the EU criteria for environmentally sustainable economic activities.

Any other sustainable investments must also not significantly harm any environmental or social objectives.



Does this financial product consider principal adverse impacts on sustainability factors?



Yes, _____

The Sub-fund considers principal adverse impacts on sustainability factors as referred to in Annex I of the SFDR Delegated Act.

Pre-investment, the following principal adverse impacts on sustainability factors are considered:

- o Via the applied normative and activity-based exclusions, the following PAIs are considered:
- Exposure to companies active in the fossil fuel sector (PAI 4, Table 1)
- Violations of the UN Global Compact Principles and Organisation for Economic Cooperation and Development (OECD) Guidelines for Multinational Enterprises (PAI 10, Table 1)
- Activities negatively affecting biodiversity-sensitive areas (PAI 7, Table 1). The consideration of this
 PAI is currently restricted to applying exclusions to palm oil producing companies and for any
 breaches to the UNGC, UNGP and OECD Guidelines for Multinational Enterprises in relation to
 biodiversity.
- Exposure to controversial weapons (anti-personnel mines, cluster munitions, chemical weapons (PAI 14, Table 1)
- o Via the environmental footprint performance targets of the Sub-Fund, the following PAIs are considered:
- Carbon footprint (PAI 2, Table 1)
- Water and waste indicators (PAI 7-9, Table 1). Robeco will use on water and waste footprint until data quality and coverage of the PAIs will improve.

January 2023 527 / 1075

Post-investment, the following principal adverse impacts on sustainability factors are taken into account:

- o Via the application of the voting policy, the following PAIs are considered:
- All indicators related to GHG emissions (PAI 1-6, Table 1)
- Indicators in related to social and employee matters (PAI 10-13, Table 1; PAI 5-8, Table 3)
- o Via Robeco's entity engagement program, the following PAIs are considered:
- All indicators related to Climate and other environment-related indicators (PAI 1-9, Table 1)
- Violations of the UN Global Compact Principles and Organisation for Economic Cooperation and Development (OECD) Guidelines for Multinational Enterprises (PAI 10, Table 1)
- In addition, based on a yearly review of Robeco's performance on all mandatory and selected voluntary indicators, holdings of the Sub-fund that cause adverse impact might be selected for engagement.

More information is available via Robeco's Principal Adverse Impact Statement, published on Robeco's website. The Sub-fund will periodically report how it has considered the principal adverse impacts of its investments in the Company's annual report, which will be made available each year on or before 30 April at the Sub-fund page highlighted in final section of this document.





What investment strategy does this financial product follow?

Robeco QI Global Value Equities is an actively managed fund that invests in stocks in developed and emerging countries across the world. The selection of these stocks is based on a quantitative model as described in the Investment policy strategy paragraph in Appendix I of this Prospectus. The strategy integrates sustainability indicators on a continuous basis as part of the stock selection process. Amongst others, the Sub-fund applies norms-based and activity-based exclusions, Robeco's good governance policy and considers Principal Adverse Impacts in the investment process.

What are the binding elements of the investment strategy used to select the investments to attain each of the environmental or social characteristics promoted by this financial product?

The Sub-fund has the following binding elements:

- 1. All equity holdings have a granted right to vote and Robeco exerts that right by voting according to Robeco's Proxy Voting Policy, unless impediments occur (e.g. share blocking). Robeco's Proxy Voting Policy can be found at https://www.robeco.com/docm/docu-robeco-stewardship-policy.pdf.
- 2. The Sub-fund's portfolio complies with Robeco's Exclusion Policy (https://www.robeco.com/docm/docu-exclusion-policy.pdf), that is based on exclusion criteria with regards to products and business practices that Robeco believes are detrimental to society and incompatible with sustainable investment strategies. This means that the Sub-fund has 0% exposure to excluded securities, taking into account a grace period. Information with regards to the effects of the exclusions on the Sub-fund's universe can be found at https://www.robeco.com/docm/docu-exclusion-list.pdf
- 3. The Sub-fund's weighted carbon, water and waste footprint score is a better than that of the general market index.
- 4. The Sub-fund scrutinizes investment in companies that are in breach of the ILO standards, UNGPs, UNGC or OECD Guidelines for Multinational Enterprises. If a company in the portfolio breaches one of the international guidelines during the investment period, the company will become part of the Enhanced Engagement program. When engagement is deemed highly unlikely to succeed, the company might be excluded directly.
- 5. The Sub-fund's weighted average ESG score is better than that of the general market index.

The investment strategy guides investment decisions based on factors such as investment objectives and risk tolerance.

January 2023 528 / 1075

What is the committed minimum rate to reduce the scope of the investments considered prior to the application of that investment strategy?

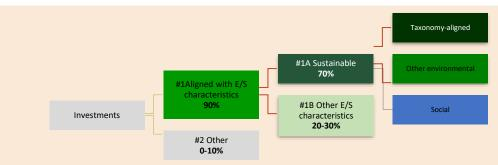
The Sub-Fund does not commit to a minimum rate to reduce the scope of investments prior to the application of the investment strategy.

What is the policy to assess good governance practices of the investee companies?

Robeco has a Good Governance policy to assess governance practices of companies. The policy describes how Robeco determines if and when a company does not follow good governance practices and is therefore excluded from the initial investment universe for Article 8 and 9 products. Robeco's Good Governance policy applies to the Sub-fund and tests on a set of governance criteria that reflect widely recognized industry-established norms and include topics as employee relations, management structure, tax compliance and remuneration. A link to the good governance test is made available in the final section of this document.

What is the asset allocation planned for this financial product?

At least 90% of the investments are aligned with the E/S characteristics of the Sub-fund. The Sub-fund plans to make a minimum of 50% sustainable investments, measured by positive scores via Robeco's SDG Framework. The investments in the category Other, estimated between 0-10%, are mostly in cash and cash equivalents. The planned asset allocation is monitored continuously, and evaluated on a yearly basis.



#1 Aligned with E/S characteristics includes the investments of the financial product used to attain the environmental or social characteristics promoted by the financial product.

#20ther includes the remaining investments of the financial product which are neither aligned with the environmental or social characteristics, nor are qualified as sustainable investments.

The category **#1 Aligned with E/S characteristics** covers:

- The sub-category **#1A Sustainable** covers sustainable investments with environmental or social objectives.
- The sub-category **#1B Other E/S characteristics** covers investments aligned with the environmental or social characteristics that do not qualify as sustainable investments.

How does the use of derivatives attain the environmental or social characteristics promoted by the financial product?

The Sub-fund does not make use of derivatives to attain the environmental or social characteristics promoted by the financial product. The Sub-fund may make use of derivatives for both hedging, liquidity and efficient portfolio management as well as investment purposes. Exchange traded and over-the-counter derivatives are permitted, including but not limited to futures, swaps, options and currency forwards. Whilst the Subfund may use derivatives both for investment purposes as well as for hedging and efficient portfolio management, it does not utilize derivatives for such purposes outside the intended share of investments allocated to the 'Other' category.

In case the Sub-fund uses derivatives, the underlying shall comply with the investment policy. Where relevant, minimum environmental or social safeguards are taken into account.

Good governance practices include sound management structures, employee relations, remuneration of staff and tax compliance.



Asset allocation describes the share of investments in specific assets.

Taxonomy-aligned activities are expressed as a share of:

- turnover
 reflecting the
 share of revenue
 from green
 activities of
 investee
 companies
- expenditure
 (CapEx) showing
 the green
 investments made
 by investee
 companies, e.g. for
 a transition to a
 green economy.
- operational expenditure (OpEx) reflecting green operational activities of investee


January 2023 529 / 1075




To what minimum extent are sustainable investments with an environmental objective aligned with the EU Taxonomy?

0%. The Sub-fund does not intend to make Taxonomy-aligned investments. It cannot be excluded that among the Sub-fund's holdings certain investments are Taxonomy aligned. The Sub-fund will report on Taxonomy-aligned investment in the periodic disclosures. In the future, once data-availability in relation to the EU Taxonomy will improve, Robeco might consider setting a target based on turnover or CAPEX. Robeco currently relies on third-party data, including data in relation to companies that do not disclose on the EU Taxonomy alignment of their activities. EU Taxonomy-alignment data is not yet subject to a review by third parties. The Sub-fund only makes investments in equity and therefore it does not have sovereign exposures. The expected level of alignment with and without sovereign bonds is the same.

The two graphs below show in green the minimum percentage of investments that are aligned with the EU Taxonomy. As there is no appropriate methodology to determine the Taxonomy-alignment of sovereign bonds*, the first graph shows the Taxonomy alignment in relation to all the investments of the financial product including sovereign bonds, while the second graph shows the Taxonomy alignment only in relation to the investments of the financial product other than sovereign bonds.





- For the purpose of these graphs, 'sovereign bonds' consist of all sovereign exposures
 - What is the minimum share of investments in transitional and enabling activities?

0%



What is the minimum share of sustainable investments with an environmental objective that are not aligned with the EU Taxonomy?

The Sub-fund intends to make sustainable investments, measured as positive scores via Robeco's SDG Framework. Among those could be investments with environmental objectives that do not qualify as Taxonomy-aligned. The environmental objectives of the Sub-fund are attained by investing in companies that score positively on SDG 12 (Responsible consumption and production), SDG 13 (Climate action), SDG 14 (Life below water), and SDG 15 (Life on land) in Robeco's SDG Framework. While the sum of sustainable investments with an environmental objective and socially sustainable investments always adds up to the Subfund's minimum proportion of 50% sustainable investments, we do not commit to a minimum share of sustainable investments with an environmental objective because the Sub-fund's investment strategy does not have a specific environmental investment objective. Therefore, the minimum share of sustainable investments with an environmental objective is 0%.



What is the minimum share of socially sustainable investments?

The Sub-fund intends to make sustainable investments, measured as positive scores via Robeco's SDG Framework. Among those could be investments with social objectives. The social objectives of the Sub-fund are attained by investing in companies that score positively on SDG 1 (No poverty), SDG 2 (Zero hunger), SDG 3 (Good health and well-being), SDG 4 (Quality education), SDG 5 (Gender equality), SDG 6 (Clear water and sanitation), SDG 7 (Affordable and clean energy), SDG 8 (Decent work and economic growth), SDG 9 (Industry, innovation and infrastructure), SDG 10 (Reduced inequalities), SDG 11 (Sustainable cities and communities), SDG 16 (Peace, justice and strong institutions) and SDG 17 (Partnerships for the goals), in Robeco's SDG Framework. While the sum of socially sustainable investments and sustainable investments

directly enable other activities to make a substantial contribution to an environmental objective. Transitional activities are activities for which low-carbon alternatives are not vet available and among others have greenhouse gas emission levels corresponding to the best performance.

Enabling activities

are sustainable investments with an environmental objective that do not take into account the criteria for environmentally sustainable economic activities under the EU Taxonomy.

January 2023 530 / 1075

with an environmental objective always adds up to the Sub-fund's minimum proportion of 50% sustainable investments, we do not commit to a minimum share of socially sustainable investments because the Sub-fund's investment strategy does not have a specific socially sustainable investment objective. Therefore, the minimum share of socially sustainable investments is 0%.



What investments are included under "#2 Other", what is their purpose and are there any minimum environmental or social safeguards?

The type of instruments included under "#2 Other" and their purpose are outlined in Annex I of this Prospectus under the header 'Financial instruments and investment restrictions'. Amongst others, the use of cash, cash equivalents and derivatives is included under "#2 Other". The Sub-fund may make use of derivatives for hedging, liquidity and efficient portfolio management as well as investment purposes (in line with the investment policy). Where relevant, minimum environmental or social safeguards apply to the underlying securities.



Reference benchmarks are

indexes to measure whether

the financial

social

product attains the environmental or

characteristics that

they promote.

Is a specific index designated as a reference benchmark to determine whether this financial product is aligned with the environmental and/or social characteristics that it promotes?

Not applicable

How is the reference benchmark continuously aligned with each of the environmental or social characteristics promoted by the financial product?

Not applicable

How is the alignment of the investment strategy with the methodology of the index ensured on a continuous basis?

Not applicable

How does the designated index differ from a relevant broad market index?

Not applicable

Where can the methodology used for the calculation of the designated index be found?

Not applicable



Where can I find more product specific information online?

- More product-specific information can be found on the website: https://www.robeco.com/en/funds/
- Robeco's PAI Statement can be accessed via the following link: https://www.robeco.com/docm/docu-robeco-principal-adverse-impact-statement.pdf
- Robeco's Good Governance test can be accessed via the following link: https://www.robeco.com/docm/docu-robeco-good-governance-policy.pdf

January 2023 531 / 1075

Sustainable investment means an investment in an

economic activity

social objective, provided that the investment does not significantly harm any environmental or social objective and that the investee companies

follow good governance practices.

The **EU Taxonomy** is a classification system laid down in Regulation (EU) 2020/852,

establishing a list of environmentally sustainable

economic activities. That Regulation does not lay down a list of socially sustainable economic activities.

investments with an environmental objective might be aligned with the Taxonomy or not.

Sustainable

that contributes to an environmental or

I) Robeco QI Global Developed Multi-Factor Equities

Pre-contractual disclosure for the financial products referred to in Article 8, paragraphs 1, 2 and 2a, of Regulation (EU) 2019/2088 and Article 6, first paragraph, of Regulation (EU) 2020/852

Product name: Robeco QI Global Developed Multi-Factor Equities

Legal entity identifier: 2138004BTUICV15VA168

Environmental and/or social characteristics

Does this financial product have a sustainable investment objective?		
Yes	• No	
It will make a minimum of sustainable investments with an environmental objective:% in economic activities that qualify as environmentally sustainable under the EU Taxonomy in economic activities that do not qualify as environmentally sustainable under the EU Taxonomy	It promotes Environmental/Social (E/S) characteristics and while it does not have as its objective a sustainable investment, it will have a minimum proportion of 50% of sustainable investments with an environmental objective in economic activities that qualify as environmentally sustainable under the EU Taxonomy with an environmental objective in economic activities that do not qualify as environmentally sustainable under the EU Taxonomy with a social objective	
It will make a minimum of sustainable investments with a social objective:%	It promotes E/S characteristics, but will not make any sustainable investments	



Sustainability indicators measure how the environmental or social characteristics promoted by the financial product are attained.

What environmental and/or social characteristics are promoted by this financial product?

The Sub-fund has the following E/S characteristics:

- 1. The Sub-fund promotes good governance and sustainable corporate practices through proxy voting, which contributes to long-term shareholder value creation. This includes taking an active stance on social and environmental topics through Robeco's proxy voting policy.
- 2. The Sub-fund promotes certain minimum environmental and social safeguards through applying exclusion criteria with regards to products and business practices that Robeco believes are detrimental to society and incompatible with sustainable investment strategies.
- 3. The Sub-fund promotes having a lower environmental footprint than the general market index.
- 4. The Sub-fund promotes adherence to and conducting business activities in accordance with the United Nations Universal Declaration of Human Rights, the International Labor Organization's (ILO)

January 2023 532 / 1075

labor standards, the United Nations Guiding Principles for Business and Human Rights (UNGPs), the United Nations Global Compact (UNGC) and the OECD Guidelines for Multinational Enterprises, by scrutinizing companies that violate these principles.

5. The Sub-fund's promotes having a weighted average ESG score that is better than that of the general market index.

There is no reference benchmark designated for the purpose of attaining the environmental or social characteristics promoted by the Sub-fund.

What sustainability indicators are used to measure the attainment of each of the environmental or social characteristics promoted by this financial product?

The Sub-fund has the following sustainability indicators:

- 1. The number of holdings and agenda items voted.
- 2. The % of investments in securities that are on Robeco's Exclusion list as result of the application of Robeco's Exclusion policy.
- 3. The Sub-fund's weighted carbon, water and waste footprint score compared to the general market index.
- 4. The number of companies that are in violation of the ILO standards, UNGPs, UNGC or OECD Guidelines for Multinational Enterprises and hence are a part of the Enhanced Engagement program.
- The Sub-fund's weighted average ESG score compared to the general market index.
 - What are the objectives of the sustainable investments that the financial product partially intends to make and how does the sustainable investment contribute to such objectives?

The sustainable investments aim to contribute to the UN Sustainable Development Goals, that have both social and environmental objectives. Robeco uses its proprietary SDG Framework and related SDG scores to determine which issuers constitute a sustainable investment as referred to in art 2(17) SFDR. Positive SDG scores (+1, +2, +3) are regarded as sustainable investments.

How do the sustainable investments that the financial product partially intends to make, not cause significant harm to any environmental or social sustainable investment objective?

The sustainable investments do no significant harm to any environmental or social sustainable investment objective by considering a principal adverse impact and aligning with the OECD Guidelines for Multinational Enterprises and the UN Guiding Principles on Business and Human Rights. In addition, sustainable investments score positively on Robeco's SDG Framework, and therefore do not cause significant harm.

How have the indicators for adverse impacts on sustainability factors been taken into account?

A detailed description of the incorporation of principal adverse impacts is available via Robeco's Principal Adverse Impact Statement published on the Robeco website. In this statement, Robeco sets out its approach to identifying and prioritizing principal adverse impact, and how principal adverse impacts are considered as part of Robeco's investment due diligence process and procedures relating to research and analysis, exclusions and restrictions and/or voting and engagement. For sustainable investments, the PAI indicators have been taken into account by ensuring that the investments do no significant harm to any environmental or social objective. For this purpose, many PAI indicators are either directly or indirectly included in Robeco's SDG Framework to determine whether a company has significant impacts on the SDGs related to the PAI indicators.

How are the sustainable investments aligned with the OECD Guidelines for Multinational Enterprises and the UN Guiding Principles on Business and Human Rights? Details:

The sustainable investments are aligned with the OECD Guidelines for Multinational Enterprises and the UN Guiding Principles on Business and Human Rights via both Robeco's Exclusion Policy as well as Robeco's SDG Framework.

Principal adverse impacts are the most significant negative impacts of investment decisions on sustainability factors relating to environmental, social and employee matters, respect for human rights, anticorruption and antibribery matters.

January 2023 533 / 1075

Robeco's Exclusion Policy includes an explanation of how Robeco acts in accordance with the International Labor Organization (ILO) standards, United Nations Guiding Principles (UNGPs), United Nations Global Compact (UNGC) Principles and the Organization for Economic Co-operation and Development (OECD) Guidelines for Multinational Enterprises and is guided by these international treaties to assess the behavior of companies. Robeco continuously screens its investments for breaches of these principles. In case of a breach, the company will be excluded or engaged with, and is not considered a sustainable investment. Robeco's SDG Framework screens for breaches on these principles in the final step of the framework. In this step, Robeco checks whether the company concerned has been involved in any controversies. Involvement in any controversy will result in a negative SDG score for the company, meaning it is not a sustainable investment.

The EU Taxonomy sets out a "do not significant harm" principle by which Taxonomy-aligned investments should not significantly harm EU Taxonomy objectives and is accompanied by specific EU criteria.

The "do no significant harm" principle applies only to those investments underlying the financial product that take into account the EU criteria for environmentally sustainable economic activities. The investments underlying the remaining portion of this financial product do not take into account the EU criteria for environmentally sustainable economic activities.

Any other sustainable investments must also not significantly harm any environmental or social objectives.



Does this financial product consider principal adverse impacts on sustainability factors?



Yes, _____

The Sub-fund considers principal adverse impacts on sustainability factors as referred to in Annex I of the SFDR Delegated Act.

Pre-investment, the following principal adverse impacts on sustainability factors are considered:

- o Via the applied normative and activity-based exclusions, the following PAIs are considered:
- Exposure to companies active in the fossil fuel sector (PAI 4, Table 1)
- Violations of the UN Global Compact Principles and Organisation for Economic Cooperation and Development (OECD) Guidelines for Multinational Enterprises (PAI 10, Table 1)
- Activities negatively affecting biodiversity-sensitive areas (PAI 7, Table 1). The consideration of this
 PAI is currently restricted to applying exclusions to palm oil producing companies and for any
 breaches to the UNGC, UNGP and OECD Guidelines for Multinational Enterprises in relation to
 biodiversity.
- Exposure to controversial weapons (anti-personnel mines, cluster munitions, chemical weapons (PAI 14, Table 1)
- o Via the environmental footprint performance targets of the Sub-Fund, the following PAIs are considered:
- Carbon footprint (PAI 2, Table 1)

January 2023 534 / 1075

- Water and waste indicators (PAI 7-9, Table 1). Robeco will use on water and waste footprint until data quality and coverage of the PAIs will improve.

Post-investment, the following principal adverse impacts on sustainability factors are taken into account:

- Via the application of the voting policy, the following PAIs are considered:
- All indicators related to GHG emissions (PAI 1-6, Table 1)
- Indicators in related to social and employee matters (PAI 10-13, Table 1; PAI 5-8, Table 3)
- o Via Robeco's entity engagement program, the following PAIs are considered:
- All indicators related to Climate and other environment-related indicators (PAI 1-9, Table 1)
- Violations of the UN Global Compact Principles and Organisation for Economic Cooperation and Development (OECD) Guidelines for Multinational Enterprises (PAI 10, Table 1)
- In addition, based on a yearly review of Robeco's performance on all mandatory and selected voluntary indicators, holdings of the Sub-fund that cause adverse impact might be selected for engagement.

More information is available via Robeco's Principal Adverse Impact Statement, published on Robeco's website. The Sub-fund will periodically report how it has considered the principal adverse impacts of its investments in the Company's annual report, which will be made available each year on or before 30 April at the Sub-fund page highlighted in final section of this document.





What investment strategy does this financial product follow?

Robeco QI Global Developed Multi-Factor Equities is an actively managed fund that invests in stocks in developed countries across the world. The selection of these stocks is based on a quantitative model as described in the Investment policy strategy paragraph in Appendix I of this Prospectus. The strategy integrates sustainability indicators on a continuous basis as part of the stock selection process. Amongst others, the Sub-fund applies norms-based and activity-based exclusions, Robeco's good governance policy and considers Principal Adverse Impacts in the investment process.

What are the binding elements of the investment strategy used to select the investments to attain each of the environmental or social characteristics promoted by this financial product?

The Sub-fund has the following binding elements:

- 1. All equity holdings have a granted right to vote and Robeco exerts that right by voting according to Robeco's Proxy Voting Policy, unless impediments occur (e.g. share blocking). Robeco's Proxy Voting Policy can be found at https://www.robeco.com/docm/docu-robeco-stewardship-policy.pdf.
- 2. The Sub-fund's portfolio complies with Robeco's Exclusion Policy (https://www.robeco.com/docm/docu-exclusion-policy.pdf), that is based on exclusion criteria with regards to products and business practices that Robeco believes are detrimental to society and incompatible with sustainable investment strategies. This means that the Sub-fund has 0% exposure to excluded securities, taking into account a grace period. Information with regards to the effects of the exclusions on the Sub-fund's universe can be found at https://www.robeco.com/docm/docu-exclusion-list.pdf
- 3. The Sub-fund's weighted carbon, water and waste footprint score is a better than that of the general market index.
- 4. The Sub-fund scrutinizes investment in companies that are in breach of the ILO standards, UNGPs, UNGC or OECD Guidelines for Multinational Enterprises. If a company in the portfolio breaches one of the international guidelines during the investment period, the company will become part of the Enhanced Engagement program. When engagement is deemed highly unlikely to succeed, the company might be excluded directly.
- 5. The Sub-fund's weighted average ESG score is better than that of the general market index.

The investment strategy guides investment decisions based on factors such as investment objectives and risk tolerance.

January 2023 535 / 1075

What is the committed minimum rate to reduce the scope of the investments considered prior to the application of that investment strategy?

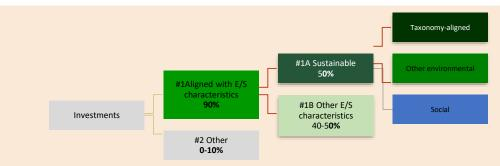
The Sub-Fund does not commit to a minimum rate to reduce the scope of investments prior to the application of the investment strategy.

What is the policy to assess good governance practices of the investee companies?

Robeco has a Good Governance policy to assess governance practices of companies. The policy describes how Robeco determines if and when a company does not follow good governance practices and is therefore excluded from the initial investment universe for Article 8 and 9 products. Robeco's Good Governance policy applies to the Sub-fund and tests on a set of governance criteria that reflect widely recognized industry-established norms and include topics as employee relations, management structure, tax compliance and remuneration. A link to the good governance test is made available in the final section of this document.

What is the asset allocation planned for this financial product?

At least 90% of the investments are aligned with the E/S characteristics of the Sub-fund. The Sub-fund plans to make a minimum of 50% sustainable investments, measured by positive scores via Robeco's SDG Framework. The investments in the category Other, estimated between 0-10%, are mostly in cash and cash equivalents. The planned asset allocation is monitored continuously, and evaluated on a yearly basis.



#1 Aligned with E/S characteristics includes the investments of the financial product used to attain the environmental or social characteristics promoted by the financial product.

#20ther includes the remaining investments of the financial product which are neither aligned with the environmental or social characteristics, nor are qualified as sustainable investments.

The category **#1 Aligned with E/S characteristics** covers:

- The sub-category **#1A Sustainable** covers sustainable investments with environmental or social objectives.
- The sub-category **#1B Other E/S characteristics** covers investments aligned with the environmental or social characteristics that do not qualify as sustainable investments.

How does the use of derivatives attain the environmental or social characteristics promoted by the financial product?

The Sub-fund does not make use of derivatives to attain the environmental or social characteristics promoted by the financial product. The Sub-fund may make use of derivatives for both hedging, liquidity and efficient portfolio management as well as investment purposes. Exchange traded and over-the-counter derivatives are permitted, including but not limited to futures, swaps, options and currency forwards. Whilst the Subfund may use derivatives both for investment purposes as well as for hedging and efficient portfolio management, it does not utilize derivatives for such purposes outside the intended share of investments allocated to the 'Other' category.

Good governance practices include sound management structures, employee relations, remuneration of staff and tax

compliance.



Asset allocation describes the share of investments in specific assets.

Taxonomy-aligned activities are expressed as a share of:

- turnover
 reflecting the
 share of revenue
 from green
 activities of
 investee
 companies
- capital
 expenditure
 (CapEx) showing
 the green
 investments made
 by investee
 companies, e.g. for
 a transition to a
 green economy.
- operational expenditure (OpEx) reflecting green operational activities of investee companies.

January 2023 536 / 1075

In case the Sub-fund uses derivatives, the underlying shall comply with the investment policy. Where relevant, minimum environmental or social safeguards are taken into account.



To what minimum extent are sustainable investments with an environmental objective aligned with the EU Taxonomy?

0%. The Sub-fund does not intend to make Taxonomy-aligned investments. It cannot be excluded that among the Sub-fund's holdings certain investments are Taxonomy aligned. The Sub-fund will report on Taxonomy-aligned investment in the periodic disclosures. In the future, once data-availability in relation to the EU Taxonomy will improve, Robeco might consider setting a target based on turnover or CAPEX. Robeco currently relies on third-party data, including data in relation to companies that do not disclose on the EU Taxonomy alignment of their activities. EU Taxonomy-alignment data is not yet subject to a review by third parties. The Sub-fund only makes investments in equity and therefore it does not have sovereign exposures. The expected level of alignment with and without sovereign bonds is the same.

Enabling activities directly enable other activities to make a substantial contribution to an environmental objective. **Transitional** activities are activities for which low-carbon alternatives are not vet available and among others have greenhouse gas emission levels

corresponding to


performance.

the best



The two graphs below show in green the minimum percentage of investments that are aligned with the EU Taxonomy. As there is no appropriate methodology to determine the Taxonomy-alignment of sovereign bonds*, the first graph shows the Taxonomy alignment in relation to all the investments of the financial product including sovereign bonds, while the second graph shows the Taxonomy alignment only in relation to the investments of the financial product other than sovereign bonds.





- * For the purpose of these graphs, 'sovereign bonds' consist of all sovereign exposures
 - What is the minimum share of investments in transitional and enabling activities?

0%



What is the minimum share of sustainable investments with an environmental objective that are not aligned with the EU Taxonomy?

The Sub-fund intends to make sustainable investments, measured as positive scores via Robeco's SDG Framework. Among those could be investments with environmental objectives that do not qualify as Taxonomy-aligned. The environmental objectives of the Sub-fund are attained by investing in companies that score positively on SDG 12 (Responsible consumption and production), SDG 13 (Climate action), SDG 14 (Life below water), and SDG 15 (Life on land) in Robeco's SDG Framework. While the sum of sustainable investments with an environmental objective and socially sustainable investments always adds up to the Subfund's minimum proportion of 50% sustainable investments, we do not commit to a minimum share of sustainable investments with an environmental objective because the Sub-fund's investment strategy does not have a specific environmental investment objective. Therefore, the minimum share of sustainable investments with an environmental objective is 0%.



What is the minimum share of socially sustainable investments?

The Sub-fund intends to make sustainable investments, measured as positive scores via Robeco's SDG Framework. Among those could be investments with social objectives. The social objectives of the Sub-fund are attained by investing in companies that score positively on SDG 1 (No poverty), SDG 2 (Zero hunger), SDG 3 (Good health and well-being), SDG 4 (Quality education), SDG 5 (Gender equality), SDG 6 (Clear water and

January 2023 537 / 1075

sanitation), SDG 7 (Affordable and clean energy), SDG 8 (Decent work and economic growth), SDG 9 (Industry, innovation and infrastructure), SDG 10 (Reduced inequalities), SDG 11 (Sustainable cities and communities), SDG 16 (Peace, justice and strong institutions) and SDG 17 (Partnerships for the goals), in Robeco's SDG Framework. While the sum of socially sustainable investments and sustainable investments with an environmental objective always adds up to the Sub-fund's minimum proportion of 50% sustainable investments, we do not commit to a minimum share of socially sustainable investment because the Subfund's investment strategy does not have a specific socially sustainable investment objective. Therefore, the minimum share of socially sustainable investments is 0%.



What investments are included under "#2 Other", what is their purpose and are there any minimum environmental or social safeguards?

The type of instruments included under "#2 Other" and their purpose are outlined in Annex I of this Prospectus under the header 'Financial instruments and investment restrictions'. Amongst others, the use of cash, cash equivalents and derivatives is included under "#2 Other". The Sub-fund may make use of derivatives for hedging, liquidity and efficient portfolio management as well as investment purposes (in line with the investment policy). Where relevant, minimum environmental or social safeguards apply to the underlying securities.



Reference benchmarks are

indexes to measure whether

the financial

social

product attains the environmental or

characteristics that they promote.

Is a specific index designated as a reference benchmark to determine whether this financial product is aligned with the environmental and/or social characteristics that it promotes?

Not applicable

How is the reference benchmark continuously aligned with each of the environmental or social characteristics promoted by the financial product?

Not applicable

How is the alignment of the investment strategy with the methodology of the index ensured on a continuous basis?

Not applicable

How does the designated index differ from a relevant broad market index?

Not applicable

Where can the methodology used for the calculation of the designated index be found?

Not applicable



Where can I find more product specific information online?

- More product-specific information can be found on the website: https://www.robeco.com/en/funds/
- o Robeco's PAI Statement can be accessed via the following link: https://www.robeco.com/docm/docu-robeco-principal-adverse-impact-statement.pdf
- Robeco's Good Governance test can be accessed via the following link: https://www.robeco.com/docm/docu-robeco-good-governance-policy.pdf

January 2023 538 / 1075

Sustainable

investment means an investment in an

economic activity

provided that the investment does not significantly harm any environmental or social objective and that the investee companies

follow good governance practices.

The **EU Taxonomy** is a classification system laid down in Regulation (EU) 2020/852,

establishing a list of environmentally sustainable

economic activities. That Regulation does not lay down a list of socially sustainable economic activities.

investments with an environmental objective might be aligned with the Taxonomy or not.

Sustainable

that contributes to an environmental or social objective, m) Robeco QI Emerging Markets Sustainable Active Equities

Pre-contractual disclosure for the financial products referred to in Article 8, paragraphs 1, 2 and 2a, of Regulation (EU) 2019/2088 and Article 6, first paragraph, of Regulation (EU) 2020/852

Product name: Robeco QI Emerging Markets Sustainable Active Equities

Legal entity identifier: 549300CZ8S23ZD8TW786

Environmental and/or social characteristics

Does this financial product have a sustainable investment objective?		
Yes	• No	
It will make a minimum of sustainable investments with an environmental objective:% in economic activities that qualify as environmentally sustainable under the EU Taxonomy in economic activities that do not qualify as environmentally sustainable under the EU Taxonomy	characteristics and while it does not have as its objective a sustainable investment, it will have a minimum proportion of 60% of sustainable investments with an environmental objective in economic activities that qualify as environmentally sustainable under the EU Taxonomy with an environmental objective in economic activities that do not qualify as environmentally sustainable under the EU Taxonomy with a social objective	
It will make a minimum of sustainable investments with a social objective:%	It promotes E/S characteristics, but will not make any sustainable investments	



What environmental and/or social characteristics are promoted by this financial product?

The Sub-fund has the following E/S characteristics:

- 1. The Sub-fund promotes good governance and sustainable corporate practices through proxy voting, which contributes to long-term shareholder value creation. This includes taking an active stance on social and environmental topics through Robeco's proxy voting policy.
- 2. The Sub-fund promotes having a substantially lower environmental footprint than the general market index.
- 3. The Sub-fund promotes certain minimum environmental and social safeguards through applying exclusion criteria with regards to products and business practices that Robeco believes are detrimental to society and incompatible with sustainable investment strategies.

Sustainability indicators measure how the environmental or social characteristics promoted by the financial product are attained.

January 2023 539 / 1075



- 4. The Sub-fund promotes adherence to and conducting business activities in accordance with the United Nations Universal Declaration of Human Rights, the International Labor Organization's (ILO) labor standards, the United Nations Guiding Principles for Business and Human Rights (UNGPs), the United Nations Global Compact (UNGC) and the OECD Guidelines for Multinational Enterprises.
- 5. The Sub-fund promotes investment in a portfolio that avoid significant harm to the Sustainable Development Goals (SDGs).
- 6. The Sub-fund has a substantially better weighted average ESG score than the general market index.

There is no reference benchmark designated for the purpose of attaining the environmental or social characteristics promoted by the Sub-Fund.

What sustainability indicators are used to measure the attainment of each of the environmental or social characteristics promoted by this financial product?

The Sub-fund has the following sustainability indicators:

- 1. The number of holdings and agenda items voted.
- 2. The Sub-fund's weighted carbon, water and waste footprint score compared to the general market index.
- 3. The % of investments in securities that are on Robeco's Exclusion list as result of the application of Robeco's Exclusion policy.
- 4. The % of holdings that are in violation of the ILO standards, UNGPs, UNGC or OECD Guidelines for Multinational Enterprises.
- 5. The proportion of companies that hold a high or medium negative SDG score (-3 or -2) based on the internally developed SDG Framework.
- 6. The Sub-fund's weighted average ESG score compared to the general market index.
 - What are the objectives of the sustainable investments that the financial product partially intends to make and how does the sustainable investment contribute to such objectives?

The sustainable investments aim to contribute to the UN Sustainable Development Goals, that have both social and environmental objectives. Robeco uses its proprietary SDG Framework and related SDG scores to determine which issuers constitute a sustainable investment as referred to in art 2(17) SFDR. Positive SDG scores (+1, +2, +3) are regarded as sustainable investments.

How do the sustainable investments that the financial product partially intends to make, not cause significant harm to any environmental or social sustainable investment objective?

The sustainable investments do no significant harm to any environmental or social sustainable investment objective by considering a principal adverse impact and aligning with the OECD Guidelines for Multinational Enterprises and the UN Guiding Principles on Business and Human Rights. In addition, sustainable investments score positively on Robeco's SDG Framework, and therefore do not cause significant harm.

How have the indicators for adverse impacts on sustainability factors been taken into account?

A detailed description of the incorporation of principal adverse impacts is available via Robeco's Principal Adverse Impact Statement published on the Robeco website. In this statement, Robeco sets out its approach to identifying and prioritizing principal adverse impact, and how principal adverse impacts are considered as part of Robeco's investment due diligence process and procedures relating to research and analysis, exclusions and restrictions and/or voting and engagement. For sustainable investments, the PAI indicators have been taken into account by ensuring that the investments do no significant harm to any environmental or social objective. For this purpose, many PAI indicators are either directly or indirectly included in Robeco's SDG Framework to determine whether a company has significant impacts on the SDGs related to the PAI indicators.

January 2023 540 / 1075

— How are the sustainable investments aligned with the OECD Guidelines for Multinational Enterprises and the UN Guiding Principles on Business and Human Rights? Details:

The sustainable investments are aligned with the OECD Guidelines for Multinational Enterprises and the UN Guiding Principles on Business and Human Rights via both Robeco's Exclusion Policy as well as Robeco's SDG Framework.

Robeco's Exclusion Policy includes an explanation of how Robeco acts in accordance with the International Labor Organization (ILO) standards, United Nations Guiding Principles (UNGPs), United Nations Global Compact (UNGC) Principles and the Organization for Economic Co-operation and Development (OECD) Guidelines for Multinational Enterprises and is guided by these international treaties to assess the behavior of companies. Robeco continuously screens its investments for breaches of these principles. In case of a breach, the company will be excluded or engaged with, and is not considered a sustainable investment.

Robeco's SDG Framework screens for breaches on these principles in the final step of the framework. In this step, Robeco checks whether the company concerned has been involved in any controversies. Involvement in any controversy will result in a negative SDG score for the company, meaning it is not a sustainable investment.

The EU Taxonomy sets out a "do not significant harm" principle by which Taxonomy-aligned investments should not significantly harm EU Taxonomy objectives and is accompanied by specific EU criteria.

The "do no significant harm" principle applies only to those investments underlying the financial product that take into account the EU criteria for environmentally sustainable economic activities. The investments underlying the remaining portion of this financial product do not take into account the EU criteria for environmentally sustainable economic activities.

Any other sustainable investments must also not significantly harm any environmental or social objectives.



Does this financial product consider principal adverse impacts on sustainability factors?

×

Yes, _____

The Sub-fund considers principal adverse impacts on sustainability factors as referred to in Annex I of the SFDR Delegated Act.

Pre-investment, the following principal adverse impacts on sustainability factors are considered:

- o Via the applied normative and activity-based exclusions, the following PAIs are considered:
- Exposure to companies active in the fossil fuel sector (PAI 4, Table 1)
- Violations of the UN Global Compact Principles and Organisation for Economic Cooperation and Development (OECD) Guidelines for Multinational Enterprises (PAI 10, Table 1)
- Activities negatively affecting biodiversity-sensitive areas (PAI 7, Table 1). The consideration of this
 PAI is currently restricted to applying exclusions to palm oil producing companies and for any
 breaches to the UNGC, UNGP and OECD Guidelines for Multinational Enterprises in relation to
 biodiversity.

Principal adverse impacts are the most significant negative impacts of investment decisions on sustainability factors relating to environmental, social and employee matters, respect for human rights, anticorruption and antibribery matters.

January 2023 541 / 1075

542 / 1075

- Exposure to controversial weapons (anti-personnel mines, cluster munitions, chemical weapons (PAI 14, Table 1)
- o Via the environmental footprint performance targets of the Sub-Fund, the following PAIs are considered:
- Carbon footprint (PAI 2, Table 1)
- Water and waste indicators (PAI 7-9, Table 1). Robeco will use on water and waste footprint until data quality and coverage of the PAIs will improve.

Post-investment, the following principal adverse impacts on sustainability factors are taken into account:

- Via the application of the voting policy, the following PAIs are considered:
- All indicators related to GHG emissions (PAI 1-6, Table 1)
- Indicators in related to social and employee matters (PAI 10-13, Table 1; PAI 5-8, Table 3)
- o Via Robeco's entity engagement program, the following PAIs are considered:
- All indicators related to Climate and other environment-related indicators (PAI 1-9, Table 1)
- Violations of the UN Global Compact Principles and Organisation for Economic Cooperation and Development (OECD) Guidelines for Multinational Enterprises (PAI 10, Table 1)
- In addition, based on a yearly review of Robeco's performance on all mandatory and selected voluntary indicators, holdings of the Sub-fund that cause adverse impact might be selected for engagement.

More information is available via Robeco's Principal Adverse Impact Statement, published on Robeco's website. The Sub-fund will periodically report how it has considered the principal adverse impacts of its investments in the Company's annual report, which will be made available each year on or before 30 April at the Sub-fund page highlighted in final section of this document.





The investment

strategy guides

factors such as investment

decisions based on

objectives and risk

investment

tolerance.

What investment strategy does this financial product follow?

Robeco QI Emerging Markets Sustainable Active Equities is an actively managed fund that invests in stocks of companies in emerging markets. The selection of these stocks is based on a quantitative model as described in the Investment policy strategy paragraph in Appendix I of this Prospectus. The strategy integrates sustainability indicators on a continuous basis as part of the stock selection process. Amongst others, the Sub-fund applies norms-based and activity-based exclusions, Robeco's good governance policy and considers Principal Adverse Impacts in the investment process.

What are the binding elements of the investment strategy used to select the investments to attain each of the environmental or social characteristics promoted by this financial product?

The Sub-fund has the following binding elements:

- 1. All equity holdings have a granted right to vote and Robeco exerts that right by voting according to Robeco's Proxy Voting Policy, unless impediments occur (e.g. share blocking). Robeco's Proxy Voting Policy can be found at https://www.robeco.com/docm/docu-robeco-stewardship-policy.pdf.
- 2. The Sub-fund's weighted water and waste footprint score is at least 20% better than that of the general market index. The Sub-fund's weighted carbon footprint score is at least 30% better than that of the market index.

that of the market index.

January 2023

- 3. The Sub-fund's portfolio with Robeco's Exclusion complies Policy (https://www.robeco.com/docm/docu-exclusion-policy.pdf), that is based on exclusion criteria with regards to products and business practices that Robeco believes are detrimental to society and incompatible with sustainable investment strategies. This means that the Sub-fund has 0% exposure to excluded securities, taking into account a grace period. Information with regards to the on the Sub-fund's of the exclusions universe can https://www.robeco.com/docm/docu-exclusion-list.pdf.
- 4. The Sub-fund avoids investment in companies that are in breach of the ILO standards, UNGPs, UNGC or OECD Guidelines for Multinational Enterprises. Companies that breach the international norms will be excluded from the investment universe.
- 5. The Sub-fund excludes all high or medium negative SDG scores (-3 or -2) based on the internally developed SDG Framework.
- 6. The Sub-fund's weighted average ESG score is at least 10% better than that of the general market index.
 - What is the committed minimum rate to reduce the scope of the investments considered prior to the application of that investment strategy?

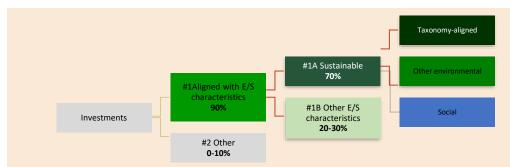
The Sub-Fund does not commit to a minimum rate to reduce the scope of investments prior to the application of the investment strategy.

What is the policy to assess good governance practices of the investee companies?

Robeco has a Good Governance policy to assess governance practices of companies. The policy describes how Robeco determines if and when a company does not follow good governance practices and is therefore excluded from the initial investment universe for Article 8 and 9 products. Robeco's Good Governance policy applies to the Sub-fund and tests on a set of governance criteria that reflect widely recognized industry-established norms and include topics as employee relations, management structure, tax compliance and remuneration. A link to the good governance test is made available in the final section of this document.

What is the asset allocation planned for this financial product?

At least 90% of the investments are aligned with the E/S characteristics of the Sub-fund. The Sub-fund plans to make a minimum of 60% sustainable investments, measured by positive scores via Robeco's SDG Framework. The investments in the category Other, estimated between 0-10%, are mostly in cash and cash equivalents. The planned asset allocation is monitored continuously, and evaluated on a yearly basis.



#1 Aligned with E/S characteristics includes the investments of the financial product used to attain the environmental or social characteristics promoted by the financial product.

#20ther includes the remaining investments of the financial product which are neither aligned with the environmental or social characteristics, nor are qualified as sustainable investments.

The category #1 Aligned with E/S characteristics covers:

- The sub-category **#1A Sustainable** covers sustainable investments with environmental or social objectives.
- The sub-category **#1B Other E/S characteristics** covers investments aligned with the environmental or social characteristics that do not qualify as sustainable investments.

Good governance practices include sound management structures, employee relations, remuneration of staff and tax compliance.



Asset allocation describes the share of investments in specific assets.

January 2023 543 / 1075

Taxonomy-aligned activities are expressed as a share of:

- turnover
 reflecting the
 share of revenue
 from green
 activities of
 investee
 companies
- expenditure
 (CapEx) showing the green investments made by investee companies, e.g. for a transition to a green economy.
- operational expenditure (OpEx) reflecting green operational activities of investee companies.

directly enable other activities to make a substantial contribution to an environmental objective. **Transitional** activities are activities for which low-carbon alternatives are not yet available and among others have greenhouse gas emission levels corresponding to the best performance.

Enabling activities

How does the use of derivatives attain the environmental or social characteristics promoted by the financial product?

The Sub-fund does not make use of derivatives to attain the environmental or social characteristics promoted by the financial product. The Sub-fund may make use of derivatives for both hedging, liquidity and efficient portfolio management as well as investment purposes. Exchange traded and over-the-counter derivatives are permitted, including but not limited to futures, swaps, options and currency forwards. Whilst the Subfund may use derivatives both for investment purposes as well as for hedging and efficient portfolio management, it does not utilize derivatives for such purposes outside the intended share of investments allocated to the 'Other' category.

In case the Sub-fund uses derivatives, the underlying shall comply with the investment policy. Where relevant, minimum environmental or social safeguards are taken into account.




To what minimum extent are sustainable investments with an environmental objective aligned with the EU Taxonomy?

0%. The Sub-fund does not intend to make Taxonomy-aligned investments. It cannot be excluded that among the Sub-fund's holdings certain investments are Taxonomy aligned. The Sub-fund will report on Taxonomy-aligned investment in the periodic disclosures. In the future, once data-availability in relation to the EU Taxonomy will improve, Robeco might consider setting a target based on turnover or CAPEX. Robeco currently relies on third-party data, including data in relation to companies that do not disclose on the EU Taxonomy alignment of their activities. EU Taxonomy-alignment data is not yet subject to a review by third parties. The Sub-fund only makes investments in equity and therefore it does not have sovereign exposures. The expected level of alignment with and without sovereign bonds is the same.

The two graphs below show in green the minimum percentage of investments that are aligned with the EU Taxonomy. As there is no appropriate methodology to determine the Taxonomy-alignment of sovereign bonds*, the first graph shows the Taxonomy alignment in relation to all the investments of the financial product including sovereign bonds, while the second graph shows the Taxonomy alignment only in relation to the investments of the financial product other than sovereign bonds.





- * For the purpose of these graphs, 'sovereign bonds' consist of all sovereign exposures
 - What is the minimum share of investments in transitional and enabling activities?

0%



What is the minimum share of sustainable investments with an environmental objective that are not aligned with the EU Taxonomy?

The Sub-fund intends to make sustainable investments, measured as positive scores via Robeco's SDG Framework. Among those could be investments with environmental objectives that do not qualify as Taxonomy-aligned. The environmental objectives of the Sub-fund are attained by investing in companies that score positively on SDG 12 (Responsible consumption and production), SDG 13 (Climate action), SDG 14 (Life below water), and SDG 15 (Life on land) in Robeco's SDG Framework. While the sum of sustainable investments with an environmental objective and socially sustainable investments always adds up to the Subfund's minimum proportion of 60% sustainable investments, we do not commit to a minimum share of

January 2023 544 / 1075

are
sustainable
investments with an
environmental
objective that do
not take into
account the criteria
for environmentally

sustainable

under the EU

Taxonomy.

economic activities

sustainable investments with an environmental objective because the Sub-fund's investment strategy does not have a specific environmental investment objective. Therefore, the minimum share of sustainable investments with an environmental objective is 0%.



What is the minimum share of socially sustainable investments?

The Sub-fund intends to make sustainable investments, measured as positive scores via Robeco's SDG Framework. Among those could be investments with social objectives. The social objectives of the Sub-fund are attained by investing in companies that score positively on SDG 1 (No poverty), SDG 2 (Zero hunger), SDG 3 (Good health and well-being), SDG 4 (Quality education), SDG 5 (Gender equality), SDG 6 (Clear water and sanitation), SDG 7 (Affordable and clean energy), SDG 8 (Decent work and economic growth), SDG 9 (Industry, innovation and infrastructure), SDG 10 (Reduced inequalities), SDG 11 (Sustainable cities and communities), SDG 16 (Peace, justice and strong institutions) and SDG 17 (Partnerships for the goals), in Robeco's SDG Framework. While the sum of socially sustainable investments and sustainable investments with an environmental objective always adds up to the Sub-fund's minimum proportion of 60% sustainable investments, we do not commit to a minimum share of socially sustainable investment objective. Therefore, the minimum share of socially sustainable investment objective. Therefore, the minimum share of socially sustainable investments is 0%.



What investments are included under "#2 Other", what is their purpose and are there any minimum environmental or social safeguards?

The type of instruments included under "#2 Other" and their purpose are outlined in Annex I of this Prospectus under the header 'Financial instruments and investment restrictions'. Amongst others, the use of cash, cash equivalents and derivatives is included under "#2 Other". The Sub-fund may make use of derivatives for hedging, liquidity and efficient portfolio management as well as investment purposes (in line with the investment policy). Where relevant, minimum environmental or social safeguards apply to the underlying securities.



Is a specific index designated as a reference benchmark to determine whether this financial product is aligned with the environmental and/or social characteristics that it promotes?

Not applicable

How is the reference benchmark continuously aligned with each of the environmental or social characteristics promoted by the financial product?

Not applicable

How is the alignment of the investment strategy with the methodology of the index ensured on a continuous basis?

Not applicable

How does the designated index differ from a relevant broad market index?

Not applicable

Where can the methodology used for the calculation of the designated index be found?

Not applicable

Reference benchmarks are indexes to measure whether the financial product attains the environmental or social characteristics that they promote.

January 2023 545 / 1075



Where can I find more product specific information online?

More product-specific information can be found on the website:

- o https://www.robeco.com/en/funds/
- o Robeco's PAI Statement can be accessed via the following link: https://www.robeco.com/docm/docu-robeco-principal-adverse-impact-statement.pdf
- o Robeco's Good Governance test can be accessed via the following link: https://www.robeco.com/docm/docu-robeco-good-governance-policy.pdf

January 2023 546 / 1075

Sustainable investment means
an investment in an

economic activity that contributes to

provided that the investment does not significantly harm any environmental or social objective and that the investee companies

follow good governance practices.

The **EU Taxonomy** is a classification system laid down in Regulation (EU) 2020/852,

establishing a list of environmentally sustainable

economic activities. That Regulation does not lay down a list of socially sustainable economic activities.

investments with an environmental objective might be aligned with the Taxonomy or not.

Sustainable

an environmental or social objective,

n) Robeco QI Global Developed Conservative Equities

Pre-contractual disclosure for the financial products referred to in Article 8, paragraphs 1, 2 and 2a, of Regulation (EU) 2019/2088 and Article 6, first paragraph, of Regulation (EU) 2020/852

Product name: Robeco QI Global Developed Conservative Equities

Legal entity identifier: 213800WBAS5AB8ING173

Environmental and/or social characteristics

Does this financial product have a sustainable investment objective?		
Yes	• No	
It will make a minimum of sustainable investments with an environmental objective:% in economic activities that qualify as environmentally sustainable under the EU Taxonomy in economic activities that do not qualify as environmentally sustainable under the EU Taxonomy	It promotes Environmental/Social (E/S) characteristics and while it does not have as its objective a sustainable investment, it will have a minimum proportion of 50% of sustainable investments with an environmental objective in economic activities that qualify as environmentally sustainable under the EU Taxonomy with an environmental objective in economic activities that do not qualify as environmentally sustainable under the EU Taxonomy with a social objective	
It will make a minimum of sustainable investments with a social objective:%	It promotes E/S characteristics, but will not make any sustainable investments	

Sustainability indicators measure how the environmental or social characteristics promoted by the financial product are

attained.

What environmental and/or social characteristics are promoted by this financial product?

The Sub-fund has the following E/S characteristics:

- 1. The Sub-fund promotes good governance and sustainable corporate practices through proxy voting, which contributes to long-term shareholder value creation. This includes taking an active stance on social and environmental topics through Robeco's proxy voting policy.
- 2. The Sub-fund promotes certain minimum environmental and social safeguards through applying exclusion criteria with regards to products and business practices that Robeco believes are detrimental to society and incompatible with sustainable investment strategies.
- 3. The Sub-fund promotes having a lower environmental footprint than the general market index.
- 4. The Sub-fund promotes adherence to and conducting business activities in accordance with the United Nations Universal Declaration of Human Rights, the International Labor Organization's (ILO)

January 2023 547 / 1075

labor standards, the United Nations Guiding Principles for Business and Human Rights (UNGPs), the United Nations Global Compact (UNGC) and the OECD Guidelines for Multinational Enterprises, by scrutinizing companies that violate these principles.

5. The Sub-fund's promotes having a weighted average ESG score that is better than that of the general market index.

There is no reference benchmark designated for the purpose of attaining the environmental or social characteristics promoted by the Sub-fund.

What sustainability indicators are used to measure the attainment of each of the environmental or social characteristics promoted by this financial product?

The Sub-fund has the following sustainability indicators:

- The number of holdings and agenda items voted.
- 2. The % of investments in securities that are on Robeco's Exclusion list as result of the application of Robeco's Exclusion policy.
- 3. The Sub-fund's weighted carbon, water and waste footprint score compared to the general market index
- 4. The number of companies that are in violation of the ILO standards, UNGPs, UNGC or OECD Guidelines for Multinational Enterprises and hence are a part of the Enhanced Engagement program.
- 5. The Sub-fund's weighted average ESG score compared to the general market index.
- What are the objectives of the sustainable investments that the financial product partially intends to make and how does the sustainable investment contribute to such objectives?

The sustainable investments aim to contribute to the UN Sustainable Development Goals, that have both social and environmental objectives. Robeco uses its proprietary SDG Framework and related SDG scores to determine which issuers constitute a sustainable investment as referred to in art 2(17) SFDR. Positive SDG scores (+1, +2, +3) are regarded as sustainable investments.

How do the sustainable investments that the financial product partially intends to make, not cause significant harm to any environmental or social sustainable investment objective?

The sustainable investments do no significant harm to any environmental or social sustainable investment objective by considering a principal adverse impact and aligning with the OECD Guidelines for Multinational Enterprises and the UN Guiding Principles on Business and Human Rights. In addition, sustainable investments score positively on Robeco's SDG Framework, and therefore do not cause significant harm.

How have the indicators for adverse impacts on sustainability factors been taken into account?

A detailed description of the incorporation of principal adverse impacts is available via Robeco's Principal Adverse Impact Statement published on the Robeco website. In this statement, Robeco sets out its approach to identifying and prioritizing principal adverse impact, and how principal adverse impacts are considered as part of Robeco's investment due diligence process and procedures relating to research and analysis, exclusions and restrictions and/or voting and engagement. For sustainable investments, the PAI indicators have been taken into account by ensuring that the investments do no significant harm to any environmental or social objective. For this purpose, many PAI indicators are either directly or indirectly included in Robeco's SDG Framework to determine whether a company has significant impacts on the SDGs related to the PAI indicators.

Principal adverse impacts are the most significant negative impacts of investment decisions on sustainability factors relating to environmental, social and employee matters, respect for human rights, anticorruption and antibribery matters.

January 2023 548 / 1075

How are the sustainable investments aligned with the OECD Guidelines for Multinational Enterprises and the UN Guiding Principles on Business and Human Rights? Details:

The sustainable investments are aligned with the OECD Guidelines for Multinational Enterprises and the UN Guiding Principles on Business and Human Rights via both Robeco's Exclusion Policy as well as Robeco's SDG Framework.

Robeco's Exclusion Policy includes an explanation of how Robeco acts in accordance with the International Labor Organization (ILO) standards, United Nations Guiding Principles (UNGPs), United Nations Global Compact (UNGC) Principles and the Organization for Economic Co-operation and Development (OECD) Guidelines for Multinational Enterprises and is guided by these international treaties to assess the behavior of companies. Robeco continuously screens its investments for breaches of these principles. In case of a breach, the company will be excluded or engaged with, and is not considered a sustainable investment.

Robeco's SDG Framework screens for breaches on these principles in the final step of the framework. In this step, Robeco checks whether the company concerned has been involved in any controversies. Involvement in any controversy will result in a negative SDG score for the company, meaning it is not a sustainable investment.

The EU Taxonomy sets out a "do not significant harm" principle by which Taxonomy-aligned investments should not significantly harm EU Taxonomy objectives and is accompanied by specific EU criteria.

The "do no significant harm" principle applies only to those investments underlying the financial product that take into account the EU criteria for environmentally sustainable economic activities. The investments underlying the remaining portion of this financial product do not take into account the EU criteria for environmentally sustainable economic activities.

Any other sustainable investments must also not significantly harm any environmental or social objectives.



Does this financial product consider principal adverse impacts on sustainability factors?

•	Yes.	
	ı CJ,	

The Sub-fund considers principal adverse impacts on sustainability factors as referred to in Annex I of the SFDR Delegated Act.

Pre-investment, the following principal adverse impacts on sustainability factors are considered:

- o Via the applied normative and activity-based exclusions, the following PAIs are considered:
- Exposure to companies active in the fossil fuel sector (PAI 4, Table 1)
- Violations of the UN Global Compact Principles and Organisation for Economic Cooperation and Development (OECD) Guidelines for Multinational Enterprises (PAI 10, Table 1)
- Activities negatively affecting biodiversity-sensitive areas (PAI 7, Table 1). The consideration of this
 PAI is currently restricted to applying exclusions to palm oil producing companies and for any
 breaches to the UNGC, UNGP and OECD Guidelines for Multinational Enterprises in relation to
 biodiversity.

January 2023 549 / 1075

- Exposure to controversial weapons (anti-personnel mines, cluster munitions, chemical weapons (PAI 14, Table 1)
- Via the environmental footprint performance targets of the Sub-Fund, the following PAIs are considered:
- Carbon footprint (PAI 2, Table 1)
- Water and waste indicators (PAI 7-9, Table 1). Robeco will use on water and waste footprint until data quality and coverage of the PAIs will improve.

Post-investment, the following principal adverse impacts on sustainability factors are taken into account:

- o Via the application of the voting policy, the following PAIs are considered:
- All indicators related to GHG emissions (PAI 1-6, Table 1)
- Indicators in related to social and employee matters (PAI 10-13, Table 1; PAI 5-8, Table 3)
- o Via Robeco's entity engagement program, the following PAIs are considered:
- All indicators related to Climate and other environment-related indicators (PAI 1-9, Table 1)
- Violations of the UN Global Compact Principles and Organisation for Economic Cooperation and Development (OECD) Guidelines for Multinational Enterprises (PAI 10, Table 1)
- In addition, based on a yearly review of Robeco's performance on all mandatory and selected voluntary indicators, holdings of the Sub-fund that cause adverse impact might be selected for engagement.

More information is available via Robeco's Principal Adverse Impact Statement, published on Robeco's website. The Sub-fund will periodically report how it has considered the principal adverse impacts of its investments in the Company's annual report, which will be made available each year on or before 30 April at the Sub-fund page highlighted in final section of this document.



No



What investment strategy does this financial product follow?

Robeco QI Global Developed Conservative Equities is an actively managed fund that invests in low-volatility stocks in developed countries across the world. The selection of these stocks is based on a quantitative model as described in the Investment policy strategy paragraph in Appendix I of this Prospectus. Conservative refers to the focus on equities that show a lower expected volatility than average global equity. The strategy integrates sustainability indicators on a continuous basis as part of the stock selection process. Amongst others, the Sub-fund applies norms-based and activity-based exclusions, Robeco's good governance policy and considers Principal Adverse Impacts in the investment process.



What are the binding elements of the investment strategy used to select the investments to attain each of the environmental or social characteristics promoted by this financial product?

The Sub-fund has the following binding elements:

- 1. All equity holdings have a granted right to vote and Robeco exerts that right by voting according to Robeco's Proxy Voting Policy, unless impediments occur (e.g. share blocking). Robeco's Proxy Voting Policy can be found at https://www.robeco.com/docu-robeco-stewardship-policy.pdf.
- 2. The Sub-fund's portfolio complies with Robeco's Exclusion Policy (https://www.robeco.com/docm/docu-exclusion-policy.pdf), that is based on exclusion criteria with regards to products and business practices that Robeco believes are detrimental to society and incompatible with sustainable investment strategies. This means that the Sub-fund has 0% exposure to excluded securities, taking into account a grace period. Information with regards to the effects of the

The investment strategy guides investment decisions based on factors such as investment objectives and risk tolerance.

January 2023 550 / 1075

exclusions on the Sub-fund's universe can be found at https://www.robeco.com/docm/docu-exclusion-list.pdf

- 3. The Sub-fund's weighted carbon, water and waste footprint score is a better than that of the general market index.
- 4. The Sub-fund scrutinizes investment in companies that are in breach of the ILO standards, UNGPs, UNGC or OECD Guidelines for Multinational Enterprises. If a company in the portfolio breaches one of the international guidelines during the investment period, the company will become part of the Enhanced Engagement program. When engagement is deemed highly unlikely to succeed, the company might be excluded directly.
- 5. The Sub-fund's weighted average ESG score is better than that of the general market index.
 - What is the committed minimum rate to reduce the scope of the investments considered prior to the application of that investment strategy?

The Sub-Fund does not commit to a minimum rate to reduce the scope of investments prior to the application of the investment strategy.

What is the policy to assess good governance practices of the investee companies?

Robeco has a Good Governance policy to assess governance practices of companies. The policy describes how Robeco determines if and when a company does not follow good governance practices and is therefore excluded from the initial investment universe for Article 8 and 9 products. Robeco's Good Governance policy applies to the Sub-fund and tests on a set of governance criteria that reflect widely recognized industry-established norms and include topics as employee relations, management structure, tax compliance and remuneration. A link to the good governance test is made available in the final section of this document.

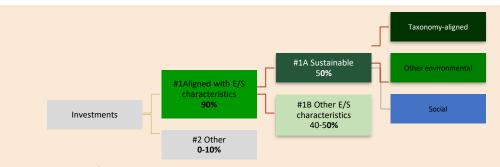




Asset allocation describes the share of investments in specific assets.

What is the asset allocation planned for this financial product?

At least 90% of the investments are aligned with the E/S characteristics of the Sub-fund. The Sub-fund plans to make a minimum of 50% sustainable investments, measured by positive scores via Robeco's SDG Framework. The investments in the category Other, estimated between 0-10%, are mostly in cash and cash equivalents. The planned asset allocation is monitored continuously, and evaluated on a yearly basis.



#1 Aligned with E/S characteristics includes the investments of the financial product used to attain the environmental or social characteristics promoted by the financial product.

#20ther includes the remaining investments of the financial product which are neither aligned with the environmental or social characteristics, nor are qualified as sustainable investments.

The category **#1 Aligned with E/S characteristics** covers:

- The sub-category **#1A Sustainable** covers sustainable investments with environmental or social objectives.
- The sub-category **#1B Other E/S characteristics** covers investments aligned with the environmental or social characteristics that do not qualify as sustainable investments.

January 2023 551 / 1075

Taxonomy-aligned activities are expressed as a share of:

- turnover
 reflecting the
 share of revenue
 from green
 activities of
 investee
 companies
- capital
 expenditure
 (CapEx) showing
 the green
 investments made
 by investee
 companies, e.g. for
 a transition to a
 green economy.
- operational expenditure (OpEx) reflecting green operational activities of investee companies.

Enabling activities directly enable other activities to make a substantial contribution to an environmental objective.

Transitional activities are activities for which low-carbon alternatives are not yet available and among others have greenhouse gas emission levels corresponding to the best performance.

How does the use of derivatives attain the environmental or social characteristics promoted by the financial product?


The Sub-fund does not make use of derivatives to attain the environmental or social characteristics promoted by the financial product. The Sub-fund may make use of derivatives for both hedging, liquidity and efficient portfolio management as well as investment purposes. Exchange traded and over-the-counter derivatives are permitted, including but not limited to futures, swaps, options and currency forwards. Whilst the Subfund may use derivatives both for investment purposes as well as for hedging and efficient portfolio management, it does not utilize derivatives for such purposes outside the intended share of investments allocated to the 'Other' category.


In case the Sub-fund uses derivatives, the underlying shall comply with the investment policy. Where relevant, minimum environmental or social safeguards are taken into account.

To what minimum extent are sustainable investments with an environmental objective aligned with the EU Taxonomy?

0%. The Sub-fund does not intend to make Taxonomy-aligned investments. It cannot be excluded that among the Sub-fund's holdings certain investments are Taxonomy aligned. The Sub-fund will report on Taxonomy-aligned investment in the periodic disclosures. In the future, once data-availability in relation to the EU Taxonomy will improve, Robeco might consider setting a target based on turnover or CAPEX. Robeco currently relies on third-party data, including data in relation to companies that do not disclose on the EU Taxonomy alignment of their activities. EU Taxonomy-alignment data is not yet subject to a review by third parties. The Sub-fund only makes investments in equity and therefore it does not have sovereign exposures. The expected level of alignment with and without sovereign bonds is the same.

The two graphs below show in green the minimum percentage of investments that are aligned with the EU Taxonomy. As there is no appropriate methodology to determine the Taxonomy-alignment of sovereign bonds*, the first graph shows the Taxonomy alignment in relation to all the investments of the financial product including sovereign bonds, while the second graph shows the Taxonomy alignment only in relation to the investments of the financial product other than sovereign bonds.





- * For the purpose of these graphs, 'sovereign bonds' consist of all sovereign exposures
 - What is the minimum share of investments in transitional and enabling activities?

0%



What is the minimum share of sustainable investments with an environmental objective that are not aligned with the EU Taxonomy?

The Sub-fund intends to make sustainable investments, measured as positive scores via Robeco's SDG Framework. Among those could be investments with environmental objectives that do not qualify as Taxonomy-aligned. The environmental objectives of the Sub-fund are attained by investing in companies that score positively on SDG 12 (Responsible consumption and production), SDG 13 (Climate action), SDG 14 (Life below water), and SDG 15 (Life on land) in Robeco's SDG Framework. While the sum of sustainable investments with an environmental objective and socially sustainable investments always adds up to the Subfund's minimum proportion of 50% sustainable investments, we do not commit to a minimum share of sustainable investments with an environmental objective because the Sub-fund's investment strategy does not have a specific environmental investment objective. Therefore, the minimum share of sustainable investments with an environmental objective is 0%.



January 2023 552 / 1075



Reference benchmarks are

indexes to measure whether

the financial

social

product attains the environmental or

characteristics that

they promote.

What is the minimum share of socially sustainable investments?

The Sub-fund intends to make sustainable investments, measured as positive scores via Robeco's SDG Framework. Among those could be investments with social objectives. The social objectives of the Sub-fund are attained by investing in companies that score positively on SDG 1 (No poverty), SDG 2 (Zero hunger), SDG 3 (Good health and well-being), SDG 4 (Quality education), SDG 5 (Gender equality), SDG 6 (Clear water and sanitation), SDG 7 (Affordable and clean energy), SDG 8 (Decent work and economic growth), SDG 9 (Industry, innovation and infrastructure), SDG 10 (Reduced inequalities), SDG 11 (Sustainable cities and communities), SDG 16 (Peace, justice and strong institutions) and SDG 17 (Partnerships for the goals), in Robeco's SDG Framework. While the sum of socially sustainable investments and sustainable investments with an environmental objective always adds up to the Sub-fund's minimum proportion of 50% sustainable investments, we do not commit to a minimum share of socially sustainable investment objective. Therefore, the minimum share of socially sustainable investment objective. Therefore, the minimum share of socially sustainable investment objective. Therefore, the minimum share of socially sustainable investments is 0%.



What investments are included under "#2 Other", what is their purpose and are there any minimum environmental or social safeguards?

The type of instruments included under "#2 Other" and their purpose are outlined in Annex I of this Prospectus under the header 'Financial instruments and investment restrictions'. Amongst others, the use of cash, cash equivalents and derivatives is included under "#2 Other". The Sub-fund may make use of derivatives for hedging, liquidity and efficient portfolio management as well as investment purposes (in line with the investment policy). Where relevant, minimum environmental or social safeguards apply to the underlying securities.



Is a specific index designated as a reference benchmark to determine whether this financial product is aligned with the environmental and/or social characteristics that it promotes?

Not applicable

How is the reference benchmark continuously aligned with each of the environmental or social characteristics promoted by the financial product?

Not applicable

How is the alignment of the investment strategy with the methodology of the index ensured on a continuous basis?

Not applicable

How does the designated index differ from a relevant broad market index?

Not applicable

Where can the methodology used for the calculation of the designated index be found?

Not applicable



Where can I find more product specific information online?

 More product-specific information can be found on the website: https://www.robeco.com/en/funds/

January 2023 553 / 1075

- o Robeco's PAI Statement can be accessed via the following link: https://www.robeco.com/docm/docu-robeco-principal-adverse-impact-statement.pdf
- o Robeco's Good Governance test can be accessed via the following link: https://www.robeco.com/docm/docu-robeco-good-governance-policy.pdf

January 2023 554 / 1075

o) Robeco QI Global Developed Active Equities

Pre-contractual disclosure for the financial products referred to in Article 8, paragraphs 1, 2 and 2a, of Regulation (EU) 2019/2088 and Article 6, first paragraph, of Regulation (EU) 2020/852

Product name: Robeco QI Global Developed Active Equities Legal entity identifier: 213800IXA2GLSM2Z7310

Environmental and/or social characteristics

Does this financial product have a sustainable investment objective?		
Yes	• No	
It will make a minimum of sustainable investments with an environmental objective:% in economic activities that qualify as environmentally sustainable under the EU Taxonomy in economic activities that do not qualify as environmentally sustainable under the EU Taxonomy	 It promotes Environmental/Social (E/S) characteristics and while it does not have as its objective a sustainable investment, it will have a minimum proportion of 50% of sustainable investments with an environmental objective in economic activities that qualify as environmentally sustainable under the EU Taxonomy with an environmental objective in economic activities that do not qualify as environmentally sustainable under the EU Taxonomy with a social objective 	
It will make a minimum of sustainable investments with a social objective:%	It promotes E/S characteristics, but will not make any sustainable investments	

economic activities.
Sustainable
investments with an
environmental
objective might be
aligned with the
Taxonomy or not.

Sustainable investment means an investment in an

economic activity

social objective, provided that the investment does not significantly harm any environmental or social objective and that the investee companies

follow good governance practices.

The **EU Taxonomy** is a classification system laid down in Regulation (EU) 2020/852,

establishing a list of environmentally sustainable

economic activities. That Regulation does not lay down a list of socially sustainable

that contributes to an environmental or



What environmental and/or social characteristics are promoted by this financial product? The Sub-fund has the following E/S characteristics:

- 1. The Sub-fund promotes good governance and sustainable corporate practices through proxy voting, which contributes to long-term shareholder value creation. This includes taking an active stance on social and environmental topics through Robeco's proxy voting policy.
- 2. The Sub-fund promotes certain minimum environmental and social safeguards through applying exclusion criteria with regards to products and business practices that Robeco believes are detrimental to society and incompatible with sustainable investment strategies.
- 3. The Sub-fund promotes having a lower environmental footprint than the general market index.
- 4. The Sub-fund promotes adherence to and conducting business activities in accordance with the United Nations Universal Declaration of Human Rights, the International Labor Organization's (ILO)

Sustainability indicators measure how the environmental or social characteristics promoted by the financial product are attained.

January 2023 555 / 1075

labor standards, the United Nations Guiding Principles for Business and Human Rights (UNGPs), the United Nations Global Compact (UNGC) and the OECD Guidelines for Multinational Enterprises, by scrutinizing companies that violate these principles.

5. The Sub-fund's promotes having a weighted average ESG score that is better than that of the general market index.

There is no reference benchmark designated for the purpose of attaining the environmental or social characteristics promoted by the Sub-fund.

What sustainability indicators are used to measure the attainment of each of the environmental or social characteristics promoted by this financial product?

The Sub-fund has the following sustainability indicators:

- The number of holdings and agenda items voted.
- 2. The % of investments in securities that are on Robeco's Exclusion list as result of the application of Robeco's Exclusion policy.
- 3. The Sub-fund's weighted carbon, water and waste footprint score compared to the general market index
- 4. The number of companies that are in violation of the ILO standards, UNGPs, UNGC or OECD Guidelines for Multinational Enterprises and hence are a part of the Enhanced Engagement program.
- 5. The Sub-fund's weighted average ESG score compared to the general market index.
- What are the objectives of the sustainable investments that the financial product partially intends to make and how does the sustainable investment contribute to such objectives?

The sustainable investments aim to contribute to the UN Sustainable Development Goals, that have both social and environmental objectives. Robeco uses its proprietary SDG Framework and related SDG scores to determine which issuers constitute a sustainable investment as referred to in art 2(17) SFDR. Positive SDG scores (+1, +2, +3) are regarded as sustainable investments.

How do the sustainable investments that the financial product partially intends to make, not cause significant harm to any environmental or social sustainable investment objective?

The sustainable investments do no significant harm to any environmental or social sustainable investment objective by considering a principal adverse impact and aligning with the OECD Guidelines for Multinational Enterprises and the UN Guiding Principles on Business and Human Rights. In addition, sustainable investments score positively on Robeco's SDG Framework, and therefore do not cause significant harm.

How have the indicators for adverse impacts on sustainability factors been taken into account?

A detailed description of the incorporation of principal adverse impacts is available via Robeco's Principal Adverse Impact Statement published on the Robeco website. In this statement, Robeco sets out its approach to identifying and prioritizing principal adverse impact, and how principal adverse impacts are considered as part of Robeco's investment due diligence process and procedures relating to research and analysis, exclusions and restrictions and/or voting and engagement. For sustainable investments, the PAI indicators have been taken into account by ensuring that the investments do no significant harm to any environmental or social objective. For this purpose, many PAI indicators are either directly or indirectly included in Robeco's SDG Framework to determine whether a company has significant impacts on the SDGs related to the PAI indicators.

January 2023 556 / 1075

— How are the sustainable investments aligned with the OECD Guidelines for Multinational Enterprises and the UN Guiding Principles on Business and Human Rights? Details:

The sustainable investments are aligned with the OECD Guidelines for Multinational Enterprises and the UN Guiding Principles on Business and Human Rights via both Robeco's Exclusion Policy as well as Robeco's SDG Framework.

Robeco's Exclusion Policy includes an explanation of how Robeco acts in accordance with the International Labor Organization (ILO) standards, United Nations Guiding Principles (UNGPs), United Nations Global Compact (UNGC) Principles and the Organization for Economic Co-operation and Development (OECD) Guidelines for Multinational Enterprises and is guided by these international treaties to assess the behavior of companies. Robeco continuously screens its investments for breaches of these principles. In case of a breach, the company will be excluded or engaged with, and is not considered a sustainable investment. Robeco's SDG Framework screens for breaches on these principles in the final step of the framework. In this step, Robeco checks whether the company concerned has been involved in any controversies. Involvement in any controversy will result in a negative SDG score for the company, meaning it is not a sustainable investment.

The EU Taxonomy sets out a "do not significant harm" principle by which Taxonomy-aligned investments should not significantly harm EU Taxonomy objectives and is accompanied by specific EU criteria.

The "do no significant harm" principle applies only to those investments underlying the financial product that take into account the EU criteria for environmentally sustainable economic activities. The investments underlying the remaining portion of this financial product do not take into account the EU criteria for environmentally sustainable economic activities.

Any other sustainable investments must also not significantly harm any environmental or social objectives.



Does this financial product consider principal adverse impacts on sustainability factors?



Yes, _____

The Sub-fund considers principal adverse impacts on sustainability factors as referred to in Annex I of the SFDR Delegated Act.

Pre-investment, the following principal adverse impacts on sustainability factors are considered:

- o Via the applied normative and activity-based exclusions, the following PAIs are considered:
- Exposure to companies active in the fossil fuel sector (PAI 4, Table 1)
- Violations of the UN Global Compact Principles and Organisation for Economic Cooperation and Development (OECD) Guidelines for Multinational Enterprises (PAI 10, Table 1)
- Activities negatively affecting biodiversity-sensitive areas (PAI 7, Table 1). The consideration of this
 PAI is currently restricted to applying exclusions to palm oil producing companies and for any
 breaches to the UNGC, UNGP and OECD Guidelines for Multinational Enterprises in relation to
 biodiversity.
- Exposure to controversial weapons (anti-personnel mines, cluster munitions, chemical weapons (PAI 14, Table 1)

Principal adverse impacts are the most significant negative impacts of investment decisions on sustainability factors relating to environmental, social and employee matters, respect for human rights, anticorruption and antibribery matters.

January 2023 557 / 1075

- o Via the environmental footprint performance targets of the Sub-Fund, the following PAIs are considered:
- Carbon footprint (PAI 2, Table 1)
- Water and waste indicators (PAI 7-9, Table 1). Robeco will use on water and waste footprint until data quality and coverage of the PAIs will improve.

Post-investment, the following principal adverse impacts on sustainability factors are taken into account:

- o Via the application of the voting policy, the following PAIs are considered:
- All indicators related to GHG emissions (PAI 1-6, Table 1)
- Indicators in related to social and employee matters (PAI 10-13, Table 1; PAI 5-8, Table 3)
- o Via Robeco's entity engagement program, the following PAIs are considered:
- All indicators related to Climate and other environment-related indicators (PAI 1-9, Table 1)
- Violations of the UN Global Compact Principles and Organisation for Economic Cooperation and Development (OECD) Guidelines for Multinational Enterprises (PAI 10, Table 1)
- In addition, based on a yearly review of Robeco's performance on all mandatory and selected voluntary indicators, holdings of the Sub-fund that cause adverse impact might be selected for engagement.

More information is available via Robeco's Principal Adverse Impact Statement, published on Robeco's website. The Sub-fund will periodically report how it has considered the principal adverse impacts of its investments in the Company's annual report, which will be made available each year on or before 30 April at the Sub-fund page highlighted in final section of this document.



No

What investment strategy does this financial product follow?

Robeco QI Global Developed Active Equities is an actively managed fund that invests in stocks in developed countries across the world. The selection of these stocks is based on a quantitative model as described in the Investment policy strategy paragraph in Appendix I of this Prospectus. The strategy integrates sustainability indicators on a continuous basis as part of the stock selection process. Amongst others, the Sub-fund applies norms-based and activity-based exclusions, Robeco's good governance policy and considers Principal Adverse Impacts in the investment process.

What are the binding elements of the investment strategy used to select the investments to attain each of the environmental or social characteristics promoted by this financial product?

The Sub-fund has the following binding elements:

- All equity holdings have a granted right to vote and Robeco exerts that right by voting according to Robeco's Proxy Voting Policy, unless impediments occur (e.g. share blocking). Robeco's Proxy Voting Policy can be found at https://www.robeco.com/docm/docu-robeco-stewardship-policy.pdf.
- 2. The Sub-fund's portfolio complies with Robeco's Exclusion Policy (https://www.robeco.com/docm/docu-exclusion-policy.pdf), that is based on exclusion criteria with regards to products and business practices that Robeco believes are detrimental to society and incompatible with sustainable investment strategies. This means that the Sub-fund has 0% exposure to excluded securities, taking into account a grace period. Information with regards to the effects of the exclusions on the Sub-fund's universe can be found at https://www.robeco.com/docm/docu-exclusion-list.pdf
- 3. The Sub-fund's weighted carbon, water and waste footprint score is a better than that of the general market index.

The investment strategy guides investment decisions based on factors such as investment objectives and risk tolerance.

January 2023 558 / 1075

Good governance practices include sound management structures, employee relations, remuneration of staff and tax compliance.



Taxonomy-aligned activities are expressed as a share of:

- turnover
 reflecting the
 share of revenue
 from green
 activities of
 investee
 companies
- expenditure
 (CapEx) showing
 the green
 investments made
 by investee
 companies, e.g. for
 a transition to a
 green economy.
- operational expenditure (OpEx) reflecting green operational activities of investee companies.

- 4. The Sub-fund scrutinizes investment in companies that are in breach of the ILO standards, UNGPs, UNGC or OECD Guidelines for Multinational Enterprises. If a company in the portfolio breaches one of the international guidelines during the investment period, the company will become part of the Enhanced Engagement program. When engagement is deemed highly unlikely to succeed, the company might be excluded directly.
- 5. The Sub-fund's weighted average ESG score is better than that of the general market index.
- What is the committed minimum rate to reduce the scope of the investments considered prior to the application of that investment strategy?

The Sub-Fund does not commit to a minimum rate to reduce the scope of investments prior to the application of the investment strategy.

What is the policy to assess good governance practices of the investee companies?

Robeco has a Good Governance policy to assess governance practices of companies. The policy describes how Robeco determines if and when a company does not follow good governance practices and is therefore excluded from the initial investment universe for Article 8 and 9 products. Robeco's Good Governance policy applies to the Sub-fund and tests on a set of governance criteria that reflect widely recognized industry-established norms and include topics as employee relations, management structure, tax compliance and remuneration. A link to the good governance test is made available in the final section of this document.

What is the asset allocation planned for this financial product?

At least 90% of the investments are aligned with the E/S characteristics of the Sub-fund. The Sub-fund plans to make a minimum of 50% sustainable investments, measured by positive scores via Robeco's SDG Framework. The investments in the category Other, estimated between 0-10%, are mostly in cash and cash equivalents. The planned asset allocation is monitored continuously, and evaluated on a yearly basis.



#1 Aligned with E/S characteristics includes the investments of the financial product used to attain the environmental or social characteristics promoted by the financial product.

#20ther includes the remaining investments of the financial product which are neither aligned with the environmental or social characteristics, nor are qualified as sustainable investments.

The category #1 Aligned with E/S characteristics covers:

- The sub-category **#1A Sustainable** covers sustainable investments with environmental or social objectives.
- The sub-category **#1B Other E/S characteristics** covers investments aligned with the environmental or social characteristics that do not qualify as sustainable investments.

How does the use of derivatives attain the environmental or social characteristics promoted by the financial product?

The Sub-fund does not make use of derivatives to attain the environmental or social characteristics promoted by the financial product. The Sub-fund may make use of derivatives for both hedging, liquidity and efficient

January 2023 559 / 1075

portfolio management as well as investment purposes. Exchange traded and over-the-counter derivatives are permitted, including but not limited to futures, swaps, options and currency forwards. Whilst the Subfund may use derivatives both for investment purposes as well as for hedging and efficient portfolio management, it does not utilize derivatives for such purposes outside the intended share of investments allocated to the 'Other' category.

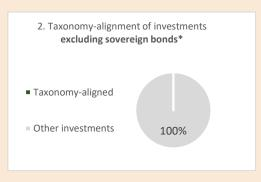


To what minimum extent are sustainable investments with an environmental objective aligned with the EU Taxonomy?

0%. The Sub-fund does not intend to make Taxonomy-aligned investments. It cannot be excluded that among the Sub-fund's holdings certain investments are Taxonomy aligned. The Sub-fund will report on Taxonomy-aligned investment in the periodic disclosures. In the future, once data-availability in relation to the EU Taxonomy will improve, Robeco might consider setting a target based on turnover or CAPEX. Robeco currently relies on third-party data, including data in relation to companies that do not disclose on the EU Taxonomy alignment of their activities. EU Taxonomy-alignment data is not yet subject to a review by third parties. The Sub-fund only makes investments in equity and therefore it does not have sovereign exposures. The expected level of alignment with and without sovereign bonds is the same.

The two graphs below show in green the minimum percentage of investments that are aligned with the EU Taxonomy. As there is no appropriate methodology to determine the Taxonomy-alignment of sovereign bonds*, the first graph shows the Taxonomy alignment in relation to all the investments of the financial product including sovereign bonds, while the second graph shows the Taxonomy alignment only in relation to the investments of the financial product other than sovereign bonds.





- * For the purpose of these graphs, 'sovereign bonds' consist of all sovereign exposures
 - What is the minimum share of investments in transitional and enabling activities?

0%.



What is the minimum share of sustainable investments with an environmental objective that are not aligned with the EU Taxonomy?

The Sub-fund intends to make sustainable investments, measured as positive scores via Robeco's SDG Framework. Among those could be investments with environmental objectives that do not qualify as Taxonomy-aligned. The environmental objectives of the Sub-fund are attained by investing in companies that score positively on SDG 12 (Responsible consumption and production), SDG 13 (Climate action), SDG 14 (Life below water), and SDG 15 (Life on land) in Robeco's SDG Framework. While the sum of sustainable investments with an environmental objective and socially sustainable investments always adds up to the Subfund's minimum proportion of 50% sustainable investments, we do not commit to a minimum share of sustainable investments with an environmental objective because the Sub-fund's investment strategy does not have a specific environmental investment objective. Therefore, the minimum share of sustainable investments with an environmental objective is 0%.



What is the minimum share of socially sustainable investments?

The Sub-fund intends to make sustainable investments, measured as positive scores via Robeco's SDG Framework. Among those could be investments with social objectives. The social objectives of the Sub-fund are attained by investing in companies that score positively on SDG 1 (No poverty), SDG 2 (Zero hunger), SDG

Enabling activities directly enable other activities to make a substantial contribution to an environmental objective. **Transitional** activities are activities for which low-carbon alternatives are not yet available and among others have greenhouse gas emission levels corresponding to the best performance.

are
sustainable
investments with an
environmental
objective that do
not take into
account the criteria
for environmentally
sustainable
economic activities
under the EU
Taxonomy.

January 2023 560 / 1075

3 (Good health and well-being), SDG 4 (Quality education), SDG 5 (Gender equality), SDG 6 (Clear water and sanitation), SDG 7 (Affordable and clean energy), SDG 8 (Decent work and economic growth), SDG 9 (Industry, innovation and infrastructure), SDG 10 (Reduced inequalities), SDG 11 (Sustainable cities and communities), SDG 16 (Peace, justice and strong institutions) and SDG 17 (Partnerships for the goals), in Robeco's SDG Framework. While the sum of socially sustainable investments and sustainable investments with an environmental objective always adds up to the Sub-fund's minimum proportion of 50% sustainable investments, we do not commit to a minimum share of socially sustainable investment objective. Therefore, the minimum share of socially sustainable investment objective. Therefore, the minimum share of socially sustainable investments is 0%.



What investments are included under "#2 Other", what is their purpose and are there any minimum environmental or social safeguards?

The type of instruments included under "#2 Other" and their purpose are outlined in Annex I of this Prospectus under the header 'Financial instruments and investment restrictions'. Amongst others, the use of cash, cash equivalents and derivatives is included under "#2 Other". The Sub-fund may make use of derivatives for hedging, liquidity and efficient portfolio management as well as investment purposes (in line with the investment policy). Where relevant, minimum environmental or social safeguards apply to the underlying securities.



Reference benchmarks are

indexes to

social

measure whether the financial

product attains the

characteristics that they promote.

environmental or

Is a specific index designated as a reference benchmark to determine whether this financial product is aligned with the environmental and/or social characteristics that it promotes?

Not applicable

How is the reference benchmark continuously aligned with each of the environmental or social characteristics promoted by the financial product?

Not applicable

How is the alignment of the investment strategy with the methodology of the index ensured on a continuous basis?

Not applicable

How does the designated index differ from a relevant broad market index?

Not applicable

Where can the methodology used for the calculation of the designated index be found?

Not applicable



Where can I find more product specific information online?

- More product-specific information can be found on the website:
 - https://www.robeco.com/en/funds/
- Robeco's PAI Statement can be accessed via the following link: https://www.robeco.com/docm/docu-robeco-principal-adverse-impact-statement.pdf
- Robeco's Good Governance test can be accessed via the following link: https://www.robeco.com/docm/docu-robeco-good-governance-policy.pdf

January 2023 561 / 1075

p) Robeco QI Customized Emerging Markets Enhanced Index Equities I

Pre-contractual disclosure for the financial products referred to in Article 8, paragraphs 1, 2 and 2a, of Regulation (EU) 2019/2088 and Article 6, first paragraph, of Regulation (EU) 2020/852

Product name: Robeco QI Customized Emerging Markets Enhanced Index Equities I Legal entity identifier: 213800789L405A9NKO30

Environmental and/or social characteristics

Does this financial product have a sustainable investment objective?		
Yes	• No	
It will make a minimum of sustainable investments with an environmental objective:% in economic activities that qualify as environmentally sustainable under the EU Taxonomy in economic activities that do not qualify as environmentally sustainable under the EU Taxonomy	 It promotes Environmental/Social (E/S) characteristics and while it does not have as its objective a sustainable investment, it will have a minimum proportion of 50% of sustainable investments with an environmental objective in economic activities that qualify as environmentally sustainable under the EU Taxonomy with an environmental objective in economic activities that do not qualify as environmentally sustainable under the EU Taxonomy with a social objective 	
It will make a minimum of sustainable investments with a social objective:%	It promotes E/S characteristics, but will not make any sustainable investments	

system laid down in Regulation (EU) 2020/852, establishing a list of environmentally sustainable economic activities. That Regulation does not lay down a list of socially sustainable economic activities. Sustainable investments with an

environmental objective might be aligned with the Taxonomy or not.

The **EU Taxonomy** is a classification

Sustainable investment means an investment in an

economic activity

social objective, provided that the investment does not significantly harm any environmental or social objective and that the investee companies

follow good governance practices.

that contributes to an environmental or



What environmental and/or social characteristics are promoted by this financial product?

The Sub-fund has the following E/S characteristics:

- 1. The Sub-fund promotes certain minimum environmental and social safeguards through applying exclusion criteria with regards to products and business practices that Robeco believes are detrimental to society and incompatible with sustainable investment strategies.
- The Sub-fund promotes having a lower environmental footprint than the general market index.
- The Sub-fund promotes adherence to and conducting business activities in accordance with the United Nations Universal Declaration of Human Rights, the International Labor Organization's (ILO) labor standards, the United Nations Guiding Principles for Business and Human Rights (UNGPs), the United

Sustainability indicators measure how the environmental or social characteristics promoted by the financial product are attained.

January 2023 562 / 1075



Nations Global Compact (UNGC) and the OECD Guidelines for Multinational Enterprises, by scrutinizing companies that violate these principles.

4. The Sub-fund's promotes having a weighted average ESG score that is better than that of the general market index.

There is no reference benchmark designated for the purpose of attaining the environmental or social characteristics promoted by the Sub-fund.

What sustainability indicators are used to measure the attainment of each of the environmental or social characteristics promoted by this financial product?

The Sub-fund has the following sustainability indicators::

- 1. The % of investments in securities that are on Robeco's Exclusion list as result of the application of Robeco's Exclusion policy.
- 2. The Sub-fund's weighted carbon, water and waste footprint score compared to the general market index
- 3. The number of companies that are in violation of the ILO standards, UNGPs, UNGC or OECD Guidelines for Multinational Enterprises and hence are a part of the Enhanced Engagement program.
- 4. The Sub-fund's weighted average ESG score compared to the general market index.
 - What are the objectives of the sustainable investments that the financial product partially intends to make and how does the sustainable investment contribute to such objectives?

The sustainable investments aim to contribute to the UN Sustainable Development Goals, that have both social and environmental objectives. Robeco uses its proprietary SDG Framework and related SDG scores to determine which issuers constitute a sustainable investment as referred to in art 2(17) SFDR. Positive SDG scores (+1, +2, +3) are regarded as sustainable investments.

How do the sustainable investments that the financial product partially intends to make, not cause significant harm to any environmental or social sustainable investment objective?

The sustainable investments do no significant harm to any environmental or social sustainable investment objective by considering a principal adverse impact and aligning with the OECD Guidelines for Multinational Enterprises and the UN Guiding Principles on Business and Human Rights. In addition, sustainable investments score positively on Robeco's SDG Framework, and therefore do not cause significant harm.

How have the indicators for adverse impacts on sustainability factors been taken into account?

A detailed description of the incorporation of principal adverse impacts is available via Robeco's Principal Adverse Impact Statement published on the Robeco website. In this statement, Robeco sets out its approach to identifying and prioritizing principal adverse impact, and how principal adverse impacts are considered as part of Robeco's investment due diligence process and procedures relating to research and analysis, exclusions and restrictions and/or voting and engagement. For sustainable investments, the PAI indicators have been taken into account by ensuring that the investments do no significant harm to any environmental or social objective. For this purpose, many PAI indicators are either directly or indirectly included in Robeco's SDG Framework to determine whether a company has significant impacts on the SDGs related to the PAI indicators.

— How are the sustainable investments aligned with the OECD Guidelines for Multinational Enterprises and the UN Guiding Principles on Business and Human Rights? Details:

The sustainable investments are aligned with the OECD Guidelines for Multinational Enterprises and the UN Guiding Principles on Business and Human Rights via both Robeco's Exclusion Policy as well as Robeco's SDG Framework.

Robeco's Exclusion Policy includes an explanation of how Robeco acts in accordance with the International Labor Organization (ILO) standards, United Nations Guiding Principles (UNGPs), United Nations Global

January 2023 563 / 1075

Compact (UNGC) Principles and the Organization for Economic Co-operation and Development (OECD) Guidelines for Multinational Enterprises and is guided by these international treaties to assess the behavior of companies. Robeco continuously screens its investments for breaches of these principles. In case of a breach, the company will be excluded or engaged with, and is not considered a sustainable investment. Robeco's SDG Framework screens for breaches on these principles in the final step of the framework. In this step, Robeco checks whether the company concerned has been involved in any controversies. Involvement in any controversy will result in a negative SDG score for the company, meaning it is not a sustainable investment.

The EU Taxonomy sets out a "do not significant harm" principle by which Taxonomy-aligned investments should not significantly harm EU Taxonomy objectives and is accompanied by specific EU criteria.

The "do no significant harm" principle applies only to those investments underlying the financial product that take into account the EU criteria for environmentally sustainable economic activities. The investments underlying the remaining portion of this financial product do not take into account the EU criteria for environmentally sustainable economic activities.

Any other sustainable investments must also not significantly harm any environmental or social objectives.



Does this financial product consider principal adverse impacts on sustainability factors?

×

Yes, _____

The Sub-fund considers principal adverse impacts on sustainability factors as referred to in Annex I of the SFDR Delegated Act.

Pre-investment, the following principal adverse impacts on sustainability factors are considered:

- o Via the applied normative and activity-based exclusions, the following PAIs are considered:
- Exposure to companies active in the fossil fuel sector (PAI 4, Table 1)
- Violations of the UN Global Compact Principles and Organisation for Economic Cooperation and Development (OECD) Guidelines for Multinational Enterprises (PAI 10, Table 1)
- Activities negatively affecting biodiversity-sensitive areas (PAI 7, Table 1). The consideration of this
 PAI is currently restricted to applying exclusions to palm oil producing companies and for any
 breaches to the UNGC, UNGP and OECD Guidelines for Multinational Enterprises in relation to
 biodiversity.
- Exposure to controversial weapons (anti-personnel mines, cluster munitions, chemical weapons (PAI 14, Table 1)
- o Via the environmental footprint performance targets of the Sub-Fund, the following PAIs are considered:
- Carbon footprint (PAI 2, Table 1)
- Water and waste indicators (PAI 7-9, Table 1). Robeco will use on water and waste footprint until data quality and coverage of the PAIs will improve.

Post-investment, the following principal adverse impacts on sustainability factors are taken into account:

Principal adverse impacts are the most significant negative impacts of investment decisions on sustainability factors relating to environmental, social and employee matters, respect for human rights, anticorruption and antibribery matters.

January 2023 564 / 1075

- o Via Robeco's entity engagement program, the following PAIs are considered:
- All indicators related to Climate and other environment-related indicators (PAI 1-9, Table 1)
- Violations of the UN Global Compact Principles and Organisation for Economic Cooperation and Development (OECD) Guidelines for Multinational Enterprises (PAI 10, Table 1)
- In addition, based on a yearly review of Robeco's performance on all mandatory and selected voluntary indicators, holdings of the Sub-fund that cause adverse impact might be selected for engagement.

More information is available via Robeco's Principal Adverse Impact Statement, published on Robeco's website. The Sub-fund will periodically report how it has considered the principal adverse impacts of its investments in the Company's annual report, which will be made available each year on or before 30 April at the Sub-fund page highlighted in final section of this document.



No



What investment strategy does this financial product follow?

Robeco QI Customized Emerging Markets Enhanced Index Equities I is an actively managed fund that invests in stocks of companies in emerging markets. The selection of these stocks is based on a quantitative model as described in the Investment policy strategy paragraph in Appendix I of this Prospectus. The strategy integrates sustainability indicators on a continuous basis as part of the stock selection process. Amongst others, the Sub-fund applies norms-based and activity-based exclusions, Robeco's good governance policy and considers Principal Adverse Impacts in the investment process.

What are the binding elements of the investment strategy used to select the investments to attain each of the environmental or social characteristics promoted by this financial product?

The Sub-fund has the following binding elements:

- 1. The Sub-fund's portfolio complies with Robeco's Exclusion Policy (https://www.robeco.com/docm/docu-exclusion-policy.pdf), that is based on exclusion criteria with regards to products and business practices that Robeco believes are detrimental to society and incompatible with sustainable investment strategies. This means that the Sub-fund has 0% exposure to excluded securities, taking into account a grace period. Information with regards to the effects of the exclusions on the Sub-fund's universe can be found at https://www.robeco.com/docm/docu-exclusion-list.pdf
- 2. The Sub-fund's weighted carbon, water and waste footprint score is a better than that of the general market index.
- 3. The Sub-fund scrutinizes investment in companies that are in breach of the ILO standards, UNGPs, UNGC or OECD Guidelines for Multinational Enterprises. If a company in the portfolio breaches one of the international guidelines during the investment period, the company will become part of the Enhanced Engagement program. When engagement is deemed highly unlikely to succeed, the company might be excluded directly.
- 4. The Sub-fund's weighted average ESG score is better than that of the general market index.
 - What is the committed minimum rate to reduce the scope of the investments considered prior to the application of that investment strategy?

The Sub-Fund does not commit to a minimum rate to reduce the scope of investments prior to the application of the investment strategy.

What is the policy to assess good governance practices of the investee companies?

Robeco has a Good Governance policy to assess governance practices of companies. The policy describes how Robeco determines if and when a company does not follow good governance practices and is therefore

The investment strategy guides investment decisions based on factors such as investment objectives and risk tolerance.

Good governance practices include sound management structures, employee relations, remuneration of staff and tax compliance.

January 2023 565 / 1075

excluded from the initial investment universe for Article 8 and 9 products. Robeco's Good Governance policy applies to the Sub-fund and tests on a set of governance criteria that reflect widely recognized industry-established norms and include topics as employee relations, management structure, tax compliance and remuneration. A link to the good governance test is made available in the final section of this document.



What is the asset allocation planned for this financial product?

At least 90% of the investments are aligned with the E/S characteristics of the Sub-fund. The Sub-fund plans to make a minimum of 50% sustainable investments, measured by positive scores via Robeco's SDG Framework. The investments in the category Other, estimated between 0-10%, are mostly in cash and cash equivalents. The planned asset allocation is monitored continuously, and evaluated on a yearly basis.



#1 Aligned with E/S characteristics includes the investments of the financial product used to attain the environmental or social characteristics promoted by the financial product.

#20ther includes the remaining investments of the financial product which are neither aligned with the environmental or social characteristics, nor are qualified as sustainable investments.

The category **#1 Aligned with E/S characteristics** covers:

- The sub-category **#1A Sustainable** covers sustainable investments with environmental or social objectives.
- The sub-category **#1B Other E/S characteristics** covers investments aligned with the environmental or social characteristics that do not qualify as sustainable investments.

Taxonomy-aligned activities are expressed as a share

Asset allocation describes the

share of investments in specific assets.

- turnover
 reflecting the
 share of revenue
 from green
 activities of
 investee
 companies
- capital
 expenditure
 (CapEx) showing
 the green
 investments made
 by investee
 companies, e.g. for
 a transition to a
 green economy.
- operational expenditure (OpEx) reflecting green operational activities of investee companies.

How does the use of derivatives attain the environmental or social characteristics promoted by the financial product?

The Sub-fund does not make use of derivatives to attain the environmental or social characteristics promoted by the financial product. The Sub-fund may make use of derivatives for both hedging, liquidity and efficient portfolio management as well as investment purposes. Exchange traded and over-the-counter derivatives are permitted, including but not limited to futures, swaps, options and currency forwards. Whilst the Subfund may use derivatives both for investment purposes as well as for hedging and efficient portfolio management, it does not utilize derivatives for such purposes outside the intended share of investments allocated to the 'Other' category.

In case the Sub-fund uses derivatives, the underlying shall comply with the investment policy. Where relevant, minimum environmental or social safeguards are taken into account.



To what minimum extent are sustainable investments with an environmental objective aligned with the EU Taxonomy?


0%. The Sub-fund does not intend to make Taxonomy-aligned investments. It cannot be excluded that among the Sub-fund's holdings certain investments are Taxonomy aligned. The Sub-fund will report on Taxonomy-aligned investment in the periodic disclosures. In the future, once data-availability in relation to the EU Taxonomy will improve, Robeco might consider setting a target based on turnover or CAPEX. Robeco currently relies on third-party data, including data in relation to companies that do not disclose on the EU Taxonomy alignment of their activities. EU Taxonomy-alignment data is not yet subject to a review by third parties. The Sub-fund only makes investments in equity and therefore it does not have sovereign exposures. The expected level of alignment with and without sovereign bonds is the same.


January 2023 566 / 1075

Enabling activities directly enable other activities to make a substantial contribution to an environmental objective. **Transitional** activities are activities for which low-carbon alternatives are not yet available and among others have greenhouse gas emission levels corresponding to the best performance.

are sustainable investments with an environmental objective that do not take into account the criteria for environmentally sustainable economic activities under the EU Taxonomy.

The two graphs below show in green the minimum percentage of investments that are aligned with the EU Taxonomy. As there is no appropriate methodology to determine the Taxonomy-alignment of sovereign bonds*, the first graph shows the Taxonomy alignment in relation to all the investments of the financial product including sovereign bonds, while the second graph shows the Taxonomy alignment only in relation to the investments of the financial product other than sovereign bonds.





- * For the purpose of these graphs, 'sovereign bonds' consist of all sovereign exposures
 - What is the minimum share of investments in transitional and enabling activities?

0%.

What is the minimum share of sustainable investments with an environmental objective that are not aligned with the EU Taxonomy?

The Sub-fund intends to make sustainable investments, measured as positive scores via Robeco's SDG Framework. Among those could be investments with environmental objectives that do not qualify as Taxonomy-aligned. The environmental objectives of the Sub-fund are attained by investing in companies that score positively on SDG 12 (Responsible consumption and production), SDG 13 (Climate action), SDG 14 (Life below water), and SDG 15 (Life on land) in Robeco's SDG Framework. While the sum of sustainable investments with an environmental objective and socially sustainable investments always adds up to the Subfund's minimum proportion of 50% sustainable investments, we do not commit to a minimum share of sustainable investments with an environmental objective because the Sub-fund's investment strategy does not have a specific environmental investment objective. Therefore, the minimum share of sustainable investments with an environmental objective is 0%.



What is the minimum share of socially sustainable investments?

The Sub-fund intends to make sustainable investments, measured as positive scores via Robeco's SDG Framework. Among those could be investments with social objectives. The social objectives of the Sub-fund are attained by investing in companies that score positively on SDG 1 (No poverty), SDG 2 (Zero hunger), SDG 3 (Good health and well-being), SDG 4 (Quality education), SDG 5 (Gender equality), SDG 6 (Clear water and sanitation), SDG 7 (Affordable and clean energy), SDG 8 (Decent work and economic growth), SDG 9 (Industry, innovation and infrastructure), SDG 10 (Reduced inequalities), SDG 11 (Sustainable cities and communities), SDG 16 (Peace, justice and strong institutions) and SDG 17 (Partnerships for the goals), in Robeco's SDG Framework. While the sum of socially sustainable investments and sustainable investments with an environmental objective always adds up to the Sub-fund's minimum proportion of 50% sustainable investments, we do not commit to a minimum share of socially sustainable investment objective. Therefore, the minimum share of socially sustainable investment objective. Therefore, the minimum share of socially sustainable investments is 0%.



What investments are included under "#2 Other", what is their purpose and are there any minimum environmental or social safeguards?

The type of instruments included under "#2 Other" and their purpose are outlined in Annex I of this Prospectus under the header 'Financial instruments and investment restrictions'. Amongst others, the use of cash, cash equivalents and derivatives is included under "#2 Other". The Sub-fund may make use of derivatives for hedging, liquidity and efficient portfolio management as well as investment purposes (in line with the investment policy). Where relevant, minimum environmental or social safeguards apply to the underlying securities.

January 2023 567 / 1075



Reference benchmarks are indexes to measure whether the financial product attains the environmental or social characteristics that

they promote.

Is a specific index designated as a reference benchmark to determine whether this financial product is aligned with the environmental and/or social characteristics that it promotes?

Not applicable

How is the reference benchmark continuously aligned with each of the environmental or social characteristics promoted by the financial product?

Not applicable

How is the alignment of the investment strategy with the methodology of the index ensured on a continuous basis?

Not applicable

How does the designated index differ from a relevant broad market index?

Not applicable

Where can the methodology used for the calculation of the designated index be found?

Not applicable



Where can I find more product specific information online?

- More product-specific information can be found on the website: https://www.robeco.com/en/funds/
 - Robeco's PAI Statement can be accessed via the following link:
- https://www.robeco.com/docm/docu-robeco-principal-adverse-impact-statement.pdf
 Robeco's Good Governance test can be accessed via the following link:
- Robeco's Good Governance test can be accessed via the following link: https://www.robeco.com/docm/docu-robeco-good-governance-policy.pdf

January 2023 568 / 1075

Sustainable investment means an investment in an

economic activity

social objective, provided that the investment does not significantly harm any environmental or social objective and that the investee companies

follow good governance practices.

The **EU Taxonomy** is a classification system laid down in Regulation (EU) 2020/852,

establishing a list of environmentally sustainable

economic activities. That Regulation does not lay down a list of socially sustainable economic activities.

investments with an environmental objective might be aligned with the Taxonomy or not.

Sustainable

that contributes to an environmental or

q) Robeco QI Global Quality Equities

Pre-contractual disclosure for the financial products referred to in Article 8, paragraphs 1, 2 and 2a, of Regulation (EU) 2019/2088 and Article 6, first paragraph, of Regulation (EU) 2020/852

Product name: Robeco QI Global Quality Equities Legal entity identifier: 2138007QXX6VPXTZMR14

Environmental and/or social characteristics

Does this financial product have a sustainable investment objective?		
Yes	• No	
It will make a minimum of sustainable investments with an environmental objective:% in economic activities that qualify as environmentally sustainable under the EU Taxonomy in economic activities that do not qualify as environmentally sustainable under the EU Taxonomy	 It promotes Environmental/Social (E/S) characteristics and while it does not have as its objective a sustainable investment, it will have a minimum proportion of 50% of sustainable investments with an environmental objective in economic activities that qualify as environmentally sustainable under the EU Taxonomy with an environmental objective in economic activities that do not qualify as environmentally sustainable under the EU Taxonomy with a social objective 	
It will make a minimum of sustainable investments with a social objective:%	It promotes E/S characteristics, but will not make any sustainable investments	



What environmental and/or social characteristics are promoted by this financial product?

The Sub-fund has the following E/S characteristics:

- 1. The Sub-fund promotes good governance and sustainable corporate practices through proxy voting, which contributes to long-term shareholder value creation. This includes taking an active stance on social and environmental topics through Robeco's proxy voting policy.
- 2. The Sub-fund promotes certain minimum environmental and social safeguards through applying exclusion criteria with regards to products and business practices that Robeco believes are detrimental to society and incompatible with sustainable investment strategies.
- 3. The Sub-fund promotes having a lower environmental footprint than the general market index.
- 4. The Sub-fund promotes adherence to and conducting business activities in accordance with the United Nations Universal Declaration of Human Rights, the International Labor Organization's (ILO) labor

Sustainability indicators measure how the environmental or social characteristics promoted by the financial product are attained.

January 2023 569 / 1075

standards, the United Nations Guiding Principles for Business and Human Rights (UNGPs), the United Nations Global Compact (UNGC) and the OECD Guidelines for Multinational Enterprises, by scrutinizing companies that violate these principles.

5. The Sub-fund's promotes having a weighted average ESG score that is better than that of the general market index.

There is no reference benchmark designated for the purpose of attaining the environmental or social characteristics promoted by the Sub-fund.

What sustainability indicators are used to measure the attainment of each of the environmental or social characteristics promoted by this financial product?

The Sub-fund has the following sustainability indicators:

- 1. The number of holdings and agenda items voted.
- 2. The % of investments in securities that are on Robeco's Exclusion list as result of the application of Robeco's Exclusion policy.
- 3. The Sub-fund's weighted carbon, water and waste footprint score compared to the general market index.
- 4. The number of companies that are in violation of the ILO standards, UNGPs, UNGC or OECD Guidelines for Multinational Enterprises and hence are a part of the Enhanced Engagement program.
- 5. The Sub-fund's weighted average ESG score compared to the general market index.
- What are the objectives of the sustainable investments that the financial product partially intends to make and how does the sustainable investment contribute to such objectives?

The sustainable investments aim to contribute to the UN Sustainable Development Goals, that have both social and environmental objectives. Robeco uses its proprietary SDG Framework and related SDG scores to determine which issuers constitute a sustainable investment as referred to in art 2(17) SFDR. Positive SDG scores (+1, +2, +3) are regarded as sustainable investments.

How do the sustainable investments that the financial product partially intends to make, not cause significant harm to any environmental or social sustainable investment objective?

The sustainable investments do no significant harm to any environmental or social sustainable investment objective by considering a principal adverse impact and aligning with the OECD Guidelines for Multinational Enterprises and the UN Guiding Principles on Business and Human Rights. In addition, sustainable investments score positively on Robeco's SDG Framework, and therefore do not cause significant harm.

How have the indicators for adverse impacts on sustainability factors been taken into account?

A detailed description of the incorporation of principal adverse impacts is available via Robeco's Principal Adverse Impact Statement published on the Robeco website. In this statement, Robeco sets out its approach to identifying and prioritizing principal adverse impact, and how principal adverse impacts are considered as part of Robeco's investment due diligence process and procedures relating to research and analysis, exclusions and restrictions and/or voting and engagement. For sustainable investments, the PAI indicators have been taken into account by ensuring that the investments do no significant harm to any environmental or social objective. For this purpose, many PAI indicators are either directly or indirectly included in Robeco's SDG Framework to determine whether a company has significant impacts on the SDGs related to the PAI indicators.

How are the sustainable investments aligned with the OECD Guidelines for Multinational Enterprises and the UN Guiding Principles on Business and Human Rights? Details:

Principal adverse impacts are the most significant negative impacts of investment decisions on sustainability factors relating to environmental, social and employee matters, respect for human rights, anticorruption and antibribery matters.

January 2023 570 / 1075

The sustainable investments are aligned with the OECD Guidelines for Multinational Enterprises and the UN Guiding Principles on Business and Human Rights via both Robeco's Exclusion Policy as well as Robeco's SDG Framework.

Robeco's Exclusion Policy includes an explanation of how Robeco acts in accordance with the International Labor Organization (ILO) standards, United Nations Guiding Principles (UNGPs), United Nations Global Compact (UNGC) Principles and the Organization for Economic Co-operation and Development (OECD) Guidelines for Multinational Enterprises and is guided by these international treaties to assess the behavior of companies. Robeco continuously screens its investments for breaches of these principles. In case of a breach, the company will be excluded or engaged with, and is not considered a sustainable investment. Robeco's SDG Framework screens for breaches on these principles in the final step of the framework. In this step, Robeco checks whether the company concerned has been involved in any controversies. Involvement in any controversy will result in a negative SDG score for the company, meaning it is not a sustainable investment.

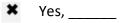
The EU Taxonomy sets out a "do not significant harm" principle by which Taxonomy-aligned investments should not significantly harm EU Taxonomy objectives and is accompanied by specific EU criteria.

The "do no significant harm" principle applies only to those investments underlying the financial product that take into account the EU criteria for environmentally sustainable economic activities. The investments underlying the remaining portion of this financial product do not take into account the EU criteria for environmentally sustainable economic activities.

Any other sustainable investments must also not significantly harm any environmental or social objectives.



Does this financial product consider principal adverse impacts on sustainability factors?



The Sub-fund considers principal adverse impacts on sustainability factors as referred to in Annex I of the SFDR Delegated Act.

Pre-investment, the following principal adverse impacts on sustainability factors are considered:

- o Via the applied normative and activity-based exclusions, the following PAIs are considered:
- Exposure to companies active in the fossil fuel sector (PAI 4, Table 1)
- Violations of the UN Global Compact Principles and Organisation for Economic Cooperation and Development (OECD) Guidelines for Multinational Enterprises (PAI 10, Table 1)
- Activities negatively affecting biodiversity-sensitive areas (PAI 7, Table 1). The consideration of this
 PAI is currently restricted to applying exclusions to palm oil producing companies and for any
 breaches to the UNGC, UNGP and OECD Guidelines for Multinational Enterprises in relation to
 biodiversity.
- Exposure to controversial weapons (anti-personnel mines, cluster munitions, chemical weapons (PAI 14, Table 1)
- o Via the environmental footprint performance targets of the Sub-Fund, the following PAIs are considered:
- Carbon footprint (PAI 2, Table 1)
- Water and waste indicators (PAI 7-9, Table 1). Robeco will use on water and waste footprint until data quality and coverage of the PAIs will improve.

January 2023 571 / 1075

Post-investment, the following principal adverse impacts on sustainability factors are taken into account:

- o Via the application of the voting policy, the following PAIs are considered:
- All indicators related to GHG emissions (PAI 1-6, Table 1)
- Indicators in related to social and employee matters (PAI 10-13, Table 1; PAI 5-8, Table 3)
- Via Robeco's entity engagement program, the following PAIs are considered:
- All indicators related to Climate and other environment-related indicators (PAI 1-9, Table 1)
- Violations of the UN Global Compact Principles and Organisation for Economic Cooperation and Development (OECD) Guidelines for Multinational Enterprises (PAI 10, Table 1)
- In addition, based on a yearly review of Robeco's performance on all mandatory and selected voluntary indicators, holdings of the Sub-fund that cause adverse impact might be selected for engagement.

More information is available via Robeco's Principal Adverse Impact Statement, published on Robeco's website. The Sub-fund will periodically report how it has considered the principal adverse impacts of its investments in the Company's annual report, which will be made available each year on or before 30 April at the Sub-fund page highlighted in final section of this document.



No



What investment strategy does this financial product follow?

Robeco QI Global Quality Equities is an actively managed fund that invests in stocks in developed and emerging countries across the world. The selection of these stocks is based on a quantitative model as described in the Investment policy strategy paragraph in Appendix I of this Prospectus. The strategy integrates sustainability indicators on a continuous basis as part of the stock selection process. Amongst others, the Sub-fund applies norms-based and activity-based exclusions, Robeco's good governance policy and considers Principal Adverse Impacts in the investment process.

What are the binding elements of the investment strategy used to select the investments to attain each of the environmental or social characteristics promoted by this financial product?

The Sub-fund has the following binding elements:

- 1. All equity holdings have a granted right to vote and Robeco exerts that right by voting according to Robeco's Proxy Voting Policy, unless impediments occur (e.g. share blocking). Robeco's Proxy Voting Policy can be found at https://www.robeco.com/docm/docu-robeco-stewardship-policy.pdf.
- 2. The Sub-fund's portfolio complies with Robeco's Exclusion Policy (https://www.robeco.com/docm/docu-exclusion-policy.pdf), that is based on exclusion criteria with regards to products and business practices that Robeco believes are detrimental to society and incompatible with sustainable investment strategies. This means that the Sub-fund has 0% exposure to excluded securities, taking into account a grace period. Information with regards to the effects of the exclusions on the Sub-fund's universe can be found at https://www.robeco.com/docm/docu-exclusion-list.pdf
- 3. The Sub-fund's weighted carbon, water and waste footprint score is a better than that of the general market index.
- 4. The Sub-fund scrutinizes investment in companies that are in breach of the ILO standards, UNGPs, UNGC or OECD Guidelines for Multinational Enterprises. If a company in the portfolio breaches one of the international guidelines during the investment period, the company will become part of the Enhanced Engagement program. When engagement is deemed highly unlikely to succeed, the company might be excluded directly.
- 5. The Sub-fund's weighted average ESG score is better than that of the general market index.

The investment strategy guides investment decisions based on factors such as investment objectives and risk tolerance.

January 2023 572 / 1075

What is the committed minimum rate to reduce the scope of the investments considered prior to the application of that investment strategy?

The Sub-Fund does not commit to a minimum rate to reduce the scope of investments prior to the application of the investment strategy.

What is the policy to assess good governance practices of the investee companies?

Robeco has a Good Governance policy to assess governance practices of companies. The policy describes how Robeco determines if and when a company does not follow good governance practices and is therefore excluded from the initial investment universe for Article 8 and 9 products. Robeco's Good Governance policy applies to the Sub-fund and tests on a set of governance criteria that reflect widely recognized industry-established norms and include topics as employee relations, management structure, tax compliance and remuneration. A link to the good governance test is made available in the final section of this document.

What is the asset allocation planned for this financial product?

At least 90% of the investments are aligned with the E/S characteristics of the Sub-fund. The Sub-fund plans to make a minimum of 50% sustainable investments, measured by positive scores via Robeco's SDG Framework. The investments in the category Other, estimated between 0-10%, are mostly in cash and cash equivalents. The planned asset allocation is monitored continuously, and evaluated on a yearly basis.



#1 Aligned with E/S characteristics includes the investments of the financial product used to attain the environmental or social characteristics promoted by the financial product.

#20ther includes the remaining investments of the financial product which are neither aligned with the environmental or social characteristics, nor are qualified as sustainable investments.

The category **#1 Aligned with E/S characteristics** covers:

- The sub-category **#1A Sustainable** covers sustainable investments with environmental or social objectives.
- The sub-category **#1B Other E/S characteristics** covers investments aligned with the environmental or social characteristics that do not qualify as sustainable investments.

How does the use of derivatives attain the environmental or social characteristics promoted by the financial product?

The Sub-fund does not make use of derivatives to attain the environmental or social characteristics promoted by the financial product. The Sub-fund may make use of derivatives for both hedging, liquidity and efficient portfolio management as well as investment purposes. Exchange traded and over-the-counter derivatives are permitted, including but not limited to futures, swaps, options and currency forwards. Whilst the Subfund may use derivatives both for investment purposes as well as for hedging and efficient portfolio management, it does not utilize derivatives for such purposes outside the intended share of investments allocated to the 'Other' category.

In case the Sub-fund uses derivatives, the underlying shall comply with the investment policy. Where relevant, minimum environmental or social safeguards are taken into account.

Good governance practices include sound management structures, employee relations, remuneration of staff and tax compliance.



Asset allocation describes the share of investments in specific assets.

Taxonomy-aligned activities are expressed as a share of:

- turnover
 reflecting the
 share of revenue
 from green
 activities of
 investee
 companies
- capital
 expenditure
 (CapEx) showing
 the green
 investments made
 by investee
 companies, e.g. for
 a transition to a
 green economy.
- operational expenditure (OpEx) reflecting green operational activities of investee companies.


January 2023 573 / 1075




To what minimum extent are sustainable investments with an environmental objective aligned with the EU Taxonomy?

0%. The Sub-fund does not intend to make Taxonomy-aligned investments. It cannot be excluded that among the Sub-fund's holdings certain investments are Taxonomy aligned. The Sub-fund will report on Taxonomy-aligned investment in the periodic disclosures. In the future, once data-availability in relation to the EU Taxonomy will improve, Robeco might consider setting a target based on turnover or CAPEX. Robeco currently relies on third-party data, including data in relation to companies that do not disclose on the EU Taxonomy alignment of their activities. EU Taxonomy-alignment data is not yet subject to a review by third parties. The Sub-fund only makes investments in equity and therefore it does not have sovereign exposures. The expected level of alignment with and without sovereign bonds is the same.

The two graphs below show in green the minimum percentage of investments that are aligned with the EU Taxonomy. As there is no appropriate methodology to determine the Taxonomy-alignment of sovereign bonds*, the first graph shows the Taxonomy alignment in relation to all the investments of the financial product including sovereign bonds, while the second graph shows the Taxonomy alignment only in relation to the investments of the financial product other than sovereign bonds.





- * For the purpose of these graphs, 'sovereign bonds' consist of all sovereign exposures
- What is the minimum share of investments in transitional and enabling activities?

0%.



Enabling activities

make a substantial

contribution to an environmental objective.

activities for which

alternatives are not yet available and

among others have greenhouse gas emission levels

corresponding to

performance.

the best

Transitional activities are

low-carbon

directly enable other activities to

are sustainable investments with an environmental objective that do not take into account the criteria for environmentally sustainable economic activities under the EU Taxonomy.

What is the minimum share of sustainable investments with an environmental objective that are not aligned with the EU Taxonomy?

The Sub-fund intends to make sustainable investments, measured as positive scores via Robeco's SDG Framework. Among those could be investments with environmental objectives that do not qualify as Taxonomy-aligned. The environmental objectives of the Sub-fund are attained by investing in companies that score positively on SDG 12 (Responsible consumption and production), SDG 13 (Climate action), SDG 14 (Life below water), and SDG 15 (Life on land) in Robeco's SDG Framework. While the sum of sustainable investments with an environmental objective and socially sustainable investments always adds up to the Subfund's minimum proportion of 50% sustainable investments, we do not commit to a minimum share of sustainable investments with an environmental objective because the Sub-fund's investment strategy does not have a specific environmental investment objective. Therefore, the minimum share of sustainable investments with an environmental objective is 0%.



What is the minimum share of socially sustainable investments?

The Sub-fund intends to make sustainable investments, measured as positive scores via Robeco's SDG Framework. Among those could be investments with social objectives. The social objectives of the Sub-fund are attained by investing in companies that score positively on SDG 1 (No poverty), SDG 2 (Zero hunger), SDG 3 (Good health and well-being), SDG 4 (Quality education), SDG 5 (Gender equality), SDG 6 (Clear water and sanitation), SDG 7 (Affordable and clean energy), SDG 8 (Decent work and economic growth), SDG 9 (Industry, innovation and infrastructure), SDG 10 (Reduced inequalities), SDG 11 (Sustainable cities and communities), SDG 16 (Peace, justice and strong institutions) and SDG 17 (Partnerships for the goals), in Robeco's SDG Framework. While the sum of socially sustainable investments and sustainable investments

January 2023 574 / 1075

with an environmental objective always adds up to the Sub-fund's minimum proportion of 50% sustainable investments, we do not commit to a minimum share of socially sustainable investments because the Sub-fund's investment strategy does not have a specific socially sustainable investment objective. Therefore, the minimum share of socially sustainable investments is 0%.



What investments are included under "#2 Other", what is their purpose and are there any minimum environmental or social safeguards?

The type of instruments included under "#2 Other" and their purpose are outlined in Annex I of this Prospectus under the header 'Financial instruments and investment restrictions'. Amongst others, the use of cash, cash equivalents and derivatives is included under "#2 Other". The Sub-fund may make use of derivatives for hedging, liquidity and efficient portfolio management as well as investment purposes (in line with the investment policy). Where relevant, minimum environmental or social safeguards apply to the underlying securities.



Reference benchmarks are

indexes to measure whether

the financial

social

product attains the environmental or

characteristics that they promote.

Is a specific index designated as a reference benchmark to determine whether this financial product is aligned with the environmental and/or social characteristics that it promotes?

Not applicable

How is the reference benchmark continuously aligned with each of the environmental or social characteristics promoted by the financial product?

Not applicable

How is the alignment of the investment strategy with the methodology of the index ensured on a continuous basis?

Not applicable

How does the designated index differ from a relevant broad market index?

Not applicable

Where can the methodology used for the calculation of the designated index be found?

Not applicable



Where can I find more product specific information online?

- More product-specific information can be found on the website: https://www.robeco.com/en/funds/
- o Robeco's PAI Statement can be accessed via the following link: https://www.robeco.com/docm/docu-robeco-principal-adverse-impact-statement.pdf
- o Robeco's Good Governance test can be accessed via the following link: https://www.robeco.com/docm/docu-robeco-good-governance-policy.pdf

January 2023 575 / 1075

r) RobecoSAM QI Global SDG & Climate Conservative Equities

Pre-contractual disclosure for the financial products referred to in Article 9, paragraphs 1 to 4a, of Regulation (EU) 2019/2088 and Article 5, first paragraph, of Regulation (EU) 2020/852

Product name: RobecoSAM QI Global SDG & Climate Conservative Equities

Legal entity identifier: 213800BVPSWSGDFYVC36

Sustainable investment objective

Does this financial product have a sustainable investment objective?		
•• X Yes	• No	
It will make a minimum of sustainable investments with an environmental objective: 0% in economic activities that qualify as environmentally sustainable under the EU Taxonomy in economic activities that do not qualify as environmentally sustainable under the EU Taxonomy	It promotes Environmental/Social (E/S) characteristics and while it does not have as its objective a sustainable investment, it will have a minimum proportion of% of sustainable investments with an environmental objective in economic activities that qualify as environmentally sustainable under the EU Taxonomy with an environmental objective in economic activities that do not qualify as environmentally sustainable under the EU Taxonomy with a social objective	
It will make a minimum of sustainable investments with a social objective: 0%	It promotes E/S characteristics, but will not make any sustainable investments	

social objective and that the investee companies follow good governance practices.

The **EU Taxonomy** is a classification system laid down in Regulation (EU)

Sustainable

investment means an investment in an

economic activity

that contributes to an environmental or

social objective, provided that the investment does not significantly harm any environmental or

2020/852, establishing a list of environmentally sustainable economic activities.

That Regulation does not include a list of socially sustainable economic activities. Sustainable investments with an environmental objective might be aligned with the Taxonomy or not.



Sustainability indicators measure how the sustainable objectives of this financial product are attained.

What is the sustainable investment objective of this financial product?

The Sub-fund advances the United Nation's Sustainable Development Goals (SDGs) and the Sub-fund contributes to keeping the maximum global temperature rise well-below 2°C by reducing the carbon footprint of its global equity portfolio. The Sub-fund has a carbon-reduction objective and uses the MSCI All Country World Climate Paris Aligned Index to monitor the carbon profile of the Sub-fund.

A part of the investments made by the Sub-fund contribute to the environmental objective of Climate Mitigation under the EU Taxonomy regulation.

What sustainability indicators are used to measure the attainment of the sustainable investment objective of this financial product?

The Sub-fund has the following sustainability indicators:

- 1. The number of holdings and agenda items voted.
- 2. The Sub-fund's weighted carbon footprint score compared to the Paris aligned benchmark.

January 2023 576 / 1075

Principal adverse impacts are the most significant negative impacts of investment decisions on sustainability factors relating to environmental, social and employee matters, respect for human rights, anticorruption and antibribery matters.

- 3. The Sub-fund's weighted environmental footprint score compared to the general market index.
- 4. The % of investments in securities that are on Robeco's Exclusion list as result of the application of Robeco's Exclusion policy.
- 5. The % of holdings that are in violation of the ILO standards, UNGPs, UNGC or OECD Guidelines for Multinational Enterprises.
- 6. The proportion of companies that hold a high or medium negative SDG score (-3 or -2) based on the internally developed SDG Framework.
- 7. The Sub-fund's weighted average ESG score compared to the general market index.

How do sustainable investments not cause significant harm to any environmental or social sustainable investment objective?

The sustainable investments do no significant harm to any environmental or social sustainable investment objective by considering a principal adverse impact and aligning with the OECD Guidelines for Multinational Enterprises and the UN Guiding Principles on Business and Human Rights. In addition, sustainable investments made through the Paris Aligned Benchmark follow eligibility requirements as per Article 12 of the EU regulation EU Paris-aligned Benchmarks and sustainability-related disclosures for benchmarks and follows Robeco's Exclusion policy. In accordance with Robeco's SDG framework, any off benchmark investments are only considered by the Sub-fund when they have a positive contribution to the UN SDGs and therefore not cause significant harm to any environmental or social sustainable investment objective.

— How have the indicators for adverse impacts on sustainability factors been taken into account?

Sustainable investments can be constituents of Paris-Aligned Benchmark. The benchmark methodology directly assesses the following PAI indicators:

- Table 1, PAI 2 (Carbon Footprint)
- Table 1, PAI 4 (Exposure to companies in the fossil fuel sector)
- Table 1, PAI 10 (Violations of the UN Global Compact principles and Organisation for Economic Cooperation and Development (OECD) Guidelines for Multinational Enterprises)
- Table 1, PAI 14 (Exposure to controversial weapons)

Post-investment, the Sub-fund assesses the performance on all mandatory PAI indicators on a regular basis.

Sustainable investments that are not constituents of Paris-Aligned Benchmark, should all have a positive score on Robeco's SDG Framework. Robeco's SDG Framework assesses the contribution of companies to the Sustainable Development Goals (SDGs). Many PAI indicators are either directly or indirectly included in the SDG Framework to determine whether a company has significant impacts on the SDGs related to the PAI indicators.

How are the sustainable investments aligned with the OECD Guidelines for Multinational Enterprises and the UN Guiding Principles on Business and Human Rights?

The sustainable investments are aligned with the OECD Guidelines for Multinational Enterprises and the UN Guiding Principles on Business and Human Rights via Robeco's Exclusion Policy, Robeco's SDG Framework, and the methodology of the benchmark provider.



Does this financial product consider principal adverse impacts on sustainability factors?



Yes

The Sub-fund considers principal adverse impacts on sustainability factors as referred to in Annex 1 of the SFDR Delegated Act.

Pre-investment, the following principal adverse impacts on sustainability factors are considered:

- o Via the applied normative and activity-based exclusions, the following PAIs are considered:
- Exposure to companies active in the fossil fuel sector (PAI 4, Table 1)

January 2023 577 / 1075

- Violations of the UN Global Compact Principles and Organisation for Economic Cooperation and Development (OECD) Guidelines for Multinational Enterprises (PAI 10, Table 1)
- Activities negatively affecting biodiversity-sensitive areas (PAI 7, Table 1). The consideration of this
 PAI is currently restricted to applying exclusions to palm oil producing companies and for any
 breaches to the UNGC, UNGP and OECD Guidelines for Multinational Enterprises in relation to
 biodiversity.
- Exposure to controversial weapons (anti-personnel mines, cluster munitions, chemical weapons (PAI 14, Table 1)
- o Via the environmental footprint performance targets of the Sub-Fund, the following PAIs are considered:
- Carbon footprint (PAI 2, Table 1), via the Paris-Aligned Benchmark
- Water and waste indicators (PAI 8-9, Table 1). Robeco will use on water and waste footprint until data quality and coverage of the PAIs will improve.

Post-investment, the following principal adverse impacts on sustainability factors are taken into account:

- Via the application of the voting policy, the following PAIs are considered:
- All indicators related to GHG emissions (PAI 1-6, Table 1)
- Indicators in related to social and employee matters (PAI 10-13, Table 1; PAI 5-8, Table 3)
- o Via Robeco's entity engagement program, the following PAIs are considered:
- All indicators related to Climate and other environment-related indicators (PAI 1-9, Table 1)
- Violations of the UN Global Compact Principles and Organisation for Economic Cooperation and Development (OECD) Guidelines for Multinational Enterprises (PAI 10, Table 1)
- Activities negatively affecting biodiversity sensitive areas (PAI 7, Table 1). The consideration of this
 PAI is currently restricted to applying exclusions to palm oil producing companies and for any
 breaches to the UNGC, UNGP and OECD Guidelines for Multinational Enterprises in relation to
 biodiversity.
- In addition, based on a yearly review of Robeco's performance on all mandatory and selected voluntary indicators, holdings of the Sub-fund that cause adverse impact might be selected for engagement.

More information is available via Robeco's Principal Adverse Impact Statement, published on Robeco's website. The Sub-fund will periodically report how it has considered the principal adverse impacts of its investments in the Company's annual report, which will be made available each year on or before 30 April at the Sub-fund page highlighted in final section of this document.

No



What investment strategy does this financial product follow?

RobecoSAM QI Global SDG & Climate Conservative Equities is an actively managed fund that invests globally in low-volatility stocks of companies that advance the United Nations Sustainable Development Goals (SDGs) and contribute to maintaining the global temperature rise below 2°C. The Sub-fund's long-term aim is to achieve returns equal to, or greater than, those on global equity markets with lower expected downside risk. The selection of these stocks is based on a quantitative model as described in the Investment policy strategy paragraph in Appendix I of this Prospectus. The strategy integrates sustainability indicators on a continuous basis as part of the stock selection process. Amongst others, the Sub-fund applies norms-based and activity-based exclusions, Robeco's good governance policy and considers Principal Adverse Impacts in the investment process.

The investment strategy guides investment decisions based on factors such as investment objectives and risk tolerance.

January 2023 578 / 1075

What are the binding elements of the investment strategy used to select the investments to attain the sustainable investment objective?

The Sub-fund has the following binding elements:

- 1. All equity holdings have a granted right to vote and Robeco exerts that right by voting according to Robeco's Proxy Voting Policy, unless impediments occur (e.g. share blocking). Robeco's Proxy Voting Policy can be found at https://www.robeco.com/docm/docu-robeco-stewardship-policy.pdf.
- 2. The Sub-fund's weighted carbon footprint score is better than that of the Paris aligned benchmark.
- 3. The Sub-fund's weighted water and waste footprint score is at least 20% better than that of the general market index.
- 4. The Sub-fund fully complies with activity based exclusions with regards to products (including controversial weapons, tobacco, palm oil, and thermal coal, upstream oil and gas and electricity producers in line with Article 12 of the EU regulation Climate Transition Benchmarks, EU Parisaligned Benchmarks and sustainability-related disclosures for benchmarks). In addition, the Subfund's portfolio complies with Robeco's Exclusion Policy (https://www.robeco.com/docm/docuexclusion-policy.pdf), that is based on exclusion criteria with regards to products and business practices that Robeco believes are detrimental to society and incompatible with sustainable investment strategies. This means that the Sub-fund has 0% exposure to excluded securities, taking into account a grace period. Information with regards to the effects of the exclusions on the Subfund's universe can be found at https://www.robeco.com/docm/docu-exclusion-list.pdf
- 5. The Sub-fund avoids investment in companies that are in breach of the ILO standards, UNGPs, UNGC or OECD Guidelines for Multinational Enterprises. Companies that breach the international norms will be excluded from the investment universe.
- 6. The Sub-fund excludes all high or medium negative SDG scores (-3 or -2).
- 7. The Sub-fund's weighted average ESG score is at least 10% better than that of the general market index.

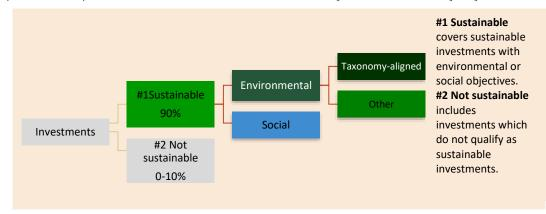
What is the policy to assess good governance practices of the investee companies?

Robeco has a Good Governance policy to assess governance practices of companies. The policy describes how Robeco determines if and when a company does not follow good governance practices and is therefore excluded from the initial investment universe for Article 8 and 9 products. Robeco's Good Governance policy applies to the Sub-fund and tests on a set of governance criteria that reflect widely recognized industry- established norms and include topics as employee relations, management structure, tax compliance and remuneration. A link to the good governance test is made available in the final section of this document.



What is the asset allocation and the minimum share of sustainable investments?

The Sub-Fund plans to make a minimum of 90% sustainable investments, measured either by by holdings that are part of the Paris Aligned Index or holdings that have a positive score via Robeco's SDG Framework. The investments in the category non-sustainable, estimated between 0-10%, are mostly in cash and cash equivalents. The planned asset allocation is monitored continuously, and evaluated on a yearly basis.



Asset allocation describes the share of investments in specific assets.

January 2023 579 / 1075

Taxonomy-aligned activities are expressed as a share of:

- turnover
 reflecting the
 share of revenue
 from green
 activities of
 investee
 companies
- capital
 expenditure
 (CapEx) showing
 the green
 investments made
 by investee
 companies, e.g. for
 a transition to a
 green economy.
- operational expenditure (OpEx) reflecting green operational activities of investee companies.

Enabling activities
directly enable
other activities to
make a substantial
contribution to an
environmental
objective.
Transitional
activities are
activities for which
low-carbon
alternatives are not
yet available ad
among others have
greenhouse gas

emission levels

performance.

the best

corresponding to

How does the use of derivatives attain the sustainable investment objective?

The Sub-fund does not make use of derivatives to attain the sustainable objective promoted by the financial product. The Sub-fund may make use of derivatives for hedging and liquidity management. This includes the usage of derivatives to manage currency and market exposures in a cost-effective manner. To that purpose exchange traded and over-the-counter derivatives linked to equity indices and currencies are permitted. In case the Sub-fund uses derivatives, the underlying shall comply with the investment policy. Where relevant, minimum environmental or social safeguards are taken into account.





To what minimum extent are sustainable investments with an environmental objective aligned with the EU Taxonomy?

The Sub-fund intends to contribute to the climate change mitigation objective under the EU Taxonomy. The Sub-fund commits to a minimum share of 0% of Taxonomy-aligned activities. The Sub-fund intends to increase the minimum share of Taxonomy aligned activities for the Sub-fund once data availability in relation to the EU Taxonomy improves and stabilises.

The Sub-fund will report on Taxonomy-aligned investment in the periodic disclosures. In the future, once data-availability in relation to the EU Taxonomy will improve, Robeco might consider setting a target based on turnover or CAPEX. Robeco currently relies on third-party data in relation to the EU Taxonomy, including data in relation to companies that do not disclose on the EU Taxonomy alignment of their activities. EU Taxonomy-alignment data is not yet subject to a review by third parties. The Sub-fund only makes investments in equity and therefore it does not have sovereign exposures. The expected level of alignment with and without sovereign bonds is the same.

The two graphs below show in green the minimum percentage of investments that are aligned with the EU Taxonomy. As there is no appropriate methodology to determine the Taxonomy-alignment of sovereign bonds*, the first graph shows the Taxonomy alignment in relation to all the investments of the financial product including sovereign bonds, while the second graph shows the Taxonomy alignment only in relation to the investments of the financial product other than sovereign bonds.





- * For the purpose of these graphs, 'sovereign bonds' consist of all sovereign exposures
 - What is the minimum share of investments in transitional and enabling activities?



What is the minimum share of sustainable investments with an environmental objective that are not aligned with the EU Taxonomy?

The Sub-fund makes sustainable investments with environmental objectives that do not qualify as Taxonomyaligned. The environmental objectives of the Sub-fund are attained by investing in companies with a low carbon footprint, in line with a low carbon scenario stipulated by the benchmark methodology. However, some of these companies with a low carbon footprint may not be exposed to activities that are eligible under the EU Taxonomy.

In addition, the Sub-fund intends to make sustainable investments off-benchmark, measured as positive scores via Robeco's SDG Framework. Among those could be investments with environmental objectives that do not qualify as Taxonomy-aligned. The environmental objectives of the Sub-fund are attained by investing

January 2023 580 / 1075

are
environmentally
sustainable
investments that
do not take into
account the
criteria for
environmentally

economic activities

sustainable

under the EU

Taxonomy.

in companies that score positively on SDG 12 (Responsible consumption and production), SDG 13 (Climate action), SDG 14 (Life below water), and SDG 15 (Life on land) in Robeco's SDG Framework.

While the sum of sustainable investments with an environmental objective and socially sustainable investments always adds up to the Sub-fund's minimum proportion of 90% sustainable investments, we do not commit to a minimum share of sustainable investments with an environmental objective because the Sub-fund's investment strategy does not have a sole environmental investment objective. Therefore, the minimum share of sustainable investments with an environmental objective is 0%.



What is the minimum share of sustainable investments with a social objective?

The Sub-fund intends to make sustainable investments, measured either by holdings that are part of the Paris Aligned Index or holdings that have a positive score via Robeco's SDG Framework. Among those could be investments with social objectives. The social objectives of the Sub-fund are attained by investing in companies that score positively on SDG 1 (No poverty), SDG 2 (Zero hunger), SDG 3 (Good health and well-being), SDG 4 (Quality education), SDG 5 (Gender equality), SDG 6 (Clear water and sanitation), SDG 7 (Affordable and clean energy), SDG 8 (Decent work and economic growth), SDG 9 (Industry, innovation and infrastructure), SDG 10 (Reduced inequalities), SDG 11 (Sustainable cities and communities), SDG 16 (Peace, justice and strong institutions) and SDG 17 (Partnerships for the goals), in Robeco's SDG Framework.

While the sum of socially sustainable investments and sustainable investments with an environmental objective always adds up to the Sub-fund's minimum proportion of 90% sustainable investments, we do not commit to a minimum share of socially sustainable investments because the Sub-fund's investment strategy does not have a specific socially sustainable investment objective. Therefore, the minimum share of socially sustainable investments is 0%.



What investments are included under "#2 Not sustainable", what is their purpose and are there any minimum environmental or social safeguards?

The type of instruments included under "#2 Not Sustainable" and their purpose are outlined in Annex I of this Prospectus under the header 'Financial instruments and investment restrictions'. Amongst others, the use of cash, cash equivalents and derivatives is included under "#2 Not Sustainable". The Sub-fund may make use of derivatives for hedging and liquidity management. This includes the usage of derivatives to manage currency and market exposures in a cost-effective manner (in line with the investment policy). Where relevant, minimum environmental or social safeguards apply to the underlying securities.



Is a specific index designated as a reference benchmark to meet the sustainable investment objective?

Yes, the Sub-fund uses the MSCI All Country World Climate Paris Aligned Index as a reference index to meet the carbon footprint reduction objective of the Sub-fund and thereby keeping the maximum global temperature rise well-below 2°C.

How does the reference benchmark take into account sustainability factors in a way that is continuously aligned with the sustainable investment objective?

Given that sustainable investment objective of the Sub-fund of reducing the carbon footprint of its portfolio, the reference index is aligned with such objective of the Sub-fund by applying in its methodology clearly defined rules for evaluating securities on their carbon footprint.

The reference index is designed to align with a 1.5°C climate scenario using the MSCI Climate Value-at-Risk and a "self-decarbonization" rate of 10% year on year. The methodology of the reference index is designed in accordance with the requirements of point (d) of Article 13 (1) of the Benchmark Regulation and of the Commission Delegated Regulation (EU) 2020/1817 and incorporates the TCFD recommendations. The index is constructed by following a detailed exclusion list and by applying constraints to increase the weight of companies with climate transition opportunities and reduce the weight of companies exposed to climate transition risks. The above aspects followed by the index align with the environmental or social characteristics as promoted by the financial product.

Reference benchmarks are indexes to measure whether the financial product attains the sustainable investment objective.

January 2023 581 / 1075

How is the alignment of the investment strategy with the methodology of the index ensured on a continuous basis?

The methodology of the reference index follows rebalancing rules which ensures alignment with the investment strategy and objective of the Sub-fund. The index uses data such as MSCI Climate Change Metrics, MSCI Climate Value-at-Risk, MSCI ESG Sustainable Impact Metrics, MSCI ESG Controversies and MSCI Business Involvement Screening Research) as of the end of the month, preceding the Index Reviews, for the rebalancing of the index.

How does the designated index differ from a relevant broad market index?

The benchmark differs from a broad general market index in that the latter does not take into account in its methodology any criteria on the carbon reduction objective and carbon footprint of companies.

Where can the methodology used for the calculation of the designated index be found?

The index methodology can be found on the relevant webpages by the index provider: https://www.msci.com



Where can I find more product specific information online?

- More product-specific information can be found on the website: https://www.robeco.com/en/funds/
- Robeco's PAI Statement can be accessed via the following link: https://www.robeco.com/docm/docu-robeco-principal-adverse-impact-statement.pdf
- Robeco's Good Governance test can be accessed via the following link: https://www.robeco.com/docm/docu-robeco-good-governance-policy.pdf

January 2023 582 / 1075

Sustainable investment means an investment in an

economic activity

social objective, provided that the investment does not significantly harm any environmental or social objective and that the investee companies

follow good governance practices.

The **EU Taxonomy** is a classification system laid down in Regulation (EU) 2020/852,

establishing a list of environmentally sustainable

economic activities. That Regulation does not lay down a list of socially sustainable economic activities.

investments with an environmental objective might be aligned with the Taxonomy or not.

Sustainable

that contributes to an environmental or

s) Robeco QI Global Developed Enhanced Index Equities

Pre-contractual disclosure for the financial products referred to in Article 8, paragraphs 1, 2 and 2a, of Regulation (EU) 2019/2088 and Article 6, first paragraph, of Regulation (EU) 2020/852

Product name: Robeco QI Global Developed Enhanced Index Equities

Legal entity identifier: 213800W6NOMU3QTJAP16

Environmental and/or social characteristics

Does this financial product have a sustainable investment objective?	
Yes	• No
It will make a minimum of sustainable investments with an environmental objective:% in economic activities that qualify as environmentally sustainable under the EU Taxonomy in economic activities that do not qualify as environmentally sustainable under the EU Taxonomy	It promotes Environmental/Social (E/S) characteristics and while it does not have as its objective a sustainable investment, it will have a minimum proportion of 50% of sustainable investments with an environmental objective in economic activities that qualify as environmentally sustainable under the EU Taxonomy with an environmental objective in economic activities that do not qualify as environmentally sustainable under the EU Taxonomy with a social objective
It will make a minimum of sustainable investments with a social objective:%	It promotes E/S characteristics, but will not make any sustainable investments



Sustainability indicators measure how the environmental or social characteristics promoted by the financial product are attained.

What environmental and/or social characteristics are promoted by this financial product?

The Sub-fund has the following E/S characteristics:

- 1. The Sub-fund promotes certain minimum environmental and social safeguards through applying exclusion criteria with regards to products and business practices that Robeco believes are detrimental to society and incompatible with sustainable investment strategies.
- The Sub-fund promotes having a lower environmental footprint than the general market index.
- 3. The Sub-fund promotes adherence to and conducting business activities in accordance with the United Nations Universal Declaration of Human Rights, the International Labor Organization's (ILO) labor standards, the United Nations Guiding Principles for Business and Human Rights (UNGPs), the United Nations Global Compact (UNGC) and the OECD Guidelines for Multinational Enterprises, by scrutinizing companies that violate these principles.

January 2023 583 / 1075

4. The Sub-fund's promotes having a weighted average ESG score that is better than that of the general market index.

There is no reference benchmark designated for the purpose of attaining the environmental or social characteristics promoted by the Sub-fund.

What sustainability indicators are used to measure the attainment of each of the environmental or social characteristics promoted by this financial product?

The Sub-fund has the following sustainability indicators:

- 1. The % of investments in securities that are on Robeco's Exclusion list as result of the application of Robeco's Exclusion policy.
- 2. The Sub-fund's weighted carbon, water and waste footprint score compared to the market index.
- 3. The number of companies that are in violation of the ILO standards, UNGPs, UNGC or OECD Guidelines for Multinational Enterprises and hence are a part of the Enhanced Engagement program.

The Sub-fund's weighted average ESG score compared to the market index.

What are the objectives of the sustainable investments that the financial product partially intends to make and how does the sustainable investment contribute to such objectives?

The sustainable investments aim to contribute to the UN Sustainable Development Goals, that have both social and environmental objectives. Robeco uses its proprietary SDG Framework and related SDG scores to determine which issuers constitute a sustainable investment as referred to in art 2(17) SFDR. Positive SDG scores (+1, +2, +3) are regarded as sustainable investments.

How do the sustainable investments that the financial product partially intends to make, not cause significant harm to any environmental or social sustainable investment objective?

The sustainable investments do no significant harm to any environmental or social sustainable investment objective by considering a principal adverse impact and aligning with the OECD Guidelines for Multinational Enterprises and the UN Guiding Principles on Business and Human Rights. In addition, sustainable investments score positively on Robeco's SDG Framework, and therefore do not cause significant harm.

How have the indicators for adverse impacts on sustainability factors been taken into account?

A detailed description of the incorporation of principal adverse impacts is available via Robeco's Principal Adverse Impact Statement published on the Robeco website. In this statement, Robeco sets out its approach to identifying and prioritizing principal adverse impact, and how principal adverse impacts are considered as part of Robeco's investment due diligence process and procedures relating to research and analysis, exclusions and restrictions and/or voting and engagement. For sustainable investments, the PAI indicators have been taken into account by ensuring that the investments do no significant harm to any environmental or social objective. For this purpose, many PAI indicators are either directly or indirectly included in Robeco's SDG Framework to determine whether a company has significant impacts on the SDGs related to the PAI indicators.

How are the sustainable investments aligned with the OECD Guidelines for Multinational Enterprises and the UN Guiding Principles on Business and Human Rights? Details:

The sustainable investments are aligned with the OECD Guidelines for Multinational Enterprises and the UN Guiding Principles on Business and Human Rights via both Robeco's Exclusion Policy as well as Robeco's SDG Framework.

Robeco's Exclusion Policy includes an explanation of how Robeco acts in accordance with the International Labor Organization (ILO) standards, United Nations Guiding Principles (UNGPs), United Nations Global Compact (UNGC) Principles and the Organization for Economic Co-operation and Development (OECD) Guidelines for Multinational Enterprises and is guided by these international treaties to assess the behavior

Principal adverse impacts are the most significant negative impacts of investment decisions on sustainability factors relating to environmental, social and employee matters, respect for human rights, anticorruption and antibribery matters.

January 2023 584 / 1075

of companies. Robeco continuously screens its investments for breaches of these principles. In case of a breach, the company will be excluded or engaged with, and is not considered a sustainable investment. Robeco's SDG Framework screens for breaches on these principles in the final step of the framework. In this step, Robeco checks whether the company concerned has been involved in any controversies. Involvement in any controversy will result in a negative SDG score for the company, meaning it is not a sustainable investment.

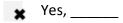
The EU Taxonomy sets out a "do not significant harm" principle by which Taxonomy-aligned investments should not significantly harm EU Taxonomy objectives and is accompanied by specific EU criteria.

The "do no significant harm" principle applies only to those investments underlying the financial product that take into account the EU criteria for environmentally sustainable economic activities. The investments underlying the remaining portion of this financial product do not take into account the EU criteria for environmentally sustainable economic activities.

Any other sustainable investments must also not significantly harm any environmental or social objectives.



Does this financial product consider principal adverse impacts on sustainability factors?



The Sub-fund considers principal adverse impacts on sustainability factors as referred to in Annex I of the SFDR Delegated Act.

Pre-investment, the following principal adverse impacts on sustainability factors are considered:

- o Via the applied normative and activity-based exclusions, the following PAIs are considered:
- Exposure to companies active in the fossil fuel sector (PAI 4, Table 1)
- Violations of the UN Global Compact Principles and Organisation for Economic Cooperation and Development (OECD) Guidelines for Multinational Enterprises (PAI 10, Table 1)
- Activities negatively affecting biodiversity-sensitive areas (PAI 7, Table 1). The consideration of this PAI is currently restricted to applying exclusions to palm oil producing companies and for any breaches to the UNGC, UNGP and OECD Guidelines for Multinational Enterprises in relation to biodiversity.
- Exposure to controversial weapons (anti-personnel mines, cluster munitions, chemical weapons (PAI 14, Table 1)
- o Via the environmental footprint performance targets of the Sub-Fund, the following PAIs are considered:
- Carbon footprint (PAI 2, Table 1)
- Water and waste indicators (PAI 7-9, Table 1). Robeco will use on water and waste footprint until data quality and coverage of the PAIs will improve.

Post-investment, the following principal adverse impacts on sustainability factors are taken into account:

- o Via Robeco's entity engagement program, the following PAIs are considered:
- All indicators related to Climate and other environment-related indicators (PAI 1-9, Table 1)

January 2023 585 / 1075

- Violations of the UN Global Compact Principles and Organisation for Economic Cooperation and Development (OECD) Guidelines for Multinational Enterprises (PAI 10, Table 1)
- In addition, based on a yearly review of Robeco's performance on all mandatory and selected voluntary indicators, holdings of the Sub-fund that cause adverse impact might be selected for engagement.

More information is available via Robeco's Principal Adverse Impact Statement, published on Robeco's website. The Sub-fund will periodically report how it has considered the principal adverse impacts of its investments in the Company's annual report, which will be made available each year on or before 30 April at the Sub-fund page highlighted in final section of this document.





What investment strategy does this financial product follow?

Robeco QI Global Developed Enhanced Index Equities is an actively managed fund that invests in stocks of companies in developed markets. The selection of these stocks is based on a quantitative model as described in the Investment policy strategy paragraph in Appendix I of this Prospectus. The strategy integrates sustainability indicators on a continuous basis as part of the stock selection process. Amongst others, the Sub-fund applies norms-based and activity-based exclusions, Robeco's good governance policy and considers Principal Adverse Impacts in the investment process.

What are the binding elements of the investment strategy used to select the investments to attain each of the environmental or social characteristics promoted by this financial product?

The Sub-fund has the following binding elements:

- The Sub-fund's portfolio complies with Robeco's Exclusion Policy (https://www.robeco.com/docm/docu-exclusion-policy.pdf), that is based on exclusion criteria with regards to products and business practices that Robeco believes are detrimental to society and incompatible with sustainable investment strategies. This means that the Sub-fund has 0% exposure to excluded securities, taking into account a grace period. Information with regards to the effects of the exclusions on the Sub-fund's universe can be found at https://www.robeco.com/docm/docu-exclusion-list.pdf
- 2. The Sub-fund's weighted carbon, water and waste footprint score is a better than that of the general market index.
- 3. The Sub-fund scrutinizes investment in companies that are in breach of the ILO standards, UNGPs, UNGC or OECD Guidelines for Multinational Enterprises. If a company in the portfolio breaches one of the international guidelines during the investment period, the company will become part of the Enhanced Engagement program. When engagement is deemed highly unlikely to succeed, the company might be excluded directly.
- The Sub-fund's weighted average ESG score is better than that of the general market index.
 - What is the committed minimum rate to reduce the scope of the investments considered prior to the application of that investment strategy?

The Sub-Fund does not commit to a minimum rate to reduce the scope of investments prior to the application of the investment strategy.

What is the policy to assess good governance practices of the investee companies?

Robeco has a Good Governance policy to assess governance practices of companies. The policy describes how Robeco determines if and when a company does not follow good governance practices and is therefore excluded from the initial investment universe for Article 8 and 9 products. Robeco's Good Governance policy applies to the Sub-fund and tests on a set of governance criteria that reflect widely recognized industry-

The investment strategy guides investment decisions based on factors such as investment objectives and risk tolerance.

Good governance practices include sound management structures, employee relations, remuneration of staff and tax compliance.

January 2023 586 / 1075

established norms and include topics as employee relations, management structure, tax compliance and remuneration. A link to the good governance test is made available in the final section of this document.

Asset allocation describes the share of investments in specific assets.

What is the asset allocation planned for this financial product?

At least 90% of the investments are aligned with the E/S characteristics of the Sub-fund. The Sub-fund plans to make a minimum of 50% sustainable investments, measured by positive scores via Robeco's SDG Framework. The investments in the category Other, estimated between 0-10%, are mostly in cash and cash equivalents. The planned asset allocation is monitored continuously, and evaluated on a yearly basis.



#1 Aligned with E/S characteristics includes the investments of the financial product used to attain the environmental or social characteristics promoted by the financial product.

#2Other includes the remaining investments of the financial product which are neither aligned with the environmental or social characteristics, nor are qualified as sustainable investments.

The category **#1 Aligned with E/S characteristics** covers:

- The sub-category **#1A Sustainable** covers sustainable investments with environmental or social objectives.
- The sub-category **#1B Other E/S characteristics** covers investments aligned with the environmental or social characteristics that do not qualify as sustainable investments.

activities are expressed as a share of: - turnover

Taxonomy-aligned

- reflecting the share of revenue from green activities of investee companies
- expenditure
 (CapEx) showing
 the green
 investments made
 by investee
 companies, e.g. for
 a transition to a
 green economy.
- operational expenditure (OpEx) reflecting green operational activities of investee companies.

How does the use of derivatives attain the environmental or social characteristics promoted by the financial product?

The Sub-fund does not make use of derivatives to attain the environmental or social characteristics promoted by the financial product. The Sub-fund may make use of derivatives for both hedging, liquidity and efficient portfolio management as well as investment purposes. Exchange traded and over-the-counter derivatives are permitted, including but not limited to futures, swaps, options and currency forwards. Whilst the Subfund may use derivatives both for investment purposes as well as for hedging and efficient portfolio management, it does not utilize derivatives for such purposes outside the intended share of investments allocated to the 'Other' category.

In case the Sub-fund uses derivatives, the underlying shall comply with the investment policy. Where relevant, minimum environmental or social safeguards are taken into account.



To what minimum extent are sustainable investments with an environmental objective aligned with the EU Taxonomy?


0%. The Sub-fund does not intend to make Taxonomy-aligned investments. It cannot be excluded that among the Sub-fund's holdings certain investments are Taxonomy aligned. The Sub-fund will report on Taxonomy-aligned investment in the periodic disclosures. In the future, once data-availability in relation to the EU Taxonomy will improve, Robeco might consider setting a target based on turnover or CAPEX. Robeco currently relies on third-party data, including data in relation to companies that do not disclose on the EU Taxonomy alignment of their activities. EU Taxonomy-alignment data is not yet subject to a review by third parties. The Sub-fund only makes investments in equity and therefore it does not have sovereign exposures. The expected level of alignment with and without sovereign bonds is the same.


January 2023 587 / 1075

Enabling activities directly enable other activities to make a substantial contribution to an environmental objective. **Transitional** activities are activities for which low-carbon alternatives are not yet available and among others have greenhouse gas emission levels corresponding to the best performance.

are sustainable investments with an environmental objective that do not take into account the criteria for environmentally sustainable economic activities under the EU Taxonomy.

The two graphs below show in green the minimum percentage of investments that are aligned with the EU Taxonomy. As there is no appropriate methodology to determine the Taxonomy-alignment of sovereign bonds*, the first graph shows the Taxonomy alignment in relation to all the investments of the financial product including sovereign bonds, while the second graph shows the Taxonomy alignment only in relation to the investments of the financial product other than sovereign bonds.





- * For the purpose of these graphs, 'sovereign bonds' consist of all sovereign exposures
 - What is the minimum share of investments in transitional and enabling activities?

0%



What is the minimum share of sustainable investments with an environmental objective that are not aligned with the EU Taxonomy?

The Sub-fund intends to make sustainable investments, measured as positive scores via Robeco's SDG Framework. Among those could be investments with environmental objectives that do not qualify as Taxonomy-aligned. The environmental objectives of the Sub-fund are attained by investing in companies that score positively on SDG 12 (Responsible consumption and production), SDG 13 (Climate action), SDG 14 (Life below water), and SDG 15 (Life on land) in Robeco's SDG Framework. While the sum of sustainable investments with an environmental objective and socially sustainable investments always adds up to the Subfund's minimum proportion of 50% sustainable investments, we do not commit to a minimum share of sustainable investments with an environmental objective because the Sub-fund's investment strategy does not have a specific environmental investment objective. Therefore, the minimum share of sustainable investments with an environmental objective is 0%.



What is the minimum share of socially sustainable investments?

The Sub-fund intends to make sustainable investments, measured as positive scores via Robeco's SDG Framework. Among those could be investments with social objectives. The social objectives of the Sub-fund are attained by investing in companies that score positively on SDG 1 (No poverty), SDG 2 (Zero hunger), SDG 3 (Good health and well-being), SDG 4 (Quality education), SDG 5 (Gender equality), SDG 6 (Clear water and sanitation), SDG 7 (Affordable and clean energy), SDG 8 (Decent work and economic growth), SDG 9 (Industry, innovation and infrastructure), SDG 10 (Reduced inequalities), SDG 11 (Sustainable cities and communities), SDG 16 (Peace, justice and strong institutions) and SDG 17 (Partnerships for the goals), in Robeco's SDG Framework. While the sum of socially sustainable investments and sustainable investments with an environmental objective always adds up to the Sub-fund's minimum proportion of 50% sustainable investments, we do not commit to a minimum share of socially sustainable investment objective. Therefore, the minimum share of socially sustainable investment objective. Therefore, the minimum share of socially sustainable investments is 0%.



What investments are included under "#2 Other", what is their purpose and are there any minimum environmental or social safeguards?

The type of instruments included under "#2 Other" and their purpose are outlined in Annex I of this Prospectus under the header 'Financial instruments and investment restrictions'. Amongst others, the use of cash, cash equivalents and derivatives is included under "#2 Other". The Sub-fund may make use of derivatives for hedging, liquidity and efficient portfolio management as well as investment purposes (in line with the investment policy). Where relevant, minimum environmental or social safeguards apply to the underlying securities.

January 2023 588 / 1075



Reference benchmarks are indexes to measure whether the financial product attains the environmental or social characteristics that they promote. Is a specific index designated as a reference benchmark to determine whether this financial product is aligned with the environmental and/or social characteristics that it promotes?

Not applicable

How is the reference benchmark continuously aligned with each of the environmental or social characteristics promoted by the financial product?

Not applicable

How is the alignment of the investment strategy with the methodology of the index ensured on a continuous basis?

Not applicable

How does the designated index differ from a relevant broad market index?

Not applicable

Where can the methodology used for the calculation of the designated index be found?

Not applicable



Where can I find more product specific information online?

- More product-specific information can be found on the website: https://www.robeco.com/en/funds/
- Robeco's PAI Statement can be accessed via the following link: https://www.robeco.com/docm/docu-robeco-principal-adverse-impact-statement.pdf
- Robeco's Good Governance test can be accessed via the following link: https://www.robeco.com/docm/docu-robeco-good-governance-policy.pdf

January 2023 589 / 1075

Sustainable investment means an investment in an

economic activity

social objective, provided that the investment does not significantly harm any environmental or social objective and that the investee companies

follow good governance practices.

The **EU Taxonomy** is a classification system laid down in Regulation (EU) 2020/852,

establishing a list of environmentally sustainable

economic activities. That Regulation does not lay down a list of socially sustainable economic activities.

investments with an environmental objective might be aligned with the Taxonomy or not.

Sustainable

that contributes to an environmental or

t) Robeco Sustainable Emerging Stars Equities

Pre-contractual disclosure for the financial products referred to in Article 8, paragraphs 1, 2 and 2a, of Regulation (EU) 2019/2088 and Article 6, first paragraph, of Regulation (EU) 2020/852

Product name: Robeco Sustainable Emerging Stars Equities

Legal entity identifier: 2138000ZKXE3LA1XDP06

Environmental and/or social characteristics

Does this financial product have a sustainable investment objective?	
Yes	• No
It will make a minimum of sustainable investments with an environmental objective:% in economic activities that qualify as environmentally sustainable under the EU Taxonomy in economic activities that do not qualify as environmentally sustainable under the EU Taxonomy	 It promotes Environmental/Social (E/S) characteristics and while it does not have as its objective a sustainable investment, it will have a minimum proportion of 70% of sustainable investments with an environmental objective in economic activities that qualify as environmentally sustainable under the EU Taxonomy with an environmental objective in economic activities that do not qualify as environmentally sustainable under the EU Taxonomy with a social objective
It will make a minimum of sustainable investments with a social objective:%	It promotes E/S characteristics, but will not make any sustainable investments



What environmental and/or social characteristics are promoted by this financial product?

The Sub-fund has the following E/S characteristics:

- 1. The Sub-fund promotes certain minimum environmental and social safeguards through applying exclusion criteria with regards to products and business practices that Robeco believes are detrimental to society and incompatible with sustainable investment strategies.
- 2. The Sub-fund promotes adherence to and conducting business activities in accordance with the United Nations Universal Declaration of Human Rights, the International Labor Organization's (ILO) labor standards, the United Nations Guiding Principles for Business and Human Rights (UNGPs), the United Nations Global Compact (UNGC) and the OECD Guidelines for Multinational Enterprises, by scrutinizing companies that violate these principles.

Sustainability indicators measure how the environmental or social characteristics promoted by the financial product are attained.

January 2023 590 / 1075

- 3. The Sub-fund promotes good governance and sustainable corporate practices through proxy voting, which contributes to long-term shareholder value creation. This includes taking an active stance on social and environmental topics through Robeco's proxy voting policy.
- 4. The Sub-fund promotes having a substantially lower environmental footprint than the general market index.
- 5. The Sub-fund's promotes having a weighted average ESG score that is better than that of the general market index.
- 6. The Sub-fund limits investing in companies with an elevated sustainability risk based on ESG risk scores whereas all such investments require separate approval of a dedicated committee that oversees that all investments are substantiated and eligible based on a fundamental review on the sustainability risk.

There is no reference benchmark designated for the purpose of attaining the environmental or social characteristics promoted by the Sub-fund.

What sustainability indicators are used to measure the attainment of each of the environmental or social characteristics promoted by this financial product?

The Sub-fund has the following sustainability indicators:

- 1. The % of investments in securities that are on Robeco's Exclusion list as result of the application of Robeco's Exclusion policy.
- 2. The number of companies that are in violation of the ILO standards, UNGPs, UNGC or OECD Guidelines for Multinational Enterprises and hence are a part of the Enhanced Engagement program.
- 3. The number of holdings and agenda items voted.
- 4. The Sub-fund's weighted carbon, water and waste footprint score compared to the general market index.
- 5. The Sub-fund's weighted average ESG score compared to the general market index.
- 6. The % of holdings with an elevated sustainability risk profile.
- What are the objectives of the sustainable investments that the financial product partially intends to make and how does the sustainable investment contribute to such objectives?

The sustainable investments aim to contribute to the UN Sustainable Development Goals, that have both social and environmental objectives. Robeco uses its proprietary SDG Framework and related SDG scores to determine which issuers constitute a sustainable investment as referred to in art 2(17) SFDR. Positive SDG scores (+1, +2, +3) are regarded as sustainable investments.

How do the sustainable investments that the financial product partially intends to make, not cause significant harm to any environmental or social sustainable investment objective?

The sustainable investments do no significant harm to any environmental or social sustainable investment objective by considering a principal adverse impact and aligning with the OECD Guidelines for Multinational Enterprises and the UN Guiding Principles on Business and Human Rights. In addition, sustainable investments score positively on Robeco's SDG Framework, and therefore do not cause significant harm.

How have the indicators for adverse impacts on sustainability factors been taken into account?

A detailed description of the incorporation of principal adverse impacts is available via Robeco's Principal Adverse Impact Statement published on the Robeco website. In this statement, Robeco sets out its approach to identifying and prioritizing principal adverse impact, and how principal adverse impacts are considered as part of Robeco's investment due diligence process and procedures relating to research and analysis, exclusions and restrictions and/or voting and engagement. For sustainable investments, the PAI indicators have been taken into account by ensuring that the investments do no significant harm to any environmental or social objective. For this purpose, many PAI indicators are either directly or indirectly included in Robeco's SDG Framework to determine whether a company has significant impacts on the SDGs related to the PAI indicators.

Principal adverse impacts are the most significant negative impacts of investment decisions on sustainability factors relating to environmental, social and employee matters, respect for human rights, anticorruption and antibribery matters.

January 2023 591 / 1075

— How are the sustainable investments aligned with the OECD Guidelines for Multinational Enterprises and the UN Guiding Principles on Business and Human Rights? Details:

The sustainable investments are aligned with the OECD Guidelines for Multinational Enterprises and the UN Guiding Principles on Business and Human Rights via both Robeco's Exclusion Policy and Robeco's SDG Framework.

Robeco's Exclusion Policy includes an explanation of how Robeco acts in accordance with the International Labor Organization (ILO) standards, United Nations Guiding Principles (UNGPs), United Nations Global Compact (UNGC) Principles and the Organization for Economic Co-operation and Development (OECD) Guidelines for Multinational Enterprises and is guided by these international treaties to assess the behavior of companies. Robeco continuously screens its investments for breaches of these principles. In case of a breach, the company will be excluded or engaged with, and is not considered a sustainable investment. Robeco's SDG Framework screens for breaches on these principles in the final step of the framework. In this step, Robeco checks whether the company concerned has been involved in any controversies. Involvement in any controversy will result in a negative SDG score for the company, meaning it is not a sustainable investment.

The EU Taxonomy sets out a "do not significant harm" principle by which Taxonomy-aligned investments should not significantly harm EU Taxonomy objectives and is accompanied by specific EU criteria.

The "do no significant harm" principle applies only to those investments underlying the financial product that take into account the EU criteria for environmentally sustainable economic activities. The investments underlying the remaining portion of this financial product do not take into account the EU criteria for environmentally sustainable economic activities.

Any other sustainable investments must also not significantly harm any environmental or social objectives.



Does this financial product consider principal adverse impacts on sustainability factors?

×	Yes,	
---	------	--

The Sub-fund considers principal adverse impacts on sustainability factors as referred to in Annex I of the SFDR Delegated Act.

Pre-investment, the following principal adverse impacts on sustainability factors are considered:

- o Via the applied normative and activity-based exclusions, the following PAIs are considered:
- Exposure to companies active in the fossil fuel sector (PAI 4, Table 1)
- Violations of the UN Global Compact Principles and Organisation for Economic Cooperation and Development (OECD) Guidelines for Multinational Enterprises (PAI 10, Table 1)
- Activities negatively affecting biodiversity-sensitive areas (PAI 7, Table 1). The consideration of this
 PAI is currently restricted to applying exclusions to palm oil producing companies and for any
 breaches to the UNGC, UNGP and OECD Guidelines for Multinational Enterprises in relation to
 biodiversity.
- Exposure to controversial weapons (anti-personnel mines, cluster munitions, chemical weapons (PAI 14, Table 1)
- o Via the ESG integration process, as part of the investment due diligence policies and procedures, the following PAIs are considered:
- All indicators related to GHG emissions, as part of the required Climate Risk analysis (PAI 1-6, Table 1, PAI 4, Table 2)
- Biodiversity, water and waste indicators (PAI 7-9, Table 1) when relevant for the sector
- Board gender diversity (PAI 13, Table 1)

January 2023 592 / 1075

- o Via the environmental footprint performance targets of the Sub-Fund, the following PAIs are considered:
- Carbon footprint (PAI 2, Table 1)
- Water and waste indicators (PAI 7-9, Table 1). Robeco will use on water and waste footprint until data quality and coverage of the PAIs will improve.

Post-investment, the following principal adverse impacts on sustainability factors are taken into account:

- Via the application of the voting policy, the following PAIs are considered:
- All indicators related to GHG emissions (PAI 1-6, Table 1)
- Indicators in related to social and employee matters (PAI 10-13, Table 1; PAI 5-8, Table 3)
- o Via Robeco's entity engagement program, the following PAIs are considered:
- All indicators related to Climate and other environment-related indicators (PAI 1-9, Table 1)
- Violations of the UN Global Compact Principles and Organisation for Economic Cooperation and Development (OECD) Guidelines for Multinational Enterprises (PAI 10, Table 1)
- In addition, based on a yearly review of Robeco's performance on all mandatory and selected voluntary indicators, holdings of the Sub-fund that cause adverse impact might be selected for engagement.

More information is available via Robeco's Principal Adverse Impact Statement, published on Robeco's website. The Sub-fund will periodically report how it has considered the principal adverse impacts of its investments in the Company's annual report, which will be made available each year on or before 30 April at the Sub-fund page highlighted in final section of this document.



No



What investment strategy does this financial product follow?

Robeco Sustainable Emerging Stars Equities is an actively managed fund that invests in equities in emerging countries across the world. The selection of these stocks is based on fundamental analysis as described in the Investment policy strategy paragraph in Appendix I of this Prospectus. The strategy integrates sustainability indicators on a continuous basis as part of the stock selection process. Amongst others, the Sub-fund applies norms-based and activity-based exclusions, Robeco's good governance policy and considers Principal Adverse Impacts in the investment process.

What are the binding elements of the investment strategy used to select the investments to attain each of the environmental or social characteristics promoted by this financial product?

The Sub-fund has the following binding elements:

- The Sub-fund's portfolio complies with Robeco's Exclusion Policy (https://www.robeco.com/docm/docu-exclusion-policy.pdf), that is based on exclusion criteria with regards to products and business practices that Robeco believes are detrimental to society and incompatible with sustainable investment strategies. This means that the Sub-fund has 0% exposure to excluded securities, taking into account a grace period. Information with regards to the effects of the exclusions on the Sub-fund's universe can be found at https://www.robeco.com/docm/docu-exclusion-list.pdf
- The Sub-fund avoids investment in companies that are in breach of the ILO standards, UNGPs, UNGC or OECD Guidelines for Multinational Enterprises. Companies that breach the international norms will be excluded from the investment universe.
- 3. All equity holdings have a granted right to vote and Robeco exerts that right by voting according to Robeco's Proxy Voting Policy, unless impediments occur (e.g. share blocking). Robeco's Proxy Voting Policy can be found at https://www.robeco.com/docu-robeco-stewardship-policy.pdf.
- 4. The Sub-fund's weighted carbon, water and waste footprint score is 20% better than that of the general market index.
- 5. The Sub-fund's weighted average ESG score is better than that of the general market index.
- 6. Investments with an elevated sustainability risk are defined by Robeco as companies with an ESG Risk Rating of 40 and higher. The Sub-fund is limited to a maximum exposure of 5% to investments with an elevated sustainability risk, based on the market weight in the portfolio taking into account regional

The investment strategy guides investment decisions based on factors such as investment objectives and risk tolerance.

January 2023 593 / 1075

differences and benchmark. Each investment with an ESG Risk rating of higher than 40 requires separate approval by a dedicated committee of SI specialists, compliance and risk management that oversees the bottom-up sustainability analysis.

What is the committed minimum rate to reduce the scope of the investments considered prior to the application of that investment strategy?

The Sub-Fund does not commit to a minimum rate to reduce the scope of investments prior to the application of the investment strategy.

What is the policy to assess good governance practices of the investee companies?

Robeco has a Good Governance policy to assess governance practices of companies. The policy describes how Robeco determines if and when a company does not follow good governance practices and is therefore excluded from the initial investment universe for Article 8 and 9 products. Robeco's Good Governance policy applies to the Sub-fund and tests on a set of governance criteria that reflect widely recognized industry-established norms and include topics as employee relations, management structure, tax compliance and remuneration. A link to the good governance test is made available in the final section of this document.

What is the asset allocation planned for this financial product?

At least 90% of the investments are aligned with the E/S characteristics of the Sub-fund. The Sub-fund plans to make a minimum of 70% sustainable investments, measured by positive scores via Robeco's SDG Framework. The investments in the category Other, estimated between 0-10%, are mostly in cash and cash equivalents. The planned asset allocation is monitored continuously, and evaluated on a yearly basis.



#1 Aligned with E/S characteristics includes the investments of the financial product used to attain the environmental or social characteristics promoted by the financial product.

#20ther includes the remaining investments of the financial product which are neither aligned with the environmental or social characteristics, nor are qualified as sustainable investments.

The category **#1 Aligned with E/S characteristics** covers:

- The sub-category **#1A Sustainable** covers sustainable investments with environmental or social objectives.
- The sub-category **#1B Other E/S characteristics** covers investments aligned with the environmental or social characteristics that do not qualify as sustainable investments.

How does the use of derivatives attain the environmental or social characteristics promoted by the financial product?

The Sub-fund does not make use of derivatives to attain the environmental or social characteristics promoted by the financial product. The Sub-fund may make use of derivatives for both hedging, liquidity and efficient portfolio management as well as investment purposes. Exchange traded and over-the-counter derivatives are permitted, including but not limited to futures, swaps, options and currency forwards. Whilst the Subfund may use derivatives both for investment purposes as well as for hedging and efficient portfolio management, it does not utilize derivatives for such purposes outside the intended share of investments allocated to the 'Other' category.

Good governance practices include sound management structures, employee relations, remuneration of staff and tax compliance.



Asset allocation describes the share of investments in specific assets.

Taxonomy-aligned activities are expressed as a share of:

- reflecting the share of revenue from green activities of investee companies
- capital
 expenditure
 (CapEx) showing
 the green
 investments made
 by investee
 companies, e.g. for
 a transition to a
 green economy.
- operational expenditure (OpEx) reflecting green operational activities of investee companies.

January 2023 594 / 1075

In case the Sub-fund uses derivatives, the underlying shall comply with the investment policy. Where relevant, minimum environmental or social safeguards are taken into account.





To what minimum extent are sustainable investments with an environmental objective aligned with the EU Taxonomy?

0%. The Sub-fund does not intend to make Taxonomy-aligned investments. It cannot be excluded that among the Sub-fund's holdings certain investments are Taxonomy aligned. The Sub-fund will report on Taxonomy-aligned investment in the periodic disclosures. In the future, once data-availability in relation to the EU Taxonomy will improve, Robeco might consider setting a target based on turnover or CAPEX. Robeco currently relies on third-party data, including data in relation to companies that do not disclose on the EU Taxonomy alignment of their activities. EU Taxonomy-alignment data is not yet subject to a review by third parties. The Sub-fund only makes investments in equity and therefore it does not have sovereign exposures. The expected level of alignment with and without sovereign bonds is the same.

Enabling activities directly enable other activities to make a substantial contribution to an environmental objective. **Transitional** activities are activities for which low-carbon alternatives are not yet available and among others have greenhouse gas emission levels corresponding to

The two graphs below show in green the minimum percentage of investments that are aligned with the EU Taxonomy. As there is no appropriate methodology to determine the Taxonomy-alignment of sovereign bonds*, the first graph shows the Taxonomy alignment in relation to all the investments of the financial product including sovereign bonds, while the second graph shows the Taxonomy alignment only in relation to the investments of the financial product other than sovereign bonds.





- * For the purpose of these graphs, 'sovereign bonds' consist of all sovereign exposures
 - What is the minimum share of investments in transitional and enabling activities?

0%



Taxonomy.

the best

performance.

What is the minimum share of sustainable investments with an environmental objective that are not aligned with the EU Taxonomy?

The Sub-fund intends to make sustainable investments, measured as positive scores via Robeco's SDG Framework. Among those could be investments with environmental objectives that do not qualify as Taxonomy-aligned. The environmental objectives of the Sub-fund are attained by investing in companies that score positively on SDG 12 (Responsible consumption and production), SDG 13 (Climate action), SDG 14 (Life below water), and SDG 15 (Life on land) in Robeco's SDG Framework. While the sum of sustainable investments with an environmental objective and socially sustainable investments always adds up to the Subfund's minimum proportion of 70% sustainable investments, we do not commit to a minimum share of sustainable investments with an environmental objective because the Sub-fund's investment strategy does not have a specific environmental investment objective. Therefore, the minimum share of sustainable investments with an environmental objective is 0%.



What is the minimum share of socially sustainable investments?

The Sub-fund intends to make sustainable investments, measured as positive scores via Robeco's SDG Framework. Among those could be investments with social objectives. The social objectives of the Sub-fund are attained by investing in companies that score positively on SDG 1 (No poverty), SDG 2 (Zero hunger), SDG 3 (Good health and well-being), SDG 4 (Quality education), SDG 5 (Gender equality), SDG 6 (Clear water and sanitation), SDG 7 (Affordable and clean energy), SDG 8 (Decent work and economic growth), SDG 9 (Industry, innovation and infrastructure), SDG 10 (Reduced inequalities), SDG 11 (Sustainable cities and communities), SDG 16 (Peace, justice and strong institutions) and SDG 17 (Partnerships for the goals), in

are
sustainable
investments with an
environmental
objective that do
not take into
account the criteria
for environmentally
sustainable
economic activities
under the EU

January 2023 595 / 1075

Robeco's SDG Framework. While the sum of socially sustainable investments and sustainable investments with an environmental objective always adds up to the Sub-fund's minimum proportion of 70% sustainable investments, we do not commit to a minimum share of socially sustainable investments because the Sub-fund's investment strategy does not have a specific socially sustainable investment objective. Therefore, the minimum share of socially sustainable investments is 0%.



What investments are included under "#2 Other", what is their purpose and are there any minimum environmental or social safeguards?

The type of instruments included under "#2 Other" and their purpose are outlined in Annex I of this Prospectus under the header 'Financial instruments and investment restrictions'. Amongst others, the use of cash, cash equivalents and derivatives is included under "#2 Other". The Sub-fund may make use of derivatives for hedging, liquidity and efficient portfolio management as well as investment purposes (in line with the investment policy). Where relevant, minimum environmental or social safeguards apply to the underlying securities.



Reference

social

benchmarks are indexes to

measure whether the financial

product attains the

characteristics that they promote.

environmental or

Is a specific index designated as a reference benchmark to determine whether this financial product is aligned with the environmental and/or social characteristics that it promotes?

Not applicable

How is the reference benchmark continuously aligned with each of the environmental or social characteristics promoted by the financial product?

Not applicable

How is the alignment of the investment strategy with the methodology of the index ensured on a continuous basis?

Not applicable

How does the designated index differ from a relevant broad market index?

Not applicable

Where can the methodology used for the calculation of the designated index be found?

Not applicable



Where can I find more product specific information online?

- More product-specific information can be found on the website: https://www.robeco.com/en/funds/
- Robeco's PAI Statement can be accessed via the following link: https://www.robeco.com/docm/docu-robeco-principal-adverse-impact-statement.pdf
- o Robeco's Good Governance test can be accessed via the following link: https://www.robeco.com/docm/docu-robeco-good-governance-policy.pdf

January 2023 596 / 1075

u) Robeco QI Emerging Markets Sustainable Enhanced Index Equities

Pre-contractual disclosure for the financial products referred to in Article 8, paragraphs 1, 2 and 2a, of Regulation (EU) 2019/2088 and Article 6, first paragraph, of Regulation (EU) 2020/852

Product name: Robeco QI Emerging Markets Sustainable Enhanced Index Equities Legal entity identifier: 213800F1WPR2PVBY1880

Environmental and/or social characteristics

Does this financial product have a sustainable investment objective?	
• • Yes	● ○ 🗶 No
It will make a minimum of sustainable investments with an environmental objective:% in economic activities that qualify as environmentally sustainable under the EU Taxonomy in economic activities that do not qualify as environmentally sustainable under the EU Taxonomy	 It promotes Environmental/Social (E/S) characteristics and while it does not have as its objective a sustainable investment, it will have a minimum proportion of 60% of sustainable investments with an environmental objective in economic activities that qualify as environmentally sustainable under the EU Taxonomy with an environmental objective in economic activities that do not qualify as environmentally sustainable under the EU Taxonomy with a social objective
It will make a minimum of sustainable investments with a social objective:%	It promotes E/S characteristics, but will not make any sustainable investments

environmentally sustainable economic activities. That Regulation does not lay down a list of socially sustainable economic activities. Sustainable investments with an environmental objective might be aligned with the

Taxonomy or not.

Sustainable investment means
an investment in an

economic activity

social objective, provided that the investment does not significantly harm any environmental or social objective and that the investee companies

follow good governance practices.

The **EU Taxonomy** is a classification system laid down in Regulation (EU) 2020/852,

establishing a list of

that contributes to an environmental or



What environmental and/or social characteristics are promoted by this financial product?

The Sub-fund has the following E/S characteristics:

- 1. The Sub-fund promotes good governance and sustainable corporate practices through proxy voting, which contributes to long-term shareholder value creation. This includes taking an active stance on social and environmental topics through Robeco's proxy voting policy.
- 2. The Sub-fund promotes having a substantially lower environmental footprint than the general
- 3. The Sub-fund promotes certain minimum environmental and social safeguards through applying exclusion criteria with regards to products and business practices that Robeco believes are detrimental to society and incompatible with sustainable investment strategies.

Sustainability indicators measure how the environmental or social characteristics promoted by the financial product are attained.

January 2023 597 / 1075

- 4. The Sub-fund promotes adherence to and conducting business activities in accordance with the United Nations Universal Declaration of Human Rights, the International Labor Organization's (ILO) labor standards, the United Nations Guiding Principles for Business and Human Rights (UNGPs), the United Nations Global Compact (UNGC) and the OECD Guidelines for Multinational Enterprises.
- 5. The Sub-fund promotes investment in a portfolio that avoid significant harm to the Sustainable Development Goals (SDGs).
- 6. The Sub-fund has a substantially better weighted average ESG score than the general market index.

There is no reference benchmark designated for the purpose of attaining the environmental or social characteristics promoted by the Sub-fund

What sustainability indicators are used to measure the attainment of each of the environmental or social characteristics promoted by this financial product?

The Sub-fund has the following sustainability indicators:

- 1. The number of holdings and agenda items voted.
- 2. The Sub-fund's weighted carbon, water and waste footprint score compared to the general market index.
- 3. The % of investments in securities that are on Robeco's Exclusion list as result of the application of Robeco's Exclusion policy.
- 4. The % of holdings that are in violation of the ILO standards, UNGPs, UNGC or OECD Guidelines for Multinational Enterprises.
- 5. The proportion of companies that hold a high or medium negative SDG score (-3 or -2) based on the internally developed SDG Framework.
- 6. The Sub-fund's weighted average ESG score compared to the general market index.
 - What are the objectives of the sustainable investments that the financial product partially intends to make and how does the sustainable investment contribute to such objectives?

The sustainable investments aim to contribute to the UN Sustainable Development Goals, that have both social and environmental objectives. Robeco uses its proprietary SDG Framework and related SDG scores to determine which issuers constitute a sustainable investment as referred to in art 2(17) SFDR. Positive SDG scores (+1, +2, +3) are regarded as sustainable investments.

How do the sustainable investments that the financial product partially intends to make, not cause significant harm to any environmental or social sustainable investment objective?
The sustainable investments do no significant harm to any environmental or social sustainable investment objective by considering a principal adverse impact and aligning with the OECD Guidelines for Multinational Enterprises and the UN Guiding Principles on Business and Human Rights. In addition, sustainable investments score positively on Robeco's SDG Framework, and therefore do not cause significant harm.
—— How have the indicators for adverse impacts on sustainability factors
been taken into account? A detailed description of the incorporation of principal adverse impacts is available via

A detailed description of the incorporation of principal adverse impacts is available via Robeco's Principal Adverse Impact Statement published on the Robeco website. In this statement, Robeco sets out its approach to identifying and prioritizing principal adverse impact, and how principal adverse impacts are considered as part of Robeco's investment due diligence process and procedures relating to research and analysis, exclusions and restrictions and/or voting and engagement. For sustainable investments, the PAI indicators have been taken into account by ensuring that the investments do no significant harm to any environmental or social objective. For this purpose, many PAI indicators are either directly or indirectly included in Robeco's SDG Framework to determine whether a company has significant impacts on the SDGs related to the PAI indicators.

How are the sustainable investments aligned with the OECD Guidelines for Multinational Enterprises and the UN Guiding Principles on Business and Human Rights? Details:

January 2023 598 / 1075

The sustainable investments are aligned with the OECD Guidelines for Multinational Enterprises and the UN Guiding Principles on Business and Human Rights via both Robeco's Exclusion Policy as well as Robeco's SDG Framework.

Robeco's Exclusion Policy includes an explanation of how Robeco acts in accordance with the International Labor Organization (ILO) standards, United Nations Guiding Principles (UNGPs), United Nations Global Compact (UNGC) Principles and the Organization for Economic Co-operation and Development (OECD) Guidelines for Multinational Enterprises and is guided by these international treaties to assess the behavior of companies. Robeco continuously screens its investments for breaches of these principles. In case of a breach, the company will be excluded or engaged with, and is not considered a sustainable investment. Robeco's SDG Framework screens for breaches on these principles in the final step of the framework. In this step, Robeco checks whether the company concerned has been involved in any controversies. Involvement in any controversy will result in a negative SDG score for the company, meaning it is not a sustainable investment.

The EU Taxonomy sets out a "do not significant harm" principle by which Taxonomy-aligned investments should not significantly harm EU Taxonomy objectives and is accompanied by specific EU criteria.

The "do no significant harm" principle applies only to those investments underlying the financial product that take into account the EU criteria for environmentally sustainable economic activities. The investments underlying the remaining portion of this financial product do not take into account the EU criteria for environmentally sustainable economic activities.

Any other sustainable investments must also not significantly harm any environmental or social objectives.



Does this financial product consider principal adverse impacts on sustainability factors?

Yes, ____

The Sub-fund considers principal adverse impacts on sustainability factors as referred to in Annex I of the SFDR Delegated Act.

Pre-investment, the following principal adverse impacts on sustainability factors are considered:

- Via the applied normative and activity-based exclusions, the following PAIs are considered:
- Exposure to companies active in the fossil fuel sector (PAI 4, Table 1)
- Violations of the UN Global Compact Principles and Organisation for Economic Cooperation and Development (OECD) Guidelines for Multinational Enterprises (PAI 10, Table 1)
- Activities negatively affecting biodiversity-sensitive areas (PAI 7, Table 1). The consideration of this PAI is currently restricted to applying exclusions to palm oil producing companies and for any breaches to the UNGC, UNGP and OECD Guidelines for Multinational Enterprises in relation to biodiversity.
- Exposure to controversial weapons (anti-personnel mines, cluster munitions, chemical weapons (PAI 14, Table 1)
- Via the environmental footprint performance targets of the Sub-Fund, the following PAIs are considered:

Principal adverse impacts are the most significant negative impacts of investment decisions on sustainability factors relating to environmental, social and employee matters, respect for human rights, anticorruption and antibribery matters.

> January 2023 599 / 1075

- Carbon footprint (PAI 2, Table 1)
- Water and waste indicators (PAI 7-9, Table 1). Robeco will use on water and waste footprint until data quality and coverage of the PAIs will improve.

Post-investment, the following principal adverse impacts on sustainability factors are taken into account:

- Via the application of the voting policy, the following PAIs are considered:
- All indicators related to GHG emissions (PAI 1-6, Table 1)
- Indicators in related to social and employee matters (PAI 10-13, Table 1; PAI 5-8, Table 3)
- o Via Robeco's entity engagement program, the following PAIs are considered:
- All indicators related to Climate and other environment-related indicators (PAI 1-9, Table 1)
- Violations of the UN Global Compact Principles and Organisation for Economic Cooperation and Development (OECD) Guidelines for Multinational Enterprises (PAI 10, Table 1)
- In addition, based on a yearly review of Robeco's performance on all mandatory and selected voluntary indicators, holdings of the Sub-fund that cause adverse impact might be selected for engagement.

More information is available via Robeco's Principal Adverse Impact Statement, published on Robeco's website. The Sub-fund will periodically report how it has considered the principal adverse impacts of its investments in the Company's annual report, which will be made available each year on or before 30 April at the Sub-fund page highlighted in final section of this document.



No



What investment strategy does this financial product follow?

Robeco QI Emerging Markets Sustainable Enhanced Index Equities is an actively managed fund that invests in stocks of companies in emerging markets. The selection of these stocks is based on a quantitative model as described in the Investment policy strategy paragraph in Appendix I of this Prospectus. The Sub-fund uses a stock selection strategy which ranks stocks on their expected future relative performance using three factors: valuation, quality and momentum. The strategy integrates sustainability indicators on a continuous basis as part of the stock selection process. Amongst others, the Sub-fund applies norms-based and activity-based exclusions, Robeco's good governance policy and considers Principal Adverse Impacts in the investment process.

What are the binding elements of the investment strategy used to select the investments to attain each of the environmental or social characteristics promoted by this financial product?

The Sub-fund has the following binding elements:

- 1. All equity holdings have a granted right to vote and Robeco exerts that right by voting according to Robeco's Proxy Voting Policy, unless impediments occur (e.g. share blocking). Robeco's Proxy Voting Policy can be found at https://www.robeco.com/docm/docu-robeco-stewardship-policy.pdf.
- The Sub-fund's weighted water and waste footprint score is at least 20% better than that of the general market index. The Sub-fund's weighted carbon footprint score is at least 30% better than that of the market index.
- 3. The Sub-fund's portfolio complies with Robeco's Exclusion Policy (https://www.robeco.com/docm/docu-exclusion-policy.pdf), that is based on exclusion criteria with regards to products and business practices that Robeco believes are detrimental to society and incompatible with sustainable investment strategies. This means that the Sub-fund has 0% exposure to excluded securities, taking into account a grace period. Information with regards to the

The investment strategy guides investment decisions based on factors such as investment objectives and risk tolerance.

January 2023 600 / 1075

- effects of the exclusions on the Sub-fund's universe can be found at https://www.robeco.com/docm/docu-exclusion-list.pdf.
- 4. The Sub-fund avoids investment in companies that are in breach of the ILO standards, UNGPs, UNGC or OECD Guidelines for Multinational Enterprises. Companies that breach the international norms will be excluded from the investment universe.
- 5. The Sub-fund excludes all high or medium negative SDG scores (-3 or -2) based on the internally developed SDG Framework.
- 6. The Sub-fund's weighted average ESG score is at least 10% better than that of the general market index.
 - What is the committed minimum rate to reduce the scope of the investments considered prior to the application of that investment strategy?

The Sub-Fund does not commit to a minimum rate to reduce the scope of investments prior to the application of the investment strategy.

What is the policy to assess good governance practices of the investee companies?

Robeco has a Good Governance policy to assess governance practices of companies. The policy describes how Robeco determines if and when a company does not follow good governance practices and is therefore excluded from the initial investment universe for Article 8 and 9 products. Robeco's Good Governance policy applies to the Sub-fund and tests on a set of governance criteria that reflect widely recognized industry-established norms and include topics as employee relations, management structure, tax compliance and remuneration. A link to the good governance test is made available in the final section of this document.

What is the asset allocation planned for this financial product?

At least 90% of the investments are aligned with the E/S characteristics of the Sub-fund. The Sub-fund plans to make a minimum of 60% sustainable investments, measured by positive scores via Robeco's SDG Framework. The investments in the category Other, estimated between 0-10%, are mostly in cash and cash equivalents. The planned asset allocation is monitored continuously, and evaluated on a yearly basis.



#1 Aligned with E/S characteristics includes the investments of the financial product used to attain the environmental or social characteristics promoted by the financial product.

#20ther includes the remaining investments of the financial product which are neither aligned with the environmental or social characteristics, nor are qualified as sustainable investments.

The category **#1 Aligned with E/S characteristics** covers:

- The sub-category **#1A Sustainable** covers sustainable investments with environmental or social objectives.
- The sub-category **#1B Other E/S characteristics** covers investments aligned with the environmental or social characteristics that do not qualify as sustainable investments.

Good governance practices include sound management structures, employee relations, remuneration of staff and tax compliance.



Asset allocation describes the share of investments in specific assets.

January 2023 601 / 1075

Taxonomy-aligned activities are expressed as a share of:

- turnover
 reflecting the
 share of revenue
 from green
 activities of
 investee
 companies
- capital
 expenditure
 (CapEx) showing
 the green
 investments made
 by investee
 companies, e.g. for
 a transition to a
 green economy.
- operational expenditure (OpEx) reflecting green operational activities of investee companies.

Enabling activities directly enable other activities to make a substantial contribution to an environmental objective. **Transitional** activities are activities for which low-carbon alternatives are not yet available and among others have greenhouse gas emission levels corresponding to the best performance.

How does the use of derivatives attain the environmental or social characteristics promoted by the financial product?


The Sub-fund does not make use of derivatives to attain the environmental or social characteristics promoted by the financial product. The Sub-fund may make use of derivatives for both hedging, liquidity and efficient portfolio management as well as investment purposes. Exchange traded and over-the-counter derivatives are permitted, including but not limited to futures, swaps, options and currency forwards. Whilst the Subfund may use derivatives both for investment purposes as well as for hedging and efficient portfolio management, it does not utilize derivatives for such purposes outside the intended share of investments allocated to the 'Other' category.


In case the Sub-fund uses derivatives, the underlying shall comply with the investment policy. Where relevant, minimum environmental or social safeguards are taken into account.

To what minimum extent are sustainable investments with an environmental objective aligned with the EU Taxonomy?

O%. The Sub-fund does not intend to make Taxonomy-aligned investments. It cannot be excluded that among the Sub-fund's holdings certain investments are Taxonomy aligned. The Sub-fund will report on Taxonomy-aligned investment in the periodic disclosures. In the future, once data-availability in relation to the EU Taxonomy will improve, Robeco might consider setting a target based on turnover or CAPEX. Robeco currently relies on third-party data, including data in relation to companies that do not disclose on the EU Taxonomy alignment of their activities. EU Taxonomy-alignment data is not yet subject to a review by third parties. The Sub-fund only makes investments in equity and therefore it does not have sovereign exposures. The expected level of alignment with and without sovereign bonds is the same.

The two graphs below show in green the minimum percentage of investments that are aligned with the EU Taxonomy. As there is no appropriate methodology to determine the Taxonomy-alignment of sovereign bonds*, the first graph shows the Taxonomy alignment in relation to all the investments of the financial product including sovereign bonds, while the second graph shows the Taxonomy alignment only in relation to the investments of the financial product other than sovereign bonds.





- For the purpose of these graphs, 'sovereign bonds' consist of all sovereign exposures
 - What is the minimum share of investments in transitional and enabling activities?

0%



What is the minimum share of sustainable investments with an environmental objective that are not aligned with the EU Taxonomy?

The Sub-fund intends to make sustainable investments, measured as positive scores via Robeco's SDG Framework. Among those could be investments with environmental objectives that do not qualify as Taxonomy-aligned. The environmental objectives of the Sub-fund are attained by investing in companies that score positively on SDG 12 (Responsible consumption and production), SDG 13 (Climate action), SDG 14 (Life below water), and SDG 15 (Life on land) in Robeco's SDG Framework. While the sum of sustainable investments with an environmental objective and socially sustainable investments always adds up to the Subfund's minimum proportion of 60% sustainable investments, we do not commit to a minimum share of sustainable investments with an environmental objective because the Sub-fund's investment strategy does not have a specific environmental investment objective. Therefore, the minimum share of sustainable investments with an environmental objective is 0%.

January 2023 602 / 1075



What is the minimum share of socially sustainable investments?

The Sub-fund intends to make sustainable investments, measured as positive scores via Robeco's SDG Framework. Among those could be investments with social objectives. The social objectives of the Sub-fund are attained by investing in companies that score positively on SDG 1 (No poverty), SDG 2 (Zero hunger), SDG 3 (Good health and well-being), SDG 4 (Quality education), SDG 5 (Gender equality), SDG 6 (Clear water and sanitation), SDG 7 (Affordable and clean energy), SDG 8 (Decent work and economic growth), SDG 9 (Industry, innovation and infrastructure), SDG 10 (Reduced inequalities), SDG 11 (Sustainable cities and communities), SDG 16 (Peace, justice and strong institutions) and SDG 17 (Partnerships for the goals), in Robeco's SDG Framework. While the sum of socially sustainable investments and sustainable investments with an environmental objective always adds up to the Sub-fund's minimum proportion of 60% sustainable investments, we do not commit to a minimum share of socially sustainable investment objective. Therefore, the minimum share of socially sustainable investment objective. Therefore, the minimum share of socially sustainable investments is 0%.



for environmentally

economic activities

sustainable

under the EU

Taxonomy.

Reference benchmarks are

indexes to

social

measure whether the financial

product attains the environmental or

characteristics that they promote.

What investments are included under "#2 Other", what is their purpose and are there any minimum environmental or social safeguards?

The type of instruments included under "#2 Other" and their purpose are outlined in Annex I of this Prospectus under the header 'Financial instruments and investment restrictions'. Amongst others, the use of cash, cash equivalents and derivatives is included under "#2 Other". The Sub-fund may make use of derivatives for hedging, liquidity and efficient portfolio management as well as investment purposes (in line with the investment policy). Where relevant, minimum environmental or social safeguards apply to the underlying securities.



Is a specific index designated as a reference benchmark to determine whether this financial product is aligned with the environmental and/or social characteristics that it promotes?

Not applicable

How is the reference benchmark continuously aligned with each of the environmental or social characteristics promoted by the financial product?

Not applicable

How is the alignment of the investment strategy with the methodology of the index ensured on a continuous basis?

Not applicable

How does the designated index differ from a relevant broad market index?

Not applicable

Where can the methodology used for the calculation of the designated index be found?

Not applicable

Where can I find more product specific information online?



- More product-specific information can be found on the website: https://www.robeco.com/en/funds/
- o Robeco's PAI Statement can be accessed via the following link: https://www.robeco.com/docm/docu-robeco-principal-adverse-impact-statement.pdf

January 2023 603 / 1075

o Robeco's Good Governance test can be accessed via the following link: https://www.robeco.com/docm/docu-robeco-good-governance-policy.pdf

January 2023 604 / 1075

Sustainable

investment means an investment in an

economic activity

that contributes to an environmental or

The **EU Taxonomy** is a classification system laid down in Regulation (EU) 2020/852,

establishing a list of environmentally sustainable

economic activities. That Regulation does not include a list of socially sustainable

economic activities.

investments with an environmental objective might be aligned with the Taxonomy or not.

Sustainable

social objective, provided that the investment does not significantly harm any environmental or social objective and that the investee companies follow good governance practices.

v) RobecoSAM Global SDG Equities

Pre-contractual disclosure for the financial products referred to in Article 9, paragraphs 1 to 4a, of Regulation (EU) 2019/2088 and Article 5, first paragraph, of Regulation (EU) 2020/852

Product name: RobecoSAM Global SDG Equities Legal entity identifier: 213800NVKQZ68I4DWL83

Sustainable investment objective

Do	Does this financial product have a sustainable investment objective?	
•	× Yes	• No
*	It will make a minimum of sustainable investments with an environmental objective: 0% in economic activities that qualify as environmentally sustainable under the EU Taxonomy in economic activities that do not qualify as environmentally sustainable under the EU Taxonomy	It promotes Environmental/Social (E/S) characteristics and while it does not have as its objective a sustainable investment, it will have a minimum proportion of% of sustainable investments with an environmental objective in economic activities that qualify as environmentally sustainable under the EU Taxonomy with an environmental objective in economic activities that do not qualify as environmentally sustainable under the EU Taxonomy with a social objective
×	It will make a minimum of sustainable investments with a social objective: 0%	It promotes E/S characteristics, but will not make any sustainable investments

Sustainability indicators measure how the sustainable objectives of this financial product are attained.



The Sub-fund's sustainable investment objective is to advance the United Nations Sustainable Development Goals (UN SDGs) by investing in companies whose business models and operational practices are aligned with targets defined by the 17 UN SDGs.

Sub-fund does not have a carbon-reduction objective and there is no reference benchmark designated for the purpose of attaining the sustainable objective promoted by the Sub-fund.

What sustainability indicators are used to measure the attainment of the sustainable investment objective of this financial product?

The Sub-fund has the following sustainability indicators:

1. The number of companies with a medium or high positive SDG score based on the internally developed SDG Framework.

January 2023 605 / 1075

- 2. The % of investments in securities that are on Robeco's Exclusion list as result of the application of Robeco's Exclusion policy.
- 3. The % of holdings that are in violation of the ILO standards, UNGPs, UNGC or OECD Guidelines for Multinational Enterprises.
- 4. The number of holdings and agenda items.

How do sustainable investments not cause significant harm to any environmental or social sustainable investment objective?

The sustainable investments do no significant harm to any environmental or social sustainable investment objective by considering a principal adverse impact and aligning with the OECD Guidelines for Multinational Enterprises and the UN Guiding Principles on Business and Human Rights. In addition, sustainable investments score positively on Robeco's SDG Framework, and therefore do not cause significant harm.

How have the indicators for adverse impacts on sustainability factors been taken into account?

A detailed description of the incorporation of principal adverse impacts is available via Robeco's Principal Adverse Impact Statement published on the Robeco website. In this statement, Robeco sets out its approach to identifying and prioritizing principal adverse impact, and how principal adverse impacts are considered as part of Robeco's investment due diligence process and procedures relating to research and analysis, exclusions and restrictions and/or voting and engagement. For sustainable investments, the PAI indicators have been taken into account by ensuring that the investments do no significant harm to any environmental or social objective. For this purpose, many PAI indicators are either directly or indirectly included in Robeco's SDG Framework to determine whether a company has significant impacts on the SDGs related to the PAI indicators.

How are the sustainable investments aligned with the OECD Guidelines for Multinational Enterprises and the UN Guiding Principles on Business and Human Rights?

The sustainable investments are aligned with the OECD Guidelines for Multinational Enterprises and the UN Guiding Principles on Business and Human Rights via both Robeco's Exclusion Policy and Robeco's SDG Framework.



Does this financial product consider principal adverse impacts on sustainability factors?



Yes

The Sub-fund considers principal adverse impacts on sustainability factors as referred to in Annex I of the SFDR Delegated Act.

Pre-investment, Robeco's SDG Framework assesses companies' positive and negative contributions to the Sustainable Development Goals (SDGs). Robeco's SDG Framework directly and/or indirectly screens companies on many of the topics considered by the PAI indicators.

Post-investment, the following principal adverse impacts on sustainability factors are taken into account:

- o Via the application of the voting policy, the following PAIs are considered:
- All indicators related to GHG emissions (PAI 1-6, Table 1)
- Indicators in related to social and employee matters (PAI 10-13, Table 1; PAI 5-8, Table 3)
- o Via Robeco's entity engagement program, the following PAIs are considered:
- All indicators related to Climate and other environment-related indicators (PAI 1-9, Table 1)
- Violations of the UN Global Compact Principles and Organisation for Economic Cooperation and Development (OECD) Guidelines for Multinational Enterprises (PAI 10, Table 1). On an ongoing basis, the investment universe is scanned for controversial behavior in relation to the aforementioned principles and guidelines.

Principal adverse impacts are the most significant negative impacts of investment decisions on sustainability factors relating to environmental, social and employee matters, respect for human rights, anticorruption and antibribery matters.

January 2023 606 / 1075

- In addition, based on a yearly review of Robeco's performance on all mandatory and selected voluntary indicators, holdings of the Sub-fund that cause adverse impact might be selected for engagement.

More information is available via Robeco's Principal Adverse Impact Statement, published on Robeco's website. The Sub-fund will periodically report how it has considered the principal adverse impacts of its investments in the Company's annual report, which will be made available each year on or before 30 April at the Sub-fund page highlighted in final section of this document.





What investment strategy does this financial product follow?

RobecoSAM Global SDG Equities is an actively managed fund that invests globally in companies that take action to advance the UN Sustainable Development Goals. The selection of these stocks is based on fundamental analysis as described in the Investment policy strategy paragraph in Appendix I of this Prospectus. The strategy integrates sustainability indicators on a continuous basis as part of the stock selection process. Amongst others, the Sub-fund applies norms-based and activity-based exclusions, Robeco's good governance policy and considers Principal Adverse Impacts in the investment process.

What are the binding elements of the investment strategy used to select the investments to attain the sustainable investment objective?

The Sub-fund has the following binding elements:

- 1. The Sub-fund solely invests in companies with a medium or high positive SDG score.
- 2. The Sub-fund's portfolio complies with Robeco's Exclusion Policy (https://www.robeco.com/docm/docu-exclusion-policy.pdf), excluding investments in companies that are exposed to controversial behavior and controversial products. This means that the Subfund has 0% exposure to excluded securities, taking into account a grace period. Information with regards to the effects of the exclusions on the Sub-fund's universe can be found at https://www.robeco.com/docm/docu-exclusion-list.pdf.
- 3. The Sub-fund avoids investment in companies that are in breach of the ILO standards, UNGPs, UNGC or OECD Guidelines for Multinational Enterprises. Companies that breach the international norms will be excluded from the investment universe.
- All equity holdings have a granted right to vote and Robeco exerts that right by voting according to Robeco's Proxy Voting Policy, unless impediments occur (e.g. share blocking). Robeco's Proxy Voting Policy can be found at https://www.robeco.com/docm/docu-robeco-stewardship-policy.pdf.

What is the policy to assess good governance practices of the investee companies?

Robeco has a Good Governance policy to assess governance practices of companies. The policy describes how Robeco determines if and when a company does not follow good governance practices and is therefore excluded from the initial investment universe for Article 8 and 9 products. Robeco's Good Governance policy applies to the Sub-fund and tests on a set of governance criteria that reflect widely recognized industry- established norms and include topics as employee relations, management structure, tax compliance and remuneration. A link to the good governance test is made available in the final section of this document.

The investment strategy guides investment decisions based on factors such as investment objectives and risk tolerance.

Good governance practices include sound management structures, employee relations, remuneration of staff and tax compliance.

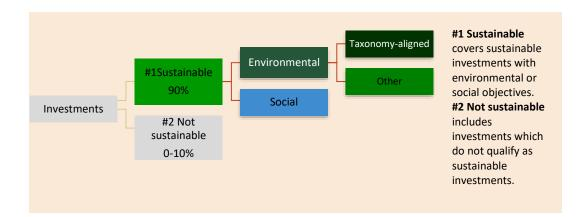
January 2023 607 / 1075



Asset allocation describes the share of investments in specific assets.

What is the asset allocation and the minimum share of sustainable investments?

The Sub-Fund plans to make a minimum of 90% sustainable investments, measured by positive scores via Robeco's SDG Framework. The investments in the category non-sustainable, estimated between 0-10%, are mostly in cash and cash equivalents. The planned asset allocation is monitored continuously, and evaluated on a yearly basis.



How does the use of derivatives attain the sustainable investment objective?

The Sub-fund does not make use of derivatives to attain the sustainable objective promoted by the financial product. The Sub-fund may make use of derivatives for hedging and liquidity management. This includes the usage of derivatives to manage currency and market exposures in a cost-effective manner. To that purpose exchange traded and over-the-counter derivatives linked to equity indices and currencies are permitted. In case the Sub-fund uses derivatives, the underlying shall comply with the investment policy. Where relevant, minimum environmental or social safeguards are taken into account.

To what minimum extent are sustainable investments with an environmental objective aligned with the EU Taxonomy?

The Sub-fund does not intend to make Taxonomy-aligned investments. It cannot be excluded that among the Sub-fund's holdings certain investments are Taxonomy aligned. The Sub-fund will report on Taxonomy-aligned investment in the periodic disclosures, this will be done based on turnover. In the future, once data-availability in relation to the EU Taxonomy will improve, Robeco might consider setting a target based on turnover or CAPEX. Robeco currently relies on third-party data in relation to the EU Taxonomy, including data in relation to companies that do not disclose on the EU Taxonomy alignment of their activities. EU Taxonomy-alignment data is not yet subject to a review by third parties. The Sub-fund only makes investments in equity and therefore it does not have sovereign exposures. The expected level of alignment with and without sovereign bonds is the same.

Taxonomy-aligned activities are expressed as a share of:


- turnover
 reflecting the
 share of revenue
 from green
 activities of
 investee
 companies
- capital
 expenditure
 (CapEx) showing
 the green
 investments made
 by investee
 companies, e.g. for
 a transition to a
 green economy.
- operational
 expenditure
 (OpEx) reflecting
 green operational
 activities of
 investee
 companies.


January 2023 608 / 1075

Enabling activities directly enable other activities to make a substantial contribution to an environmental objective. **Transitional** activities are activities for which low-carbon alternatives are not vet available ad among others have greenhouse gas emission levels corresponding to the best

performance.

The two graphs below show in green the minimum percentage of investments that are aligned with the EU Taxonomy. As there is no appropriate methodology to determine the Taxonomy-alignment of sovereign bonds*, the first graph shows the Taxonomy alignment in relation to all the investments of the financial product including sovereign bonds, while the second graph shows the Taxonomy alignment only in relation to the investments of the financial product other than sovereign bonds.





- * For the purpose of these graphs, 'sovereign bonds' consist of all sovereign exposures
 - What is the minimum share of investments in transitional and enabling activities?
 0%.



What is the minimum share of sustainable investments with an environmental objective that are not aligned with the EU Taxonomy?

The Sub-fund intends to make sustainable investments, measured as positive scores via Robeco's SDG Framework. Among those could be investments with environmental objectives that do not qualify as Taxonomy-aligned. The environmental objectives of the Sub-fund are attained by investing in companies that score positively on SDG 12 (Responsible consumption and production), SDG 13 (Climate action), SDG 14 (Life below water), and SDG 15 (Life on land) in Robeco's SDG Framework. While the sum of sustainable investments with an environmental objective and socially sustainable investments always adds up to the Subfund's minimum proportion of 90% sustainable investments, we do not commit to a minimum share of sustainable investments with an environmental objective because the Sub-fund's investment strategy does not have a specific environmental investment objective. Therefore, the minimum share of sustainable investments with an environmental objective is 0%.

1

What is the minimum share of sustainable investments with a social objective?

The Sub-fund intends to make sustainable investments, measured as positive scores via Robeco's SDG Framework. Among those could be investments with social objectives. The social objectives of the Sub-fund are attained by investing in companies that score positively on SDG 1 (No poverty), SDG 2 (Zero hunger), SDG 3 (Good health and well-being), SDG 4 (Quality education), SDG 5 (Gender equality), SDG 6 (Clear water and sanitation), SDG 7 (Affordable and clean energy), SDG 8 (Decent work and economic growth), SDG 9 (Industry, innovation and infrastructure), SDG 10 (Reduced inequalities), SDG 11 (Sustainable cities and communities), SDG 16 (Peace, justice and strong institutions) and SDG 17 (Partnerships for the goals), in Robeco's SDG Framework. While the sum of socially sustainable investments and sustainable investments with an environmental objective always adds up to the Sub-fund's minimum proportion of 90% sustainable investments, we do not commit to a minimum share of socially sustainable investment objective. Therefore, the minimum share of socially sustainable investment objective. Therefore, the minimum share of socially sustainable investment objective. Therefore, the minimum share of socially sustainable investment objective.



What investments are included under "#2 Not sustainable", what is their purpose and are there any minimum environmental or social safeguards?

The type of instruments included under "#2 Not Sustainable" and their purpose are outlined in Annex I of this Prospectus under the header 'Financial instruments and investment restrictions'. Amongst others, the use of cash, cash equivalents and derivatives is included under "#2 Not Sustainable". The Sub-fund may make use of derivatives for hedging and liquidity management. This includes the usage of derivatives to manage currency and market exposures in a cost-effective manner (in line with the

are environmentally sustainable investments that do not take into account the criteria for environmentally sustainable economic activities under the EU Taxonomy.

January 2023 609 / 1075

investment policy). Where relevant, minimum environmental or social safeguards apply to the underlying securities.



Reference

sustainable

benchmarks are

indexes to measure whether the financial

product attains the

investment objective.

Is a specific index designated as a reference benchmark to meet the sustainable investment objective?

Not applicable

How does the reference benchmark take into account sustainability factors in a way that is continuously aligned with the sustainable investment objective?

Not applicable

How is the alignment of the investment strategy with the methodology of the index ensured on a continuous basis?

Not applicable

- How does the designated index differ from a relevant broad market index?
 Not applicable
- Where can the methodology used for the calculation of the designated index be found?

Not applicable



Where can I find more product specific information online?

- More product-specific information can be found on the website: https://www.robeco.com/en/funds/
- Robeco's PAI Statement can be accessed via the following link: https://www.robeco.com/docm/docu-robeco-principal-adverse-impact-statement.pdf
- o Robeco's Good Governance test can be accessed via the following link: https://www.robeco.com/docm/docu-robeco-good-governance-policy.pdf

January 2023 610 / 1075

w) RobecoSAM Global SDG Engagement Equities

Pre-contractual disclosure for the financial products referred to in Article 8, paragraphs 1, 2 and 2a, of Regulation (EU) 2019/2088 and Article 6, first paragraph, of Regulation (EU) 2020/852

Product name: RobecoSAM Global SDG Engagement Equities

Legal entity identifier: 2138007Y9W8ZM0EU0L93

Environmental and/or social characteristics

Does this financial product have a sustainable investment objective?		
Yes	● ○ 🗶 No	
It will make a minimum of sustainable investments with an environmental objective:% in economic activities that qualify as environmentally sustainable under the EU Taxonomy in economic activities that do not qualify as environmentally sustainable under the EU Taxonomy	It promotes Environmental/Social (E/S) characteristics and while it does not have as its objective a sustainable investment, it will have a minimum proportion of 45% of sustainable investments with an environmental objective in economic activities that qualify as environmentally sustainable under the EU Taxonomy with an environmental objective in economic activities that do not qualify as environmentally sustainable under the EU Taxonomy with a social objective	
It will make a minimum of sustainable investments with a social objective:%	It promotes E/S characteristics, but will not make any sustainable investments	

system laid down in Regulation (EU) 2020/852, establishing a list of environmentally sustainable economic activities. That Regulation does not lay down a list of socially sustainable economic activities. Sustainable investments with an environmental objective might be aligned with the

Taxonomy or not.

The **EU Taxonomy** is a classification

Sustainable investment means

follow good governance practices.

an investment in an

an environmental or social objective, provided that the investment does not significantly harm any environmental or social objective and that the investee companies

economic activity that contributes to



What environmental and/or social characteristics are promoted by this financial product?

The Sub-fund has the following E/S characteristics:

- 1. The Sub-fund promotes investment in a portfolio that avoid significant harm, and aim to improve their contribution, to the Sustainable Development Goals (SDGs).
- The Sub-fund promotes driving a clear and measurable improvement in a company's contribution to the United Nations Sustainable Development Goals (SDGs) over three to five years by performing engagement.
- 3. The Sub-fund promotes certain minimum environmental and social standards and therefore applies exclusion criteria with regards to products and business practices that Robeco believes are detrimental to society and incompatible with sustainable investment strategies.

Sustainability indicators measure how the environmental or social characteristics promoted by the financial product are attained.

January 2023 611 / 1075



- 4. The Sub-fund promotes adherence to and conducting business activities in accordance with the United Nations Universal Declaration of Human Rights, the International Labor Organization's (ILO) labor standards, the United Nations Guiding Principles for Business and Human Rights (UNGPs), the United Nations Global Compact (UNGC) and the OECD Guidelines for Multinational Enterprises, by scrutinizing companies that violate these principles.
- 5. The Sub-fund promotes good governance and sustainable corporate practices through proxy voting, which contributes to long-term shareholder value creation. This includes taking an active stance on social and environmental topics through Robeco's proxy voting policy.

There is no reference benchmark designated for the purpose of attaining the environmental or social characteristics promoted by the Sub-fund.

What sustainability indicators are used to measure the attainment of each of the environmental or social characteristics promoted by this financial product?

The Sub-fund has the following sustainability indicators:

- The number of companies with a SDG score of -1, 0 (zero) or +1 based on the internally developed SDG Framework.
- 2. The number of companies actively engaged.
- 3. The % of investments in securities that are on Robeco's Exclusion list as result of the application of Robeco's Exclusion policy.
- 4. The % of holdings that are in violation of the ILO standards, UNGPs, UNGC or OECD Guidelines for Multinational Enterprises.
- 5. The number of holdings and agenda items.
- What are the objectives of the sustainable investments that the financial product partially intends to make and how does the sustainable investment contribute to such objectives?

The sustainable investments aim to contribute to the UN Sustainable Development Goals, that have both social and environmental objectives. Robeco uses its proprietary SDG Framework and related SDG scores to determine which issuers constitute a sustainable investment as referred to in art 2(17) SFDR. Positive SDG scores (+1, +2, +3) are regarded as sustainable investments.

How do the sustainable investments that the financial product partially intends to make, not cause significant harm to any environmental or social sustainable investment objective?

The sustainable investments do no significant harm to any environmental or social sustainable investment objective by considering a principal adverse impact and aligning with the OECD Guidelines for Multinational Enterprises and the UN Guiding Principles on Business and Human Rights. In addition, sustainable investments score positively on Robeco's SDG Framework, and therefore do not cause significant harm.

How have the indicators for adverse impacts on sustainability factors been taken into account?

A detailed description of the incorporation of principal adverse impacts is available via Robeco's Principal Adverse Impact Statement published on the Robeco website. In this statement, Robeco sets out its approach to identifying and prioritizing principal adverse impact, and how principal adverse impacts are considered as part of Robeco's investment due diligence process and procedures relating to research and analysis, exclusions and restrictions and/or voting and engagement. For sustainable investments, the PAI indicators have been taken into account by ensuring that the investments do no significant harm to any environmental or social objective. For this purpose, many PAI indicators are either directly or indirectly included in Robeco's SDG Framework to determine whether a company has significant impacts on the SDGs related to the PAI indicators.

— How are the sustainable investments aligned with the OECD Guidelines for Multinational Enterprises and the UN Guiding Principles on Business and Human Rights? Details:

January 2023 612 / 1075

The sustainable investments are aligned with the OECD Guidelines for Multinational Enterprises and the UN Guiding Principles on Business and Human Rights via both Robeco's Exclusion Policy and Robeco's SDG Framework.

Robeco's Exclusion Policy includes an explanation of how Robeco acts in accordance with the International Labor Organization (ILO) standards, United Nations Guiding Principles (UNGPs), United Nations Global Compact (UNGC) Principles and the Organization for Economic Co-operation and Development (OECD) Guidelines for Multinational Enterprises and is guided by these international treaties to assess the behavior of companies. Robeco continuously screens its investments for breaches of these principles. In case of a breach, the company will be excluded or engaged with, and is not considered a sustainable investment. Robeco's SDG Framework screens for breaches on these principles in the final step of the framework. In this step, Robeco checks whether the company concerned has been involved in any controversies. Involvement in any controversy will result in a negative SDG score for the company, meaning it is not a sustainable investment.

The EU Taxonomy sets out a "do not significant harm" principle by which Taxonomy-aligned investments should not significantly harm EU Taxonomy objectives and is accompanied by specific EU criteria.

The "do no significant harm" principle applies only to those investments underlying the financial product that take into account the EU criteria for environmentally sustainable economic activities. The investments underlying the remaining portion of this financial product do not take into account the EU criteria for environmentally sustainable economic activities.

Any other sustainable investments must also not significantly harm any environmental or social objectives.



Does this financial product consider principal adverse impacts on sustainability factors?

×

Yes,

The Sub-fund considers principal adverse impacts on sustainability factors as referred to in Annex I of the SFDR Delegated Act.

Pre-investment, the following principal adverse impacts on sustainability factors are considered:

- o Via the applied normative and activity-based exclusions, the following PAIs are considered:
- Exposure to companies active in the fossil fuel sector (PAI 4, Table 1)
- Violations of the UN Global Compact Principles and Organisation for Economic Cooperation and Development (OECD) Guidelines for Multinational Enterprises (PAI 10, Table 1)
- Activities negatively affecting biodiversity-sensitive areas (PAI 7, Table 1). The consideration of this
 PAI is currently restricted to applying exclusions to palm oil producing companies and for any
 breaches to the UNGC, UNGP and OECD Guidelines for Multinational Enterprises in relation to
 biodiversity.
- Exposure to controversial weapons (anti-personnel mines, cluster munitions, chemical weapons (PAI 14, Table 1)
- o Via the ESG integration process, as part of the investment due diligence policies and procedures, the following PAIs are considered:

Principal adverse impacts are the most significant negative impacts of investment decisions on sustainability factors relating to environmental, social and employee matters, respect for human rights, anticorruption and antibribery matters.

January 2023 613 / 1075

- All indicators related to GHG emissions, as part of the required Climate Risk analysis (PAI 1-6, Table 1, PAI 4, Table 2)
- Biodiversity, water and waste indicators (PAI 7-9, Table 1)
- Board gender diversity (PAI 13, Table 1)

Post-investment, the following principal adverse impacts on sustainability factors are taken into account:

- Via the application of the voting policy, the following PAIs are considered:
- All indicators related to GHG emissions (PAI 1-6, Table 1)
- Indicators related to social and employee matters (PAI 10-13, Table 1; PAI 5-8, Table 3)
- Via Robeco's entity engagement program, the following PAIs are considered: 0
- All indicators related to Climate and other environment-related indicators (PAI 1-9, Table 1)
- Violations of the UN Global Compact Principles and Organisation for Economic Cooperation and Development (OECD) Guidelines for Multinational Enterprises (PAI 10, Table 1). On an ongoing basis, the investment universe is scanned for controversial behavior in relation to the aforementioned principles and guidelines.
- In addition, based on a yearly review of Robeco's performance on all mandatory and selected voluntary indicators, holdings of the Sub-fund that cause adverse impact might be selected for engagement.

More information is available via Robeco's Principal Adverse Impact Statement, published on Robeco's website. The Sub-fund will periodically report how it has considered the principal adverse impacts of its investments in the Company's annual report, which will be made available each year on or before 30 April at the Sub-fund page highlighted in final section of this document.





RobecoSAM Global SDG Engagement Equities is an actively managed fund that invests in a concentrated selection of global stocks. Stock selection is based on fundamental analysis to invest in companies that are best able to have a clear and measurable improvement in their contribution to the United Nations Sustainable Development Goals (UN SDGs) over three to five years via active engagement, as described in the Investment policy strategy paragraph in Appendix I of this Prospectus. The strategy integrates sustainability indicators on a continuous basis as part of the stock selection process. Amongst others, the Sub-fund applies norms-based and activity-based exclusions, Robeco's good governance policy and considers Principal Adverse Impacts in the investment process.

What are the binding elements of the investment strategy used to select the investments to attain each of the environmental or social characteristics promoted by this financial product?

Sub-fund has the following binding elements:

- The Sub-fund is solely invested in companies that hold a -1, O (zero) or positive SDG score. The Subfund excludes all high or medium negative SDG scores (-3 or -2) and all high or medium positive SDG scores (+3 or +2) based on the internally developed SDG Framework.
- 2. The Sub-fund actively engages with 100% of the corporate holdings in the portfolio, typically for a period of 3 to 5 years. The engagement trajectories are assessed annually, considering the progress of pre-determined objectives that focus on contributing to specific sub targets of the SDGs. Once the company in scope falls out of the universe as a result of (a) a successful engagement (resulting in SDG scores of +2, +3) or (b) an unsuccessful engagement, then a selling strategy will be designed for divestment.
- 3. The Sub-fund's portfolio complies with Robeco's Exclusion Policy (https://www.robeco.com/docm/docu-exclusion-policy.pdf) excluding investments in companies

The investment strategy guides investment decisions based on factors such as investment objectives and risk tolerance.

January 2023 614 / 1075 that are exposed to controversial behavior and controversial. This means that the Sub-fund has 0% exposure to excluded securities, taking into account a grace period. Information with regards to the effect of the exclusions on the Sub-fund's universe can be found at https://www.robeco.com/docm/docu-exclusion-list.pdf.

4. The Sub-fund avoids investment in companies that are in breach of the ILO standards, UNGPs, UNGC or OECD Guidelines for Multinational Enterprises. Companies that breach the international norms will be excluded from the investment universe.

All equity holdings have a granted right to vote and Robeco exerts that right by voting according to Robeco's Proxy Voting Policy, unless impediments occur (e.g. share blocking). Robeco's Proxy Voting Policy can be found at https://www.robeco.com/docm/docu-robeco-stewardship-policy.pdf.

What is the committed minimum rate to reduce the scope of the investments considered prior to the application of that investment strategy?

The Sub-Fund does not commit to a minimum rate to reduce the scope of investments prior to the application of the investment strategy.

What is the policy to assess good governance practices of the investee companies?

Robeco has a Good Governance policy to assess governance practices of companies. The policy describes how Robeco determines if and when a company does not follow good governance practices and is therefore excluded from the initial investment universe for Article 8 and 9 products. Robeco's Good Governance policy applies to the Sub-fund and tests on a set of governance criteria that reflect widely recognized industry-established norms and include topics as employee relations, management structure, tax compliance and remuneration. A link to the good governance test is made available in the final section of this document.

What is the asset allocation planned for this financial product?

At least 90% of the investments are aligned with the E/S characteristics of the Sub-fund. The Sub-fund plans to make a minimum of 45% sustainable investments, measured by positive scores via Robeco's SDG Framework. The investments in the category Other, estimated between 0-10%, are mostly in cash and cash equivalents. The planned asset allocation is monitored continuously, and evaluated on a yearly basis.

#1Aligned with E/S
characteristics
90%

#1B Other E/S
characteristics
45-55%

#2 Other
0-10%

#1 Aligned with E/S characteristics includes the investments of the financial product used to attain the environmental or social characteristics promoted by the financial product.

#20ther includes the remaining investments of the financial product which are neither aligned with the environmental or social characteristics, nor are qualified as sustainable investments.

The category **#1 Aligned with E/S characteristics** covers:

- The sub-category **#1A Sustainable** covers sustainable investments with environmental or social objectives.
- The sub-category **#1B Other E/S characteristics** covers investments aligned with the environmental or social characteristics that do not qualify as sustainable investments.

Good governance practices include sound management structures, employee relations, remuneration of staff and tax compliance.



Asset allocation describes the share of investments in specific assets.

January 2023 615 / 1075

Taxonomy-aligned activities are expressed as a share of:

- turnover
 reflecting the
 share of revenue
 from green
 activities of
 investee
 companies
- capital
 expenditure
 (CapEx) showing
 the green
 investments made
 by investee
 companies, e.g. for
 a transition to a
 green economy.
- operational expenditure (OpEx) reflecting green operational activities of investee companies.

Enabling activities directly enable other activities to make a substantial contribution to an environmental objective. **Transitional** activities are activities for which low-carbon alternatives are not yet available and among others have greenhouse gas emission levels

corresponding to

performance.

the best

How does the use of derivatives attain the environmental or social characteristics promoted by the financial product?


The Sub-fund does not make use of derivatives to attain the environmental or social characteristics promoted by the financial product. The Sub-fund may make use of derivatives for both hedging, liquidity and efficient portfolio management as well as investment purposes. Exchange traded and over-the-counter derivatives are permitted, including but not limited to futures, swaps, options and currency forwards. Whilst the Subfund may use derivatives both for investment purposes as well as for hedging and efficient portfolio management, it does not utilize derivatives for such purposes outside the intended share of investments allocated to the 'Other' category.


In case the Sub-fund uses derivatives, the underlying shall comply with the investment policy. Where relevant, minimum environmental or social safeguards are taken into account.

To what minimum extent are sustainable investments with an environmental objective aligned with the EU Taxonomy?

0%. The Sub-fund does not intend to make Taxonomy-aligned investments. It cannot be excluded that among the Sub-fund's holdings certain investments are Taxonomy aligned. The Sub-fund will report on Taxonomy-aligned investment in the periodic disclosures. In the future, once data-availability in relation to the EU Taxonomy will improve, Robeco might consider setting a target based on turnover or CAPEX. Robeco currently relies on third-party data, including data in relation to companies that do not disclose on the EU Taxonomy alignment of their activities. EU Taxonomy-alignment data is not yet subject to a review by third parties. The Sub-fund only makes investments in equity and therefore it does not have sovereign exposures. The expected level of alignment with and without sovereign bonds is the same.

The two graphs below show in green the minimum percentage of investments that are aligned with the EU Taxonomy. As there is no appropriate methodology to determine the Taxonomy-alignment of sovereign bonds*, the first graph shows the Taxonomy alignment in relation to all the investments of the financial product including sovereign bonds, while the second graph shows the Taxonomy alignment only in relation to the investments of the financial product other than sovereign bonds.





- * For the purpose of these graphs, 'sovereign bonds' consist of all sovereign exposures
 - What is the minimum share of investments in transitional and enabling activities?

0%



What is the minimum share of sustainable investments with an environmental objective that are not aligned with the EU Taxonomy?

The Sub-fund intends to make sustainable investments, measured as positive scores via Robeco's SDG Framework. Among those could be investments with environmental objectives that do not qualify as Taxonomy-aligned. The environmental objectives of the Sub-fund are attained by investing in companies that score positively on SDG 12 (Responsible consumption and production), SDG 13 (Climate action), SDG 14 (Life below water), and SDG 15 (Life on land) in Robeco's SDG Framework. While the sum of sustainable investments with an environmental objective and socially sustainable investments always adds up to the Subfund's minimum proportion of 45% sustainable investments, we do not commit to a minimum share of sustainable investments with an environmental objective because the Sub-fund's investment strategy does not have a specific environmental investment objective. Therefore, the minimum share of sustainable investments with an environmental objective is 0%.

January 2023 616 / 1075

are sustainable investments with an environmental objective that do not take into account the criteria for environmentally sustainable economic activities under the EU Taxonomy.



What is the minimum share of socially sustainable investments?

The Sub-fund intends to make sustainable investments, measured as positive scores via Robeco's SDG Framework. Among those could be investments with social objectives. The social objectives of the Sub-fund are attained by investing in companies that score positively on SDG 1 (No poverty), SDG 2 (Zero hunger), SDG 3 (Good health and well-being), SDG 4 (Quality education), SDG 5 (Gender equality), SDG 6 (Clear water and sanitation), SDG 7 (Affordable and clean energy), SDG 8 (Decent work and economic growth), SDG 9 (Industry, innovation and infrastructure), SDG 10 (Reduced inequalities), SDG 11 (Sustainable cities and communities), SDG 16 (Peace, justice and strong institutions) and SDG 17 (Partnerships for the goals), in Robeco's SDG Framework. While the sum of socially sustainable investments and sustainable investments with an environmental objective always adds up to the Sub-fund's minimum proportion of 45% sustainable investments, we do not commit to a minimum share of socially sustainable investment objective. Therefore, the minimum share of socially sustainable investment objective. Therefore, the minimum share of socially sustainable investments is 0%.



What investments are included under "#2 Other", what is their purpose and are there any minimum environmental or social safeguards?

The type of instruments included under "#2 Other" and their purpose are outlined in Annex I of this Prospectus under the header 'Financial instruments and investment restrictions'. Amongst others, the use of cash, cash equivalents and derivatives is included under "#2 Other". The Sub-fund may make use of derivatives for hedging, liquidity and efficient portfolio management as well as investment purposes (in line with the investment policy). Where relevant, minimum environmental or social safeguards apply to the underlying securities.



Is a specific index designated as a reference benchmark to determine whether this financial product is aligned with the environmental and/or social characteristics that it promotes?

Not applicable

How is the reference benchmark continuously aligned with each of the environmental or social characteristics promoted by the financial product?

Not applicable

How is the alignment of the investment strategy with the methodology of the index ensured on a continuous basis?

Not applicable

How does the designated index differ from a relevant broad market index?

Not applicable

Where can the methodology used for the calculation of the designated index be found?

Not applicable

Reference benchmarks are indexes to measure whether the financial product attains the environmental or social characteristics that they promote.

January 2023 617 / 1075





Where can I find more product specific information online?

- More product-specific information can be found on the website: https://www.robeco.com/en/funds/
- Robeco's PAI Statement can be accessed via the following link: https://www.robeco.com/docm/docu-robeco-principal-adverse-impact-statement.pdf
- o Robeco's Good Governance test can be accessed via the following link: https://www.robeco.com/docm/docu-robeco-good-governance-policy.pdf

January 2023 618 / 1075

x) RobecoSAM QI Emerging SDG & Climate Conservative Equities

Pre-contractual disclosure for the financial products referred to in Article 9, paragraphs 1 to 4a, of Regulation (EU) 2019/2088 and Article 5, first paragraph, of Regulation (EU) 2020/852

Product name: RobecoSAM QI Emerging SDG & Climate Conservative Equities

Legal entity identifier: #N/A

Sustainable investment objective

Does this financial product have a sustainable investment objective?	
•• X Yes	• No
It will make a minimum of sustainable investments with an environmental objective: 0% in economic activities that qualify as environmentally sustainable under the EU Taxonomy in economic activities that do not qualify as environmentally sustainable under the EU Taxonomy	It promotes Environmental/Social (E/S) characteristics and while it does not have as its objective a sustainable investment, it will have a minimum proportion of% of sustainable investments with an environmental objective in economic activities that qualify as environmentally sustainable under the EU Taxonomy with an environmental objective in economic activities that do not qualify as environmentally sustainable under the EU Taxonomy with a social objective
It will make a minimum of sustainable investments with a social objective: 0%	It promotes E/S characteristics, but will not make any sustainable investments

The EU Taxonomy is a classification system laid down in Regulation (EU) 2020/852, establishing a list of environmentally sustainable economic activities.

Sustainable

investment means an investment in an

economic activity

that contributes to an environmental or

social objective, provided that the investment does not significantly harm any environmental or social objective and that the investee companies follow good governance practices.

That Regulation does not include a list of socially sustainable economic activities. Sustainable investments with an environmental objective might be aligned with the Taxonomy or not.

Sustainability indicators measure how the sustainable objectives of this financial product are attained.

What is the sustainable investment objective of this financial product?

The Sub-fund advances the United Nation's Sustainable Development Goals (SDGs) and the Sub-fund contributes to keeping the maximum global temperature rise well-below 2°C by reducing the carbon footprint of its equity portfolio directed to emerging markets. The Sub-fund has a carbon-reduction objective and uses the MSCI Emerging Markets Climate Paris Aligned Index to monitor the carbon profile of the Sub-fund.

A part of the investments made by the Sub-fund contribute to the environmental objective of Climate Mitigation under the EU Taxonomy regulation.

January 2023 619 / 1075

What sustainability indicators are used to measure the attainment of the sustainable investment objective of this financial product?

The Sub-fund has the following sustainability indicators:

- 1. The number of holdings and agenda items voted.
- 2. The Sub-fund's weighted carbon footprint score compared to the Paris aligned Benchmark.
- 3. The Sub-fund's weighted environmental footprint score compared to the general market index.
- 4. The % of investments in securities that are on Robeco's Exclusion list as result of the application of Robeco's Exclusion policy.
- 5. The % of holdings that are in violation of the ILO standards, UNGPs, UNGC or OECD Guidelines for Multinational Enterprises.
- 6. The proportion of companies that hold a high or medium negative SDG score (-3 or -2) based on the internally developed SDG Framework
- 7. The Sub-fund's weighted average ESG score compared to the general market index.

How do sustainable investments not cause significant harm to any environmental or social sustainable investment objective?

The sustainable investments do no significant harm to any environmental or social sustainable investment objective by considering a principal adverse impact and aligning with the OECD Guidelines for Multinational Enterprises and the UN Guiding Principles on Business and Human Rights. In addition, sustainable investments made through the Paris Aligned Benchmark follow eligibility requirements as per Article 12 of the EU regulation EU Paris-aligned Benchmarks and sustainability-related disclosures for benchmarks and follows Robeco's Exclusion policy. In accordance with Robeco's SDG framework, any off benchmark investments are only considered by the Sub-fund when they have a positive contribution to the UN SDGs and therefore not cause significant harm to any environmental or social sustainable investment objective.

— How have the indicators for adverse impacts on sustainability factors been taken into account?

Sustainable investments can be constituents of Paris-Aligned Benchmark. The benchmark methodology directly assesses the following PAI indicators:

- Table 1, PAI 2 (Carbon Footprint)
- Table 1, PAI 4 (Exposure to companies in the fossil fuel sector)
- Table 1, PAI 10 (Violations of the UN Global Compact principles and Organisation for Economic Cooperation and Development (OECD) Guidelines for Multinational Enterprises)
- Table 1, PAI 14 (Exposure to controversial weapons)

Post-investment, the Sub-fund assesses the performance on all mandatory PAI indicators on a regular basis. Sustainable investments that are not constituents of Paris-Aligned Benchmark, should all have a positive score on Robeco's SDG Framework. Robeco's SDG Framework assesses the contribution of companies to the Sustainable Development Goals (SDGs). Many PAI indicators are either directly or indirectly included in the SDG Framework to determine whether a company has significant impacts on the SDGs related to the PAI indicators.

How are the sustainable investments aligned with the OECD Guidelines for Multinational Enterprises and the UN Guiding Principles on Business and Human Rights?

The sustainable investments are aligned with the OECD Guidelines for Multinational Enterprises and the UN Guiding Principles on Business and Human Rights via Robeco's Exclusion Policy, Robeco's SDG Framework, and the methodology of the benchmark provider.



Does this financial product consider principal adverse impacts on sustainability factors?

•

Yes

January 2023 620 / 1075

Principal adverse impacts are the most significant negative impacts of investment decisions on sustainability factors relating to environmental, social and employee matters, respect for human rights, anticorruption and anti-

bribery matters.

The Sub-fund considers principal adverse impacts on sustainability factors as referred to in Annex 1 of the SFDR Delegated Act.

Pre-investment, the following principal adverse impacts on sustainability factors are considered:

- b Via the applied normative and activity-based exclusions, the following PAIs are considered:
- Exposure to companies active in the fossil fuel sector (PAI 4, Table 1)
- Violations of the UN Global Compact Principles and Organisation for Economic Cooperation and Development (OECD) Guidelines for Multinational Enterprises (PAI 10, Table 1)
- Activities negatively affecting biodiversity-sensitive areas (PAI 7, Table 1). The consideration of this
 PAI is currently restricted to applying exclusions to palm oil producing companies and for any
 breaches to the UNGC, UNGP and OECD Guidelines for Multinational Enterprises in relation to
 biodiversity.
- Exposure to controversial weapons (anti-personnel mines, cluster munitions, chemical weapons (PAI 14, Table 1)
- o Via the environmental footprint performance targets of the Sub-Fund, the following PAIs are considered:
- Carbon footprint (PAI 2, Table 1), via the Paris-Aligned Benchmark
- Water and waste indicators (PAI 8-9, Table 1). Robeco will use on water and waste footprint until data quality and coverage of the PAIs will improve.

Post-investment, the following principal adverse impacts on sustainability factors are taken into account:

- o Via the application of the voting policy, the following PAIs are considered:
- All indicators related to GHG emissions (PAI 1-6, Table 1)
- Indicators in related to social and employee matters (PAI 10-13, Table 1; PAI 5-8, Table 3)
- o Via Robeco's entity engagement program, the following PAIs are considered:
- All indicators related to Climate and other environment-related indicators (PAI 1-9, Table 1)
- Violations of the UN Global Compact Principles and Organisation for Economic Cooperation and Development (OECD) Guidelines for Multinational Enterprises (PAI 10, Table 1)
- Activities negatively affecting biodiversity sensitive areas (PAI 7, Table 1). The consideration of this
 PAI is currently restricted to applying exclusions to palm oil producing companies and for any
 breaches to the UNGC, UNGP and OECD Guidelines for Multinational Enterprises in relation to
 biodiversity.
- In addition, based on a yearly review of Robeco's performance on all mandatory and selected voluntary indicators, holdings of the Sub-fund that cause adverse impact might be selected for engagement.

More information is available via Robeco's Principal Adverse Impact Statement, published on Robeco's website. The Sub-fund will periodically report how it has considered the principal adverse impacts of its investments in the Company's annual report, which will be made available each year on or before 30 April at the Sub-fund page highlighted in final section of this document.

No

January 2023 621 / 1075



The investment strategy guides investment decisions based on factors such as investment objectives and risk tolerance.

Taxonomy-aligned activities are expressed as a share of:

- turnover
 reflecting the
 share of revenue
 from green
 activities of
 investee
 companies
- capital
 expenditure
 (CapEx) showing
 the green
 investments made
 by investee
 companies, e.g. for
 a transition to a
 green economy.
- operational expenditure (OpEx) reflecting green operational activities of investee companies.

What investment strategy does this financial product follow?

RobecoSAM QI Emerging SDG & Climate Conservative Equities is an actively managed fund that invests in low-volatility stocks of companies in emerging markets that advance the United Nations Sustainable Development Goals (SDGs) and contribute to maintaining the global temperature rise below 2°C. The Sub-fund's long-term aim is to achieve returns equal to, or greater than, those on global equity markets with lower expected downside risk.

The selection of these stocks is based on a quantitative model as described in the Investment policy strategy paragraph in Appendix I of this Prospectus. The strategy integrates sustainability indicators on a continuous basis as part of the stock selection process. Amongst others, the Sub-fund applies norms-based and activity-based exclusions, Robeco's good governance policy and considers Principal Adverse Impacts in the investment process.

What are the binding elements of the investment strategy used to select the investments to attain the sustainable investment objective?

The Sub-fund has the following binding elements:

- 1. All equity holdings have a granted right to vote and Robeco exerts that right by voting according to Robeco's Proxy Voting Policy, unless impediments occur (e.g. share blocking). Robeco's Proxy Voting Policy can be found at https://www.robeco.com/docm/docu-robeco-stewardship-policy.pdf.
- 2. The Sub-fund's weighted carbon footprint score is better than that of the Paris Aligned Benchmark.
- 3. The Sub-fund's weighted water and waste footprint score is at least 20% better than that of the general market index.
- The Sub-fund fully complies with activity based exclusions with regards to products (including 4 controversial weapons, tobacco, palm oil, and thermal coal, upstream oil and gas and electricity producers in line with Article 12 of the EU regulation Climate Transition Benchmarks, EU Parisaligned Benchmarks and sustainability-related disclosures for benchmarks) as applicable. In complies Sub-fund's portfolio addition, the with Robeco's Exclusion (https://www.robeco.com/docm/docu-exclusion-policy.pdf), that is based on exclusion criteria with regards to products and business practices that Robeco believes are detrimental to society and incompatible with sustainable investment strategies. This means that the Sub-fund has 0% exposure to excluded securities, taking into account a grace period. Information with regards to the Sub-fund's the exclusions on the universe can be Ωf https://www.robeco.com/docm/docu-exclusion-list.pdf
- 5. The Sub-fund avoids investment in companies that are in breach of the ILO standards, UNGPs, UNGC or OECD Guidelines for Multinational Enterprises. Companies that breach the international norms will be excluded from the investment universe.
- 6. Sub-fund excludes all high or medium negative SDG scores (-3 or -2).
- 7. The Sub-fund's weighted average ESG score is at least 10% better than that of the general market index.

What is the policy to assess good governance practices of the investee companies?

Robeco has a Good Governance policy to assess governance practices of companies. The policy describes how Robeco determines if and when a company does not follow good governance practices and is therefore excluded from the initial investment universe for Article 8 and 9 products. Robeco's Good Governance policy applies to the Sub-fund and tests on a set of governance criteria that reflect widely recognized industry- established norms and include topics as employee relations, management structure, tax compliance and remuneration. A link to the good governance test is made available in the final section of this document.

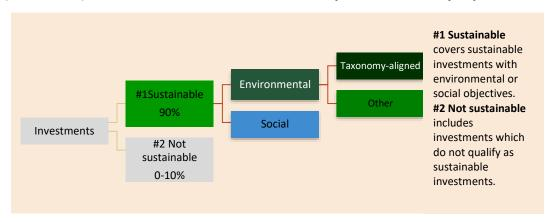
January 2023 622 / 1075



Asset allocation describes the share of investments in specific assets.

What is the asset allocation and the minimum share of sustainable investments?

The Sub-Fund plans to make a minimum of 90% sustainable investments, measured either by by holdings that are part of the Paris Aligned Index or holdings that have a positive score via Robeco's SDG Framework. The investments in the category non-sustainable, estimated between 0-10%, are mostly in cash and cash equivalents. The planned asset allocation is monitored continuously, and evaluated on a yearly basis.



How does the use of derivatives attain the sustainable investment objective?

The Sub-fund does not make use of derivatives to attain the sustainable objective promoted by the financial product. The Sub-fund may make use of derivatives for hedging and liquidity management. This includes the usage of derivatives to manage currency and market exposures in a cost-effective manner. To that purpose exchange traded and over-the-counter derivatives linked to equity indices and currencies are permitted. In case the Sub-fund uses derivatives, the underlying shall comply with the investment policy. Where relevant, minimum environmental or social safeguards are taken into account.



To what minimum extent are sustainable investments with an environmental objective aligned with the EU Taxonomy?


The Sub-fund intends to contribute to the climate change mitigation objective under the EU Taxonomy. The Sub-fund commits to a minimum share of 0% of Taxonomy-aligned activities. The Sub-fund intends to increase the minimum share of Taxonomy aligned activities for the Sub-fund once data availability in relation to the EU Taxonomy improves and stabilises.

The Sub-fund will report on Taxonomy-aligned investment in the periodic disclosures. In the future, once data-availability in relation to the EU Taxonomy will improve, Robeco might consider setting a target based on turnover or CAPEX. Robeco currently relies on third-party data in relation to the EU Taxonomy, including data in relation to companies that do not disclose on the EU Taxonomy alignment of their activities. EU Taxonomy-alignment data is not yet subject to a review by third parties. The Sub-fund only makes investments in equity and therefore it does not have sovereign exposures. The expected level of alignment with and without sovereign bonds is the same.

January 2023 623 / 1075

The two graphs below show in green the minimum percentage of investments that are aligned with the EU Taxonomy. As there is no appropriate methodology to determine the Taxonomy-alignment of sovereign bonds*, the first graph shows the Taxonomy alignment in relation to all the investments of the financial product including sovereign bonds, while the second graph shows the Taxonomy alignment only in relation to the investments of the financial product other than sovereign bonds.





- * For the purpose of these graphs, 'sovereign bonds' consist of all sovereign exposures
 - What is the minimum share of investments in transitional and enabling activities?



What is the minimum share of sustainable investments with an environmental objective that are not aligned with the EU Taxonomy?

The Sub-fund makes sustainable investments with environmental objectives that do not qualify as Taxonomyaligned. The environmental objectives of the Sub-fund are attained by investing in companies with a low carbon footprint, in line with a low carbon scenario stipulated by the benchmark methodology. However, some of these companies with a low carbon footprint may not be exposed to activities that are eligible under the EU Taxonomy.

In addition, the Sub-fund intends to make sustainable investments off-benchmark, measured as positive scores via Robeco's SDG Framework. Among those could be investments with environmental objectives that do not qualify as Taxonomy-aligned. The environmental objectives of the Sub-fund are attained by investing in companies that score positively on SDG 12 (Responsible consumption and production), SDG 13 (Climate action), SDG 14 (Life below water), and SDG 15 (Life on land) in Robeco's SDG Framework.

While the sum of sustainable investments with an environmental objective and socially sustainable investments always adds up to the Sub-fund's minimum proportion of 90% sustainable investments, we do not commit to a minimum share of sustainable investments with an environmental objective because the Sub-fund's investment strategy does not have a sole environmental investment objective. Therefore, the minimum share of sustainable investments with an environmental objective is 0%.



What is the minimum share of sustainable investments with a social objective?

The Sub-fund intends to make sustainable investments, measured either by holdings that are part of the Paris Aligned Index or holdings that have a positive score via Robeco's SDG Framework. Among those could be investments with social objectives. The social objectives of the Sub-fund are attained by investing in companies that score positively on SDG 1 (No poverty), SDG 2 (Zero hunger), SDG 3 (Good health and well-being), SDG 4 (Quality education), SDG 5 (Gender equality), SDG 6 (Clear water and sanitation), SDG 7 (Affordable and clean energy), SDG 8 (Decent work and economic growth), SDG 9 (Industry, innovation and infrastructure), SDG 10 (Reduced inequalities), SDG 11 (Sustainable cities and communities), SDG 16 (Peace, justice and strong institutions) and SDG 17 (Partnerships for the goals), in Robeco's SDG Framework. While the sum of socially sustainable investments and sustainable investments with an environmental

objective always adds up to the Sub-fund's minimum proportion of 90% sustainable investments, we do not commit to a minimum share of socially sustainable investments because the Sub-fund's investment strategy does not have a specific socially sustainable investment objective. Therefore, the minimum share of socially sustainable investments is 0%.

Enabling activities directly enable other activities to make a substantial contribution to an environmental objective.

Transitional activities are

objective.

Transitional
activities are
activities for which
low-carbon
alternatives are not
yet available ad
among others have
greenhouse gas
emission levels
corresponding to
the best
performance.

are environmentally sustainable investments that do not take into account the criteria for environmentally sustainable economic activities under the EU Taxonomy.

January 2023 624 / 1075

What investments are included under "#2 Not sustainable", what is their purpose and are there any minimum environmental or social safeguards?

The type of instruments included under "#2 Not sustainable" and their purpose are outlined in Annex I of this Prospectus under the header 'Financial instruments and investment restrictions'. Amongst others, the use of cash, cash equivalents and derivatives is included under "#2 Not sustainable". The Sub-fund may make use of derivatives for hedging and liquidity management (in line with the investment policy). Where relevant, minimum environmental or social safeguards apply to the underlying securities.



Reference benchmarks are

sustainable

indexes to measure

whether the financial product attains the

investment objective.

Is a specific index designated as a reference benchmark to meet the sustainable investment objective?

The Sub-fund uses the MSCI Emerging Markets Climate Paris Aligned Index as a reference index to meet the carbon footprint reduction objective of the Sub-fund and thereby keeping the maximum global temperature rise well-below 2°C.

How does the reference benchmark take into account sustainability factors in a way that is continuously aligned with the sustainable investment objective?

Given that sustainable investment objective of the Sub-fund of reducing the carbon footprint of its portfolio, the reference index is aligned with such objective of the Sub-fund by applying in its methodology clearly defined rules for evaluating securities on their carbon footprint.

The reference index is designed to align with a 1.5°C climate scenario using the MSCI Climate Value-at-Risk and a "self-decarbonization" rate of 10% year on year. The methodology of the reference index is designed in accordance with the requirements of point (d) of Article 13 (1) of the Benchmark Regulation and of the Commission Delegated Regulation (EU) 2020/1817 and incorporates the TCFD recommendations. The index is constructed by following a detailed exclusion list and by applying constraints to increase the weight of companies with climate transition opportunities and reduce the weight of companies exposed to climate transition risks. The above aspects followed by the index align with the environmental or social characteristics as promoted by the financial product.

How is the alignment of the investment strategy with the methodology of the index ensured on a continuous basis?

The methodology of the reference index follows rebalancing rules which ensures alignment with the investment strategy and objective of the Sub-fund. The index uses data such as MSCI Climate Change Metrics, MSCI Climate Value-at-Risk, MSCI ESG Sustainable Impact Metrics, MSCI ESG Controversies and MSCI Business Involvement Screening Research) as of the end of the month, preceding the Index Reviews, for the rebalancing of the index.

How does the designated index differ from a relevant broad market index?

The benchmark differs from a broad general market index in that the latter does not take into account in its methodology any criteria on the carbon reduction objective and carbon footprint of companies.

Where can the methodology used for the calculation of the designated index be found?

The index methodology can be found on the relevant webpages by the index provider: https://www.msci.com



Where can I find more product specific information online?

- More product-specific information can be found on the website: https://www.robeco.com/en/funds/
- Robeco's PAI Statement can be accessed via the following link: https://www.robeco.com/docm/docu-robeco-principal-adverse-impact-statement.pdf
- Robeco's Good Governance test can be accessed via the following link: https://www.robeco.com/docm/docu-robeco-good-governance-policy.pdf

January 2023 625 / 1075

Sustainable

investment means an investment in an

economic activity

that contributes to an environmental or

The **EU Taxonomy** is a classification system laid down in Regulation (EU) 2020/852,

establishing a list of environmentally sustainable

economic activities. That Regulation does not include a list of socially sustainable

economic activities.

investments with an environmental objective might be aligned with the Taxonomy or not.

Sustainable

social objective, provided that the investment does not significantly harm any environmental or social objective and that the investee companies follow good governance practices.

y) RobecoSAM QI Global SDG & Climate Multi-Factor Equities

Pre-contractual disclosure for the financial products referred to in Article 9, paragraphs 1 to 4a, of Regulation (EU) 2019/2088 and Article 5, first paragraph, of Regulation (EU) 2020/852

Product name: RobecoSAM QI Global SDG & Climate Multi-Factor Equities

Legal entity identifier: #N/A

Sustainable investment objective

Does this financial product have a sustainable investment objective?		
• • X Yes	• No	
in economic activities that qualify as environmentally sustainable under the EU Taxonomy in economic activities that qualify as environmentally sustainable under the EU Taxonomy in economic activities that do not qualify as environmentally sustainable under the EU Taxonomy	It promotes Environmental/Social (E/S) characteristics and while it does not have as its objective a sustainable investment, it will have a minimum proportion of% of sustainable investments with an environmental objective in economic activities that qualify as environmentally sustainable under the EU Taxonomy with an environmental objective in economic activities that do not qualify as environmentally sustainable under the EU Taxonomy with a social objective	
It will make a minimum of sustainable investments with a social objective: 0%	It promotes E/S characteristics, but will not make any sustainable investments	

Sustainability indicators measure how the sustainable objectives of this financial product are attained.

What is the sustainable investment objective of this financial product?

The Sub-fund advances the United Nation's Sustainable Development Goals (SDGs) and the Sub-fund contributes to keeping the maximum global temperature rise well-below 2°C by reducing the carbon footprint of its equity portfolio directed to global markets. The Sub-fund has a carbon-reduction objective and uses the MSCI All Country World Climate Paris Aligned Index to monitor the carbon profile of the Subfund.

A part of the investments made by the Sub-fund contribute to the environmental objective of Climate Mitigation under the EU Taxonomy regulation.

What sustainability indicators are used to measure the attainment of the sustainable investment objective of this financial product?

The Sub-fund has the following sustainability indicators:

1. The number of holdings and agenda items voted.

January 2023 626 / 1075

Principal adverse impacts are the most significant negative impacts of investment decisions on sustainability factors relating to environmental, social and employee matters, respect for human rights, anticorruption and antibribery matters.

- 2. The Sub-fund's weighted carbon footprint score compared to the Paris Aligned Benchmark.
- 3. The Sub-fund's weighted environmental footprint score compared to the general market index.
- 4. The % of investments in securities that are on Robeco's Exclusion list as result of the application of Robeco's Exclusion policy.
- The % of holdings that are in violation of the ILO standards, UNGPs, UNGC or OECD Guidelines for Multinational Enterprises.
- 6. The proportion of companies that hold a high or medium negative SDG score (-3 or -2) based on the internally developed SDG Framework
- 7. The Sub-fund's weighted average ESG score compared to the general market index.

How do sustainable investments not cause significant harm to any environmental or social sustainable investment objective?

The sustainable investments do no significant harm to any environmental or social sustainable investment objective by considering a principal adverse impact and aligning with the OECD Guidelines for Multinational Enterprises and the UN Guiding Principles on Business and Human Rights. In addition, sustainable investments made through the Paris Aligned Benchmark follow eligibility requirements as per Article 12 of the EU regulation EU Paris-aligned Benchmarks and sustainability-related disclosures for benchmarks and follows Robeco's Exclusion policy. In accordance with Robeco's SDG framework, any off benchmark investments are only considered by the Sub-fund when they have a positive contribution to the UN SDGs and therefore not cause significant harm to any environmental or social sustainable investment objective.

— How have the indicators for adverse impacts on sustainability factors been taken into account?

Sustainable investments can be constituents of Paris-Aligned Benchmark. The benchmark methodology directly assesses the following PAI indicators:

- Table 1, PAI 2 (Carbon Footprint)
- Table 1, PAI 4 (Exposure to companies in the fossil fuel sector)
- Table 1, PAI 10 (Violations of the UN Global Compact principles and Organisation for Economic Cooperation and Development (OECD) Guidelines for Multinational Enterprises)
- Table 1, PAI 14 (Exposure to controversial weapons)

Post-investment, the Sub-fund assesses the performance on all mandatory PAI indicators on a regular basis.

Sustainable investments that are not constituents of Paris-Aligned Benchmark, should all have a positive score on Robeco's SDG Framework. Robeco's SDG Framework assesses the contribution of companies to the Sustainable Development Goals (SDGs). Many PAI indicators are either directly or indirectly included in the SDG Framework to determine whether a company has significant impacts on the SDGs related to the PAI indicators.

How are the sustainable investments aligned with the OECD Guidelines for Multinational Enterprises and the UN Guiding Principles on Business and Human Rights?

The sustainable investments are aligned with the OECD Guidelines for Multinational Enterprises and the UN Guiding Principles on Business and Human Rights via Robeco's Exclusion Policy, Robeco's SDG Framework, and the methodology of the benchmark provider.



Does this financial product consider principal adverse impacts on sustainability factors?



Yes

The Sub-fund considers principal adverse impacts on sustainability factors as referred to in Annex 1 of the SFDR Delegated Act.

Pre-investment, the following principal adverse impacts on sustainability factors are considered:

Via the applied normative and activity-based exclusions, the following PAIs are considered:

January 2023 627 / 1075

- Exposure to companies active in the fossil fuel sector (PAI 4, Table 1)
- Violations of the UN Global Compact Principles and Organisation for Economic Cooperation and Development (OECD) Guidelines for Multinational Enterprises (PAI 10, Table 1)
- Activities negatively affecting biodiversity-sensitive areas (PAI 7, Table 1). The consideration of this PAI is currently restricted to applying exclusions to palm oil producing companies and for any breaches to the UNGC, UNGP and OECD Guidelines for Multinational Enterprises in relation to biodiversity.
- Exposure to controversial weapons (anti-personnel mines, cluster munitions, chemical weapons (PAI 14, Table 1)
- Via the environmental footprint performance targets of the Sub-Fund, the following PAIs are considered:
- Carbon footprint (PAI 2, Table 1), via the Paris-Aligned Benchmark
- Water and waste indicators (PAI 8-9, Table 1). Robeco will use on water and waste footprint until data quality and coverage of the PAIs will improve.

Post-investment, the following principal adverse impacts on sustainability factors are taken into account:

- Via the application of the voting policy, the following PAIs are considered:
- All indicators related to GHG emissions (PAI 1-6, Table 1)
- Indicators in related to social and employee matters (PAI 10-13, Table 1; PAI 5-8, Table 3)
- o Via Robeco's entity engagement program, the following PAIs are considered:
- All indicators related to Climate and other environment-related indicators (PAI 1-9, Table 1)
- Violations of the UN Global Compact Principles and Organisation for Economic Cooperation and Development (OECD) Guidelines for Multinational Enterprises (PAI 10, Table 1)
- Activities negatively affecting biodiversity sensitive areas (PAI 7, Table 1). The consideration of this
 PAI is currently restricted to applying exclusions to palm oil producing companies and for any
 breaches to the UNGC, UNGP and OECD Guidelines for Multinational Enterprises in relation to
 biodiversity.
- In addition, based on a yearly review of Robeco's performance on all mandatory and selected voluntary indicators, holdings of the Sub-fund that cause adverse impact might be selected for engagement.

More information is available via Robeco's Principal Adverse Impact Statement, published on Robeco's website. The Sub-fund will periodically report how it has considered the principal adverse impacts of its investments in the Company's annual report, which will be made available each year on or before 30 April at the Sub-fund page highlighted in final section of this document.





What investment strategy does this financial product follow?

RobecoSAM QI Global SDG & Climate Multi-Factor Equities is an actively managed fund that invests in low-volatility stocks of companies globally that advance the United Nations Sustainable Development Goals (SDGs) and contribute to maintaining the global temperature rise below 2°C. The Sub-fund focuses on offering exposure to multiple factors such as but not limited to, a strategy focusing on equity with a low level of expected risk (Low volatility); a strategy focusing on stocks with an attractive valuation (Value); a strategy focusing on stocks of companies with a medium term attractive performance trend (Momentum); and a strategy focusing on high quality equities, e.g. equity of companies with strong balance sheets and high profitability (Quality).

The selection of these stocks is based on a quantitative model as described in the Investment policy strategy paragraph in Appendix I of this Prospectus. The strategy integrates sustainability indicators on a

The investment strategy guides investment decisions based on factors such as investment objectives and risk tolerance.

January 2023 628 / 1075

Taxonomy-aligned activities are expressed as a share of:

- turnover
 reflecting the
 share of revenue
 from green
 activities of
 investee
 companies
- capital
 expenditure
 (CapEx) showing
 the green
 investments made
 by investee
 companies, e.g. for
 a transition to a
 green economy.
- operational expenditure (OpEx) reflecting green operational activities of investee companies.

continuous basis as part of the stock selection process. Amongst others, the Sub-fund applies norms-based and activity-based exclusions, Robeco's good governance policy and considers Principal Adverse Impacts in the investment process.

What are the binding elements of the investment strategy used to select the investments to attain the sustainable investment objective?

The Sub-fund has the following binding elements:

- 1. All equity holdings have a granted right to vote and Robeco exerts that right by voting according to Robeco's Proxy Voting Policy, unless impediments occur (e.g. share blocking). Robeco's Proxy Voting Policy can be found at https://www.robeco.com/docm/docu-robeco-stewardship-policy.pdf.
- 2. The Sub-fund's weighted carbon footprint score is better than that of the Paris Aligned Benchmark.
- 3. The Sub-fund's weighted water and waste footprint score is at least 20% better than that of the general market index.
- 4. The Sub-fund fully complies with activity based exclusions with regards to products (including controversial weapons, tobacco, palm oil, and thermal coal, upstream oil and gas and electricity producers in line with Article 12 of the EU regulation Climate Transition Benchmarks, EU Parisaligned Benchmarks and sustainability-related disclosures for benchmarks) as applicable. In addition, the Sub-fund's portfolio complies with Robeco's Exclusion (https://www.robeco.com/docm/docu-exclusion-policy.pdf), that is based on exclusion criteria with regards to products and business practices that Robeco believes are detrimental to society and incompatible with sustainable investment strategies. This means that the Sub-fund has 0% exposure to excluded securities, taking into account a grace period. Information with regards to the the exclusions on the Sub-fund's effects of universe can be found https://www.robeco.com/docm/docu-exclusion-list.pdf
- 5. The Sub-fund avoids investment in companies that are in breach of the ILO standards, UNGPs, UNGC or OECD Guidelines for Multinational Enterprises. Companies that breach the international norms will be excluded from the investment universe.
- 6. Sub-fund excludes all high or medium negative SDG scores (-3 or -2).
- 7. The Sub-fund's weighted average ESG score is at least 10% better than that of the general market index.

What is the policy to assess good governance practices of the investee companies?

Robeco has a Good Governance policy to assess governance practices of companies. The policy describes how Robeco determines if and when a company does not follow good governance practices and is therefore excluded from the initial investment universe for Article 8 and 9 products. Robeco's Good Governance policy applies to the Sub-fund and tests on a set of governance criteria that reflect widely recognized industry- established norms and include topics as employee relations, management structure, tax compliance and remuneration. A link to the good governance test is made available in the final section of this document.



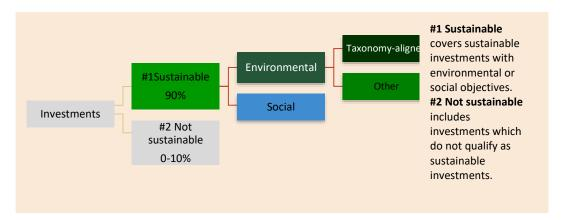
What is the asset allocation and the minimum share of sustainable investments?

The Sub-Fund plans to make a minimum of 90% sustainable investments, measured either by by holdings that are part of the Paris Aligned Benchmark or holdings that have a positive score via Robeco's SDG Framework. The investments in the category non-sustainable, estimated between 0-10%, are mostly in cash

Asset allocation describes the share of investments in specific assets.

January 2023 629 / 1075

and cash equivalents. The planned asset allocation is monitored continuously, and evaluated on a yearly basis.



How does the use of derivatives attain the sustainable investment objective?

The Sub-fund does not make use of derivatives to attain the sustainable objective promoted by the financial product. The Sub-fund may make use of derivatives for hedging and liquidity management. This includes the usage of derivatives to manage currency and market exposures in a cost-effective manner. To that purpose exchange traded and over-the-counter derivatives linked to equity indices and currencies are permitted. In case the Sub-fund uses derivatives, the underlying shall comply with the investment policy. Where relevant, minimum environmental or social safeguards are taken into account.





To what minimum extent are sustainable investments with an environmental objective aligned with the EU Taxonomy?

The Sub-fund intends to contribute to the climate change mitigation objective under the EU Taxonomy. The Sub-fund commits to a minimum share of 0% of Taxonomy-aligned activities. The Sub-fund intends to increase the minimum share of Taxonomy aligned activities for the Sub-fund once data availability in relation to the EU Taxonomy improves and stabilises.

The Sub-fund will report on Taxonomy-aligned investment in the periodic disclosures. In the future, once data-availability in relation to the EU Taxonomy will improve, Robeco might consider setting a target based on turnover or CAPEX. Robeco currently relies on third-party data in relation to the EU Taxonomy, including data in relation to companies that do not disclose on the EU Taxonomy alignment of their activities. EU Taxonomy-alignment data is not yet subject to a review by third parties. The Sub-fund only makes investments in equity and therefore it does not have sovereign exposures. The expected level of alignment with and without sovereign bonds is the same.

The two graphs below show in green the minimum percentage of investments that are aligned with the EU Taxonomy. As there is no appropriate methodology to determine the Taxonomy-alignment of sovereign bonds*, the first graph shows the Taxonomy alignment in relation to all the investments of the financial product including sovereign bonds, while the second graph shows the Taxonomy alignment only in relation to the investments of the financial product other than sovereign bonds.





st For the purpose of these graphs, 'sovereign bonds' consist of all sovereign exposures

Enabling activities directly enable other activities to make a substantial contribution to an environmental objective. **Transitional** activities are activities for which low-carbon alternatives are not yet available ad among others have greenhouse gas emission levels corresponding to the best performance.

January 2023 630 / 1075

What is the minimum share of investments in transitional and enabling activities?

0%.



What is the minimum share of sustainable investments with an environmental objective that are not aligned with the EU Taxonomy?

The Sub-fund makes sustainable investments with environmental objectives that do not qualify as Taxonomyaligned. The environmental objectives of the Sub-fund are attained by investing in companies with a low carbon footprint, in line with a low carbon scenario stipulated by the benchmark methodology. However, some of these companies with a low carbon footprint may not be exposed to activities that are eligible under the EU Taxonomy.

In addition, the Sub-fund intends to make sustainable investments off-benchmark, measured as positive scores via Robeco's SDG Framework. Among those could be investments with environmental objectives that do not qualify as Taxonomy-aligned. The environmental objectives of the Sub-fund are attained by investing in companies that score positively on SDG 12 (Responsible consumption and production), SDG 13 (Climate action), SDG 14 (Life below water), and SDG 15 (Life on land) in Robeco's SDG Framework.

While the sum of sustainable investments with an environmental objective and socially sustainable investments always adds up to the Sub-fund's minimum proportion of 90% sustainable investments, we do not commit to a minimum share of sustainable investments with an environmental objective because the Sub-fund's investment strategy does not have a sole environmental investment objective. Therefore, the minimum share of sustainable investments with an environmental objective is 0%.



What is the minimum share of sustainable investments with a social objective?

The Sub-fund intends to make sustainable investments, measured either by holdings that are part of the Paris Aligned Index or holdings that have a positive score via Robeco's SDG Framework. Among those could be investments with social objectives. The social objectives of the Sub-fund are attained by investing in companies that score positively on SDG 1 (No poverty), SDG 2 (Zero hunger), SDG 3 (Good health and well-being), SDG 4 (Quality education), SDG 5 (Gender equality), SDG 6 (Clear water and sanitation), SDG 7 (Affordable and clean energy), SDG 8 (Decent work and economic growth), SDG 9 (Industry, innovation and infrastructure), SDG 10 (Reduced inequalities), SDG 11 (Sustainable cities and communities), SDG 16 (Peace, justice and strong institutions) and SDG 17 (Partnerships for the goals), in Robeco's SDG Framework.

While the sum of socially sustainable investments and sustainable investments with an environmental objective always adds up to the Sub-fund's minimum proportion of 90% sustainable investments, we do not commit to a minimum share of socially sustainable investments because the Sub-fund's investment strategy does not have a specific socially sustainable investment objective. Therefore, the minimum share of socially sustainable investments is 0%.



What investments are included under "#2 Not sustainable", what is their purpose and are there any minimum environmental or social safeguards?

The type of instruments included under "#2 Not Sustainable" and their purpose are outlined in Annex I of this Prospectus under the header 'Financial instruments and investment restrictions'. Amongst others, the use of cash, cash equivalents and derivatives is included under "#2 Not Sustainable". The Sub-fund may make use of derivatives for hedging and liquidity management. This includes the usage of derivatives to manage currency and market exposures in a cost-effective manner (in line with the investment policy). Where relevant, minimum environmental or social safeguards apply to the underlying securities.



Is a specific index designated as a reference benchmark to meet the sustainable investment objective?

Yes, the Sub-fund uses the MSCI All Country World Climate Paris Aligned Index as a reference index to meet the carbon footprint reduction objective of the Sub-fund and thereby keeping the maximum global temperature rise well-below 2°C.

are
environmentally
sustainable
investments that
do not take into
account the
criteria for
environmentally
sustainable
economic activities
under the EU

Taxonomy.

January 2023 631 / 1075

Reference benchmarks are indexes to measure whether the financial product attains the sustainable investment objective.

How does the reference benchmark take into account sustainability factors in a way that is continuously aligned with the sustainable investment objective?

Given that sustainable investment objective of the Sub-fund of reducing the carbon footprint of its portfolio, the reference index is aligned with such objective of the Sub-fund by applying in its methodology clearly defined rules for evaluating securities on their carbon footprint.

The reference index is designed to align with a 1.5°C climate scenario using the MSCI Climate Value-at-Risk and a "self-decarbonization" rate of 10% year on year. The methodology of the reference index is designed in accordance with the requirements of point (d) of Article 13 (1) of the Benchmark Regulation and of the Commission Delegated Regulation (EU) 2020/1817 and incorporates the TCFD recommendations. The index is constructed by following a detailed exclusion list and by applying constraints to increase the weight of companies with climate transition opportunities and reduce the weight of companies exposed to climate transition risks. The above aspects followed by the index align with the environmental or social characteristics as promoted by the financial product.

How is the alignment of the investment strategy with the methodology of the index ensured on a continuous basis?

The methodology of the reference index follows rebalancing rules which ensures alignment with the investment strategy and objective of the Sub-fund. The index uses data such as MSCI Climate Change Metrics, MSCI Climate Value-at-Risk, MSCI ESG Sustainable Impact Metrics, MSCI ESG Controversies and MSCI Business Involvement Screening Research) as of the end of the month, preceding the Index Reviews, for the rebalancing of the index.

How does the designated index differ from a relevant broad market index?

The benchmark differs from a broad general market index in that the latter does not take into account in its methodology any criteria on the carbon reduction objective and carbon footprint of companies.

Where can the methodology used for the calculation of the designated index be found?

The index methodology can be found on the relevant webpages by the index provider: https://www.msci.com



Where can I find more product specific information online?

- More product-specific information can be found on the website: https://www.robeco.com/en/funds/
- Robeco's PAI Statement can be accessed via the following link: https://www.robeco.com/docm/docu-robeco-principal-adverse-impact-statement.pdf
- Robeco's Good Governance test can be accessed via the following link: https://www.robeco.com/docm/docu-robeco-good-governance-policy.pdf

January 2023 632 / 1075

z) RobecoSAM QI Global SDG & Climate Beta Equities

Pre-contractual disclosure for the financial products referred to in Article 9, paragraphs 1 to 4a, of Regulation (EU) 2019/2088 and Article 5, first paragraph, of Regulation (EU) 2020/852

Product name: RobecoSAM QI Global SDG & Climate Beta Equities

Legal entity identifier: 213800PTYQMOZRCQMR91

Sustainable investment objective

Does this financial product have a sustainable investment objective?		
•• X Yes	• No	
It will make a minimum of sustainable investments with an environmental objective: 0% in economic activities that qualify as environmentally sustainable under the EU Taxonomy in economic activities that do not qualify as environmentally sustainable under the EU Taxonomy	It promotes Environmental/Social (E/S) characteristics and while it does not have as its objective a sustainable investment, it will have a minimum proportion of% of sustainable investments with an environmental objective in economic activities that qualify as environmentally sustainable under the EU Taxonomy with an environmental objective in economic activities that do not qualify as environmentally sustainable under the EU Taxonomy with a social objective	
It will make a minimum of sustainable investments with a social objective: 0%	It promotes E/S characteristics, but will not make any sustainable investments	

economic activity
that contributes to
an environmental or
social objective,
provided that the
investment does not
significantly harm
any environmental or
social objective and
that the investee
companies follow
good governance
practices.

Sustainable

investment means an investment in an

The EU Taxonomy is a classification system laid down in Regulation (EU) 2020/852, establishing a list of environmentally sustainable economic activities.

That Regulation does not include a list of socially sustainable economic activities. Sustainable investments with an environmental objective might be aligned with the Taxonomy or not.

Sustainability indicators measure how the sustainable objectives of this financial product are attained.

What is the sustainable investment objective of this financial product?

The Sub-fund advances the United Nation's Sustainable Development Goals (SDGs) and the Sub-fund contributes to keeping the maximum global temperature rise well-below 2°C by reducing the carbon footprint of its global equity portfolio. The Sub-fund has a carbon-reduction objective and uses the MSCI All Country World Climate Paris Aligned Index to monitor the carbon profile of the Sub-fund. A part of the investments made by the Sub-fund contribute to the environmental objective of Climate Mitigation under the EU Taxonomy regulation.

What sustainability indicators are used to measure the attainment of the sustainable investment objective of this financial product?

The Sub-fund has the following sustainability indicators:

- 1. The number of holdings and agenda items voted.
- 2. The Sub-fund's weighted carbon footprint score compared to the Paris aligned benchmark.

January 2023 633 / 1075

Principal adverse impacts are the most significant negative impacts of investment decisions on sustainability factors relating to environmental, social and employee matters, respect for human rights, anticorruption and antibribery matters.

- 3. The Sub-fund's weighted environmental footprint score compared to the general market index.
- 4. The % of investments in securities that are on Robeco's Exclusion list as result of the application of Robeco's Exclusion policy.
- 5. The % of holdings that are in violation of the ILO standards, UNGPs, UNGC or OECD Guidelines for Multinational Enterprises.
- 6. The proportion of companies that hold a high or medium negative SDG score (-3 or -2) based on the internally developed SDG Framework.
- 7. The Sub-fund's weighted average ESG score compared to the general market index.

How do sustainable investments not cause significant harm to any environmental or social sustainable investment objective?

The sustainable investments do no significant harm to any environmental or social sustainable investment objective by considering a principal adverse impact and aligning with the OECD Guidelines for Multinational Enterprises and the UN Guiding Principles on Business and Human Rights. In addition, sustainable investments made through the Paris Aligned Benchmark follow eligibility requirements as per Article 12 of the EU regulation Paris-aligned Benchmarks and sustainability-related disclosures for benchmarks and follows Robeco's Exclusion policy. In accordance with Robeco's SDG framework, any off benchmark investments are only considered by the Sub-fund when they have a positive contribution to the UN SDGs and therefore not cause significant harm to any environmental or social sustainable investment objective.

— How have the indicators for adverse impacts on sustainability factors been taken into account?

Sustainable investments can be constituents of Paris-Aligned Benchmark. The benchmark methodology directly assesses the following PAI indicators:

- Table 1, PAI 2 (Carbon Footprint)
- Table 1, PAI 4 (Exposure to companies in the fossil fuel sector)
- Table 1, PAI 10 (Violations of the UN Global Compact principles and Organisation for Economic Cooperation and Development (OECD) Guidelines for Multinational Enterprises)
- Table 1, PAI 14 (Exposure to controversial weapons)

Post-investment, the Sub-fund assesses the performance on all mandatory PAI indicators on a regular basis.

Sustainable investments that are not constituents of Paris-Aligned Benchmark, should all have a positive score on Robeco's SDG Framework. Robeco's SDG Framework assesses the contribution of companies to the Sustainable Development Goals (SDGs). Many PAI indicators are either directly or indirectly included in the SDG Framework to determine whether a company has significant impacts on the SDGs related to the PAI indicators.

— How are the sustainable investments aligned with the OECD Guidelines for Multinational Enterprises and the UN Guiding Principles on Business and Human Rights?

The sustainable investments are aligned with the OECD Guidelines for Multinational Enterprises and the UN Guiding Principles on Business and Human Rights via Robeco's Exclusion Policy, Robeco's SDG Framework, and the methodology of the benchmark provider.



Does this financial product consider principal adverse impacts on sustainability factors?



Yes

The Sub-fund considers principal adverse impacts on sustainability factors as referred to in Annex 1 of the SFDR Delegated Act.

Pre-investment, the following principal adverse impacts on sustainability factors are considered:

- o Via the applied normative and activity-based exclusions, the following PAIs are considered:
- Exposure to companies active in the fossil fuel sector (PAI 4, Table 1)

January 2023 634 / 1075

- Violations of the UN Global Compact Principles and Organisation for Economic Cooperation and Development (OECD) Guidelines for Multinational Enterprises (PAI 10, Table 1)
- Activities negatively affecting biodiversity-sensitive areas (PAI 7, Table 1). The consideration of this
 PAI is currently restricted to applying exclusions to palm oil producing companies and for any
 breaches to the UNGC, UNGP and OECD Guidelines for Multinational Enterprises in relation to
 biodiversity.
- Exposure to controversial weapons (anti-personnel mines, cluster munitions, chemical weapons (PAI 14, Table 1)
- o Via the environmental footprint performance targets of the Sub-Fund, the following PAIs are considered:
- Carbon footprint (PAI 2, Table 1), via the Paris-Aligned Benchmark
- Water and waste indicators (PAI 8-9, Table 1). Robeco will use on water and waste footprint until data quality and coverage of the PAIs will improve.

Post-investment, the following principal adverse impacts on sustainability factors are taken into account:

- Via the application of the voting policy, the following PAIs are considered:
- All indicators related to GHG emissions (PAI 1-6, Table 1)
- Indicators in related to social and employee matters (PAI 10-13, Table 1; PAI 5-8, Table 3)
- o Via Robeco's entity engagement program, the following PAIs are considered:
- All indicators related to Climate and other environment-related indicators (PAI 1-9, Table 1)
- Violations of the UN Global Compact Principles and Organisation for Economic Cooperation and Development (OECD) Guidelines for Multinational Enterprises (PAI 10, Table 1)
- Activities negatively affecting biodiversity sensitive areas (PAI 7, Table 1). The consideration of this
 PAI is currently restricted to applying exclusions to palm oil producing companies and for any
 breaches to the UNGC, UNGP and OECD Guidelines for Multinational Enterprises in relation to
 biodiversity.
- In addition, based on a yearly review of Robeco's performance on all mandatory and selected voluntary indicators, holdings of the Sub-fund that cause adverse impact might be selected for engagement.

More information is available via Robeco's Principal Adverse Impact Statement, published on Robeco's website. The Sub-fund will periodically report how it has considered the principal adverse impacts of its investments in the Company's annual report, which will be made available each year on or before 30 April at the Sub-fund page highlighted in final section of this document.





What investment strategy does this financial product follow?

RobecoSAM QI Global SDG & Climate Beta Equities is an actively managed fund that invests globally in stocks of companies that advance the United Nations Sustainable Development Goals (SDGs) and contribute to maintaining the global temperature rise below 2° C. Beta stands for the investment management approach of the Sub-fund that follows the performance of MSCI All Country World Index, allowing for the expression of both positive and negative views on companies by overweighting and underweighting stocks in the MSCI All Country World Index with the sole purpose of pursuing the sustainable investment objectives of the Sub-fund.

The selection of these stocks is based on a quantitative model as described in the Investment policy strategy paragraph in Appendix I of this Prospectus. The strategy integrates sustainability indicators on a continuous basis as part of the stock selection process. Amongst others, the Sub-fund applies norms-

The investment strategy guides investment decisions based on factors such as investment objectives and risk tolerance.

January 2023 635 / 1075

based and activity-based exclusions, Robeco's good governance policy and considers Principal Adverse Impacts in the investment process.

What are the binding elements of the investment strategy used to select the investments to attain the sustainable investment objective?

The Sub-fund has the following binding elements:

- 1. All equity holdings have a granted right to vote and Robeco exerts that right by voting according to Robeco's Proxy Voting Policy, unless impediments occur (e.g. share blocking). Robeco's Proxy Voting Policy can be found at https://www.robeco.com/docm/docu-robeco-stewardship-policy.pdf.
- 2. The Sub-fund's weighted carbon footprint score is better than that of the Paris aligned benchmark.
- 3. The Sub-fund's weighted water and waste footprint score is at least 20% better than that of the general market index.
- 4. The Sub-fund fully complies with activity based exclusions with regards to products (including controversial weapons, tobacco, palm oil, and thermal coal, upstream oil and gas and electricity producers in line with Article 12 of the EU regulation Climate Transition Benchmarks, EU Parisaligned Benchmarks and sustainability-related disclosures for benchmarks). In addition, the Subfund's portfolio complies with Robeco's Exclusion Policy (https://www.robeco.com/docm/docu-exclusion-policy.pdf), that is based on exclusion criteria with regards to products and business practices that Robeco believes are detrimental to society and incompatible with sustainable investment strategies. This means that the Sub-fund has 0% exposure to excluded securities, taking into account a grace period. Information with regards to the effects of the exclusions on the Subfund's universe can be found at https://www.robeco.com/docm/docu-exclusion-list.pdf
- 5. The Sub-fund avoids investment in companies that are in breach of the ILO standards, UNGPs, UNGC or OECD Guidelines for Multinational Enterprises. Companies that breach the international norms will be excluded from the investment universe.
- 6. Sub-fund excludes all high or medium negative SDG scores (-3 or -2).
- 7. The Sub-fund's weighted average ESG score is at least 10% better than that of the general market index.

What is the policy to assess good governance practices of the investee companies?

Robeco has a Good Governance policy to assess governance practices of companies. The policy describes how Robeco determines if and when a company does not follow good governance practices and is therefore excluded from the initial investment universe for Article 8 and 9 products. Robeco's Good Governance policy applies to the Sub-fund and tests on a set of governance criteria that reflect widely recognized industry- established norms and include topics as employee relations, management structure, tax compliance and remuneration. A link to the good governance test is made available in the final section of this document.

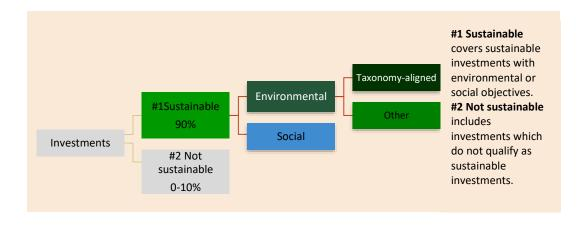


What is the asset allocation and the minimum share of sustainable investments?

The Sub-Fund plans to make a minimum of 90% sustainable investments, measured either by by holdings that are part of the Paris Aligned Index or holdings that have a positive score via Robeco's SDG Framework.

Asset allocation describes the share of investments in

specific assets.



January 2023 636 / 1075

Taxonomy-aligned activities are expressed as a share of:

- turnover
 reflecting the
 share of revenue
 from green
 activities of
 investee
 companies
- capital
 expenditure
 (CapEx) showing
 the green
 investments made
 by investee
 companies, e.g. for
 a transition to a
 green economy.
- operational expenditure (OpEx) reflecting green operational activities of investee companies.

Enabling activities directly enable other activities to make a substantial contribution to an environmental objective. **Transitional** activities are activities for which low-carbon alternatives are not yet available ad among others have greenhouse gas emission levels corresponding to the best performance.

are environmentally sustainable investments that do not take into account the criteria for environmentally sustainable economic activities under the EU Taxonomy.

The investments in the category non-sustainable, estimated between 0-10%, are mostly in cash and cash equivalents. The planned asset allocation is monitored continuously, and evaluated on a yearly basis.

How does the use of derivatives attain the sustainable investment objective?

The Sub-fund does not make use of derivatives to attain the sustainable objective promoted by the financial product. The Sub-fund may make use of derivatives for hedging and liquidity management. This includes the usage of derivatives to manage currency and market exposures in a cost-effective manner. To that purpose exchange traded and over-the-counter derivatives linked to equity indices and currencies are permitted. In case the Sub-fund uses derivatives, the underlying shall comply with the investment policy. Where relevant, minimum environmental or social safeguards are taken into account.




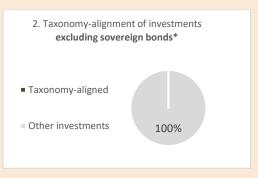
To what minimum extent are sustainable investments with an environmental objective aligned with the EU Taxonomy?

The Sub-fund intends to contribute to the climate change mitigation objective under the EU Taxonomy. The Sub-fund commits to a minimum share of 0% of Taxonomy-aligned activities. The Sub-fund intends to increase the minimum share of Taxonomy aligned activities for the Sub-fund once data availability in relation to the EU Taxonomy improves and stabilises.

The Sub-fund will report on Taxonomy-aligned investment in the periodic disclosures. In the future, once data-availability in relation to the EU Taxonomy will improve, Robeco might consider setting a target based on turnover or CAPEX. Robeco currently relies on third-party data in relation to the EU Taxonomy, including data in relation to companies that do not disclose on the EU Taxonomy alignment of their activities. EU Taxonomy-alignment data is not yet subject to a review by third parties. The Sub-fund only makes investments in equity and therefore it does not have sovereign exposures. The expected level of alignment with and without sovereign bonds is the same.

The two graphs below show in green the minimum percentage of investments that are aligned with the EU Taxonomy. As there is no appropriate methodology to determine the Taxonomy-alignment of sovereign bonds*, the first graph shows the Taxonomy alignment in relation to all the investments of the financial product including sovereign bonds, while the second graph shows the Taxonomy alignment only in relation to the investments of the financial product other than sovereign bonds.





- * For the purpose of these graphs, 'sovereign bonds' consist of all sovereign exposures
 - What is the minimum share of investments in transitional and enabling activities?

0%.



What is the minimum share of sustainable investments with an environmental objective that are not aligned with the EU Taxonomy?

The Sub-fund makes sustainable investments with environmental objectives that do not qualify as Taxonomy-aligned. The environmental objectives of the Sub-fund are attained by investing in companies with a low carbon footprint, in line with a low carbon scenario stipulated by the benchmark methodology. However, some of these companies with a low carbon footprint may not be exposed to activities that are eligible under the EU Taxonomy.

January 2023 637 / 1075

In addition, the Sub-fund intends to make sustainable investments off-benchmark, measured as positive scores via Robeco's SDG Framework. Among those could be investments with environmental objectives that do not qualify as Taxonomy-aligned. The environmental objectives of the Sub-fund are attained by investing in companies that score positively on SDG 12 (Responsible consumption and production), SDG 13 (Climate action), SDG 14 (Life below water), and SDG 15 (Life on land) in Robeco's SDG Framework.

While the sum of sustainable investments with an environmental objective and socially sustainable investments always adds up to the Sub-fund's minimum proportion of 90% sustainable investments, we do not commit to a minimum share of sustainable investments with an environmental objective because the Sub-fund's investment strategy does not have a sole environmental investment objective. Therefore, the minimum share of sustainable investments with an environmental objective is 0%.



What is the minimum share of sustainable investments with a social objective?

The Sub-fund intends to make sustainable investments, measured either by holdings that are part of the Paris Aligned Index or holdings that have a positive score via Robeco's SDG Framework. Among those could be investments with social objectives. The social objectives of the Sub-fund are attained by investing in companies that score positively on SDG 1 (No poverty), SDG 2 (Zero hunger), SDG 3 (Good health and wellbeing), SDG 4 (Quality education), SDG 5 (Gender equality), SDG 6 (Clear water and sanitation), SDG 7 (Affordable and clean energy), SDG 8 (Decent work and economic growth), SDG 9 (Industry, innovation and infrastructure), SDG 10 (Reduced inequalities), SDG 11 (Sustainable cities and communities), SDG 16 (Peace, justice and strong institutions) and SDG 17 (Partnerships for the goals), in Robeco's SDG Framework. While the sum of socially sustainable investments and sustainable investments with an environmental objective always adds up to the Sub-fund's minimum proportion of 90% sustainable investments, we do not commit to a minimum share of socially sustainable investments because the Sub-fund's investment strategy does not have a specific socially sustainable investment objective. Therefore, the minimum share of socially



sustainable investments is 0%.

What investments are included under "#2 Not sustainable", what is their purpose and are there any minimum environmental or social safeguards?

The type of instruments included under "#2 Not Sustainable" and their purpose are outlined in Annex I of this Prospectus under the header 'Financial instruments and investment restrictions'. Amongst others, the use of cash, cash equivalents and derivatives is included under "#2 Not Sustainable". The Sub-fund may make use of derivatives for hedging and liquidity management. This includes the usage of derivatives to manage currency and market exposures in a cost-effective manner (in line with the investment policy). Where relevant, minimum environmental or social safeguards apply to the underlying securities.



Is a specific index designated as a reference benchmark to meet the sustainable investment objective?

Yes, the Sub-fund uses the MSCI All Country World Climate Paris Aligned Index as a reference index to meet the carbon footprint reduction objective of the Sub-fund and thereby keeping the maximum global temperature rise well-below 2°C.

How does the reference benchmark take into account sustainability factors in a way that is continuously aligned with the sustainable investment objective?

Given that sustainable investment objective of the Sub-fund of reducing the carbon footprint of its portfolio, the reference index is aligned with such objective of the Sub-fund by applying in its methodology clearly defined rules for evaluating securities on their carbon footprint.

The reference index is designed to align with a 1.5°C climate scenario using the MSCI Climate Value-at-Risk and a "self-decarbonization" rate of 10% year on year. The methodology of the reference index is designed in accordance with the requirements of point (d) of Article 13 (1) of the Benchmark Regulation and of the Commission Delegated Regulation (EU) 2020/1817 and incorporates the TCFD recommendations. The index is constructed by following a detailed exclusion list and by applying constraints to increase the weight of companies with climate transition opportunities and reduce the weight of companies exposed to climate transition risks. The above aspects followed by the index align with the environmental or social characteristics as promoted by the financial product.

Reference benchmarks are indexes to measure whether the financial product attains the sustainable investment objective.

January 2023 638 / 1075

How is the alignment of the investment strategy with the methodology of the index ensured on a continuous basis?

The methodology of the reference index follows rebalancing rules which ensures alignment with the investment strategy and objective of the Sub-fund. The index uses data such as MSCI Climate Change Metrics, MSCI Climate Value-at-Risk, MSCI ESG Sustainable Impact Metrics, MSCI ESG Controversies and MSCI Business Involvement Screening Research) as of the end of the month, preceding the Index Reviews, for the rebalancing of the index.

How does the designated index differ from a relevant broad market index?

The benchmark differs from a broad general market index in that the latter does not take into account in its methodology any criteria on the carbon reduction objective and carbon footprint of companies.

Where can the methodology used for the calculation of the designated index be found?

The index methodology can be found on the relevant webpages by the index provider: https://www.msci.com



Where can I find more product specific information online?

- More product-specific information can be found on the website: https://www.robeco.com/en/funds/
- Robeco's PAI Statement can be accessed via the following link: https://www.robeco.com/docm/docu-robeco-principal-adverse-impact-statement.pdf
- Robeco's Good Governance test can be accessed via the following link: https://www.robeco.com/docm/docu-robeco-good-governance-policy.pdf

January 2023 639 / 1075

aa) RobecoSAM QI Emerging SDG & Climate Beta Equities

Pre-contractual disclosure for the financial products referred to in Article 9, paragraphs 1 to 4a, of Regulation (EU) 2019/2088 and Article 5, first paragraph, of Regulation (EU) 2020/852

Product name: RobecoSAM QI Emerging SDG & Climate Beta Equities

Legal entity identifier: #N/A

Sustainable investment objective

Does this financial product have a sustainable investment objective?		
•• × Yes	• No	
It will make a minimum of sustainable investments with an environmental objective: 0% in economic activities that qualify as environmentally sustainable under the EU Taxonomy in economic activities that do not qualify as environmentally sustainable under the EU Taxonomy	It promotes Environmental/Social (E/S) characteristics and while it does not have as its objective a sustainable investment, it will have a minimum proportion of% of sustainable investments with an environmental objective in economic activities that qualify as environmentally sustainable under the EU Taxonomy with an environmental objective in economic activities that do not qualify as environmentally sustainable under the EU Taxonomy with a social objective	
* It will make a minimum of sustainable investments with a social objective: 0%	It promotes E/S characteristics, but will not make any sustainable investments	

system laid down in Regulation (EU) 2020/852, establishing a list of environmentally sustainable economic activities. That Regulation does not include a

The **EU Taxonomy** is a classification

Sustainable

investment means an investment in an

economic activity

that contributes to an environmental or

social objective, provided that the investment does not significantly harm any environmental or social objective and that the investee companies follow good governance practices.

That Regulation does not include a list of socially sustainable economic activities. Sustainable investments with an environmental objective might be aligned with the Taxonomy or not.

Sustainability indicators measure how the sustainable objectives of this financial product are attained.

What is the sustainable investment objective of this financial product?

The Sub-fund advances the United Nation's Sustainable Development Goals (SDGs) and the Sub-fund contributes to keeping the maximum global temperature rise well-below 2°C by reducing the carbon footprint of its global equity portfolio. The Sub-fund has a carbon-reduction objective and uses the MSCI All Country World Climate Paris Aligned Index to monitor the carbon profile of the Sub-fund.

A part of the investments made by the Sub-fund contribute to the environmental objective of Climate Mitigation under the EU Taxonomy regulation.

What sustainability indicators are used to measure the attainment of the sustainable investment objective of this financial product?

The Sub-fund has the following sustainability indicators:

1. The number of holdings and agenda items voted.

January 2023 640 / 1075

Principal adverse impacts are the most significant negative impacts of investment decisions on sustainability factors relating to environmental, social and employee matters, respect for human rights, anticorruption and antibribery matters.

- 2. The Sub-fund's weighted carbon footprint score compared to the Paris aligned benchmark.
- 3. The Sub-fund's weighted environmental footprint score compared to the general market index.
- 4. The % of investments in securities that are on Robeco's Exclusion list as result of the application of Robeco's Exclusion policy.
- 5. The % of holdings that are in violation of the ILO standards, UNGPs, UNGC or OECD Guidelines for Multinational Enterprises.
- 6. The proportion of companies that hold a high or medium negative SDG score (-3 or -2) based on the internally developed SDG Framework

The Sub-fund's weighted average ESG score compared to the general market index.

How do sustainable investments not cause significant harm to any environmental or social sustainable investment objective?

The sustainable investments do no significant harm to any environmental or social sustainable investment objective by considering a principal adverse impact and aligning with the OECD Guidelines for Multinational Enterprises and the UN Guiding Principles on Business and Human Rights. In addition, sustainable investments made through the Paris Aligned Benchmark follow eligibility requirements as per Article 12 of the EU regulation EU Paris-aligned Benchmarks and sustainability-related disclosures for benchmarks and follows Robeco's Exclusion policy. In accordance with Robeco's SDG framework, any off benchmark investments are only considered by the Sub-fund when they have a positive contribution to the UN SDGs and therefore not cause significant harm to any environmental or social sustainable investment objective.

— How have the indicators for adverse impacts on sustainability factors been taken into account?

Sustainable investments can be constituents of Paris-Aligned Benchmark. The benchmark methodology directly assesses the following PAI indicators:

- Table 1, PAI 2 (Carbon Footprint)
- Table 1, PAI 4 (Exposure to companies in the fossil fuel sector)
- Table 1, PAI 10 (Violations of the UN Global Compact principles and Organisation for Economic Cooperation and Development (OECD) Guidelines for Multinational Enterprises)
- Table 1, PAI 14 (Exposure to controversial weapons)

Post-investment, the Sub-fund assesses the performance on all mandatory PAI indicators on a regular basis.

Sustainable investments that are not constituents of Paris-Aligned Benchmark, should all have a positive score on Robeco's SDG Framework. Robeco's SDG Framework assesses the contribution of companies to the Sustainable Development Goals (SDGs). Many PAI indicators are either directly or indirectly included in the SDG Framework to determine whether a company has significant impacts on the SDGs related to the PAI indicators.

How are the sustainable investments aligned with the OECD Guidelines for Multinational Enterprises and the UN Guiding Principles on Business and Human Rights?

The sustainable investments are aligned with the OECD Guidelines for Multinational Enterprises and the UN Guiding Principles on Business and Human Rights via Robeco's Exclusion Policy, Robeco's SDG Framework, and the methodology of the benchmark provider.



Does this financial product consider principal adverse impacts on sustainability factors?

×

Yes

The Sub-fund considers principal adverse impacts on sustainability factors as referred to in Annex 1 of the SFDR Delegated Act.

Pre-investment, the following principal adverse impacts on sustainability factors are considered:

o Via the applied normative and activity-based exclusions, the following PAIs are considered:

January 2023 641 / 1075

- Exposure to companies active in the fossil fuel sector (PAI 4, Table 1)
- Violations of the UN Global Compact Principles and Organisation for Economic Cooperation and Development (OECD) Guidelines for Multinational Enterprises (PAI 10, Table 1)
- Activities negatively affecting biodiversity-sensitive areas (PAI 7, Table 1). The consideration of this
 PAI is currently restricted to applying exclusions to palm oil producing companies and for any
 breaches to the UNGC, UNGP and OECD Guidelines for Multinational Enterprises in relation to
 biodiversity.
- Exposure to controversial weapons (anti-personnel mines, cluster munitions, chemical weapons (PAI 14, Table 1)
- o Via the environmental footprint performance targets of the Sub-Fund, the following PAIs are considered:
- Carbon footprint (PAI 2, Table 1), via the Paris-Aligned Benchmark
- Water and waste indicators (PAI 8-9, Table 1). Robeco will use on water and waste footprint until data quality and coverage of the PAIs will improve.

Post-investment, the following principal adverse impacts on sustainability factors are taken into account:

- Via the application of the voting policy, the following PAIs are considered:
- All indicators related to GHG emissions (PAI 1-6, Table 1)
- Indicators in related to social and employee matters (PAI 10-13, Table 1; PAI 5-8, Table 3)
- o Via Robeco's entity engagement program, the following PAIs are considered:
- All indicators related to Climate and other environment-related indicators (PAI 1-9, Table 1)
- Violations of the UN Global Compact Principles and Organisation for Economic Cooperation and Development (OECD) Guidelines for Multinational Enterprises (PAI 10, Table 1)
- Activities negatively affecting biodiversity sensitive areas (PAI 7, Table 1). The consideration of this
 PAI is currently restricted to applying exclusions to palm oil producing companies and for any
 breaches to the UNGC, UNGP and OECD Guidelines for Multinational Enterprises in relation to
 biodiversity.
- In addition, based on a yearly review of Robeco's performance on all mandatory and selected voluntary indicators, holdings of the Sub-fund that cause adverse impact might be selected for engagement.

More information is available via Robeco's Principal Adverse Impact Statement, published on Robeco's website. The Sub-fund will periodically report how it has considered the principal adverse impacts of its investments in the Company's annual report, which will be made available each year on or before 30 April at the Sub-fund page highlighted in final section of this document.





What investment strategy does this financial product follow?

RobecoSAM QI Emerging SDG & Climate Beta Equities is an actively managed fund that invests globally in stocks of companies that advance the United Nations Sustainable Development Goals (SDGs) and contribute to maintaining the global temperature rise below 2° C. Beta stands for the investment management approach of the Sub-fund that follows the performance of MSCI Emerging Markets Climate Paris Aligned Index, allowing for the expression of both positive and negative views on companies by overweighting and underweighting stocks in the Index with the sole purpose of pursuing the sustainable investment objectives of the Sub-fund. The selection of these stocks is based on a quantitative model as described in the Investment policy strategy paragraph in Appendix I of this Prospectus. The strategy integrates sustainability indicators on a continuous basis as part of the stock selection process. Amongst

The investment strategy guides investment decisions based on factors such as investment objectives and risk tolerance.

January 2023 642 / 1075



others, the Sub-fund applies norms-based and activity-based exclusions, Robeco's good governance policy and considers Principal Adverse Impacts in the investment process.

What are the binding elements of the investment strategy used to select the investments to attain the sustainable investment objective?

The Sub-fund has the following binding elements:

- 1. All equity holdings have a granted right to vote and Robeco exerts that right by voting according to Robeco's Proxy Voting Policy, unless impediments occur (e.g. share blocking). Robeco's Proxy Voting Policy can be found at https://www.robeco.com/docm/docu-robeco-stewardship-policy.pdf.
- 2. The Sub-fund's weighted carbon footprint score is better than that of the Paris Aligned Benchmark.
- 3. The Sub-fund's weighted water and waste footprint score is at least 20% better than that of the general market index.
- 4. The Sub-fund fully complies with activity based exclusions with regards to products (including controversial weapons, tobacco, palm oil, and thermal coal, upstream oil and gas and electricity producers in line with Article 12 of the EU regulation Climate Transition Benchmarks, EU Parisaligned Benchmarks and sustainability-related disclosures for benchmarks). In addition, the Subfund's portfolio complies with Robeco's Exclusion Policy (https://www.robeco.com/docm/docu-exclusion-policy.pdf), that is based on exclusion criteria with regards to products and business practices that Robeco believes are detrimental to society and incompatible with sustainable investment strategies. This means that the Sub-fund has 0% exposure to excluded securities, taking into account a grace period. Information with regards to the effects of the exclusions on the Subfund's universe can be found at https://www.robeco.com/docm/docu-exclusion-list.pdf
- 5. The Sub-fund avoids investment in companies that are in breach of the ILO standards, UNGPs, UNGC or OECD Guidelines for Multinational Enterprises. Companies that breach the international norms will be excluded from the investment universe.
- 6. The Sub-fund excludes all high or medium negative SDG scores (-3 or -2).
- 7. The Sub-fund's weighted average ESG score is at least 10% better than that of the general market index.

What is the policy to assess good governance practices of the investee companies?

Robeco has a Good Governance policy to assess governance practices of companies. The policy describes how Robeco determines if and when a company does not follow good governance practices and is therefore excluded from the initial investment universe for Article 8 and 9 products. Robeco's Good Governance policy applies to the Sub-fund and tests on a set of governance criteria that reflect widely recognized industry- established norms and include topics as employee relations, management structure, tax compliance and remuneration. A link to the good governance test is made available in the final section of this document.



What is the asset allocation and the minimum share of sustainable investments?

The Sub-Fund plans to make a minimum of 90% sustainable investments, measured either by by holdings that are part of the Paris Aligned Index or holdings that have a positive score via Robeco's SDG Framework. The investments in the category non-sustainable, estimated between 0-10%, are mostly in cash and cash equivalents. The planned asset allocation is monitored continuously, and evaluated on a yearly basis.

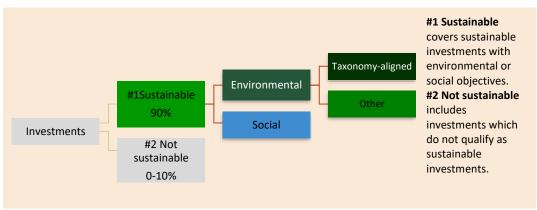
Asset allocation describes the share of investments in specific assets.

January 2023 643 / 1075

Taxonomy-aligned activities are expressed as a share of:

- turnover
 reflecting the
 share of revenue
 from green
 activities of
 investee
 companies
- capital
 expenditure
 (CapEx) showing
 the green
 investments made
 by investee
 companies, e.g. for
 a transition to a
 green economy.
- operational expenditure (OpEx) reflecting green operational activities of investee companies.

Enabling activities directly enable other activities to make a substantial contribution to an environmental objective. **Transitional** activities are activities for which low-carbon alternatives are not yet available ad among others have greenhouse gas emission levels corresponding to the best performance.



How does the use of derivatives attain the sustainable investment objective?

The Sub-fund does not make use of derivatives to attain the sustainable objective promoted by the financial product. The Sub-fund may make use of derivatives for hedging and liquidity management. This includes the usage of derivatives to manage currency and market exposures in a cost-effective manner. To that purpose exchange traded and over-the-counter derivatives linked to equity indices and currencies are permitted. In case the Sub-fund uses derivatives, the underlying shall comply with the investment policy. Where relevant, minimum environmental or social safeguards are taken into account.





To what minimum extent are sustainable investments with an environmental objective aligned with the EU Taxonomy?

The Sub-fund intends to contribute to the climate change mitigation objective under the EU Taxonomy. The Sub-fund commits to a minimum share of 0% of Taxonomy-aligned activities. The Sub-fund intends to increase the minimum share of Taxonomy aligned activities for the Sub-fund once data availability in relation to the EU Taxonomy improves and stabilises.

The Sub-fund will report on Taxonomy-aligned investment in the periodic disclosures. In the future, once data-availability in relation to the EU Taxonomy will improve, Robeco might consider setting a target based on turnover or CAPEX. Robeco currently relies on third-party data in relation to the EU Taxonomy, including data in relation to companies that do not disclose on the EU Taxonomy alignment of their activities. EU Taxonomy-alignment data is not yet subject to a review by third parties. The Sub-fund only makes investments in equity and therefore it does not have sovereign exposures. The expected level of alignment with and without sovereign bonds is the same.

The two graphs below show in green the minimum percentage of investments that are aligned with the EU Taxonomy. As there is no appropriate methodology to determine the Taxonomy-alignment of sovereign bonds*, the first graph shows the Taxonomy alignment in relation to all the investments of the financial product including sovereign bonds, while the second graph shows the Taxonomy alignment only in relation to the investments of the financial product other than sovereign bonds.





* For the purpose of these graphs, 'sovereign bonds' consist of all sovereign exposures

January 2023 644 / 1075

What is the minimum share of investments in transitional and enabling activities?

0%.

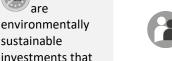


What is the minimum share of sustainable investments with an environmental objective that are not aligned with the EU Taxonomy?

The Sub-fund makes sustainable investments with environmental objectives that do not qualify as Taxonomy-aligned. The environmental objectives of the Sub-fund are attained by investing in companies with a low carbon footprint, in line with a low carbon scenario stipulated by the benchmark methodology. However, some of these companies with a low carbon footprint may not be exposed to activities that are eligible under the EU Taxonomy.

In addition, the Sub-fund intends to make sustainable investments off-benchmark, measured as positive scores via Robeco's SDG Framework. Among those could be investments with environmental objectives that do not qualify as Taxonomy-aligned. The environmental objectives of the Sub-fund are attained by investing in companies that score positively on SDG 12 (Responsible consumption and production), SDG 13 (Climate action), SDG 14 (Life below water), and SDG 15 (Life on land) in Robeco's SDG Framework.

While the sum of sustainable investments with an environmental objective and socially sustainable investments always adds up to the Sub-fund's minimum proportion of 90% sustainable investments, we do not commit to a minimum share of sustainable investments with an environmental objective because the Sub-fund's investment strategy does not have a sole environmental investment objective. Therefore, the minimum share of sustainable investments with an environmental objective is 0%.



do not take into

environmentally

economic activities

account the

criteria for

sustainable

under the EU

Taxonomy.

What is the minimum share of sustainable investments with a social objective?

The Sub-fund intends to make sustainable investments, measured either by holdings that are part of the Paris Aligned Index or holdings that have a positive score via Robeco's SDG Framework. Among those could be investments with social objectives. The social objectives of the Sub-fund are attained by investing in companies that score positively on SDG 1 (No poverty), SDG 2 (Zero hunger), SDG 3 (Good health and well-being), SDG 4 (Quality education), SDG 5 (Gender equality), SDG 6 (Clear water and sanitation), SDG 7 (Affordable and clean energy), SDG 8 (Decent work and economic growth), SDG 9 (Industry, innovation and infrastructure), SDG 10 (Reduced inequalities), SDG 11 (Sustainable cities and communities), SDG 16 (Peace, justice and strong institutions) and SDG 17 (Partnerships for the goals), in Robeco's SDG Framework.

While the sum of socially sustainable investments and sustainable investments with an environmental objective always adds up to the Sub-fund's minimum proportion of 90% sustainable investments, we do not commit to a minimum share of socially sustainable investments because the Sub-fund's investment strategy does not have a specific socially sustainable investment objective. Therefore, the minimum share of socially sustainable investments is 0%.



What investments are included under "#2 Not sustainable", what is their purpose and are there any minimum environmental or social safeguards?

The type of instruments included under "#2 Not Sustainable" and their purpose are outlined in Annex I of this Prospectus under the header 'Financial instruments and investment restrictions'. Amongst others, the use of cash, cash equivalents and derivatives is included under "#2 Not Sustainable". The Sub-fund may make use of derivatives for hedging and liquidity management. This includes the usage of derivatives to manage currency and market exposures in a cost-effective manner (in line with the investment policy). Where relevant, minimum environmental or social safeguards apply to the underlying securities.



Is a specific index designated as a reference benchmark to meet the sustainable investment objective?

Yes, the Sub-fund uses the MSCI Emerging Markets Climate Paris Aligned Index as a reference index to meet the carbon footprint reduction objective of the Sub-fund and thereby keeping the maximum global temperature rise well-below 2°C.

How does the reference benchmark take into account sustainability factors in a way that is continuously aligned with the sustainable investment objective?

Reference benchmarks are indexes to measure whether the financial product attains the sustainable investment objective.

January 2023 645 / 1075

Given that sustainable investment objective of the Sub-fund of reducing the carbon footprint of its portfolio, the reference index is aligned with such objective of the Sub-fund by applying in its methodology clearly defined rules for evaluating securities on their carbon footprint.

The reference index is designed to align with a 1.5°C climate scenario using the MSCI Climate Value-at-Risk and a "self-decarbonization" rate of 10% year on year. The methodology of the reference index is designed in accordance with the requirements of point (d) of Article 13 (1) of the Benchmark Regulation and of the Commission Delegated Regulation (EU) 2020/1817 and incorporates the TCFD recommendations. The index is constructed by following a detailed exclusion list and by applying constraints to increase the weight of companies with climate transition opportunities and reduce the weight of companies exposed to climate transition risks. The above aspects followed by the index align with the environmental or social characteristics as promoted by the financial product.

How is the alignment of the investment strategy with the methodology of the index ensured on a continuous basis?

The methodology of the reference index follows rebalancing rules which ensures alignment with the investment strategy and objective of the Sub-fund. The index uses data such as MSCI Climate Change Metrics, MSCI Climate Value-at-Risk, MSCI ESG Sustainable Impact Metrics, MSCI ESG Controversies and MSCI Business Involvement Screening Research) as of the end of the month, preceding the Index Reviews, for the rebalancing of the index.

How does the designated index differ from a relevant broad market index?

The benchmark differs from a broad general market index in that the latter does not take into account in its methodology any criteria on the carbon reduction objective and carbon footprint of companies.

Where can the methodology used for the calculation of the designated index be found?

The index methodology can be found on the relevant webpages by the index provider: https://www.msci.com



Where can I find more product specific information online?

- More product-specific information can be found on the website: https://www.robeco.com/en/funds/
- Robeco's PAI Statement can be accessed via the following link: https://www.robeco.com/docm/docu-robeco-principal-adverse-impact-statement.pdf
- Robeco's Good Governance test can be accessed via the following link: https://www.robeco.com/docm/docu-robeco-good-governance-policy.pdf

January 2023 646 / 1075

bb) Robeco Quantum Equities

Pre-contractual disclosure for the financial products referred to in Article 8, paragraphs 1, 2 and 2a, of Regulation (EU) 2019/2088 and Article 6, first paragraph, of Regulation (EU) 2020/852

Product name: Robeco Quantum Equities Legal entity identifier: 2138009S4X65QC6GSJ11

Environmental and/or social characteristics

Does this financial product have a sustainable investment objective? Yes No It promotes Environmental/Social (E/S) It will make a minimum of characteristics and while it does not have as sustainable investments with an its objective a sustainable investment, it will environmental objective: % have a minimum proportion of 50% of in economic activities that sustainable investments qualify as environmentally with an environmental objective in economic sustainable under the EU activities that qualify as environmentally Taxonomy sustainable under the EU Taxonomy in economic activities that do with an environmental objective in not qualify as environmentally economic activities that do not qualify as sustainable under the EU environmentally sustainable under the EU Taxonomy Taxonomy with a social objective It will make a minimum of It promotes E/S characteristics, but will not make any sustainable investments sustainable investments with a social objective: ___%

Sustainable investment means an investment in an economic activity that contributes to an environmental or social objective, provided that the investment does not significantly harm any environmental or social objective and that the investee companies follow good governance practices.

a classification system laid down in Regulation (EU) 2020/852, establishing a list of environmentally sustainable economic activities. That Regulation does not lay down a list of socially sustainable economic activities. Sustainable investments with an environmental objective might be

aligned with the Taxonomy or not.

The EU Taxonomy is

Sustainability indicators measure how the environmental or social characteristics promoted by the financial product are attained.

What environmental and/or social characteristics are promoted by this financial product?

The Sub-fund has the following E/S characteristics:

- 1. The Sub-fund promotes certain minimum environmental and social safeguards through applying exclusion criteria with regards to products and business practices that Robeco believes are detrimental to society and incompatible with sustainable investment strategies.
- 2. The Sub-fund promotes adherence to and conducting business activities in accordance with the United Nations Universal Declaration of Human Rights, the International Labor Organization's (ILO) labor standards, the United Nations Guiding Principles for Business and Human Rights (UNGPs), the United Nations Global Compact (UNGC) and the OECD Guidelines for Multinational Enterprises, by scrutinizing companies that violate these principles.

January 2023 647 / 1075

- 3. The Sub-fund promotes good governance and sustainable corporate practices through proxy voting, which contributes to long-term shareholder value creation. This includes taking an active stance on social and environmental topics through Robeco's proxy voting policy.
- 4. The Sub-fund promotes having a lower environmental footprint than the general market index.
- 5. The Sub-fund's promotes having a weighted average ESG score that is better than that of the general market index.

There is no reference benchmark designated for the purpose of attaining the environmental or social characteristics promoted by the Sub-fund.

What sustainability indicators are used to measure the attainment of each of the environmental or social characteristics promoted by this financial product?

The Sub-fund has the following sustainability indicators:

- 1. The % of investments in securities that are on Robeco's Exclusion list as result of the application of Robeco's Exclusion policy.
- 2. The number of companies that are in violation of the ILO standards, UNGPs, UNGC or OECD Guidelines for Multinational Enterprises and hence are a part of the Enhanced Engagement program.
- 3. The number of holdings and agenda items voted.
- 4. The Sub-fund's weighted carbon, water and waste footprint score compared to the general market index.
- 5. The Sub-fund's weighted average ESG score compared to the general market index.
 - What are the objectives of the sustainable investments that the financial product partially intends to make and how does the sustainable investment contribute to such objectives?

The sustainable investments aim to contribute to the UN Sustainable Development Goals, that have both social and environmental objectives. Robeco uses its proprietary SDG Framework and related SDG scores to determine which issuers constitute a sustainable investment as referred to in art 2(17) SFDR. Positive SDG scores (+1, +2, +3) are regarded as sustainable investments.

How do the sustainable investments that the financial product partially intends to make, not cause significant harm to any environmental or social sustainable investment objective?

The sustainable investments aim to contribute to the UN Sustainable Development Goals, that have both social and environmental objectives. Robeco uses its proprietary SDG Framework and related SDG scores to determine which issuers constitute a sustainable investment as referred to in art 2(17) SFDR. Positive SDG scores (+1, +2, +3) are regarded as sustainable investments.

How have the indicators for adverse impacts on sustainability factors been taken into account?

A detailed description of the incorporation of principal adverse impacts is available via Robeco's Principal Adverse Impact Statement published on the Robeco website. In this statement, Robeco sets out its approach to identifying and prioritizing principal adverse impact, and how principal adverse impacts are considered as part of Robeco's investment due diligence process and procedures relating to research and analysis, exclusions and restrictions and/or voting and engagement. For sustainable investments, the PAI indicators have been taken into account by ensuring that the investments do no significant harm to any environmental or social objective. For this purpose, many PAI indicators are either directly or indirectly included in Robeco's SDG Framework to determine whether a company has significant impacts on the SDGs related to the PAI indicators.

 How are the sustainable investments aligned with the OECD Guidelines for Multinational Enterprises and the UN Guiding Principles on Business and Human Rights? Details:

January 2023 648 / 1075

The sustainable investments are aligned with the OECD Guidelines for Multinational Enterprises and the UN Guiding Principles on Business and Human Rights via both Robeco's Exclusion Policy and Robeco's SDG Framework

Robeco's Exclusion Policy includes an explanation of how Robeco acts in accordance with the International Labor Organization (ILO) standards, United Nations Guiding Principles (UNGPs), United Nations Global Compact (UNGC) Principles and the Organization for Economic Co-operation and Development (OECD) Guidelines for Multinational Enterprises and is guided by these international treaties to assess the behavior of companies. Robeco continuously screens its investments for breaches of these principles. In case of a breach, the company will be excluded or engaged with, and is not considered a sustainable investment. Robeco's SDG Framework screens for breaches on these principles in the final step of the framework. In this step, Robeco checks whether the company concerned has been involved in any controversies. Involvement in any controversy will result in a negative SDG score for the company, meaning it is not a sustainable investment.

The EU Taxonomy sets out a "do not significant harm" principle by which Taxonomy-aligned investments should not significantly harm EU Taxonomy objectives and is accompanied by specific EU criteria.

The "do no significant harm" principle applies only to those investments underlying the financial product that take into account the EU criteria for environmentally sustainable economic activities. The investments underlying the remaining portion of this financial product do not take into account the EU criteria for environmentally sustainable economic activities.

Any other sustainable investments must also not significantly harm any environmental or social objectives.



Does this financial product consider principal adverse impacts on sustainability factors?

× Yes,

The Sub-fund considers principal adverse impacts on sustainability factors as referred to in Annex I of the SFDR Delegated Act.

Pre-investment, the following principal adverse impacts on sustainability factors are considered:

- o Via the applied normative and activity-based exclusions, the following PAIs are considered:
- Exposure to companies active in the fossil fuel sector (PAI 4, Table 1)
- Violations of the UN Global Compact Principles and Organisation for Economic Cooperation and Development (OECD) Guidelines for Multinational Enterprises (PAI 10, Table 1)
- Activities negatively affecting biodiversity-sensitive areas (PAI 7, Table 1). The consideration of this
 PAI is currently restricted to applying exclusions to palm oil producing companies and for any
 breaches to the UNGC, UNGP and OECD Guidelines for Multinational Enterprises in relation to
 biodiversity.
- Exposure to controversial weapons (anti-personnel mines, cluster munitions, chemical weapons (PAI 14, Table 1)
- o Via the ESG integration process, as part of the investment due diligence policies and procedures, the following PAIs are considered:
- All indicators related to GHG emissions, as part of the required Climate Risk analysis (PAI 1-6, Table 1, PAI 4, Table 2)
- Biodiversity, water and waste indicators (PAI 7-9, Table 1)

Principal adverse impacts are the most significant negative impacts of investment decisions on sustainability factors relating to environmental, social and employee matters, respect for human rights, anticorruption and antibribery matters.

January 2023 649 / 1075

- Board gender diversity (PAI 13, Table 1)

Post-investment, the following principal adverse impacts on sustainability factors are taken into account:

- Via the application of the voting policy, the following PAIs are considered:
- All indicators related to GHG emissions (PAI 1-6, Table 1)
- Indicators related to social and employee matters (PAI 10-13, Table 1; PAI 5-8, Table 3)
- o Via Robeco's entity engagement program, the following PAIs are considered:
- All indicators related to Climate and other environment-related indicators (PAI 1-9, Table 1)
- Violations of the UN Global Compact Principles and Organisation for Economic Cooperation and Development (OECD) Guidelines for Multinational Enterprises (PAI 10, Table 1). On an ongoing basis, the investment universe is scanned for controversial behavior in relation to the aforementioned principles and guidelines.
- In addition, based on a yearly review of Robeco's performance on all mandatory and selected voluntary indicators, holdings of the Sub-fund that cause adverse impact might be selected for engagement.

More information is available via Robeco's Principal Adverse Impact Statement, published on Robeco's website. The Sub-fund will periodically report how it has considered the principal adverse impacts of its investments in the Company's annual report, which will be made available each year on or before 30 April at the Sub-fund page highlighted in final section of this document.



No



What investment strategy does this financial product follow?

Robeco Quantum Equities is an actively managed fund that invests in stocks mainly in developed markets. The selection of these stocks is based on quantitative model as described in the Investment policy strategy paragraph in Appendix I of this Prospectus. Quantum' stands for the investment management approach of the Sub-fund that incorpo-rates novel datasets, machine learning techniques and smart algorithms. The strategy integrates sustainability indicators on a continuous basis as part of the stock selection process. Amongst others, the Sub-fund applies norms-based and activity-based exclusions, Robeco's good governance policy and considers Principal Adverse Impacts in the investment process.

What are the binding elements of the investment strategy used to select the investments to attain each of the environmental or social characteristics promoted by this financial product?

The Sub-fund has the following binding elements:

- 1. The Sub-fund's portfolio complies with Robeco's Exclusion Policy (https://www.robeco.com/docm/docu-exclusion-policy.pdf), that is based on exclusion criteria with regards to products and business practices that Robeco believes are detrimental to society and incompatible with sustainable investment strategies. This means that the Sub-fund has 0% exposure to excluded securities, taking into account a grace period. Information with regards to the effects of the exclusions on the Sub-fund's universe can be found at https://www.robeco.com/docm/docu-exclusion-list.pdf.
- 2. The Sub-fund scrutinizes investment in companies that are in breach of the ILO standards, UNGPs, UNGC or OECD Guidelines for Multinational Enterprises. If a company in the portfolio breaches one of the international guidelines during the investment period, the company will become part of the Enhanced Engagement program.
- 3. All equity holdings have a granted right to vote and Robeco exerts that right by voting according to Robeco's Proxy Voting Policy, unless impediments occur (e.g. share blocking). Robeco's Proxy Voting Policy can be found at https://www.robeco.com/docm/docu-robeco-stewardship-policy.pdf.

The investment strategy guides investment decisions based on factors such as investment objectives and risk tolerance.

January 2023 650 / 1075

- 4. The Sub-fund's weighted carbon, water and waste footprint score is better than that of the general market index.
- 5. The Sub-fund's weighted average ESG score is better than that of the general market index.
 - What is the committed minimum rate to reduce the scope of the investments considered prior to the application of that investment strategy?

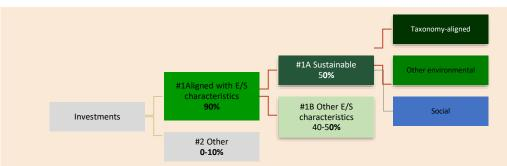
The Sub-Fund does not commit to a minimum rate to reduce the scope of investments prior to the application of the investment strategy.

What is the policy to assess good governance practices of the investee companies?

Robeco has a Good Governance policy to assess governance practices of companies. The policy describes how Robeco determines if and when a company does not follow good governance practices and is therefore excluded from the initial investment universe for Article 8 and 9 products. Robeco's Good Governance policy applies to the Sub-fund and tests on a set of governance criteria that reflect widely recognized industry-established norms and include topics as employee relations, management structure, tax compliance and remuneration. A link to the good governance test is made available in the final section of this document.

What is the asset allocation planned for this financial product?

At least 90% of the investments are aligned with the E/S characteristics of the Sub-fund. The Sub-fund plans to make a minimum of 50% sustainable investments, measured by positive scores via Robeco's SDG Framework. The investments in the category Other, estimated between 0-10%, are mostly in cash and cash equivalents. The planned asset allocation is monitored continuously, and evaluated on a yearly basis.



#1 Aligned with E/S characteristics includes the investments of the financial product used to attain the environmental or social characteristics promoted by the financial product.

#20ther includes the remaining investments of the financial product which are neither aligned with the environmental or social characteristics, nor are qualified as sustainable investments.

The category #1 Aligned with E/S characteristics covers:

- The sub-category **#1A Sustainable** covers sustainable investments with environmental or social objectives.
- The sub-category **#1B Other E/S characteristics** covers investments aligned with the environmental or social characteristics that do not qualify as sustainable investments.

How does the use of derivatives attain the environmental or social characteristics promoted by the financial product?

The Sub-fund does not make use of derivatives to attain the environmental or social characteristics promoted by the financial product. The Sub-fund may make use of derivatives for both hedging, liquidity and efficient portfolio management as well as investment purposes. Exchange traded and over-the-counter derivatives are permitted, including but not limited to futures, swaps, options and currency forwards. Whilst the Subfund may use derivatives both for investment purposes as well as for hedging and efficient portfolio management, it does not utilize derivatives for such purposes outside the intended share of investments allocated to the 'Other' category.

Good governance practices include sound management structures, employee relations, remuneration of staff and tax compliance.



Asset allocation describes the share of investments in specific assets.

Taxonomy-aligned activities are expressed as a share of:

- turnover
 reflecting the
 share of revenue
 from green
 activities of
 investee
 companies
- capital
 expenditure
 (CapEx) showing
 the green
 investments made
 by investee
 companies, e.g. for
 a transition to a
 green economy.
- operational expenditure (OpEx) reflecting green operational activities of investee companies.

January 2023 651 / 1075


In case the Sub-fund uses derivatives, the underlying shall comply with the investment policy. Where relevant, minimum environmental or social safeguards are taken into account.



To what minimum extent are sustainable investments with an environmental objective aligned with the EU Taxonomy?

The two graphs below show in green the minimum percentage of investments that are aligned with the EU Taxonomy. As there is no appropriate methodology to determine the Taxonomy-alignment of sovereign bonds*, the first graph shows the Taxonomy alignment in relation to all the investments of the financial product including sovereign bonds, while the second graph shows the Taxonomy alignment only in relation to the investments of the financial product other than sovereign bonds.





- * For the purpose of these graphs, 'sovereign bonds' consist of all sovereign exposures
 - What is the minimum share of investments in transitional and enabling activities?

0%.

What is the minimum share of sustainable investments with an environmental objective that are not aligned with the EU Taxonomy?

0%. The Sub-fund does not intend to make Taxonomy-aligned investments. It cannot be excluded that among the Sub-fund's holdings certain investments are Taxonomy aligned. The Sub-fund will report on Taxonomy-aligned investment in the periodic disclosures. In the future, once data-availability in relation to the EU Taxonomy will improve, Robeco might consider setting a target based on turnover or CAPEX. Robeco currently relies on third-party data, including data in relation to companies that do not disclose on the EU Taxonomy alignment of their activities. EU Taxonomy-alignment data is not yet subject to a review by third parties. The Sub-fund only makes investments in equity and therefore it does not have sovereign exposures. The expected level of alignment with and without sovereign bonds is the same.



What is the minimum share of socially sustainable investments?

The Sub-fund intends to make sustainable investments, measured as positive scores via Robeco's SDG Framework. Among those could be investments with social objectives. The social objectives of the Sub-fund are attained by investing in companies that score positively on SDG 1 (No poverty), SDG 2 (Zero hunger), SDG 3 (Good health and well-being), SDG 4 (Quality education), SDG 5 (Gender equality), SDG 6 (Clear water and sanitation), SDG 7 (Affordable and clean energy), SDG 8 (Decent work and economic growth), SDG 9 (Industry, innovation and infrastructure), SDG 10 (Reduced inequalities), SDG 11 (Sustainable cities and communities), SDG 16 (Peace, justice and strong institutions) and SDG 17 (Partnerships for the goals), in Robeco's SDG Framework. While the sum of socially sustainable investments and sustainable investments with an environmental objective always adds up to the Sub-fund's minimum proportion of 50% sustainable investments, we do not commit to a minimum share of socially sustainable investment objective. Therefore, the minimum share of socially sustainable investment objective. Therefore, the minimum share of socially sustainable investments is 0%.



What investments are included under "#2 Other", what is their purpose and are there any minimum environmental or social safeguards?

The type of instruments included under "#2 Other" and their purpose are outlined in Annex I of this Prospectus under the header 'Financial instruments and investment restrictions'. Amongst others, the use of cash, cash equivalents and derivatives is included under "#2 Other". The Sub-fund may make use of

Enabling activities directly enable other activities to make a substantial contribution to an environmental objective. **Transitional** activities are activities for which low-carbon alternatives are not yet available and among others have greenhouse gas emission levels corresponding to the hest performance.

are sustainable investments with an environmental objective that do not take into account the criteria for environmentally sustainable economic activities under the EU Taxonomy.

January 2023 652 / 1075

derivatives for hedging, liquidity and efficient portfolio management as well as investment purposes (in line with the investment policy). Where relevant, minimum environmental or social safeguards apply to the underlying securities.



Reference benchmarks are

indexes to

social

measure whether the financial

product attains the

characteristics that they promote.

environmental or

Is a specific index designated as a reference benchmark to determine whether this financial product is aligned with the environmental and/or social characteristics that it promotes?

Not applicable

How is the reference benchmark continuously aligned with each of the environmental or social characteristics promoted by the financial product?

Not applicable

How is the alignment of the investment strategy with the methodology of the index ensured on a continuous basis?

Not applicable

How does the designated index differ from a relevant broad market index?

Not applicable

Where can the methodology used for the calculation of the designated index be found?

Not applicable



Where can I find more product specific information online?

- More product-specific information can be found on the website: https://www.robeco.com/en/funds/
- o Robeco's PAI Statement can be accessed via the following link: https://www.robeco.com/docm/docu-robeco-principal-adverse-impact-statement.pdf
- Robeco's Good Governance test can be accessed via the following link: https://www.robeco.com/docm/docu-robeco-good-governance-policy.pdf

January 2023 653 / 1075

2. REGIONAL & COUNTRY EQUITY SUB-FUNDS

a) Robeco Asia-Pacific Equities

Pre-contractual disclosure for the financial products referred to in Article 8, paragraphs 1, 2 and 2a, of Regulation (EU) 2019/2088 and Article 6, first paragraph, of Regulation (EU) 2020/852

Product name: Robeco Asia-Pacific Equities Legal entity identifier: 213800R6QI6SB393PI50

Environmental and/or social characteristics

Does this financial product have a sustainable investment objective? Yes No It will make a minimum of It promotes Environmental/Social (E/S) characteristics and while it does not have as sustainable investments with an its objective a sustainable investment, it will environmental objective: % have a minimum proportion of 60% of in economic activities that sustainable investments qualify as environmentally with an environmental objective in economic sustainable under the EU activities that qualify as environmentally Taxonomy sustainable under the EU Taxonomy in economic activities that do with an environmental objective in not qualify as environmentally economic activities that do not qualify as sustainable under the EU environmentally sustainable under the EU Taxonomy Taxonomy with a social objective It will make a minimum of It promotes E/S characteristics, but will not make any sustainable investments sustainable investments with a social objective: %

Sustainable investment means an investment in an economic activity that contributes to an environmental or social objective, provided that the investment does not significantly harm any environmental or social objective and that the investee companies follow good governance practices.

The **EU Taxonomy** is a classification system laid down in Regulation (EU) 2020/852, establishing a list of environmentally sustainable economic activities. That Regulation does not lay down a list of socially sustainable economic activities. Sustainable investments with an environmental objective might be aligned with the Taxonomy or not.

Sustainability indicators measure how the environmental or social characteristics promoted by the financial product are attained.

What environmental and/or social characteristics are promoted by this financial product?

The Sub-fund has the following E/S characteristics:

- 1. The Sub-fund promotes certain minimum environmental and social safeguards through applying exclusion criteria with regards to products and business practices that Robeco believes are detrimental to society and incompatible with sustainable investment strategies.
- 2. The Sub-fund promotes adherence to and conducting business activities in accordance with the United Nations Universal Declaration of Human Rights, the International Labor Organization's (ILO) labor standards, the United Nations Guiding Principles for Business and Human Rights (UNGPs), the

January 2023 654 / 1075

- United Nations Global Compact (UNGC) and the OECD Guidelines for Multinational Enterprises, by scrutinizing companies that violate these principles.
- 3. The Sub-fund promotes good governance and sustainable corporate practices through proxy voting, which contributes to long-term shareholder value creation. This includes taking an active stance on social and environmental topics through Robeco's proxy voting policy.
- 4. The Sub-fund limits investing in companies with an elevated sustainability risk based on ESG risk scores whereas all such investments require separate approval of a dedicated committee that oversees that all investments are substantiated and eligible based on a fundamental review on the sustainability risk.

There is no reference benchmark designated for the purpose of attaining the environmental or social characteristics promoted by the Sub-fund.

What sustainability indicators are used to measure the attainment of each of the environmental or social characteristics promoted by this financial product?

The Sub-fund has the following sustainability indicators:

- 1. The % of investments in securities that are on Robeco's Exclusion list as result of the application of Robeco's Exclusion policy.
- 2. The number of companies that are in violation of the ILO standards, UNGPs, UNGC or OECD Guidelines for Multinational Enterprises and hence are a part of the Enhanced Engagement program.
- 3. The number of holdings and agenda items voted.
- 4. The % of holdings with an elevated sustainability risk profile.
 - What are the objectives of the sustainable investments that the financial product partially intends to make and how does the sustainable investment contribute to such objectives?

The sustainable investments aim to contribute to the UN Sustainable Development Goals, that have both social and environmental objectives. Robeco uses its proprietary SDG Framework and related SDG scores to determine which issuers constitute a sustainable investment as referred to in art 2(17) SFDR. Positive SDG scores (+1, +2, +3) are regarded as sustainable investments.

How do the sustainable investments that the financial product partially intends to make, not cause significant harm to any environmental or social sustainable investment objective?

The sustainable investments do no significant harm to any environmental or social sustainable investment objective by considering a principal adverse impact and aligning with the OECD Guidelines for Multinational Enterprises and the UN Guiding Principles on Business and Human Rights. In addition, sustainable investments score positively on Robeco's SDG Framework, and therefore do not cause significant harm.

How have the indicators for adverse impacts on sustainability factors been taken into account?

A detailed description of the incorporation of principal adverse impacts is available via Robeco's Principal Adverse Impact Statement published on the Robeco website. In this statement, Robeco sets out its approach to identifying and prioritizing principal adverse impact, and how principal adverse impacts are considered as part of Robeco's investment due diligence process and procedures relating to research and analysis, exclusions and restrictions and/or voting and engagement. For sustainable investments, the PAI indicators have been taken into account by ensuring that the investments do no significant harm to any environmental or social objective. For this purpose, many PAI indicators are either directly or indirectly included in Robeco's SDG Framework to determine whether a company has significant impacts on the SDGs related to the PAI indicators.

How are the sustainable investments aligned with the OECD Guidelines for Multinational Enterprises and the UN Guiding Principles on Business and Human Rights? Details:

Principal adverse impacts are the most significant negative impacts of investment decisions on sustainability factors relating to environmental, social and employee matters, respect for human rights, anticorruption and antibribery matters.

January 2023 655 / 1075

The sustainable investments are aligned with the OECD Guidelines for Multinational Enterprises and the UN Guiding Principles on Business and Human Rights via both Robeco's Exclusion Policy and Robeco's SDG Framework.

Robeco's Exclusion Policy includes an explanation of how Robeco acts in accordance with the International Labor Organization (ILO) standards, United Nations Guiding Principles (UNGPs), United Nations Global Compact (UNGC) Principles and the Organization for Economic Co-operation and Development (OECD) Guidelines for Multinational Enterprises and is guided by these international treaties to assess the behavior of companies. Robeco continuously screens its investments for breaches of these principles. In case of a breach, the company will be excluded or engaged with, and is not considered a sustainable investment. Robeco's SDG Framework screens for breaches on these principles in the final step of the framework. In this step, Robeco checks whether the company concerned has been involved in any controversies. Involvement in any controversy will result in a negative SDG score for the company, meaning it is not a sustainable investment.

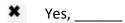
The EU Taxonomy sets out a "do not significant harm" principle by which Taxonomy-aligned investments should not significantly harm EU Taxonomy objectives and is accompanied by specific EU criteria.

The "do no significant harm" principle applies only to those investments underlying the financial product that take into account the EU criteria for environmentally sustainable economic activities. The investments underlying the remaining portion of this financial product do not take into account the EU criteria for environmentally sustainable economic activities.

Any other sustainable investments must also not significantly harm any environmental or social objectives.



Does this financial product consider principal adverse impacts on sustainability factors?



The Sub-fund considers principal adverse impacts on sustainability factors as referred to in Annex I of the SFDR Delegated Act.

Pre-investment, the following principal adverse impacts on sustainability factors are considered:

- o Via the applied normative and activity-based exclusions, the following PAIs are considered:
 - Exposure to companies active in the fossil fuel sector (PAI 4, Table 1)
- Violations of the UN Global Compact Principles and Organisation for Economic Cooperation and Development (OECD) Guidelines for Multinational Enterprises (PAI 10, Table 1)
- Activities negatively affecting biodiversity-sensitive areas (PAI 7, Table 1). The consideration of this
 PAI is currently restricted to applying exclusions to palm oil producing companies and for any
 breaches to the UNGC, UNGP and OECD Guidelines for Multinational Enterprises in relation to
 biodiversity.
- Exposure to controversial weapons (anti-personnel mines, cluster munitions, chemical weapons (PAI 14, Table 1)
- o Via the ESG integration process, as part of the investment due diligence policies and procedures, the following PAIs are considered:

January 2023 656 / 1075

- All indicators related to GHG emissions, as part of the required Climate Risk analysis (PAI 1-6, Table 1, PAI 4, Table 2)
- Biodiversity, water and waste indicators (PAI 7-9, Table 1)
- Board gender diversity (PAI 13, Table 1)

Post-investment, the following principal adverse impacts on sustainability factors are taken into account:

- o Via the application of the voting policy, the following PAIs are considered:
- All indicators related to GHG emissions (PAI 1-6, Table 1)
- Indicators related to social and employee matters (PAI 10-13, Table 1; PAI 5-8, Table 3)
- Via Robeco's entity engagement program, the following PAIs are considered:
- All indicators related to Climate and other environment-related indicators (PAI 1-9, Table 1)
- Violations of the UN Global Compact Principles and Organisation for Economic Cooperation and Development (OECD) Guidelines for Multinational Enterprises (PAI 10, Table 1). On an ongoing basis, the investment universe is scanned for controversial behavior in relation to the aforementioned principles and guidelines.
- In addition, based on a yearly review of Robeco's performance on all mandatory and selected voluntary indicators, holdings of the Sub-fund that cause adverse impact might be selected for engagement.

More information is available via Robeco's Principal Adverse Impact Statement, published on Robeco's website. The Sub-fund will periodically report how it has considered the principal adverse impacts of its investments in the Company's annual report, which will be made available each year on or before 30 April at the Sub-fund page highlighted in final section of this document.





What investment strategy does this financial product follow?

Robeco Asia-Pacific Equities is an actively managed fund that invests in stocks in developed and emerging Asian-Pacific countries. The selection of these stocks is based on fundamental analysis as described in the Investment policy strategy paragraph in Appendix I of this Prospectus. The strategy integrates sustainability indicators on a continuous basis as part of the stock selection process. Amongst others, the Sub-fund applies norms-based and activity-based exclusions, Robeco's good governance policy and considers Principal Adverse Impacts in the investment process.

What are the binding elements of the investment strategy used to select the investments to attain each of the environmental or social characteristics promoted by this financial product?

The Sub-fund has the following binding elements:

- 1. The Sub-fund's portfolio complies with Robeco's Exclusion Policy (https://www.robeco.com/docm/docu-exclusion-policy.pdf), that is based on exclusion criteria with regards to products and business practices that Robeco believes are detrimental to society and incompatible with sustainable investment strategies. This means that the Sub-fund has 0% exposure to excluded securities, taking into account a grace period. Information with regards to the effects of the exclusions on the Sub-fund's universe can be found at https://www.robeco.com/docm/docu-exclusion-list.pdf.
- 2. The Sub-fund scrutinizes investment in companies that are in breach of the ILO standards, UNGPs, UNGC or OECD Guidelines for Multinational Enterprises. If a company in the portfolio breaches one of the international guidelines during the investment period, the company will become part of the Enhanced Engagement program.
- 3. All equity holdings have a granted right to vote and Robeco exerts that right by voting according to Robeco's Proxy Voting Policy, unless impediments occur (e.g. share blocking). Robeco's Proxy

The investment strategy guides investment decisions based on factors such as investment objectives and risk tolerance.

January 2023 657 / 1075

Voting Policy can be found at https://www.robeco.com/docm/docu-robeco-stewardship-policy.pdf.

Investments with an elevated sustainability risk are defined by Robeco as companies with an ESG Risk Rating of 40 and higher. The Sub-fund is limited to a maximum exposure of 10% to investments with an elevated sustainability risk, based on the market weight in the portfolio taking into account regional differences and benchmark. Each investment with an ESG Risk rating of higher than 40 requires separate approval by a dedicated committee of SI specialists, compliance and risk management that oversees the bottom-up sustainability analysis.

What is the committed minimum rate to reduce the scope of the investments considered prior to the application of that investment strategy?

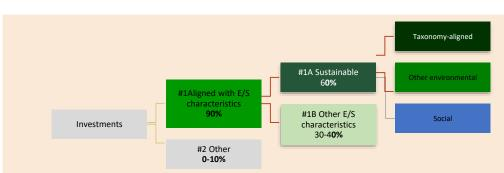
The Sub-Fund does not commit to a minimum rate to reduce the scope of investments prior to the application of the investment strategy.

What is the policy to assess good governance practices of the investee companies?

Robeco has a Good Governance policy to assess governance practices of companies. The policy describes how Robeco determines if and when a company does not follow good governance practices and is therefore excluded from the initial investment universe for Article 8 and 9 products. Robeco's Good Governance policy applies to the Sub-fund and tests on a set of governance criteria that reflect widely recognized industry-established norms and include topics as employee relations, management structure, tax compliance and remuneration. A link to the good governance test is made available in the final section of this document.

What is the asset allocation planned for this financial product?

At least 90% of the investments are aligned with the E/S characteristics of the Sub-fund. The Sub-fund plans to make a minimum of 60% sustainable investments, measured by positive scores via Robeco's SDG Framework. The investments in the category Other, estimated between 0-10%, are mostly in cash and cash equivalents. The planned asset allocation is monitored continuously, and evaluated on a yearly basis.



#1 Aligned with E/S characteristics includes the investments of the financial product used to attain the environmental or social characteristics promoted by the financial product.

#20ther includes the remaining investments of the financial product which are neither aligned with the environmental or social characteristics, nor are qualified as sustainable investments.

The category #1 Aligned with E/S characteristics covers:

- The sub-category **#1A Sustainable** covers sustainable investments with environmental or social objectives.
- The sub-category **#1B Other E/S characteristics** covers investments aligned with the environmental or social characteristics that do not qualify as sustainable investments.
 - How does the use of derivatives attain the environmental or social characteristics promoted by the financial product?

Good governance practices include sound management structures, employee relations, remuneration of staff and tax compliance.



Asset allocation describes the share of investments in specific assets.

January 2023 658 / 1075

Taxonomy-aligned activities are expressed as a share of:

- turnover
 reflecting the
 share of revenue
 from green
 activities of
 investee
 companies
- capital
 expenditure
 (CapEx) showing
 the green
 investments made
 by investee
 companies, e.g. for
 a transition to a
 green economy.
- operational expenditure (OpEx) reflecting green operational activities of investee companies.

Enabling activities

directly enable other activities to make a substantial contribution to an environmental objective. **Transitional** activities are activities for which low-carbon alternatives are not yet available and among others have greenhouse gas emission levels corresponding to the best performance.

are sustainable investments with an environmental objective that do not take into account the criteria for environmentally sustainable economic activities under the EU Taxonomy.

The Sub-fund does not make use of derivatives to attain the environmental or social characteristics promoted by the financial product. The Sub-fund may make use of derivatives for both hedging, liquidity and efficient portfolio management as well as investment purposes. Exchange traded and over-the-counter derivatives are permitted, including but not limited to futures, swaps, options and currency forwards. Whilst the Subfund may use derivatives both for investment purposes as well as for hedging and efficient portfolio management, it does not utilize derivatives for such purposes outside the intended share of investments allocated to the 'Other' category.

In case the Sub-fund uses derivatives, the underlying shall comply with the investment policy. Where relevant, minimum environmental or social safeguards are taken into account.

To what minimum extent are sustainable investments with an environmental objective aligned with the EU Taxonomy?

0%. The Sub-fund does not intend to make Taxonomy-aligned investments. It cannot be excluded that among the Sub-fund's holdings certain investments are Taxonomy aligned. The Sub-fund will report on Taxonomy-aligned investment in the periodic disclosures. In the future, once data-availability in relation to the EU Taxonomy will improve, Robeco might consider setting a target based on turnover or CAPEX. Robeco currently relies on third-party data, including data in relation to companies that do not disclose on the EU Taxonomy alignment of their activities. EU Taxonomy-alignment data is not yet subject to a review by third parties. The Sub-fund only makes investments in equity and therefore it does not have sovereign exposures. The expected level of alignment with and without sovereign bonds is the same.

The two graphs below show in green the minimum percentage of investments that are aligned with the EU Taxonomy. As there is no appropriate methodology to determine the Taxonomy-alignment of sovereign bonds*, the first graph shows the Taxonomy alignment in relation to all the investments of the financial product including sovereign bonds, while the second graph shows the Taxonomy alignment only in relation to the investments of the financial product other than sovereign bonds.





- * For the purpose of these graphs, 'sovereign bonds' consist of all sovereign exposures
 - What is the minimum share of investments in transitional and enabling activities?

0%.

What is the minimum share of sustainable investments with an environmental objective that are not aligned with the EU Taxonomy?

The Sub-fund intends to make sustainable investments, measured as positive scores via Robeco's SDG Framework. Among those could be investments with environmental objectives that do not qualify as Taxonomy-aligned. The environmental objectives of the Sub-fund are attained by investing in companies that score positively on SDG 12 (Responsible consumption and production), SDG 13 (Climate action), SDG 14 (Life below water), and SDG 15 (Life on land) in Robeco's SDG Framework. While the sum of sustainable investments with an environmental objective and socially sustainable investments always adds up to the Subfund's minimum proportion of 60% sustainable investments, we do not commit to a minimum share of sustainable investments with an environmental objective because the Sub-fund's investment strategy does not have a specific environmental investment objective. Therefore, the minimum share of sustainable investments with an environmental objective is 0%.



What is the minimum share of socially sustainable investments?

The Sub-fund intends to make sustainable investments, measured as positive scores via Robeco's SDG Framework. Among those could be investments with social objectives. The social objectives of the Sub-fund are attained by investing in companies that score positively on SDG 1 (No poverty), SDG 2 (Zero hunger), SDG

January 2023 659 / 1075

3 (Good health and well-being), SDG 4 (Quality education), SDG 5 (Gender equality), SDG 6 (Clear water and sanitation), SDG 7 (Affordable and clean energy), SDG 8 (Decent work and economic growth), SDG 9 (Industry, innovation and infrastructure), SDG 10 (Reduced inequalities), SDG 11 (Sustainable cities and communities), SDG 16 (Peace, justice and strong institutions) and SDG 17 (Partnerships for the goals), in Robeco's SDG Framework. While the sum of socially sustainable investments and sustainable investments with an environmental objective always adds up to the Sub-fund's minimum proportion of 60% sustainable investments, we do not commit to a minimum share of socially sustainable investment objective. Therefore, the minimum share of socially sustainable investment objective. Therefore, the minimum share of socially sustainable investments is 0%.



What investments are included under "#2 Other", what is their purpose and are there any minimum environmental or social safeguards?

The type of instruments included under "#2 Other" and their purpose are outlined in Annex I of this Prospectus under the header 'Financial instruments and investment restrictions'. Amongst others, the use of cash, cash equivalents and derivatives is included under "#2 Other". The Sub-fund may make use of derivatives for hedging, liquidity and efficient portfolio management as well as investment purposes (in line with the investment policy). Where relevant, minimum environmental or social safeguards apply to the underlying securities.



Reference benchmarks are

indexes to

social

measure whether the financial

product attains the environmental or

characteristics that they promote.

Is a specific index designated as a reference benchmark to determine whether this financial product is aligned with the environmental and/or social characteristics that it promotes?

Not applicable

How is the reference benchmark continuously aligned with each of the environmental or social characteristics promoted by the financial product?

Not applicable

How is the alignment of the investment strategy with the methodology of the index ensured on a continuous basis?

Not applicable

How does the designated index differ from a relevant broad market index?

Not applicable

Where can the methodology used for the calculation of the designated index be found?

Not applicable



Where can I find more product specific information online?

- More product-specific information can be found on the website: https://www.robeco.com/en/funds/
- Robeco's PAI Statement can be accessed via the following link: https://www.robeco.com/docm/docu-robeco-principal-adverse-impact-statement.pdf
- o Robeco's Good Governance test can be accessed via the following link: https://www.robeco.com/docm/docu-robeco-good-governance-policy.pdf

January 2023 660 / 1075

Sustainable investment means
an investment in an

economic activity

social objective, provided that the investment does not significantly harm any environmental or social objective and that the investee companies

follow good governance practices.

The **EU Taxonomy** is a classification system laid down in Regulation (EU) 2020/852,

establishing a list of environmentally sustainable

economic activities. That Regulation does not lay down a list of socially sustainable economic activities.

investments with an environmental objective might be aligned with the

Sustainable

that contributes to an environmental or

b) Robeco Sustainable European Stars Equities

Pre-contractual disclosure for the financial products referred to in Article 8, paragraphs 1, 2 and 2a, of Regulation (EU) 2019/2088 and Article 6, first paragraph, of Regulation (EU) 2020/852

Product name: Robeco Sustainable European Stars Equities

Legal entity identifier: 21380089E1HSI8JRUS47

Environmental and/or social characteristics

Does this financial product have a sustainable investment objective?			
Yes	• No		
It will make a minimum of sustainable investments with an environmental objective:% in economic activities that qualify as environmentally sustainable under the EU Taxonomy in economic activities that do not qualify as environmentally sustainable under the EU Taxonomy	 It promotes Environmental/Social (E/S) characteristics and while it does not have as its objective a sustainable investment, it will have a minimum proportion of 70% of sustainable investments with an environmental objective in economic activities that qualify as environmentally sustainable under the EU Taxonomy with an environmental objective in economic activities that do not qualify as environmentally sustainable under the EU Taxonomy with a social objective 		
It will make a minimum of sustainable investments with a social objective:%	It promotes E/S characteristics, but will not make any sustainable investments		



Sustainability indicators measure how the environmental or social characteristics promoted by the financial product are

attained.

What environmental and/or social characteristics are promoted by this financial product?

The Sub-fund has the following E/S characteristics:

- 1. The Sub-fund promotes certain minimum environmental and social safeguards through applying exclusion criteria with regards to products and business practices that Robeco believes are detrimental to society and incompatible with sustainable investment strategies.
- 2. The Sub-fund promotes adherence to and conducting business activities in accordance with the United Nations Universal Declaration of Human Rights, the International Labor Organization's (ILO) labor standards, the United Nations Guiding Principles for Business and Human Rights (UNGPs), the United Nations Global Compact (UNGC) and the OECD Guidelines for Multinational Enterprises, by scrutinizing companies that violate these principles.

January 2023 661 / 1075



- 3. The Sub-fund promotes good governance and sustainable corporate practices through proxy voting, which contributes to long-term shareholder value creation. This includes taking an active stance on social and environmental topics through Robeco's proxy voting policy.
- The Sub-fund promotes having a substantially lower environmental footprint than the general market index.
- 5. The Sub-fund's promotes having a weighted average ESG score that is better than that of the general market index.
- 6. The Sub-fund limits investing in companies with an elevated sustainability risk based on ESG risk scores whereas all such investments require separate approval of a dedicated committee that oversees that all investments are substantiated and eligible based on a fundamental review on the sustainability risk.
- 7. The Sub-fund applies negative screening

There is no reference benchmark designated for the purpose of attaining the environmental or social characteristics promoted by the Sub-fund.

What sustainability indicators are used to measure the attainment of each of the environmental or social characteristics promoted by this financial product?

The Sub-fund has the following sustainability indicators:

- 1. The % of investments in securities that are on Robeco's Exclusion list as result of the application of Robeco's Exclusion policy.
- The number of companies that are in violation of the ILO standards, UNGPs, UNGC or OECD Guidelines for Multinational Enterprises and hence are a part of the Enhanced Engagement program.
- 3. The number of holdings and agenda items voted.
- 4. The Sub-fund's weighted carbon, water and waste footprint score compared to the general market index.
- 5. The Sub-fund's weighted average ESG score compared to the general market index.
- 6. The % of holdings with an elevated sustainability risk profile.
- 7. The % of worst ESG performers excluded from the universe.

What are the objectives of the sustainable investments that the financial product partially intends to make and how does the sustainable investment contribute to such objectives?

The sustainable investments aim to contribute to the UN Sustainable Development Goals, that have both social and environmental objectives. Robeco uses its proprietary SDG Framework and related SDG scores to determine which issuers constitute a sustainable investment as referred to in art 2(17) SFDR. Positive SDG scores (+1, +2, +3) are regarded as sustainable investments.

How do the sustainable investments that the financial product partially intends to make, not cause significant harm to any environmental or social sustainable investment objective?

The sustainable investments do no significant harm to any environmental or social sustainable investment objective by considering a principal adverse impact and aligning with the OECD Guidelines for Multinational Enterprises and the UN Guiding Principles on Business and Human Rights. In addition, sustainable investments score positively on Robeco's SDG Framework, and therefore do not cause significant harm.

How have the indicators for adverse impacts on sustainability factors been taken into account?

A detailed description of the incorporation of principal adverse impacts is available via Robeco's Principal Adverse Impact Statement published on the Robeco website. In this statement, Robeco sets out its approach to identifying and prioritizing principal adverse impact, and how principal adverse impacts are considered as part of Robeco's investment due diligence process and procedures relating to research and analysis, exclusions and restrictions and/or voting and engagement. For sustainable investments, the PAI indicators

January 2023 662 / 1075

have been taken into account by ensuring that the investments do no significant harm to any environmental or social objective. For this purpose, many PAI indicators are either directly or indirectly included in Robeco's SDG Framework to determine whether a company has significant impacts on the SDGs related to the PAI indicators.

— How are the sustainable investments aligned with the OECD Guidelines for Multinational Enterprises and the UN Guiding Principles on Business and Human Rights? Details:

The sustainable investments are aligned with the OECD Guidelines for Multinational Enterprises and the UN Guiding Principles on Business and Human Rights via both Robeco's Exclusion Policy and Robeco's SDG Framework.

Robeco's Exclusion Policy includes an explanation of how Robeco acts in accordance with the International Labor Organization (ILO) standards, United Nations Guiding Principles (UNGPs), United Nations Global Compact (UNGC) Principles and the Organization for Economic Co-operation and Development (OECD) Guidelines for Multinational Enterprises and is guided by these international treaties to assess the behavior of companies. Robeco continuously screens its investments for breaches of these principles. In case of a breach, the company will be excluded or engaged with, and is not considered a sustainable investment. Robeco's SDG Framework screens for breaches on these principles in the final step of the framework. In this step, Robeco checks whether the company concerned has been involved in any controversies. Involvement in any controversy will result in a negative SDG score for the company, meaning it is not a sustainable investment.

The EU Taxonomy sets out a "do not significant harm" principle by which Taxonomy-aligned investments should not significantly harm EU Taxonomy objectives and is accompanied by specific EU criteria.

The "do no significant harm" principle applies only to those investments underlying the financial product that take into account the EU criteria for environmentally sustainable economic activities. The investments underlying the remaining portion of this financial product do not take into account the EU criteria for environmentally sustainable economic activities.

Any other sustainable investments must also not significantly harm any environmental or social objectives.



Does this financial product consider principal adverse impacts on sustainability factors?



Yes, _____

The Sub-fund considers principal adverse impacts on sustainability factors as referred to in Annex I of the SFDR Delegated Act.

Pre-investment, the following principal adverse impacts on sustainability factors are considered:

- o Via the applied normative and activity-based exclusions, the following PAIs are considered:
- Exposure to companies active in the fossil fuel sector (PAI 4, Table 1)
- Violations of the UN Global Compact Principles and Organisation for Economic Cooperation and Development (OECD) Guidelines for Multinational Enterprises (PAI 10, Table 1)
- Activities negatively affecting biodiversity-sensitive areas (PAI 7, Table 1). The consideration of this
 PAI is currently restricted to applying exclusions to palm oil producing companies and for any
 breaches to the UNGC, UNGP and OECD Guidelines for Multinational Enterprises in relation to
 biodiversity.
- Exposure to controversial weapons (anti-personnel mines, cluster munitions, chemical weapons (PAI 14, Table 1)

Principal adverse impacts are the most significant negative impacts of investment decisions on sustainability factors relating to environmental, social and employee matters, respect for human rights, anticorruption and antibribery matters.

January 2023 663 / 1075

- Via the ESG integration process, as part of the investment due diligence policies and procedures, the following PAIs are considered:
- All indicators related to GHG emissions, as part of the required Climate Risk analysis (PAI 1-6, Table 1, PAI 4, Table 2)
- Biodiversity, water and waste indicators (PAI 7-9, Table 1) when relevant for the sector
- Board gender diversity (PAI 13, Table 1)
- o Via the environmental footprint performance targets of the Sub-Fund, the following PAIs are considered:
- Carbon footprint (PAI 2, Table 1)
- Water and waste indicators (PAI 7-9, Table 1). Robeco will use on water and waste footprint until data quality and coverage of the PAIs will improve.

Post-investment, the following principal adverse impacts on sustainability factors are taken into account:

- Via the application of the voting policy, the following PAIs are considered:
- All indicators related to GHG emissions (PAI 1-6, Table 1)
- Indicators in related to social and employee matters (PAI 10-13, Table 1; PAI 5-8, Table 3)
- o Via Robeco's entity engagement program, the following PAIs are considered:
- All indicators related to Climate and other environment-related indicators (PAI 1-9, Table 1)
- Violations of the UN Global Compact Principles and Organisation for Economic Cooperation and Development (OECD) Guidelines for Multinational Enterprises (PAI 10, Table 1)
- In addition, based on a yearly review of Robeco's performance on all mandatory and selected voluntary indicators, holdings of the Sub-fund that cause adverse impact might be selected for engagement.

More information is available via Robeco's Principal Adverse Impact Statement, published on Robeco's website. The Sub-fund will periodically report how it has considered the principal adverse impacts of its investments in the Company's annual report, which will be made available each year on or before 30 April at the Sub-fund page highlighted in final section of this document.





What investment strategy does this financial product follow?

Robeco Sustainable European Stars Equities is an actively managed fund that invests in equities of companies that are domiciled in Europe. The selection of these stocks is based on fundamental analysis as described in the Investment policy strategy paragraph in Appendix I of this Prospectus. The strategy integrates sustainability indicators on a continuous basis as part of the stock selection process. Amongst others, the Sub-fund applies norms-based and activity-based exclusions, Robeco's good governance policy and considers Principal Adverse Impacts in the investment process.

What are the binding elements of the investment strategy used to select the investments to attain each of the environmental or social characteristics promoted by this financial product?

The Sub-fund has the following binding elements:

1. The Sub-fund's portfolio complies with Robeco's **Exclusion** Policy (https://www.robeco.com/docm/docu-exclusion-policy.pdf), that is based on exclusion criteria with regards to products and business practices that Robeco believes are detrimental to society and incompatible with sustainable investment strategies. This means that the Sub-fund has 0% exposure to excluded securities, taking into account a grace period. Information with regards to the Sub-fund's universe can exclusions the on the be https://www.robeco.com/docm/docu-exclusion-list.pdf

The investment strategy guides investment decisions based on factors such as investment objectives and risk tolerance.

January 2023 664 / 1075

Taxonomy-aligned activities are expressed as a share of:

- reflecting the share of revenue from green activities of investee companies
- expenditure
 (CapEx) showing
 the green
 investments made
 by investee
 companies, e.g. for
 a transition to a
 green economy.
- operational expenditure (OpEx) reflecting green operational activities of investee companies.

Good governance practices include sound management structures, employee relations, remuneration of staff and tax compliance.



- 2. The Sub-fund avoids investment in companies that are in breach of the ILO standards, UNGPs, UNGC or OECD Guidelines for Multinational Enterprises. Companies that breach the international norms will be excluded from the investment universe.
- 3. All equity holdings have a granted right to vote and Robeco exerts that right by voting according to Robeco's Proxy Voting Policy, unless impediments occur (e.g. share blocking). Robeco's Proxy Voting Policy can be found at https://www.robeco.com/docm/docu-robeco-stewardship-policy.pdf.
- 4. The Sub-fund's weighted carbon, water and waste footprint score is 20% better than that of the general market index.
- 5. The Sub-fund's weighted average ESG score is better than that of the general market index.
- 6. Investments with an elevated sustainability risk are defined by Robeco as companies with an ESG Risk Rating of 40 and higher. The Sub-fund is limited to a maximum exposure of 2% to investments with an elevated sustainability risk, based on the market weight in the portfolio taking into account regional differences and benchmark. Each investment with an ESG Risk rating of higher than 40 requires separate approval by a dedicated committee of SI specialists, compliance and risk management that oversees the bottom-up sustainability analysis.
- 7. The Sub-fund excludes the bottom 20% ranked companies on ESG from the investment universe.
- What is the committed minimum rate to reduce the scope of the investments considered prior to the application of that investment strategy?

The Sub-Fund, as part of the negative screening process, the Sub-fund commits to a minimum rate of 20% reduction, resulting to excluding the lowest performing companies based on ESG metrics. More information in relation to methodology and data used, can be found at https://www.robeco.com/docm/docu-robeco-sfdr-data-disclosures.pdf.

What is the policy to assess good governance practices of the investee companies?

Robeco has a Good Governance policy to assess governance practices of companies. The policy describes how Robeco determines if and when a company does not follow good governance practices and is therefore excluded from the initial investment universe for Article 8 and 9 products. Robeco's Good Governance policy applies to the Sub-fund and tests on a set of governance criteria that reflect widely recognized industry-established norms and include topics as employee relations, management structure, tax compliance and remuneration. A link to the good governance test is made available in the final section of this document.

What is the asset allocation planned for this financial product?

At least 90% of the investments are aligned with the E/S characteristics of the Sub-fund. The Sub-fund plans to make a minimum of 70% sustainable investments, measured by positive scores via Robeco's SDG Framework. The investments in the category Other, estimated between 0-10%, are mostly in cash and cash equivalents. The planned asset allocation is monitored continuously, and evaluated on a yearly basis.

January 2023 665 / 1075



#1 Aligned with E/S characteristics includes the investments of the financial product used to attain the environmental or social characteristics promoted by the financial product.

#20ther includes the remaining investments of the financial product which are neither aligned with the environmental or social characteristics, nor are qualified as sustainable investments.

The category #1 Aligned with E/S characteristics covers:

- The sub-category **#1A Sustainable** covers sustainable investments with environmental or social objectives.
- The sub-category **#1B Other E/S characteristics** covers investments aligned with the environmental or social characteristics that do not qualify as sustainable investments.

How does the use of derivatives attain the environmental or social characteristics promoted by the financial product?

The Sub-fund does not make use of derivatives to attain the environmental or social characteristics promoted by the financial product. The Sub-fund may make use of derivatives for both hedging, liquidity and efficient portfolio management as well as investment purposes. Exchange traded and over-the-counter derivatives are permitted, including but not limited to futures, swaps, options and currency forwards. Whilst the Subfund may use derivatives both for investment purposes as well as for hedging and efficient portfolio management, it does not utilize derivatives for such purposes outside the intended share of investments allocated to the 'Other' category.

In case the Sub-fund uses derivatives, the underlying shall comply with the investment policy. Where relevant, minimum environmental or social safeguards are taken into account.



To what minimum extent are sustainable investments with an environmental objective aligned with the EU Taxonomy?


0%. The Sub-fund does not intend to make Taxonomy-aligned investments. It cannot be excluded that among the Sub-fund's holdings certain investments are Taxonomy aligned. The Sub-fund will report on Taxonomy-aligned investment in the periodic disclosures. In the future, once data-availability in relation to the EU Taxonomy will improve, Robeco might consider setting a target based on turnover or CAPEX. Robeco currently relies on third-party data, including data in relation to companies that do not disclose on the EU Taxonomy alignment of their activities. EU Taxonomy-alignment data is not yet subject to a review by third parties. The Sub-fund only makes investments in equity and therefore it does not have sovereign exposures. The expected level of alignment with and without sovereign bonds is the same.


January 2023 666 / 1075

Enabling activities directly enable other activities to make a substantial contribution to an environmental objective. **Transitional** activities are activities for which low-carbon alternatives are not yet available and among others have greenhouse gas emission levels corresponding to the best performance.

are sustainable investments with an environmental objective that do not take into account the criteria for environmentally sustainable economic activities under the EU Taxonomy.

The two graphs below show in green the minimum percentage of investments that are aligned with the EU Taxonomy. As there is no appropriate methodology to determine the Taxonomy-alignment of sovereign bonds*, the first graph shows the Taxonomy alignment in relation to all the investments of the financial product including sovereign bonds, while the second graph shows the Taxonomy alignment only in relation to the investments of the financial product other than sovereign bonds.





- * For the purpose of these graphs, 'sovereign bonds' consist of all sovereign exposures
 - What is the minimum share of investments in transitional and enabling activities?

0%.



What is the minimum share of sustainable investments with an environmental objective that are not aligned with the EU Taxonomy?

The Sub-fund intends to make sustainable investments, measured as positive scores via Robeco's SDG Framework. Among those could be investments with environmental objectives that do not qualify as Taxonomy-aligned. The environmental objectives of the Sub-fund are attained by investing in companies that score positively on SDG 12 (Responsible consumption and production), SDG 13 (Climate action), SDG 14 (Life below water), and SDG 15 (Life on land) in Robeco's SDG Framework. While the sum of sustainable investments with an environmental objective and socially sustainable investments always adds up to the Subfund's minimum proportion of 70% sustainable investments, we do not commit to a minimum share of sustainable investments with an environmental objective because the Sub-fund's investment strategy does not have a specific environmental investment objective. Therefore, the minimum share of sustainable investments with an environmental objective is 0%.



What is the minimum share of socially sustainable investments?

The Sub-fund intends to make sustainable investments, measured as positive scores via Robeco's SDG Framework. Among those could be investments with social objectives. The social objectives of the Sub-fund are attained by investing in companies that score positively on SDG 1 (No poverty), SDG 2 (Zero hunger), SDG 3 (Good health and well-being), SDG 4 (Quality education), SDG 5 (Gender equality), SDG 6 (Clear water and sanitation), SDG 7 (Affordable and clean energy), SDG 8 (Decent work and economic growth), SDG 9 (Industry, innovation and infrastructure), SDG 10 (Reduced inequalities), SDG 11 (Sustainable cities and communities), SDG 16 (Peace, justice and strong institutions) and SDG 17 (Partnerships for the goals), in Robeco's SDG Framework. While the sum of socially sustainable investments and sustainable investments with an environmental objective always adds up to the Sub-fund's minimum proportion of 70% sustainable investments, we do not commit to a minimum share of socially sustainable investment objective. Therefore, the minimum share of socially sustainable investment objective. Therefore, the minimum share of socially sustainable investments is 0%.



What investments are included under "#2 Other", what is their purpose and are there any minimum environmental or social safeguards?

The type of instruments included under "#2 Other" and their purpose are outlined in Annex I of this Prospectus under the header 'Financial instruments and investment restrictions'. Amongst others, the use of cash, cash equivalents and derivatives is included under "#2 Other". The Sub-fund may make use of derivatives for hedging, liquidity and efficient portfolio management as well as investment purposes (in line

January 2023 667 / 1075

with the investment policy). Where relevant, minimum environmental or social safeguards apply to the underlying securities.



Reference

social

benchmarks are indexes to

measure whether the financial

product attains the

characteristics that they promote.

environmental or

Is a specific index designated as a reference benchmark to determine whether this financial product is aligned with the environmental and/or social characteristics that it promotes?

Not applicable

How is the reference benchmark continuously aligned with each of the environmental or social characteristics promoted by the financial product?

Not applicable

How is the alignment of the investment strategy with the methodology of the index ensured on a continuous basis?

Not applicable

How does the designated index differ from a relevant broad market index?

Not applicable

Where can the methodology used for the calculation of the designated index be found?

Not applicable



Where can I find more product specific information online?

- More product-specific information can be found on the website: https://www.robeco.com/en/funds/
- o Robeco's PAI Statement can be accessed via the following link: https://www.robeco.com/docm/docu-robeco-principal-adverse-impact-statement.pdf
- Robeco's Good Governance test can be accessed via the following link: https://www.robeco.com/docm/docu-robeco-good-governance-policy.pdf

January 2023 668 / 1075

c) Robeco QI European Conservative Equities

Pre-contractual disclosure for the financial products referred to in Article 8, paragraphs 1, 2 and 2a, of Regulation (EU) 2019/2088 and Article 6, first paragraph, of Regulation (EU) 2020/852

Product name: Robeco QI European Conservative Equities

Legal entity identifier: 2138001XRMBVMGL09954

Environmental and/or social characteristics

Does this financial product have a sustainable investment objective?				
••	Yes	•	×	No
sus	in economic activities that qualify as environmentally sustainable under the EU Taxonomy in economic activities that qualify as environmentally sustainable under the EU Taxonomy in economic activities that do not qualify as environmentally sustainable under the EU Taxonomy	×	chara its ok have	comotes Environmental/Social (E/S) acteristics and while it does not have as ojective a sustainable investment, it will a minimum proportion of 60% of ainable investments with an environmental objective in economic activities that qualify as environmentally sustainable under the EU Taxonomy with an environmental objective in economic activities that do not qualify as environmentally sustainable under the EU Taxonomy with a social objective
sus	vill make a minimum of stainable investments with a sial objective:%			omotes E/S characteristics, but will not e any sustainable investments

investment means an investment in an economic activity that contributes to an environmental or social objective, provided that the investment does not significantly harm any environmental or social objective and that the investee companies follow good governance practices.

Sustainable

The EU Taxonomy is a classification system laid down in Regulation (EU) 2020/852, establishing a list of environmentally sustainable economic activities. That Regulation does not lay down a list of

not lay down a list of socially sustainable economic activities. Sustainable investments with an environmental objective might be aligned with the Taxonomy or not.



how the environmental or social characteristics promoted by the financial product are attained.

What environmental and/or social characteristics are promoted by this financial product?

The Sub-fund has the following E/S characteristics:

- 1. The Sub-fund promotes good governance and sustainable corporate practices through proxy voting, which contributes to long-term shareholder value creation. This includes taking an active stance on social and environmental topics through Robeco's proxy voting policy.
- 2. The Sub-fund promotes certain minimum environmental and social safeguards through applying exclusion criteria with regards to products and business practices that Robeco believes are detrimental to society and incompatible with sustainable investment strategies.
- 3. The Sub-fund promotes having a lower environmental footprint than the general market index.

January 2023 669 / 1075



- 4. The Sub-fund promotes adherence to and conducting business activities in accordance with the United Nations Universal Declaration of Human Rights, the International Labor Organization's (ILO) labor standards, the United Nations Guiding Principles for Business and Human Rights (UNGPs), the United Nations Global Compact (UNGC) and the OECD Guidelines for Multinational Enterprises, by scrutinizing companies that violate these principles.
- 5. The Sub-fund's promotes having a weighted average ESG score that is better than that of the general market index.

There is no reference benchmark designated for the purpose of attaining the environmental or social characteristics promoted by the Sub-fund.

What sustainability indicators are used to measure the attainment of each of the environmental or social characteristics promoted by this financial product?

The Sub-fund has the following sustainability indicators:

- 1. The number of holdings and agenda items voted.
- 2. The % of investments in securities that are on Robeco's Exclusion list as result of the application of Robeco's Exclusion policy.
- 3. The Sub-fund's weighted carbon, water and waste footprint score compared to the market index.
- 4. The number of companies that are in violation of the ILO standards, UNGPs, UNGC or OECD Guidelines for Multinational Enterprises and hence are a part of the Enhanced Engagement program.
- 5. The Sub-fund's weighted average ESG score compared to the general market index.
 - What are the objectives of the sustainable investments that the financial product partially intends to make and how does the sustainable investment contribute to such objectives?

The sustainable investments aim to contribute to the UN Sustainable Development Goals, that have both social and environmental objectives. Robeco uses its proprietary SDG Framework and related SDG scores to determine which issuers constitute a sustainable investment as referred to in art 2(17) SFDR. Positive SDG scores (+1, +2, +3) are regarded as sustainable investments.

How do the sustainable investments that the financial product partially intends to make, not cause significant harm to any environmental or social sustainable investment objective?

The sustainable investments do no significant harm to any environmental or social sustainable investment objective by considering a principal adverse impact and aligning with the OECD Guidelines for Multinational Enterprises and the UN Guiding Principles on Business and Human Rights. In addition, sustainable investments score positively on Robeco's SDG Framework, and therefore do not cause significant harm.

How have the indicators for adverse impacts on sustainability factors been taken into account?

A detailed description of the incorporation of principal adverse impacts is available via Robeco's Principal Adverse Impact Statement published on the Robeco website. In this statement, Robeco sets out its approach to identifying and prioritizing principal adverse impact, and how principal adverse impacts are considered as part of Robeco's investment due diligence process and procedures relating to research and analysis, exclusions and restrictions and/or voting and engagement. For sustainable investments, the PAI indicators have been taken into account by ensuring that the investments do no significant harm to any environmental or social objective. For this purpose, many PAI indicators are either directly or indirectly included in Robeco's SDG Framework to determine whether a company has significant impacts on the SDGs related to the PAI indicators.

How are the sustainable investments aligned with the OECD Guidelines for Multinational Enterprises and the UN Guiding Principles on Business and Human Rights? Details:

January 2023 670 / 1075

The sustainable investments are aligned with the OECD Guidelines for Multinational Enterprises and the UN Guiding Principles on Business and Human Rights via both Robeco's Exclusion Policy as well as Robeco's SDG Framework.

Robeco's Exclusion Policy includes an explanation of how Robeco acts in accordance with the International Labor Organization (ILO) standards, United Nations Guiding Principles (UNGPs), United Nations Global Compact (UNGC) Principles and the Organization for Economic Co-operation and Development (OECD) Guidelines for Multinational Enterprises and is guided by these international treaties to assess the behavior of companies. Robeco continuously screens its investments for breaches of these principles. In case of a breach, the company will be excluded or engaged with, and is not considered a sustainable investment. Robeco's SDG Framework screens for breaches on these principles in the final step of the framework. In this step, Robeco checks whether the company concerned has been involved in any controversies. Involvement in any controversy will result in a negative SDG score for the company, meaning it is not a sustainable investment.

The EU Taxonomy sets out a "do not significant harm" principle by which Taxonomy-aligned investments should not significantly harm EU Taxonomy objectives and is accompanied by specific EU criteria.

The "do no significant harm" principle applies only to those investments underlying the financial product that take into account the EU criteria for environmentally sustainable economic activities. The investments underlying the remaining portion of this financial product do not take into account the EU criteria for environmentally sustainable economic activities.

Any other sustainable investments must also not significantly harm any environmental or social objectives.



Does this financial product consider principal adverse impacts on sustainability factors?

×

Yes, _____

The Sub-fund considers principal adverse impacts on sustainability factors as referred to in Annex I of the SFDR Delegated Act.

Pre-investment, the following principal adverse impacts on sustainability factors are considered:

- Via the applied normative and activity-based exclusions, the following PAIs are considered:
- Exposure to companies active in the fossil fuel sector (PAI 4, Table 1)
- Violations of the UN Global Compact Principles and Organisation for Economic Cooperation and Development (OECD) Guidelines for Multinational Enterprises (PAI 10, Table 1)
- Activities negatively affecting biodiversity-sensitive areas (PAI 7, Table 1). The consideration of this
 PAI is currently restricted to applying exclusions to palm oil producing companies and for any
 breaches to the UNGC, UNGP and OECD Guidelines for Multinational Enterprises in relation to
 biodiversity.
- Exposure to controversial weapons (anti-personnel mines, cluster munitions, chemical weapons (PAI 14, Table 1)
- o Via the environmental footprint performance targets of the Sub-Fund, the following PAIs are considered:
- Carbon footprint (PAI 2, Table 1)
- Water and waste indicators (PAI 7-9, Table 1). Robeco will use on water and waste footprint until data quality and coverage of the PAIs will improve.

Principal adverse impacts are the most significant negative impacts of investment decisions on sustainability factors relating to environmental, social and employee matters, respect for human rights, anticorruption and antibribery matters.

January 2023 671 / 1075

Post-investment, the following principal adverse impacts on sustainability factors are taken into account:

- o Via the application of the voting policy, the following PAIs are considered:
- All indicators related to GHG emissions (PAI 1-6, Table 1)
- Indicators in related to social and employee matters (PAI 10-13, Table 1; PAI 5-8, Table 3)
- o Via Robeco's entity engagement program, the following PAIs are considered:
- All indicators related to Climate and other environment-related indicators (PAI 1-9, Table 1)
- Violations of the UN Global Compact Principles and Organisation for Economic Cooperation and Development (OECD) Guidelines for Multinational Enterprises (PAI 10, Table 1)
- In addition, based on a yearly review of Robeco's performance on all mandatory and selected voluntary indicators, holdings of the Sub-fund that cause adverse impact might be selected for engagement.

More information is available via Robeco's Principal Adverse Impact Statement, published on Robeco's website. The Sub-fund will periodically report how it has considered the principal adverse impacts of its investments in the Company's annual report, which will be made available each year on or before 30 April at the Sub-fund page highlighted in final section of this document.





What investment strategy does this financial product follow?

Robeco QI European Conservative Equities is an actively managed fund that invests in low-volatility stocks in European countries. The selection of these stocks is based on a quantitative model as described in the Investment policy strategy paragraph in Appendix I of this Prospectus. Conservative refers to the focus on equities that show a lower expected volatility than average global equity.

The strategy integrates sustainability indicators on a continuous basis as part of the stock selection process. Amongst others, the Sub-fund applies norms-based and activity-based exclusions, Robeco's good governance policy and considers Principal Adverse Impacts in the investment process.

What are the binding elements of the investment strategy used to select the investments to attain each of the environmental or social characteristics promoted by this financial product?

The Sub-fund has the following binding elements:

- 1. All equity holdings have a granted right to vote and Robeco exerts that right by voting according to Robeco's Proxy Voting Policy, unless impediments occur (e.g. share blocking). Robeco's Proxy Voting Policy can be found at https://www.robeco.com/docm/docu-robeco-stewardship-policy.pdf.
- 2. The Sub-fund's portfolio complies with Robeco's Exclusion Policy (https://www.robeco.com/docm/docu-exclusion-policy.pdf), that is based on exclusion criteria with regards to products and business practices that Robeco believes are detrimental to society and incompatible with sustainable investment strategies. This means that the Sub-fund has 0% exposure to excluded securities, taking into account a grace period. Information with regards to the effects of the exclusions on the Sub-fund's universe can be found at https://www.robeco.com/docm/docu-exclusion-list.pdf
- 3. The Sub-fund's weighted carbon, water and waste footprint score is a better than that of the general market index.
- 4. The Sub-fund scrutinizes investment in companies that are in breach of the ILO standards, UNGPs, UNGC or OECD Guidelines for Multinational Enterprises. If a company in the portfolio breaches one of the international guidelines during the investment period, the company will become part of the Enhanced Engagement program. When engagement is deemed highly unlikely to succeed, the company might be excluded directly.
- 5. The Sub-fund's weighted average ESG score is better than that of the general market index.

The investment strategy guides investment decisions based on factors such as investment objectives and risk tolerance.

January 2023 672 / 1075

673 / 1075

What is the committed minimum rate to reduce the scope of the investments considered prior to the application of that investment strategy?

The Sub-Fund does not commit to a minimum rate to reduce the scope of investments prior to the application of the investment strategy.

What is the policy to assess good governance practices of the investee companies?

Robeco has a Good Governance policy to assess governance practices of companies. The policy describes how Robeco determines if and when a company does not follow good governance practices and is therefore excluded from the initial investment universe for Article 8 and 9 products. Robeco's Good Governance policy applies to the Sub-fund and tests on a set of governance criteria that reflect widely recognized industry-established norms and include topics as employee relations, management structure, tax compliance and remuneration. A link to the good governance test is made available in the final section of this document.

What is the asset allocation planned for this financial product?

At least 90% of the investments are aligned with the E/S characteristics of the Sub-fund. The Sub-fund plans to make a minimum of 50% sustainable investments, measured by positive scores via Robeco's SDG Framework. The investments in the category Other, estimated between 0-10%, are mostly in cash and cash equivalents. The planned asset allocation is monitored continuously, and evaluated on a yearly basis.



#1 Aligned with E/S characteristics includes the investments of the financial product used to attain the environmental or social characteristics promoted by the financial product.

#20ther includes the remaining investments of the financial product which are neither aligned with the environmental or social characteristics, nor are qualified as sustainable investments.

The category **#1 Aligned with E/S characteristics** covers:

- The sub-category **#1A Sustainable** covers sustainable investments with environmental or social objectives.
- The sub-category **#1B Other E/S characteristics** covers investments aligned with the environmental or social characteristics that do not qualify as sustainable investments.

How does the use of derivatives attain the environmental or social characteristics promoted by the financial product?

The Sub-fund does not make use of derivatives to attain the environmental or social characteristics promoted by the financial product. The Sub-fund may make use of derivatives for both hedging, liquidity and efficient portfolio management as well as investment purposes. Exchange traded and over-the-counter derivatives are permitted, including but not limited to futures, swaps, options and currency forwards. Whilst the Subfund may use derivatives both for investment purposes as well as for hedging and efficient portfolio management, it does not utilize derivatives for such purposes outside the intended share of investments allocated to the 'Other' category.

In case the Sub-fund uses derivatives, the underlying shall comply with the investment policy. Where relevant, minimum environmental or social safeguards are taken into account.

Good governance practices include sound management structures, employee relations, remuneration of staff and tax compliance.



Asset allocation describes the share of investments in specific assets.

Taxonomy-aligned activities are expressed as a share of:

- turnover
 reflecting the
 share of revenue
 from green
 activities of
 investee
 companies
- capital
 expenditure
 (CapEx) showing
 the green
 investments made
 by investee
 companies, e.g. for
 a transition to a
 green economy.
- operational expenditure (OpEx) reflecting green operational activities of investee companies.

January 2023




To what minimum extent are sustainable investments with an environmental objective aligned with the EU Taxonomy?

0%. The Sub-fund does not intend to make Taxonomy-aligned investments. It cannot be excluded that among the Sub-fund's holdings certain investments are Taxonomy aligned. The Sub-fund will report on Taxonomy-aligned investment in the periodic disclosures. In the future, once data-availability in relation to the EU Taxonomy will improve, Robeco might consider setting a target based on turnover or CAPEX. Robeco currently relies on third-party data, including data in relation to companies that do not disclose on the EU Taxonomy alignment of their activities. EU Taxonomy-alignment data is not yet subject to a review by third parties. The Sub-fund only makes investments in equity and therefore it does not have sovereign exposures. The expected level of alignment with and without sovereign bonds is the same.

The two graphs below show in green the minimum percentage of investments that are aligned with the EU Taxonomy. As there is no appropriate methodology to determine the Taxonomy-alignment of sovereign bonds*, the first graph shows the Taxonomy alignment in relation to all the investments of the financial product including sovereign bonds, while the second graph shows the Taxonomy alignment only in relation to the investments of the financial product other than sovereign bonds.





- * For the purpose of these graphs, 'sovereign bonds' consist of all sovereign exposures
 - What is the minimum share of investments in transitional and enabling activities?

0%.



What is the minimum share of sustainable investments with an environmental objective that are not aligned with the EU Taxonomy?

The Sub-fund intends to make sustainable investments, measured as positive scores via Robeco's SDG Framework. Among those could be investments with environmental objectives that do not qualify as Taxonomy-aligned. The environmental objectives of the Sub-fund are attained by investing in companies that score positively on SDG 12 (Responsible consumption and production), SDG 13 (Climate action), SDG 14 (Life below water), and SDG 15 (Life on land) in Robeco's SDG Framework. While the sum of sustainable investments with an environmental objective and socially sustainable investments always adds up to the Subfund's minimum proportion of 60% sustainable investments, we do not commit to a minimum share of sustainable investments with an environmental objective because the Sub-fund's investment strategy does not have a specific environmental investment objective. Therefore, the minimum share of sustainable investments with an environmental objective is 0%.



What is the minimum share of socially sustainable investments?

The Sub-fund intends to make sustainable investments, measured as positive scores via Robeco's SDG Framework. Among those could be investments with social objectives. The social objectives of the Sub-fund are attained by investing in companies that score positively on SDG 1 (No poverty), SDG 2 (Zero hunger), SDG 3 (Good health and well-being), SDG 4 (Quality education), SDG 5 (Gender equality), SDG 6 (Clear water and sanitation), SDG 7 (Affordable and clean energy), SDG 8 (Decent work and economic growth), SDG 9 (Industry, innovation and infrastructure), SDG 10 (Reduced inequalities), SDG 11 (Sustainable cities and communities), SDG 16 (Peace, justice and strong institutions) and SDG 17 (Partnerships for the goals), in

Enabling activities directly enable other activities to make a substantial contribution to an environmental objective. **Transitional** activities are activities for which low-carbon alternatives are not yet available and among others have greenhouse gas emission levels corresponding to the best performance.

are sustainable investments with an environmental objective that do not take into account the criteria for environmentally sustainable economic activities under the EU Taxonomy.

January 2023 674 / 1075

Robeco's SDG Framework. While the sum of socially sustainable investments and sustainable investments with an environmental objective always adds up to the Sub-fund's minimum proportion of 60% sustainable investments, we do not commit to a minimum share of socially sustainable investments because the Sub-fund's investment strategy does not have a specific socially sustainable investment objective. Therefore, the minimum share of socially sustainable investments is 0%.



What investments are included under "#2 Other", what is their purpose and are there any minimum environmental or social safeguards?

The type of instruments included under "#2 Other" and their purpose are outlined in Annex I of this Prospectus under the header 'Financial instruments and investment restrictions'. Amongst others, the use of cash, cash equivalents and derivatives is included under "#2 Other". The Sub-fund may make use of derivatives for hedging, liquidity and efficient portfolio management as well as investment purposes (in line with the investment policy). Where relevant, minimum environmental or social safeguards apply to the underlying securities.



Reference benchmarks are

indexes to

social

measure whether the financial

product attains the

characteristics that they promote.

environmental or

Is a specific index designated as a reference benchmark to determine whether this financial product is aligned with the environmental and/or social characteristics that it promotes?

Not applicable

How is the reference benchmark continuously aligned with each of the environmental or social characteristics promoted by the financial product?

Not applicable

How is the alignment of the investment strategy with the methodology of the index ensured on a continuous basis?

Not applicable

How does the designated index differ from a relevant broad market index?

Not applicable

Where can the methodology used for the calculation of the designated index be found?

Not applicable



Where can I find more product specific information online?

- More product-specific information can be found on the website:
 - https://www.robeco.com/en/funds/
- Robeco's PAI Statement can be accessed via the following link: https://www.robeco.com/docm/docu-robeco-principal-adverse-impact-statement.pdf
- Robeco's Good Governance test can be accessed via the following link: https://www.robeco.com/docm/docu-robeco-good-governance-policy.pdf

January 2023 675 / 1075

Sustainable investment means an investment in an

economic activity

social objective, provided that the investment does not significantly harm any environmental or social objective and that the investee companies

follow good governance practices.

The **EU Taxonomy** is a classification system laid down in Regulation (EU) 2020/852,

establishing a list of environmentally sustainable

economic activities. That Regulation does not lay down a list of socially sustainable economic activities.

investments with an environmental

Sustainable

that contributes to an environmental or

d) Robeco QI US Conservative Equities

Pre-contractual disclosure for the financial products referred to in Article 8, paragraphs 1, 2 and 2a, of Regulation (EU) 2019/2088 and Article 6, first paragraph, of Regulation (EU) 2020/852

Product name: Robeco QI US Conservative Equities Legal entity identifier: 549300LR60B223QXB617

Environmental and/or social characteristics

Does this financial product have a sustainable investment objective?		
Yes	● ○ 🗶 No	
It will make a minimum of sustainable investments with an environmental objective:% in economic activities that qualify as environmentally sustainable under the EU Taxonomy in economic activities that do not qualify as environmentally sustainable under the EU Taxonomy	 It promotes Environmental/Social (E/S) characteristics and while it does not have as its objective a sustainable investment, it will have a minimum proportion of 50% of sustainable investments with an environmental objective in economic activities that qualify as environmentally sustainable under the EU Taxonomy with an environmental objective in economic activities that do not qualify as environmentally sustainable under the EU Taxonomy with a social objective 	
It will make a minimum of sustainable investments with a social objective:%	It promotes E/S characteristics, but will not make any sustainable investments	

objective might be aligned with the Taxonomy or not.



What environmental and/or social characteristics are promoted by this financial product?

The Sub-fund has the following E/S characteristics:

- 1. The Sub-fund promotes good governance and sustainable corporate practices through proxy voting, which contributes to long-term shareholder value creation. This includes taking an active stance on social and environmental topics through Robeco's proxy voting policy.
- 2. The Sub-fund promotes certain minimum environmental and social safeguards through applying exclusion criteria with regards to products and business practices that Robeco believes are detrimental to society and incompatible with sustainable investment strategies.
- 3. The Sub-fund promotes having a lower environmental footprint than the general market index.
- 4. The Sub-fund promotes adherence to and conducting business activities in accordance with the United Nations Universal Declaration of Human Rights, the International Labor Organization's (ILO) labor

Sustainability indicators measure how the environmental or social characteristics promoted by the financial product are attained.

January 2023 676 / 1075

standards, the United Nations Guiding Principles for Business and Human Rights (UNGPs), the United Nations Global Compact (UNGC) and the OECD Guidelines for Multinational Enterprises, by scrutinizing companies that violate these principles.

5. The Sub-fund's promotes having a weighted average ESG score that is better than that of the general market index.

There is no reference benchmark designated for the purpose of attaining the environmental or social characteristics promoted by the Sub-fund.

What sustainability indicators are used to measure the attainment of each of the environmental or social characteristics promoted by this financial product?

The Sub-fund has the following sustainability indicators:

- 1. The number of holdings and agenda items voted.
- 2. The % of investments in securities that are on Robeco's Exclusion list as result of the application of Robeco's Exclusion policy.
- 3. The Sub-fund's weighted carbon, water and waste footprint score compared to the general market index.
- 4. The number of companies that are in violation of the ILO standards, UNGPs, UNGC or OECD Guidelines for Multinational Enterprises and hence are a part of the Enhanced Engagement program.
- 5. The Sub-fund's weighted average ESG score compared to the general market index.
 - What are the objectives of the sustainable investments that the financial product partially intends to make and how does the sustainable investment contribute to such objectives?

The sustainable investments aim to contribute to the UN Sustainable Development Goals, that have both social and environmental objectives. Robeco uses its proprietary SDG Framework and related SDG scores to determine which issuers constitute a sustainable investment as referred to in art 2(17) SFDR. Positive SDG scores (+1, +2, +3) are regarded as sustainable investments.

How do the sustainable investments that the financial product partially intends to make, not cause significant harm to any environmental or social sustainable investment objective?

The sustainable investments do no significant harm to any environmental or social sustainable investment objective by considering a principal adverse impact and aligning with the OECD Guidelines for Multinational Enterprises and the UN Guiding Principles on Business and Human Rights. In addition, sustainable investments score positively on Robeco's SDG Framework, and therefore do not cause significant harm.

How have the indicators for adverse impacts on sustainability factors been taken into account?

A detailed description of the incorporation of principal adverse impacts is available via Robeco's Principal Adverse Impact Statement published on the Robeco website. In this statement, Robeco sets out its approach to identifying and prioritizing principal adverse impact, and how principal adverse impacts are considered as part of Robeco's investment due diligence process and procedures relating to research and analysis, exclusions and restrictions and/or voting and engagement. For sustainable investments, the PAI indicators have been taken into account by ensuring that the investments do no significant harm to any environmental or social objective. For this purpose, many PAI indicators are either directly or indirectly included in Robeco's SDG Framework to determine whether a company has significant impacts on the SDGs related to the PAI indicators.

— How are the sustainable investments aligned with the OECD Guidelines for Multinational Enterprises and the UN Guiding Principles on Business and Human Rights? Details:

The sustainable investments are aligned with the OECD Guidelines for Multinational Enterprises and the UN Guiding Principles on Business and Human Rights via both Robeco's Exclusion Policy as well as Robeco's SDG Framework.

January 2023 677 / 1075

Robeco's Exclusion Policy includes an explanation of how Robeco acts in accordance with the International Labor Organization (ILO) standards, United Nations Guiding Principles (UNGPs), United Nations Global Compact (UNGC) Principles and the Organization for Economic Co-operation and Development (OECD) Guidelines for Multinational Enterprises and is guided by these international treaties to assess the behavior of companies. Robeco continuously screens its investments for breaches of these principles. In case of a breach, the company will be excluded or engaged with, and is not considered a sustainable investment. Robeco's SDG Framework screens for breaches on these principles in the final step of the framework. In this step, Robeco checks whether the company concerned has been involved in any controversies. Involvement in any controversy will result in a negative SDG score for the company, meaning it is not a sustainable investment.

The EU Taxonomy sets out a "do not significant harm" principle by which Taxonomy-aligned investments should not significantly harm EU Taxonomy objectives and is accompanied by specific EU criteria.

The "do no significant harm" principle applies only to those investments underlying the financial product that take into account the EU criteria for environmentally sustainable economic activities. The investments underlying the remaining portion of this financial product do not take into account the EU criteria for environmentally sustainable economic activities.

Any other sustainable investments must also not significantly harm any environmental or social objectives.



Does this financial product consider principal adverse impacts on sustainability factors?

× Yes,	
--------	--

The Sub-fund considers principal adverse impacts on sustainability factors as referred to in Annex I of the SFDR Delegated Act.

Pre-investment, the following principal adverse impacts on sustainability factors are considered:

- o Via the applied normative and activity-based exclusions, the following PAIs are considered:
- Exposure to companies active in the fossil fuel sector (PAI 4, Table 1)
- Violations of the UN Global Compact Principles and Organisation for Economic Cooperation and Development (OECD) Guidelines for Multinational Enterprises (PAI 10, Table 1)
- Activities negatively affecting biodiversity-sensitive areas (PAI 7, Table 1). The consideration of this
 PAI is currently restricted to applying exclusions to palm oil producing companies and for any
 breaches to the UNGC, UNGP and OECD Guidelines for Multinational Enterprises in relation to
 biodiversity.
- Exposure to controversial weapons (anti-personnel mines, cluster munitions, chemical weapons (PAI 14, Table 1)
- o Via the environmental footprint performance targets of the Sub-Fund, the following PAIs are considered:
- Carbon footprint (PAI 2, Table 1)
- Water and waste indicators (PAI 7-9, Table 1). Robeco will use on water and waste footprint until data quality and coverage of the PAIs will improve.

Post-investment, the following principal adverse impacts on sustainability factors are taken into account:

• Via the application of the voting policy, the following PAIs are considered:

Principal adverse impacts are the most significant negative impacts of investment decisions on sustainability factors relating to environmental, social and employee matters, respect for human rights, anticorruption and antibribery matters.

January 2023 678 / 1075

- All indicators related to GHG emissions (PAI 1-6, Table 1)
- Indicators in related to social and employee matters (PAI 10-13, Table 1; PAI 5-8, Table 3)
- o Via Robeco's entity engagement program, the following PAIs are considered:
- All indicators related to Climate and other environment-related indicators (PAI 1-9, Table 1)
- Violations of the UN Global Compact Principles and Organisation for Economic Cooperation and Development (OECD) Guidelines for Multinational Enterprises (PAI 10, Table 1)
- In addition, based on a yearly review of Robeco's performance on all mandatory and selected voluntary indicators, holdings of the Sub-fund that cause adverse impact might be selected for engagement.

More information is available via Robeco's Principal Adverse Impact Statement, published on Robeco's website. The Sub-fund will periodically report how it has considered the principal adverse impacts of its investments in the Company's annual report, which will be made available each year on or before 30 April at the Sub-fund page highlighted in final section of this document.





What investment strategy does this financial product follow?

Robeco QI US Conservative Equities is an actively managed fund that invests in low-volatility stocks in North-American countries. The selection of these stocks is based on a quantitative model as described in the Investment policy strategy paragraph in Appendix I of this Prospectus. Conservative refers to the focus on equities that show a lower expected volatility than average global equity.

The strategy integrates sustainability indicators on a continuous basis as part of the stock selection process. Amongst others, the Sub-fund applies norms-based and activity-based exclusions, Robeco's good governance policy and considers Principal Adverse Impacts in the investment process.

What are the binding elements of the investment strategy used to select the investments to attain each of the environmental or social characteristics promoted by this financial product?

The Sub-fund has the following binding elements:

- 1. All equity holdings have a granted right to vote and Robeco exerts that right by voting according to Robeco's Proxy Voting Policy, unless impediments occur (e.g. share blocking). Robeco's Proxy Voting Policy can be found at https://www.robeco.com/docm/docu-robeco-stewardship-policy.pdf
- 2. The Sub-fund's portfolio complies with Robeco's Exclusion Policy (https://www.robeco.com/docm/docu-exclusion-policy.pdf), that is based on exclusion criteria with regards to products and business practices that Robeco believes are detrimental to society and incompatible with sustainable investment strategies. This means that the Sub-fund has 0% exposure to excluded securities, taking into account a grace period. Information with regards to the effects of the exclusions on the Sub-fund's universe can be found at https://www.robeco.com/docm/docu-exclusion-list.pdf
- 3. The Sub-fund's weighted carbon, water and waste footprint score is a better than that of the general market index.
- 4. The Sub-fund scrutinizes investment in companies that are in breach of the ILO standards, UNGPs, UNGC or OECD Guidelines for Multinational Enterprises. If a company in the portfolio breaches one of the international guidelines during the investment period, the company will become part of the Enhanced Engagement program. When engagement is deemed highly unlikely to succeed, the company might be excluded directly.
- 5. The Sub-fund's weighted average ESG score is better than that of the general market index.
 - What is the committed minimum rate to reduce the scope of the investments considered prior to the application of that investment strategy?

The investment strategy guides investment decisions based on factors such as investment objectives and risk tolerance.

January 2023 679 / 1075

of the investment strategy.

Good governance practices include sound management structures, employee relations, remuneration of staff and tax compliance.

Asset allocation

describes the

investments in specific assets.

share of

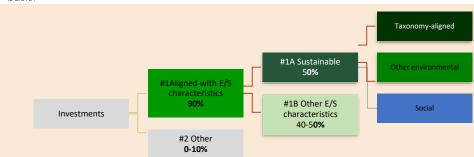
What is the policy to assess good governance practices of the investee companies?

The Sub-Fund does not commit to a minimum rate to reduce the scope of investments prior to the application

Robeco has a Good Governance policy to assess governance practices of companies. The policy describes how Robeco determines if and when a company does not follow good governance practices and is therefore excluded from the initial investment universe for Article 8 and 9 products. Robeco's Good Governance policy applies to the Sub-fund and tests on a set of governance criteria that reflect widely recognized industry-established norms and include topics as employee relations, management structure, tax compliance and remuneration. A link to the good governance test is made available in the final section of this document.

What is the asset allocation planned for this financial product?

At least 90% of the investments are aligned with the E/S characteristics of the Sub-fund. The Sub-fund plans to make a minimum of 50% sustainable investments, measured by positive scores via Robeco's SDG Framework. The investments in the category Other, estimated between 0-10%, are mostly in cash and cash equivalents. The planned asset allocation is monitored continuously, and evaluated on a yearly basis.



#1 Aligned with E/S characteristics includes the investments of the financial product used to attain the environmental or social characteristics promoted by the financial product.

#20ther includes the remaining investments of the financial product which are neither aligned with the environmental or social characteristics, nor are qualified as sustainable investments.

The category #1 Aligned with E/S characteristics covers:

- The sub-category **#1A Sustainable** covers sustainable investments with environmental or social objectives.
- The sub-category **#1B Other E/S characteristics** covers investments aligned with the environmental or social characteristics that do not qualify as sustainable investments.

How does the use of derivatives attain the environmental or social characteristics promoted by the financial product?

The Sub-fund does not make use of derivatives to attain the environmental or social characteristics promoted by the financial product. The Sub-fund may make use of derivatives for both hedging, liquidity and efficient portfolio management as well as investment purposes. Exchange traded and over-the-counter derivatives are permitted, including but not limited to futures, swaps, options and currency forwards. Whilst the Subfund may use derivatives both for investment purposes as well as for hedging and efficient portfolio management, it does not utilize derivatives for such purposes outside the intended share of investments allocated to the 'Other' category.

In case the Sub-fund uses derivatives, the underlying shall comply with the investment policy. Where relevant, minimum environmental or social safeguards are taken into account.



To what minimum extent are sustainable investments with an environmental objective aligned with the EU Taxonomy?

Taxonomy-aligned activities are expressed as a share of:

- turnover
 reflecting the
 share of revenue
 from green
 activities of
 investee
 companies
- capital
 expenditure
 (CapEx) showing
 the green
 investments made
 by investee
 companies, e.g. for
 a transition to a
 green economy.
- operational expenditure (OpEx) reflecting green operational activities of investee companies.

January 2023 680 / 1075

Enabling activities directly enable other activities to make a substantial contribution to an environmental objective. **Transitional** activities are activities for which low-carbon alternatives are not yet available and among others have greenhouse gas emission levels corresponding to the best


performance.

are
sustainable
investments with an
environmental
objective that do
not take into
account the criteria
for environmentally
sustainable
economic activities
under the EU
Taxonomy.

0%. The Sub-fund does not intend to make Taxonomy-aligned investments. It cannot be excluded that among the Sub-fund's holdings certain investments are Taxonomy aligned. The Sub-fund will report on Taxonomy-aligned investment in the periodic disclosures. In the future, once data-availability in relation to the EU Taxonomy will improve, Robeco might consider setting a target based on turnover or CAPEX. Robeco currently relies on third-party data, including data in relation to companies that do not disclose on the EU Taxonomy alignment of their activities. EU Taxonomy-alignment data is not yet subject to a review by third parties. The Sub-fund only makes investments in equity and therefore it does not have sovereign exposures. The expected level of alignment with and without sovereign bonds is the same.

The two graphs below show in green the minimum percentage of investments that are aligned with the EU Taxonomy. As there is no appropriate methodology to determine the Taxonomy-alignment of sovereign bonds*, the first graph shows the Taxonomy alignment in relation to all the investments of the financial product including sovereign bonds, while the second graph shows the Taxonomy alignment only in relation to the investments of the financial product other than sovereign bonds.





- * For the purpose of these graphs, 'sovereign bonds' consist of all sovereign exposures
 - What is the minimum share of investments in transitional and enabling activities?

0%.



What is the minimum share of sustainable investments with an environmental objective that are not aligned with the EU Taxonomy?

The Sub-fund intends to make sustainable investments, measured as positive scores via Robeco's SDG Framework. Among those could be investments with environmental objectives that do not qualify as Taxonomy-aligned. The environmental objectives of the Sub-fund are attained by investing in companies that score positively on SDG 12 (Responsible consumption and production), SDG 13 (Climate action), SDG 14 (Life below water), and SDG 15 (Life on land) in Robeco's SDG Framework. While the sum of sustainable investments with an environmental objective and socially sustainable investments always adds up to the Subfund's minimum proportion of 50% sustainable investments, we do not commit to a minimum share of sustainable investments with an environmental objective because the Sub-fund's investment strategy does not have a specific environmental investment objective. Therefore, the minimum share of sustainable investments with an environmental objective is 0%.



What is the minimum share of socially sustainable investments?

The Sub-fund intends to make sustainable investments, measured as positive scores via Robeco's SDG Framework. Among those could be investments with social objectives. The social objectives of the Sub-fund are attained by investing in companies that score positively on SDG 1 (No poverty), SDG 2 (Zero hunger), SDG 3 (Good health and well-being), SDG 4 (Quality education), SDG 5 (Gender equality), SDG 6 (Clear water and sanitation), SDG 7 (Affordable and clean energy), SDG 8 (Decent work and economic growth), SDG 9 (Industry, innovation and infrastructure), SDG 10 (Reduced inequalities), SDG 11 (Sustainable cities and communities), SDG 16 (Peace, justice and strong institutions) and SDG 17 (Partnerships for the goals), in Robeco's SDG Framework. While the sum of socially sustainable investments and sustainable investments with an environmental objective always adds up to the Sub-fund's minimum proportion of 50% sustainable investments, we do not commit to a minimum share of socially sustainable investments because the Sub-

January 2023 681 / 1075

fund's investment strategy does not have a specific socially sustainable investment objective. Therefore, the minimum share of socially sustainable investments is 0%.



What investments are included under "#2 Other", what is their purpose and are there any minimum environmental or social safeguards?

The type of instruments included under "#2 Other" and their purpose are outlined in Annex I of this Prospectus under the header 'Financial instruments and investment restrictions'. Amongst others, the use of cash, cash equivalents and derivatives is included under "#2 Other". The Sub-fund may make use of derivatives for hedging, liquidity and efficient portfolio management as well as investment purposes (in line with the investment policy). Where relevant, minimum environmental or social safeguards apply to the underlying securities.



Reference

indexes to

the financial product attains the

social

benchmarks are

measure whether

environmental or

characteristics that

they promote.

Is a specific index designated as a reference benchmark to determine whether this financial product is aligned with the environmental and/or social characteristics that it promotes?

Not applicable

How is the reference benchmark continuously aligned with each of the environmental or social characteristics promoted by the financial product?

Not applicable

How is the alignment of the investment strategy with the methodology of the index ensured on a continuous basis?

Not applicable

How does the designated index differ from a relevant broad market index?

Not applicable

Where can the methodology used for the calculation of the designated index be found?

Not applicable



Where can I find more product specific information online?

- More product-specific information can be found on the website: https://www.robeco.com/en/funds/
- Robeco's PAI Statement can be accessed via the following link: https://www.robeco.com/docm/docu-robeco-principal-adverse-impact-statement.pdf
- Robeco's Good Governance test can be accessed via the following link: https://www.robeco.com/docm/docu-robeco-good-governance-policy.pdf

January 2023 682 / 1075

e) Robeco BP US Premium Equities

Pre-contractual disclosure for the financial products referred to in Article 8, paragraphs 1, 2 and 2a, of Regulation (EU) 2019/2088 and Article 6, first paragraph, of Regulation (EU) 2020/852

Product name: Robeco BP US Premium Equities Legal entity identifier: 213800NHT998V29TM914

Environmental and/or social characteristics

Does this financial product have a sustainable investment objective?			
Yes	• No		
It will make a minimum of sustainable investments with an environmental objective:% in economic activities that qualify as environmentally sustainable under the EU Taxonomy in economic activities that do not qualify as environmentally sustainable under the EU Taxonomy	It promotes Environmental/Social (E/S) characteristics and while it does not have as its objective a sustainable investment, it will have a minimum proportion of 40% of sustainable investments with an environmental objective in economic activities that qualify as environmentally sustainable under the EU Taxonomy with an environmental objective in economic activities that do not qualify as environmentally sustainable under the EU Taxonomy with a social objective		
It will make a minimum of sustainable investments with a social objective:%	It promotes E/S characteristics, but will not make any sustainable investments		

economic activity that contributes to an environmental or social objective, provided that the investment does not significantly harm any environmental or social objective and that the investee companies follow good governance practices. The **EU Taxonomy** is a classification

Sustainable investment means
an investment in an

system laid down in Regulation (EU) 2020/852, establishing a list of environmentally sustainable economic activities. That Regulation does not lay down a list of socially sustainable economic activities. Sustainable investments with an environmental objective might be

aligned with the Taxonomy or not.



Sustainability indicators measure how the environmental or social characteristics promoted by the financial product are attained.

What environmental and/or social characteristics are promoted by this financial product?

The Sub-fund has the following E/S characteristics:

- 1. The Sub-fund promotes certain minimum environmental and social standards and therefore applies exclusion criteria with regards to products and business practices that Robeco believes are detrimental to society and incompatible with sustainable investment strategies.
- 2. The Sub-fund promotes adherence to and conducting business activities in accordance with the United Nations Universal Declaration of Human Rights, the International Labor Organization's (ILO) labor standards, the United Nations Guiding Principles for Business and Human Rights (UNGPs), the United Nations Global Compact (UNGC) and the OECD Guidelines for Multinational Enterprises, by scrutinizing companies that violate these principles.

January 2023 683 / 1075



- 3. The Sub-fund promotes good governance and sustainable corporate practices through proxy voting, which contributes to long-term shareholder value creation. This includes taking an active stance on social and environmental topics through Robeco's proxy voting policy.
- 4. The Sub-fund limits investing in companies with an elevated sustainability risk based on ESG risk scores whereas all such investments require separate approval of a dedicated committee that oversees that all investments are substantiated and eligible based on a fundamental review on the sustainability risk.
- 5. The Sub-fund promotes having a lower carbon footprint than the general market index.

There is no reference benchmark designated for the purpose of attaining the environmental or social characteristics promoted by the Sub-fund.

What sustainability indicators are used to measure the attainment of each of the environmental or social characteristics promoted by this financial product?

- 1. The % of investments in securities that are on Robeco's Exclusion list as result of the application of Robeco's Exclusion policy.
- 2. The number of companies that are in violation of the ILO standards, UNGPs, UNGC or OECD Guidelines for Multinational Enterprises and hence are a part of the Enhanced Engagement program.
- 3. The number of holdings and agenda items voted.
- 4. The % of holdings with an elevated sustainability risk profile.
- 5. The weighted carbon footprint score of the Sub-fund compared to the general market index.
 - What are the objectives of the sustainable investments that the financial product partially intends to make and how does the sustainable investment contribute to such objectives?

The sustainable investments aim to contribute to the UN Sustainable Development Goals, that have both social and environmental objectives. Robeco uses its proprietary SDG Framework and related SDG scores to determine which issuers constitute a sustainable investment as referred to in art 2(17) SFDR. Positive SDG scores (+1, +2, +3) are regarded as sustainable investments.

How do the sustainable investments that the financial product partially intends to make, not cause significant harm to any environmental or social sustainable investment objective?

The sustainable investments do no significant harm to any environmental or social sustainable investment objective by considering a principal adverse impact and aligning with the OECD Guidelines for Multinational Enterprises and the UN Guiding Principles on Business and Human Rights. In addition, sustainable investments score positively on Robeco's SDG Framework, and therefore do not cause significant harm.

How have the indicators for adverse impacts on sustainability factors been taken into account?

A detailed description of the incorporation of principal adverse impacts is available via Robeco's Principal Adverse Impact Statement published on the Robeco website. In this statement, Robeco sets out its approach to identifying and prioritizing principal adverse impact, and how principal adverse impacts are considered as part of Robeco's investment due diligence process and procedures relating to research and analysis, exclusions and restrictions and/or voting and engagement. For sustainable investments, the PAI indicators have been taken into account by ensuring that the investments do no significant harm to any environmental or social objective. For this purpose, many PAI indicators are either directly or indirectly included in Robeco's SDG Framework to determine whether a company has significant impacts on the SDGs related to the PAI indicators.

How are the sustainable investments aligned with the OECD Guidelines for Multinational Enterprises and the UN Guiding Principles on Business and Human Rights? Details:

January 2023 684 / 1075

The sustainable investments are aligned with the OECD Guidelines for Multinational Enterprises and the UN Guiding Principles on Business and Human Rights via both Robeco's Exclusion Policy and Robeco's SDG Framework.

Robeco's Exclusion Policy includes an explanation of how Robeco acts in accordance with the International Labor Organization (ILO) standards, United Nations Guiding Principles (UNGPs), United Nations Global Compact (UNGC) Principles and the Organization for Economic Co-operation and Development (OECD) Guidelines for Multinational Enterprises and is guided by these international treaties to assess the behavior of companies. Robeco continuously screens its investments for breaches of these principles. In case of a breach, the company will be excluded or engaged with, and is not considered a sustainable investment. Robeco's SDG Framework screens for breaches on these principles in the final step of the framework. In this step, Robeco checks whether the company concerned has been involved in any controversies. Involvement in any controversy will result in a negative SDG score for the company, meaning it is not a sustainable investment.

The EU Taxonomy sets out a "do not significant harm" principle by which Taxonomy-aligned investments should not significantly harm EU Taxonomy objectives and is accompanied by specific EU criteria.

The "do no significant harm" principle applies only to those investments underlying the financial product that take into account the EU criteria for environmentally sustainable economic activities. The investments underlying the remaining portion of this financial product do not take into account the EU criteria for environmentally sustainable economic activities.

Any other sustainable investments must also not significantly harm any environmental or social objectives.



Does this financial product consider principal adverse impacts on sustainability factors?

×

Yes,

The Sub-fund considers principal adverse impacts on sustainability factors as referred to in Annex I of the SFDR Delegated Act.

Pre-investment, the following principal adverse impacts on sustainability factors are considered:

- o Via the applied normative and activity-based exclusions, the following PAIs are considered:
- Exposure to companies active in the fossil fuel sector (PAI 4, Table 1)
- Violations of the UN Global Compact Principles and Organisation for Economic Cooperation and Development (OECD) Guidelines for Multinational Enterprises (PAI 10, Table 1)
- Activities negatively affecting biodiversity-sensitive areas (PAI 7, Table 1). The consideration of this
 PAI is currently restricted to applying exclusions to palm oil producing companies and for any
 breaches to the UNGC, UNGP and OECD Guidelines for Multinational Enterprises in relation to
 biodiversity.
- Exposure to controversial weapons (anti-personnel mines, cluster munitions, chemical weapons (PAI 14, Table 1)
- Via the ESG integration process, as part of the investment due diligence policies and procedures, the following PAIs are considered:

Principal adverse impacts are the most significant negative impacts of investment decisions on sustainability factors relating to environmental, social and employee matters, respect for human rights, anticorruption and antibribery matters.

January 2023 685 / 1075

- All indicators related to GHG emissions, as part of the required Climate Risk analysis (PAI 1-6, Table 1, PAI 4, Table 2)
- Biodiversity, water and waste indicators (PAI 7-9, Table 1)
- Board gender diversity (PAI 13, Table 1)

Post-investment, the following principal adverse impacts on sustainability factors are taken into account:

- o Via the application of the voting policy, the following PAIs are considered:
- All indicators related to GHG emissions (PAI 1-6, Table 1)
- Indicators related to social and employee matters (PAI 10-13, Table 1; PAI 5-8, Table 3)
- Via Robeco's entity engagement program, the following PAIs are considered:
- All indicators related to Climate and other environment-related indicators (PAI 1-9, Table 1)
- Violations of the UN Global Compact Principles and Organisation for Economic Cooperation and Development (OECD) Guidelines for Multinational Enterprises (PAI 10, Table 1). On an ongoing basis, the investment universe is scanned for controversial behavior in relation to the aforementioned principles and guidelines.
- In addition, based on a yearly review of Robeco's performance on all mandatory and selected voluntary indicators, holdings of the Sub-fund that cause adverse impact might be selected for engagement.

More information is available via Robeco's Principal Adverse Impact Statement, published on Robeco's website. The Sub-fund will periodically report how it has considered the principal adverse impacts of its investments in the Company's annual report, which will be made available each year on or before 30 April at the Sub-fund page highlighted in final section of this document.





What investment strategy does this financial product follow?

Robeco BP US Premium Equities is an actively managed fund that invests in stocks in the United States. The selection of these stocks is based on fundamental analysis as described in the Investment policy strategy paragraph in Appendix I of this Prospectus. The strategy integrates sustainability indicators on a continuous basis as part of the stock selection process. Amongst others, the Sub-fund applies norms-based and activity-based exclusions, Robeco's good governance policy and considers Principal Adverse Impacts in the investment process.

What are the binding elements of the investment strategy used to select the investments to attain each of the environmental or social characteristics promoted by this financial product?

The Sub-fund has the following binding elements:

- 1. The Sub-fund's portfolio complies with Robeco's Exclusion Policy (https://www.robeco.com/docm/docu-exclusion-policy.pdf), that is based on exclusion criteria with regards to products and business practices that Robeco believes are detrimental to society and incompatible with sustainable investment strategies. This means that the Sub-fund has 0% exposure to excluded securities, taking into account a grace period. Information with regards to the effects of the exclusions on the Sub-fund's universe can be found at https://www.robeco.com/docm/docu-exclusion-list.pdf
- The Sub-fund scrutinizes investment in companies that are in breach of the ILO standards, UNGPs, UNGC or OECD Guidelines for Multinational Enterprises. If a company in the portfolio breaches one of the international guidelines during the investment period, the company will become part of the Enhanced Engagement program.
- 3. All equity holdings have a granted right to vote and Robeco exerts that right by voting according to Robeco's Proxy Voting Policy, unless impediments occur (e.g. share blocking). Robeco's Proxy

The investment strategy guides investment decisions based on factors such as investment objectives and risk tolerance.

January 2023 686 / 1075

Voting Policy can be found at https://www.robeco.com/docm/docu-robeco-stewardship-policy.pdf.

- 4. Investments with an elevated sustainability risk are defined by Robeco as companies with an ESG Risk Rating of 40 and higher. The Sub-fund is limited to a maximum exposure of 3% to investments with an elevated sustainability risk, based on the market weight in the portfolio taking into account regional differences and benchmark. Each investment with an ESG Risk rating of higher than 40 requires separate approval by a dedicated committee of SI specialists, compliance and risk management that oversees the bottom-up sustainability analysis.
- 5. The Sub-fund's weighted carbon footprint score is better than that of the general market index.
 - What is the committed minimum rate to reduce the scope of the investments considered prior to the application of that investment strategy?

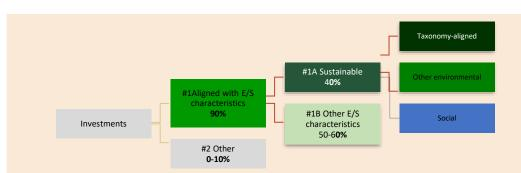
The Sub-Fund does not commit to a minimum rate to reduce the scope of investments prior to the application of the investment strategy.

What is the policy to assess good governance practices of the investee companies?

Robeco has a Good Governance policy to assess governance practices of companies. The policy describes how Robeco determines if and when a company does not follow good governance practices and is therefore excluded from the initial investment universe for Article 8 and 9 products. Robeco's Good Governance policy applies to the Sub-fund and tests on a set of governance criteria that reflect widely recognized industry- established norms and include topics as employee relations, management structure, tax compliance and remuneration. A link to the good governance test is made available in the final section of this document.

What is the asset allocation planned for this financial product?

At least 90% of the investments are aligned with the E/S characteristics of the Sub-fund. The Sub-fund plans to make a minimum of 40% sustainable investments, measured by positive scores via Robeco's SDG Framework. The investments in the category Other, estimated between 0-10%, are mostly in cash and cash equivalents. The planned asset allocation is monitored continuously, and evaluated on a yearly basis.



#1 Aligned with E/S characteristics includes the investments of the financial product used to attain the environmental or social characteristics promoted by the financial product.

#20ther includes the remaining investments of the financial product which are neither aligned with the environmental or social characteristics, nor are qualified as sustainable investments.

The category #1 Aligned with E/S characteristics covers:

- The sub-category **#1A Sustainable** covers sustainable investments with environmental or social objectives.
- The sub-category **#1B Other E/S characteristics** covers investments aligned with the environmental or social characteristics that do not qualify as sustainable investments.

Good governance practices include sound management structures, employee relations, remuneration of staff and tax compliance.



Asset allocation describes the share of investments in specific assets.

January 2023 687 / 1075

Taxonomy-aligned activities are expressed as a share of:

- turnover
 reflecting the
 share of revenue
 from green
 activities of
 investee
 companies
- expenditure
 (CapEx) showing
 the green
 investments made
 by investee
 companies, e.g. for
 a transition to a
 green economy.
- operational expenditure (OpEx) reflecting green operational activities of investee companies.

Enabling activities directly enable other activities to make a substantial contribution to an environmental objective. **Transitional** activities are activities for which low-carbon alternatives are not yet available and among others have greenhouse gas emission levels corresponding to the best performance.

How does the use of derivatives attain the environmental or social characteristics promoted by the financial product?

The Sub-fund does not make use of derivatives to attain the environmental or social characteristics promoted by the financial product. The Sub-fund may make use of derivatives for both hedging, liquidity and efficient portfolio management as well as investment purposes. Exchange traded and over-the-counter derivatives are permitted, including but not limited to futures, swaps, options and currency forwards. Whilst the Subfund may use derivatives both for investment purposes as well as for hedging and efficient portfolio management, it does not utilize derivatives for such purposes outside the intended share of investments allocated to the 'Other' category.




To what minimum extent are sustainable investments with an environmental objective aligned with the EU Taxonomy?

O%. The Sub-fund does not intend to make Taxonomy-aligned investments. It cannot be excluded that among the Sub-fund's holdings certain investments are Taxonomy aligned. The Sub-fund will report on Taxonomy-aligned investment in the periodic disclosures. In the future, once data-availability in relation to the EU Taxonomy will improve, Robeco might consider setting a target based on turnover or CAPEX. Robeco currently relies on third-party data, including data in relation to companies that do not disclose on the EU Taxonomy alignment of their activities. EU Taxonomy-alignment data is not yet subject to a review by third parties. The Sub-fund only makes investments in equity and therefore it does not have sovereign exposures. The expected level of alignment with and without sovereign bonds is the same.

The two graphs below show in green the minimum percentage of investments that are aligned with the EU Taxonomy. As there is no appropriate methodology to determine the Taxonomy-alignment of sovereign bonds*, the first graph shows the Taxonomy alignment in relation to all the investments of the financial product including sovereign bonds, while the second graph shows the Taxonomy alignment only in relation to the investments of the financial product other than sovereign bonds.





- * For the purpose of these graphs, 'sovereign bonds' consist of all sovereign exposures
 - What is the minimum share of investments in transitional and enabling activities?

0%.



What is the minimum share of sustainable investments with an environmental objective that are not aligned with the EU Taxonomy?

The Sub-fund intends to make sustainable investments, measured as positive scores via Robeco's SDG Framework. Among those could be investments with environmental objectives that do not qualify as Taxonomy-aligned. The environmental objectives of the Sub-fund are attained by investing in companies that score positively on SDG 12 (Responsible consumption and production), SDG 13 (Climate action), SDG 14 (Life below water), and SDG 15 (Life on land) in Robeco's SDG Framework. While the sum of sustainable investments with an environmental objective and socially sustainable investments always adds up to the Subfund's minimum proportion of 40% sustainable investments, we do not commit to a minimum share of sustainable investments with an environmental objective because the Sub-fund's investment strategy does not have a specific environmental investment objective. Therefore, the minimum share of sustainable investments with an environmental objective is 0%.

January 2023 688 / 1075



What is the minimum share of socially sustainable investments?

are
sustainable
investments with an
environmental
objective that do
not take into
account the criteria
for environmentally
sustainable
economic activities
under the EU

Taxonomy.

The Sub-fund intends to make sustainable investments, measured as positive scores via Robeco's SDG Framework. Among those could be investments with social objectives. The social objectives of the Sub-fund are attained by investing in companies that score positively on SDG 1 (No poverty), SDG 2 (Zero hunger), SDG 3 (Good health and well-being), SDG 4 (Quality education), SDG 5 (Gender equality), SDG 6 (Clear water and sanitation), SDG 7 (Affordable and clean energy), SDG 8 (Decent work and economic growth), SDG 9 (Industry, innovation and infrastructure), SDG 10 (Reduced inequalities), SDG 11 (Sustainable cities and communities), SDG 16 (Peace, justice and strong institutions) and SDG 17 (Partnerships for the goals), in Robeco's SDG Framework. While the sum of socially sustainable investments and sustainable investments with an environmental objective always adds up to the Sub-fund's minimum proportion of 40% sustainable investments, we do not commit to a minimum share of socially sustainable investment objective. Therefore, the minimum share of socially sustainable investment objective. Therefore, the minimum share of socially sustainable investments is 0%.



What investments are included under "#2 Other", what is their purpose and are there any minimum environmental or social safeguards?

The type of instruments included under "#2 Other" and their purpose are outlined in Annex I of this Prospectus under the header 'Financial instruments and investment restrictions'. Amongst others, the use of cash, cash equivalents and derivatives is included under "#2 Other". The Sub-fund may make use of derivatives for hedging, liquidity and efficient portfolio management as well as investment purposes (in line with the investment policy). Where relevant, minimum environmental or social safeguards apply to the underlying securities.



Is a specific index designated as a reference benchmark to determine whether this financial product is aligned with the environmental and/or social characteristics that it promotes?

Not applicable

How is the reference benchmark continuously aligned with each of the environmental or social characteristics promoted by the financial product?

Not applicable

How is the alignment of the investment strategy with the methodology of the index ensured on a continuous basis?

Not applicable

How does the designated index differ from a relevant broad market index?

Not applicable

Where can the methodology used for the calculation of the designated index be found?

Not applicable

Reference benchmarks are indexes to measure whether the financial product attains the environmental or social characteristics that they promote.

January 2023 689 / 1075





Where can I find more product specific information online?

- More product-specific information can be found on the website: https://www.robeco.com/en/funds/
- Robeco's PAI Statement can be accessed via the following link: https://www.robeco.com/docm/docu-robeco-principal-adverse-impact-statement.pdf
- Robeco's Good Governance test can be accessed via the following link: https://www.robeco.com/docm/docu-robeco-good-governance-policy.pdf

January 2023 690 / 1075

Sustainable investment means an investment in an

economic activity

social objective, provided that the investment does not significantly harm any environmental or social objective and that the investee companies

follow good governance practices.

The **EU Taxonomy** is a classification system laid down in Regulation (EU) 2020/852,

establishing a list of environmentally sustainable

economic activities. That Regulation does not lay down a list of socially sustainable economic activities.

investments with an environmental objective might be aligned with the Taxonomy or not.

Sustainable

that contributes to an environmental or

f) Robeco Chinese Equities

Pre-contractual disclosure for the financial products referred to in Article 8, paragraphs 1, 2 and 2a, of Regulation (EU) 2019/2088 and Article 6, first paragraph, of Regulation (EU) 2020/852

Product name: Robeco Chinese Equities
Legal entity identifier: 213800TJUGS6VH4REL60

Environmental and/or social characteristics

Does this financial product have a sustainable investment objective?		
Yes	● ○ 🗶 No	
It will make a minimum of sustainable investments with an environmental objective:% in economic activities that qualify as environmentally sustainable under the EU Taxonomy in economic activities that do not qualify as environmentally sustainable under the EU Taxonomy	 It promotes Environmental/Social (E/S) characteristics and while it does not have as its objective a sustainable investment, it will have a minimum proportion of 60% of sustainable investments with an environmental objective in economic activities that qualify as environmentally sustainable under the EU Taxonomy with an environmental objective in economic activities that do not qualify as environmentally sustainable under the EU Taxonomy with a social objective 	
It will make a minimum of sustainable investments with a social objective:%	It promotes E/S characteristics, but will not make any sustainable investments	

Sustainability indicators measure how the environmental or social characteristics promoted by the financial product are attained.

What environmental and/or social characteristics are promoted by this financial product?

The Sub-fund has the following E/S characteristics:

- 1. The Sub-fund promotes certain minimum environmental and social safeguards through applying exclusion criteria with regards to products and business practices that Robeco believes are detrimental to society and incompatible with sustainable investment strategies.
- 2. The Sub-fund promotes adherence to and conducting business activities in accordance with the United Nations Universal Declaration of Human Rights, the International Labor Organization's (ILO) labor standards, the United Nations Guiding Principles for Business and Human Rights (UNGPs), the United Nations Global Compact (UNGC) and the OECD Guidelines for Multinational Enterprises, by scrutinizing companies that violate these principles.

January 2023 691 / 1075

- 3. The Sub-fund promotes good governance and sustainable corporate practices through proxy voting, which contributes to long-term shareholder value creation. This includes taking an active stance on social and environmental topics through Robeco's proxy voting policy.
- 4. The Sub-fund limits investing in companies with an elevated sustainability risk based on ESG risk scores whereas all such investments require separate approval of a dedicated committee that oversees that all investments are substantiated and eligible based on a fundamental review on the sustainability risk.

There is no reference benchmark designated for the purpose of attaining the environmental or social characteristics promoted by the Sub-fund.

What sustainability indicators are used to measure the attainment of each of the environmental or social characteristics promoted by this financial product?

The Sub-fund has the following sustainability indicators:

- 1. The % of investments in securities that are on Robeco's Exclusion list as result of the application of Robeco's Exclusion policy.
- 2. The number of companies that are in violation of the ILO standards, UNGPs, UNGC or OECD Guidelines for Multinational Enterprises and hence are a part of the Enhanced Engagement program.
- 3. The number of holdings and agenda items voted.
- 4. The % of holdings with an elevated sustainability risk profile.
 - What are the objectives of the sustainable investments that the financial product partially intends to make and how does the sustainable investment contribute to such objectives?

The sustainable investments aim to contribute to the UN Sustainable Development Goals, that have both social and environmental objectives. Robeco uses its proprietary SDG Framework and related SDG scores to determine which issuers constitute a sustainable investment as referred to in art 2(17) SFDR. Positive SDG scores (+1, +2, +3) are regarded as sustainable investments.

How do the sustainable investments that the financial product partially intends to make, not cause significant harm to any environmental or social sustainable investment objective?

The sustainable investments do no significant harm to any environmental or social sustainable investment objective by considering a principal adverse impact and aligning with the OECD Guidelines for Multinational Enterprises and the UN Guiding Principles on Business and Human Rights. In addition, sustainable investments score positively on Robeco's SDG Framework, and therefore do not cause significant harm.

How have the indicators for adverse impacts on sustainability factors been taken into account?

A detailed description of the incorporation of principal adverse impacts is available via Robeco's Principal Adverse Impact Statement published on the Robeco website. In this statement, Robeco sets out its approach to identifying and prioritizing principal adverse impact, and how principal adverse impacts are considered as part of Robeco's investment due diligence process and procedures relating to research and analysis, exclusions and restrictions and/or voting and engagement. For sustainable investments, the PAI indicators have been taken into account by ensuring that the investments do no significant harm to any environmental or social objective. For this purpose, many PAI indicators are either directly or indirectly included in Robeco's SDG Framework to determine whether a company has significant impacts on the SDGs related to the PAI indicators.

 How are the sustainable investments aligned with the OECD Guidelines for Multinational Enterprises and the UN Guiding Principles on Business and Human Rights? Details:

Principal adverse impacts are the most significant negative impacts of investment decisions on sustainability factors relating to environmental, social and employee matters, respect for human rights, anticorruption and antibribery matters.

January 2023 692 / 1075

The sustainable investments are aligned with the OECD Guidelines for Multinational Enterprises and the UN Guiding Principles on Business and Human Rights via both Robeco's Exclusion Policy and Robeco's SDG Framework.

Robeco's Exclusion Policy includes an explanation of how Robeco acts in accordance with the International Labor Organization (ILO) standards, United Nations Guiding Principles (UNGPs), United Nations Global Compact (UNGC) Principles and the Organization for Economic Co-operation and Development (OECD) Guidelines for Multinational Enterprises and is guided by these international treaties to assess the behavior of companies. Robeco continuously screens its investments for breaches of these principles. In case of a breach, the company will be excluded or engaged with, and is not considered a sustainable investment. Robeco's SDG Framework screens for breaches on these principles in the final step of the framework. In this step, Robeco checks whether the company concerned has been involved in any controversies. Involvement in any controversy will result in a negative SDG score for the company, meaning it is not a sustainable investment.

The EU Taxonomy sets out a "do not significant harm" principle by which Taxonomy-aligned investments should not significantly harm EU Taxonomy objectives and is accompanied by specific EU criteria.

The "do no significant harm" principle applies only to those investments underlying the financial product that take into account the EU criteria for environmentally sustainable economic activities. The investments underlying the remaining portion of this financial product do not take into account the EU criteria for environmentally sustainable economic activities.

Any other sustainable investments must also not significantly harm any environmental or social objectives.



Does this financial product consider principal adverse impacts on sustainability factors?



Yes, _____

The Sub-fund considers principal adverse impacts on sustainability factors as referred to in Annex I of the SFDR Delegated Act.

Pre-investment, the following principal adverse impacts on sustainability factors are considered:

- o Via the applied normative and activity-based exclusions, the following PAIs are considered:
- Exposure to companies active in the fossil fuel sector (PAI 4, Table 1)
- Violations of the UN Global Compact Principles and Organisation for Economic Cooperation and Development (OECD) Guidelines for Multinational Enterprises (PAI 10, Table 1)
- Activities negatively affecting biodiversity-sensitive areas (PAI 7, Table 1). The consideration of this
 PAI is currently restricted to applying exclusions to palm oil producing companies and for any
 breaches to the UNGC, UNGP and OECD Guidelines for Multinational Enterprises in relation to
 biodiversity.
- Exposure to controversial weapons (anti-personnel mines, cluster munitions, chemical weapons (PAI 14, Table 1)
- Via the ESG integration process, as part of the investment due diligence policies and procedures, the following PAIs are considered:
- All indicators related to GHG emissions, as part of the required Climate Risk analysis (PAI 1-6, Table 1, PAI 4, Table 2)
- Biodiversity, water and waste indicators (PAI 7-9, Table 1)
- Board gender diversity (PAI 13, Table 1)

January 2023 693 / 1075

Post-investment, the following principal adverse impacts on sustainability factors are taken into account:

- o Via the application of the voting policy, the following PAIs are considered:
- All indicators related to GHG emissions (PAI 1-6, Table 1)
- Indicators related to social and employee matters (PAI 10-13, Table 1; PAI 5-8, Table 3)
- o Via Robeco's entity engagement program, the following PAIs are considered:
- All indicators related to Climate and other environment-related indicators (PAI 1-9, Table 1)
- Violations of the UN Global Compact Principles and Organisation for Economic Cooperation and Development (OECD) Guidelines for Multinational Enterprises (PAI 10, Table 1). On an ongoing basis, the investment universe is scanned for controversial behavior in relation to the aforementioned principles and guidelines.
- In addition, based on a yearly review of Robeco's performance on all mandatory and selected voluntary indicators, holdings of the Sub-fund that cause adverse impact might be selected for engagement.

More information is available via Robeco's Principal Adverse Impact Statement, published on Robeco's website. The Sub-fund will periodically report how it has considered the principal adverse impacts of its investments in the Company's annual report, which will be made available each year on or before 30 April at the Sub-fund page highlighted in final section of this document.



No

What investment strategy does this financial product follow?

Robeco Chinese Equities is an actively managed fund that invests in listed stocks of leading Chinese companies. The selection of these stocks is based on fundamental analysis as described in the Investment policy strategy paragraph in Appendix I of this Prospectus. The strategy integrates sustainability indicators on a continuous basis as part of the stock selection process. Amongst others, the Sub-fund applies norms-based and activity-based exclusions, Robeco's good governance policy and considers Principal Adverse Impacts in the investment process.

What are the binding elements of the investment strategy used to select the investments to attain each of the environmental or social characteristics promoted by this financial product?

The Sub-fund has the following binding elements:

- 1. The Sub-fund's portfolio complies with Robeco's Exclusion Policy (https://www.robeco.com/docm/docu-exclusion-policy.pdf), that is based on exclusion criteria with regards to products and business practices that Robeco believes are detrimental to society and incompatible with sustainable investment strategies. This means that the Sub-fund has 0% exposure to excluded securities, taking into account a grace period. Information with regards to the effects of the exclusions on the Sub-fund's universe can be found at https://www.robeco.com/docm/docu-exclusion-list.pdf.
- 2. The Sub-fund scrutinizes investment in companies that are in breach of the ILO standards, UNGPs, UNGC or OECD Guidelines for Multinational Enterprises. If a company in the portfolio breaches one of the international guidelines during the investment period, the company will become part of the Enhanced Engagement program.
- 3. All equity holdings have a granted right to vote and Robeco exerts that right by voting according to Robeco's Proxy Voting Policy, unless impediments occur (e.g. share blocking). Robeco's Proxy Voting Policy can be found at https://www.robeco.com/docm/docu-robeco-stewardship-policy.pdf.
- 4. Investments with an elevated sustainability risk are defined by Robeco as companies with an ESG Risk Rating of 40 and higher. The Sub-fund is limited to a maximum exposure of 10% to investments with an elevated sustainability risk, based on the market weight in the portfolio taking into account regional differences and benchmark. Each investment with an ESG Risk rating of higher than 40

The investment strategy guides investment decisions based on factors such as investment objectives and risk tolerance.

January 2023 694 / 1075

requires separate approval by a dedicated committee of SI specialists, compliance and risk management that oversees the bottom-up sustainability analysis.

What is the committed minimum rate to reduce the scope of the investments considered prior to the application of that investment strategy?

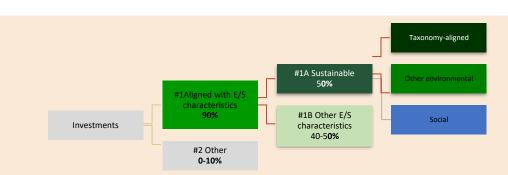
The Sub-Fund does not commit to a minimum rate to reduce the scope of investments prior to the application of the investment strategy.

What is the policy to assess good governance practices of the investee companies?

Robeco has a Good Governance policy to assess governance practices of companies. The policy describes how Robeco determines if and when a company does not follow good governance practices and is therefore excluded from the initial investment universe for Article 8 and 9 products. Robeco's Good Governance policy applies to the Sub-fund and tests on a set of governance criteria that reflect widely recognized industry-established norms and include topics as employee relations, management structure, tax compliance and remuneration. A link to the good governance test is made available in the final section of this document.

What is the asset allocation planned for this financial product?

At least 90% of the investments are aligned with the E/S characteristics of the Sub-fund. The Sub-fund plans to make a minimum of 60% sustainable investments, measured by positive scores via Robeco's SDG Framework. The investments in the category Other, estimated between 0-10%, are mostly in cash and cash equivalents. The planned asset allocation is monitored continuously, and evaluated on a yearly basis.



#1 Aligned with E/S characteristics includes the investments of the financial product used to attain the environmental or social characteristics promoted by the financial product.

#20ther includes the remaining investments of the financial product which are neither aligned with the environmental or social characteristics, nor are qualified as sustainable investments.

The category #1 Aligned with E/S characteristics covers:

- The sub-category **#1A Sustainable** covers sustainable investments with environmental or social objectives.
- The sub-category **#1B Other E/S characteristics** covers investments aligned with the environmental or social characteristics that do not qualify as sustainable investments.

How does the use of derivatives attain the environmental or social characteristics promoted by the financial product?

The Sub-fund does not make use of derivatives to attain the environmental or social characteristics promoted by the financial product. The Sub-fund may make use of derivatives for both hedging, liquidity and efficient portfolio management as well as investment purposes. Exchange traded and over-the-counter derivatives are permitted, including but not limited to futures, swaps, options and currency forwards. Whilst the Subfund may use derivatives both for investment purposes as well as for hedging and efficient portfolio management, it does not utilize derivatives for such purposes outside the intended share of investments allocated to the 'Other' category.

Good governance practices include sound management structures, employee relations, remuneration of staff and tax compliance.



Asset allocation describes the share of investments in specific assets.

Taxonomy-aligned activities are expressed as a share

- turnover
 reflecting the
 share of revenue
 from green
 activities of
 investee
 companies
- capital
 expenditure
 (CapEx) showing
 the green
 investments made
 by investee
 companies, e.g. for
 a transition to a
 green economy.
- operational expenditure (OpEx) reflecting green operational activities of investee companies.

January 2023 695 / 1075


In case the Sub-fund uses derivatives, the underlying shall comply with the investment policy. Where relevant, minimum environmental or social safeguards are taken into account.




To what minimum extent are sustainable investments with an environmental objective aligned with the EU Taxonomy?

0%. The Sub-fund does not intend to make Taxonomy-aligned investments. It cannot be excluded that among the Sub-fund's holdings certain investments are Taxonomy aligned. The Sub-fund will report on Taxonomy-aligned investment in the periodic disclosures. In the future, once data-availability in relation to the EU Taxonomy will improve, Robeco might consider setting a target based on turnover or CAPEX. Robeco currently relies on third-party data, including data in relation to companies that do not disclose on the EU Taxonomy alignment of their activities. EU Taxonomy-alignment data is not yet subject to a review by third parties. The Sub-fund only makes investments in equity and therefore it does not have sovereign exposures. The expected level of alignment with and without sovereign bonds is the same.

The two graphs below show in green the minimum percentage of investments that are aligned with the EU Taxonomy. As there is no appropriate methodology to determine the Taxonomy-alignment of sovereign bonds*, the first graph shows the Taxonomy alignment in relation to all the investments of the financial product including sovereign bonds, while the second graph shows the Taxonomy alignment only in relation to the investments of the financial product other than sovereign bonds.





- * For the purpose of these graphs, 'sovereign bonds' consist of all sovereign exposures
 - What is the minimum share of investments in transitional and enabling activities?

0%.



What is the minimum share of sustainable investments with an environmental objective that are not aligned with the EU Taxonomy?

The Sub-fund intends to make sustainable investments, measured as positive scores via Robeco's SDG Framework. Among those could be investments with environmental objectives that do not qualify as Taxonomy-aligned. The environmental objectives of the Sub-fund are attained by investing in companies that score positively on SDG 12 (Responsible consumption and production), SDG 13 (Climate action), SDG 14 (Life below water), and SDG 15 (Life on land) in Robeco's SDG Framework. While the sum of sustainable investments with an environmental objective and socially sustainable investments always adds up to the Subfund's minimum proportion of 60% sustainable investments, we do not commit to a minimum share of sustainable investments with an environmental objective because the Sub-fund's investment strategy does not have a specific environmental investment objective. Therefore, the minimum share of sustainable investments with an environmental objective is 0%.



What is the minimum share of socially sustainable investments?

The Sub-fund intends to make sustainable investments, measured as positive scores via Robeco's SDG Framework. Among those could be investments with social objectives. The social objectives of the Sub-fund are attained by investing in companies that score positively on SDG 1 (No poverty), SDG 2 (Zero hunger), SDG 3 (Good health and well-being), SDG 4 (Quality education), SDG 5 (Gender equality), SDG 6 (Clear water and sanitation), SDG 7 (Affordable and clean energy), SDG 8 (Decent work and economic growth), SDG 9 (Industry, innovation and infrastructure), SDG 10 (Reduced inequalities), SDG 11 (Sustainable cities and

objective.
Transitional
activities are
activities for which
low-carbon
alternatives are not
yet available and
among others have
greenhouse gas
emission levels
corresponding to
the best
performance.

Enabling activities

other activities to

make a substantial

contribution to an

environmental

directly enable

are sustainable investments with an environmental objective that do not take into account the criteria for environmentally sustainable economic activities under the EU Taxonomy.

January 2023 696 / 1075

communities), SDG 16 (Peace, justice and strong institutions) and SDG 17 (Partnerships for the goals), in Robeco's SDG Framework. While the sum of socially sustainable investments and sustainable investments with an environmental objective always adds up to the Sub-fund's minimum proportion of 60% sustainable investments, we do not commit to a minimum share of socially sustainable investment because the Sub-fund's investment strategy does not have a specific socially sustainable investment objective. Therefore, the minimum share of socially sustainable investments is 0%.



What investments are included under "#2 Other", what is their purpose and are there any minimum environmental or social safeguards?

The type of instruments included under "#2 Other" and their purpose are outlined in Annex I of this Prospectus under the header 'Financial instruments and investment restrictions'. Amongst others, the use of cash, cash equivalents and derivatives is included under "#2 Other". The Sub-fund may make use of derivatives for hedging, liquidity and efficient portfolio management as well as investment purposes (in line with the investment policy). Where relevant, minimum environmental or social safeguards apply to the underlying securities.



Reference

benchmarks are indexes to

measure whether the financial

product attains the

characteristics that they promote.

environmental or

social

Is a specific index designated as a reference benchmark to determine whether this financial product is aligned with the environmental and/or social characteristics that it promotes?

Not applicable

How is the reference benchmark continuously aligned with each of the environmental or social characteristics promoted by the financial product?

Not applicable

How is the alignment of the investment strategy with the methodology of the index ensured on a continuous basis?

Not applicable

How does the designated index differ from a relevant broad market index?

Not applicable

Where can the methodology used for the calculation of the designated index be found?

Not applicable



Where can I find more product specific information online?

- More product-specific information can be found on the website: https://www.robeco.com/en/funds/
- Robeco's PAI Statement can be accessed via the following link: https://www.robeco.com/docm/docu-robeco-principal-adverse-impact-statement.pdf
- o Robeco's Good Governance test can be accessed via the following link: https://www.robeco.com/docm/docu-robeco-good-governance-policy.pdf

January 2023 697 / 1075

Robeco Indian Equities

Pre-contractual disclosure for the financial products referred to in Article 8, paragraphs 1, 2 and 2a, of Regulation (EU) 2019/2088 and Article 6, first paragraph, of Regulation (EU) 2020/852

Sustainable investment means an investment in an economic activity that contributes to an environmental or social objective, provided that the investment does not significantly harm any environmental or social objective and that the investee companies follow good

governance practices.

The **EU Taxonomy** is a classification system laid down in Regulation (EU) 2020/852, establishing a list of environmentally sustainable economic activities. That Regulation does not lay down a list of socially sustainable economic activities. Sustainable investments with an environmental objective might be aligned with the

Taxonomy or not.

how the

attained.

environmental or

promoted by the

social characteristics

financial product are

Product name: Robeco Indian Equities Legal entity identifier: 213800F2XL8JYTIUE403

Environmental and/or social characteristics

Does this financial product have a sustainable investment objective?		
Yes	• No	
It will make a minimum of sustainable investments with an environmental objective:% in economic activities that qualify as environmentally sustainable under the EU Taxonomy in economic activities that do not qualify as environmentally sustainable under the EU Taxonomy	 It promotes Environmental/Social (E/S) characteristics and while it does not have as its objective a sustainable investment, it will have a minimum proportion of 50% of sustainable investments with an environmental objective in economic activities that qualify as environmentally sustainable under the EU Taxonomy with an environmental objective in economic activities that do not qualify as environmentally sustainable under the EU Taxonomy with a social objective 	
It will make a minimum of sustainable investments with a social objective:%	It promotes E/S characteristics, but will not make any sustainable investments	



What environmental and/or social characteristics are promoted by this financial product? Sustainability The Sub-fund has the following E/S characteristics: indicators measure 1.

The Sub-fund promotes certain minimum environmental and social safeguards through applying exclusion criteria with regards to products and business practices that Robeco believes are detrimental to society and incompatible with sustainable investment strategies.

The Sub-fund promotes adherence to and conducting business activities in accordance with the 2. United Nations Universal Declaration of Human Rights, the International Labor Organization's (ILO) labor standards, the United Nations Guiding Principles for Business and Human Rights (UNGPs), the United Nations Global Compact (UNGC) and the OECD Guidelines for Multinational Enterprises, by scrutinizing companies that violate these principles.

January 2023 698 / 1075



- 3. The Sub-fund promotes good governance and sustainable corporate practices through proxy voting, which contributes to long-term shareholder value creation. This includes taking an active stance on social and environmental topics through Robeco's proxy voting policy.
- 4. The Sub-fund limits investing in companies with an elevated sustainability risk based on ESG risk scores whereas all such investments require separate approval of a dedicated committee that oversees that all investments are substantiated and eligible based on a fundamental review on the sustainability risk.

There is no reference benchmark designated for the purpose of attaining the environmental or social characteristics promoted by the Sub-fund.

What sustainability indicators are used to measure the attainment of each of the environmental or social characteristics promoted by this financial product?

The Sub-fund has the following sustainability indicators:

- 1. The % of investments in securities that are on Robeco's Exclusion list as result of the application of Robeco's Exclusion policy.
- 2. The number of companies that are in violation of the ILO standards, UNGPs, UNGC or OECD Guidelines for Multinational Enterprises and hence are a part of the Enhanced Engagement program.
- 3. The number of holdings and agenda items voted.
- 4. The % of holdings with an elevated sustainability risk profile.
 - What are the objectives of the sustainable investments that the financial product partially intends to make and how does the sustainable investment contribute to such objectives?

The sustainable investments aim to contribute to the UN Sustainable Development Goals, that have both social and environmental objectives. Robeco uses its proprietary SDG Framework and related SDG scores to determine which issuers constitute a sustainable investment as referred to in art 2(17) SFDR. Positive SDG scores (+1, +2, +3) are regarded as sustainable investments.

How do the sustainable investments that the financial product partially intends to make, not cause significant harm to any environmental or social sustainable investment objective?

The sustainable investments do no significant harm to any environmental or social sustainable investment objective by considering a principal adverse impact and aligning with the OECD Guidelines for Multinational Enterprises and the UN Guiding Principles on Business and Human Rights. In addition, sustainable investments score positively on Robeco's SDG Framework, and therefore do not cause significant harm.

How have the indicators for adverse impacts on sustainability factors been taken into account?

A detailed description of the incorporation of principal adverse impacts is available via Robeco's Principal Adverse Impact Statement published on the Robeco website. In this statement, Robeco sets out its approach to identifying and prioritizing principal adverse impact, and how principal adverse impacts are considered as part of Robeco's investment due diligence process and procedures relating to research and analysis, exclusions and restrictions and/or voting and engagement. For sustainable investments, the PAI indicators have been taken into account by ensuring that the investments do no significant harm to any environmental or social objective. For this purpose, many PAI indicators are either directly or indirectly included in Robeco's SDG Framework to determine whether a company has significant impacts on the SDGs related to the PAI indicators.

How are the sustainable investments aligned with the OECD Guidelines for Multinational Enterprises and the UN Guiding Principles on Business and Human Rights? Details:

January 2023 699 / 1075

The sustainable investments are aligned with the OECD Guidelines for Multinational Enterprises and the UN Guiding Principles on Business and Human Rights via both Robeco's Exclusion Policy and Robeco's SDG Framework.

Robeco's Exclusion Policy includes an explanation of how Robeco acts in accordance with the International Labor Organization (ILO) standards, United Nations Guiding Principles (UNGPs), United Nations Global Compact (UNGC) Principles and the Organization for Economic Co-operation and Development (OECD) Guidelines for Multinational Enterprises and is guided by these international treaties to assess the behavior of companies. Robeco continuously screens its investments for breaches of these principles. In case of a breach, the company will be excluded or engaged with, and is not considered a sustainable investment. Robeco's SDG Framework screens for breaches on these principles in the final step of the framework. In this step, Robeco checks whether the company concerned has been involved in any controversies. Involvement in any controversy will result in a negative SDG score for the company, meaning it is not a sustainable investment.

The EU Taxonomy sets out a "do not significant harm" principle by which Taxonomy-aligned investments should not significantly harm EU Taxonomy objectives and is accompanied by specific EU criteria.

The "do no significant harm" principle applies only to those investments underlying the financial product that take into account the EU criteria for environmentally sustainable economic activities. The investments underlying the remaining portion of this financial product do not take into account the EU criteria for environmentally sustainable economic activities.

Any other sustainable investments must also not significantly harm any environmental or social objectives.



Does this financial product consider principal adverse impacts on sustainability factors?

×

Yes,

The Sub-fund considers principal adverse impacts on sustainability factors as referred to in Annex I of the SFDR Delegated Act.

Pre-investment, the following principal adverse impacts on sustainability factors are considered:

- o Via the applied normative and activity-based exclusions, the following PAIs are considered:
- Exposure to companies active in the fossil fuel sector (PAI 4, Table 1)
- Violations of the UN Global Compact Principles and Organisation for Economic Cooperation and Development (OECD) Guidelines for Multinational Enterprises (PAI 10, Table 1)
- Activities negatively affecting biodiversity-sensitive areas (PAI 7, Table 1). The consideration of this
 PAI is currently restricted to applying exclusions to palm oil producing companies and for any
 breaches to the UNGC, UNGP and OECD Guidelines for Multinational Enterprises in relation to
 biodiversity.
- Exposure to controversial weapons (anti-personnel mines, cluster munitions, chemical weapons (PAI 14, Table 1)
- Via the ESG integration process, as part of the investment due diligence policies and procedures, the following PAIs are considered:

Principal adverse impacts are the most significant negative impacts of investment decisions on sustainability factors relating to environmental, social and employee matters, respect for human rights, anticorruption and antibribery matters.

January 2023 700 / 1075

- All indicators related to GHG emissions, as part of the required Climate Risk analysis (PAI 1-6, Table 1, PAI 4, Table 2)
- Biodiversity, water and waste indicators (PAI 7-9, Table 1)
- Board gender diversity (PAI 13, Table 1)

Post-investment, the following principal adverse impacts on sustainability factors are taken into account:

- o Via the application of the voting policy, the following PAIs are considered:
- All indicators related to GHG emissions (PAI 1-6, Table 1)
- Indicators related to social and employee matters (PAI 10-13, Table 1; PAI 5-8, Table 3)
- Via Robeco's entity engagement program, the following PAIs are considered:
- All indicators related to Climate and other environment-related indicators (PAI 1-9, Table 1)
- Violations of the UN Global Compact Principles and Organisation for Economic Cooperation and Development (OECD) Guidelines for Multinational Enterprises (PAI 10, Table 1). On an ongoing basis, the investment universe is scanned for controversial behavior in relation to the aforementioned principles and guidelines.
- In addition, based on a yearly review of Robeco's performance on all mandatory and selected voluntary indicators, holdings of the Sub-fund that cause adverse impact might be selected for engagement.

More information is available via Robeco's Principal Adverse Impact Statement, published on Robeco's website. The Sub-fund will periodically report how it has considered the principal adverse impacts of its investments in the Company's annual report, which will be made available each year on or before 30 April at the Sub-fund page highlighted in final section of this document.





What investment strategy does this financial product follow?

Robeco Indian Equities is an actively managed fund that invests in stocks listed on the major Indian stock exchanges. The selection of these stocks is based on fundamental analysis as described in the Investment policy strategy paragraph in Appendix I of this Prospectus. The strategy integrates sustainability indicators on a continuous basis as part of the stock selection process. Amongst others, the Sub-fund applies norms-based and activity-based exclusions, Robeco's good governance policy and considers Principal Adverse Impacts in the investment process.

What are the binding elements of the investment strategy used to select the investments to attain each of the environmental or social characteristics promoted by this financial product?

The Sub-fund has the following binding elements:

- 1. The Sub-fund's portfolio complies with Robeco's Exclusion Policy (https://www.robeco.com/docm/docu-exclusion-policy.pdf), that is based on exclusion criteria with regards to products and business practices that Robeco believes are detrimental to society and incompatible with sustainable investment strategies. This means that the Sub-fund has 0% exposure to excluded securities, taking into account a grace period. Information with regards to the effects of the exclusions on the Sub-fund's universe can be found at https://www.robeco.com/docm/docu-exclusion-list.pdf.
- 2. The Sub-fund scrutinizes investment in companies that are in breach of the ILO standards, UNGPs, UNGC or OECD Guidelines for Multinational Enterprises. If a company in the portfolio breaches one of the international guidelines during the investment period, the company will become part of the Enhanced Engagement program.

The investment strategy guides investment decisions based on factors such as investment objectives and risk tolerance.

January 2023 701 / 1075

- 3. All equity holdings have a granted right to vote and Robeco exerts that right by voting according to Robeco's Proxy Voting Policy, unless impediments occur (e.g. share blocking). Robeco's Proxy Voting Policy can be found at https://www.robeco.com/docm/docu-robeco-stewardship-policy.pdf.
- 4. Investments with an elevated sustainability risk are defined by Robeco as companies with an ESG Risk Rating of 40 and higher. The Sub-fund is limited to a maximum exposure of 10% to investments with an elevated sustainability risk, based on the market weight in the portfolio taking into account regional differences and benchmark. Each investment with an ESG Risk rating of higher than 40 requires separate approval by a dedicated committee of SI specialists, compliance and risk management that oversees the bottom-up sustainability analysis.
 - What is the committed minimum rate to reduce the scope of the investments considered prior to the application of that investment strategy?

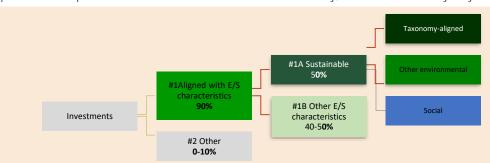
The Sub-Fund does not commit to a minimum rate to reduce the scope of investments prior to the application of the investment strategy.

What is the policy to assess good governance practices of the investee companies?

Robeco has a Good Governance policy to assess governance practices of companies. The policy describes how Robeco determines if and when a company does not follow good governance practices and is therefore excluded from the initial investment universe for Article 8 and 9 products. Robeco's Good Governance policy applies to the Sub-fund and tests on a set of governance criteria that reflect widely recognized industry-established norms and include topics as employee relations, management structure, tax compliance and remuneration. A link to the good governance test is made available in the final section of this document.

What is the asset allocation planned for this financial product?

At least 90% of the investments are aligned with the E/S characteristics of the Sub-fund. The Sub-fund plans to make a minimum of 60% sustainable investments, measured by positive scores via Robeco's SDG Framework. The investments in the category Other, estimated between 0-10%, are mostly in cash and cash equivalents. The planned asset allocation is monitored continuously, and evaluated on a yearly basis.



#1 Aligned with E/S characteristics includes the investments of the financial product used to attain the environmental or social characteristics promoted by the financial product.

#20ther includes the remaining investments of the financial product which are neither aligned with the environmental or social characteristics, nor are qualified as sustainable investments.

The category **#1 Aligned with E/S characteristics** covers:

- The sub-category **#1A Sustainable** covers sustainable investments with environmental or social objectives.
- The sub-category **#1B Other E/S characteristics** covers investments aligned with the environmental or social characteristics that do not qualify as sustainable investments.

Good governance practices include sound management structures, employee relations, remuneration of staff and tax compliance.



Asset allocation describes the share of investments in specific assets.

Taxonomy-aligned activities are expressed as a share of:

- turnover reflecting the share of revenue from green activities of investee companies
- capital expenditure
 (CapEx) showing the
 green investments
 made by investee
 companies, e.g. for a
 transition to a green
 economy.
- operational
 expenditure (OpEx)
 reflecting green
 operational activities of
 investee companies.

January 2023 702 / 1075

How does the use of derivatives attain the environmental or social characteristics promoted by the financial product?

The Sub-fund does not make use of derivatives to attain the environmental or social characteristics promoted by the financial product. The Sub-fund may make use of derivatives for both hedging, liquidity and efficient portfolio management as well as investment purposes. Exchange traded and over-the-counter derivatives are permitted, including but not limited to futures, swaps, options and currency forwards. Whilst the Subfund may use derivatives both for investment purposes as well as for hedging and efficient portfolio management, it does not utilize derivatives for such purposes outside the intended share of investments allocated to the 'Other' category.

In case the Sub-fund uses derivatives, the underlying shall comply with the investment policy. Where relevant, minimum environmental or social safeguards are taken into account.

To what minimum extent are sustainable investments with an environmental objective aligned with the EU Taxonomy?

0%. The Sub-fund does not intend to make Taxonomy-aligned investments. It cannot be excluded that among the Sub-fund's holdings certain investments are Taxonomy aligned. The Sub-fund will report on Taxonomy-aligned investment in the periodic disclosures. In the future, once data-availability in relation to the EU Taxonomy will improve, Robeco might consider setting a target based on turnover or CAPEX. Robeco currently relies on third-party data, including data in relation to companies that do not disclose on the EU Taxonomy alignment of their activities. EU Taxonomy-alignment data is not yet subject to a review by third parties. The Sub-fund only makes investments in equity and therefore it does not have sovereign exposures. The expected level of alignment with and without sovereign bonds is the same.

The two graphs below show in green the minimum percentage of investments that are aligned with the EU Taxonomy. As there is no appropriate methodology to determine the Taxonomy-alignment of sovereign bonds*, the first graph shows the Taxonomy alignment in relation to all the investments of the financial product including sovereign bonds, while the second graph shows the Taxonomy alignment only in relation to the investments of the financial product other than sovereign bonds.





- * For the purpose of these graphs, 'sovereign bonds' consist of all sovereign exposures
 - What is the minimum share of investments in transitional and enabling activities?

0%.



What is the minimum share of sustainable investments with an environmental objective that are not aligned with the EU Taxonomy?

The Sub-fund intends to make sustainable investments, measured as positive scores via Robeco's SDG Framework. Among those could be investments with environmental objectives that do not qualify as Taxonomy-aligned. The environmental objectives of the Sub-fund are attained by investing in companies that score positively on SDG 12 (Responsible consumption and production), SDG 13 (Climate action), SDG 14 (Life below water), and SDG 15 (Life on land) in Robeco's SDG Framework. While the sum of sustainable investments with an environmental objective and socially sustainable investments always adds up to the Subfund's minimum proportion of 50% sustainable investments, we do not commit to a minimum share of sustainable investments with an environmental objective because the Sub-fund's investment strategy does not have a specific environmental investment objective. Therefore, the minimum share of sustainable investments with an environmental objective is 0%.



Enabling activities directly enable other activities to make a substantial contribution to an environmental objective. **Transitional** activities are activities for which low-carbon alternatives are not yet available and among others have greenhouse gas emission levels corresponding to the best performance.

are sustainable investments with an environmental objective that do not take into account the criteria for environmentally sustainable economic activities under the EU Taxonomy.

January 2023 703 / 1075

What is the minimum share of socially sustainable investments?

The Sub-fund intends to make sustainable investments, measured as positive scores via Robeco's SDG Framework. Among those could be investments with social objectives. The social objectives of the Sub-fund are attained by investing in companies that score positively on SDG 1 (No poverty), SDG 2 (Zero hunger), SDG 3 (Good health and well-being), SDG 4 (Quality education), SDG 5 (Gender equality), SDG 6 (Clear water and sanitation), SDG 7 (Affordable and clean energy), SDG 8 (Decent work and economic growth), SDG 9 (Industry, innovation and infrastructure), SDG 10 (Reduced inequalities), SDG 11 (Sustainable cities and communities), SDG 16 (Peace, justice and strong institutions) and SDG 17 (Partnerships for the goals), in Robeco's SDG Framework. While the sum of socially sustainable investments and sustainable investments with an environmental objective always adds up to the Sub-fund's minimum proportion of 50% sustainable investments, we do not commit to a minimum share of socially sustainable investment objective. Therefore, the minimum share of socially sustainable investment objective. Therefore, the minimum share of socially sustainable investments is 0%.



What investments are included under "#2 Other", what is their purpose and are there any minimum environmental or social safeguards?

The type of instruments included under "#2 Other" and their purpose are outlined in Annex I of this Prospectus under the header 'Financial instruments and investment restrictions'. Amongst others, the use of cash, cash equivalents and derivatives is included under "#2 Other". The Sub-fund may make use of derivatives for hedging, liquidity and efficient portfolio management as well as investment purposes (in line with the investment policy). Where relevant, minimum environmental or social safeguards apply to the underlying securities.



Reference benchmarks are

indexes to

social

measure whether the financial

product attains the environmental or

characteristics that they promote.

Is a specific index designated as a reference benchmark to determine whether this financial product is aligned with the environmental and/or social characteristics that it promotes?

Not applicable

How is the reference benchmark continuously aligned with each of the environmental or social characteristics promoted by the financial product?

Not applicable

How is the alignment of the investment strategy with the methodology of the index ensured on a continuous basis?

Not applicable

How does the designated index differ from a relevant broad market index?

Not applicable

Where can the methodology used for the calculation of the designated index be found?

Not applicable



Where can I find more product specific information online?

 More product-specific information can be found on the website: https://www.robeco.com/en/funds/

January 2023 704 / 1075

- o Robeco's PAI Statement can be accessed via the following link: https://www.robeco.com/docm/docu-robeco-principal-adverse-impact-statement.pdf
- o Robeco's Good Governance test can be accessed via the following link: https://www.robeco.com/docm/docu-robeco-good-governance-policy.pdf

January 2023 705 / 1075

Sustainable investment means an investment in an

economic activity

social objective, provided that the investment does not significantly harm any environmental or social objective and that the investee companies

follow good governance practices.

The **EU Taxonomy** is a classification system laid down in Regulation (EU) 2020/852,

establishing a list of environmentally sustainable

economic activities. That Regulation does not lay down a list of socially sustainable economic activities.

investments with an

Sustainable

that contributes to an environmental or

h) Robeco Asian Stars Equities

Pre-contractual disclosure for the financial products referred to in Article 8, paragraphs 1, 2 and 2a, of Regulation (EU) 2019/2088 and Article 6, first paragraph, of Regulation (EU) 2020/852

Product name: Robeco Asian Stars Equities Legal entity identifier: 213800G5JUR75POVU193

Environmental and/or social characteristics

Does this financial product have a sustainable investment objective?	
Yes	• No
It will make a minimum of sustainable investments with an environmental objective:% in economic activities that qualify as environmentally sustainable under the EU Taxonomy in economic activities that do not qualify as environmentally sustainable under the EU Taxonomy	 It promotes Environmental/Social (E/S) characteristics and while it does not have as its objective a sustainable investment, it will have a minimum proportion of 60% of sustainable investments with an environmental objective in economic activities that qualify as environmentally sustainable under the EU Taxonomy with an environmental objective in economic activities that do not qualify as environmentally sustainable under the EU Taxonomy with a social objective
It will make a minimum of sustainable investments with a social objective:%	It promotes E/S characteristics, but will not make any sustainable investments





attained.

What environmental and/or social characteristics are promoted by this financial product?

The Sub-fund has the following E/S characteristics:

- 1. The Sub-fund promotes certain minimum environmental and social safeguards through applying exclusion criteria with regards to products and business practices that Robeco believes are detrimental to society and incompatible with sustainable investment strategies.
- 2. The Sub-fund promotes adherence to and conducting business activities in accordance with the United Nations Universal Declaration of Human Rights, the International Labor Organization's (ILO) labor standards, the United Nations Guiding Principles for Business and Human Rights (UNGPs), the United Nations Global Compact (UNGC) and the OECD Guidelines for Multinational Enterprises, by scrutinizing companies that violate these principles.

January 2023 706 / 1075

- 3. The Sub-fund promotes good governance and sustainable corporate practices through proxy voting, which contributes to long-term shareholder value creation. This includes taking an active stance on social and environmental topics through Robeco's proxy voting policy.
- 4. The Sub-fund limits investing in companies with an elevated sustainability risk based on ESG risk scores whereas all such investments require separate approval of a dedicated committee that oversees that all investments are substantiated and eligible based on a fundamental review on the sustainability risk.

There is no reference benchmark designated for the purpose of attaining the environmental or social characteristics promoted by the Sub-fund.

What sustainability indicators are used to measure the attainment of each of the environmental or social characteristics promoted by this financial product?

The Sub-fund has the following sustainability indicators:

- 1. The % of investments in securities that are on Robeco's Exclusion list as result of the application of Robeco's Exclusion policy.
- 2. The number of companies that are in violation of the ILO standards, UNGPs, UNGC or OECD Guidelines for Multinational Enterprises and hence are a part of the Enhanced Engagement program.
- 3. The number of holdings and agenda items voted.
- 4. The % of holdings with an elevated sustainability risk profile.
 - What are the objectives of the sustainable investments that the financial product partially intends to make and how does the sustainable investment contribute to such objectives?

The sustainable investments aim to contribute to the UN Sustainable Development Goals, that have both social and environmental objectives. Robeco uses its proprietary SDG Framework and related SDG scores to determine which issuers constitute a sustainable investment as referred to in art 2(17) SFDR. Positive SDG scores (+1, +2, +3) are regarded as sustainable investments.

How do the sustainable investments that the financial product partially intends to make, not cause significant harm to any environmental or social sustainable investment objective?

The sustainable investments do no significant harm to any environmental or social sustainable investment objective by considering a principal adverse impact and aligning with the OECD Guidelines for Multinational Enterprises and the UN Guiding Principles on Business and Human Rights. In addition, sustainable investments score positively on Robeco's SDG Framework, and therefore do not cause significant harm.

How have the indicators for adverse impacts on sustainability factors been taken into account?

A detailed description of the incorporation of principal adverse impacts is available via Robeco's Principal Adverse Impact Statement published on the Robeco website. In this statement, Robeco sets out its approach to identifying and prioritizing principal adverse impact, and how principal adverse impacts are considered as part of Robeco's investment due diligence process and procedures relating to research and analysis, exclusions and restrictions and/or voting and engagement. For sustainable investments, the PAI indicators have been taken into account by ensuring that the investments do no significant harm to any environmental or social objective. For this purpose, many PAI indicators are either directly or indirectly included in Robeco's SDG Framework to determine whether a company has significant impacts on the SDGs related to the PAI indicators.

 How are the sustainable investments aligned with the OECD Guidelines for Multinational Enterprises and the UN Guiding Principles on Business and Human Rights? Details:

January 2023 707 / 1075

The sustainable investments are aligned with the OECD Guidelines for Multinational Enterprises and the UN Guiding Principles on Business and Human Rights via both Robeco's Exclusion Policy and Robeco's SDG Framework.

Robeco's Exclusion Policy includes an explanation of how Robeco acts in accordance with the International Labor Organization (ILO) standards, United Nations Guiding Principles (UNGPs), United Nations Global Compact (UNGC) Principles and the Organization for Economic Co-operation and Development (OECD) Guidelines for Multinational Enterprises and is guided by these international treaties to assess the behavior of companies. Robeco continuously screens its investments for breaches of these principles. In case of a breach, the company will be excluded or engaged with, and is not considered a sustainable investment. Robeco's SDG Framework screens for breaches on these principles in the final step of the framework. In this step, Robeco checks whether the company concerned has been involved in any controversies. Involvement in any controversy will result in a negative SDG score for the company, meaning it is not a sustainable investment.

The EU Taxonomy sets out a "do not significant harm" principle by which Taxonomy-aligned investments should not significantly harm EU Taxonomy objectives and is accompanied by specific EU criteria.

The "do no significant harm" principle applies only to those investments underlying the financial product that take into account the EU criteria for environmentally sustainable economic activities. The investments underlying the remaining portion of this financial product do not take into account the EU criteria for environmentally sustainable economic activities.

Any other sustainable investments must also not significantly harm any environmental or social objectives.



Does this financial product consider principal adverse impacts on sustainability factors?



Yes, _____

The Sub-fund considers principal adverse impacts on sustainability factors as referred to in Annex I of the SFDR Delegated Act.

Pre-investment, the following principal adverse impacts on sustainability factors are considered:

- o Via the applied normative and activity-based exclusions, the following PAIs are considered:
- Exposure to companies active in the fossil fuel sector (PAI 4, Table 1)
- Violations of the UN Global Compact Principles and Organisation for Economic Cooperation and Development (OECD) Guidelines for Multinational Enterprises (PAI 10, Table 1)
- Activities negatively affecting biodiversity-sensitive areas (PAI 7, Table 1). The consideration of this
 PAI is currently restricted to applying exclusions to palm oil producing companies and for any
 breaches to the UNGC, UNGP and OECD Guidelines for Multinational Enterprises in relation to
 biodiversity.
- Exposure to controversial weapons (anti-personnel mines, cluster munitions, chemical weapons (PAI 14, Table 1)
- Via the ESG integration process, as part of the investment due diligence policies and procedures, the following PAIs are considered:
- All indicators related to GHG emissions, as part of the required Climate Risk analysis (PAI 1-6, Table 1, PAI 4, Table 2)
- Biodiversity, water and waste indicators (PAI 7-9, Table 1)

Principal adverse impacts are the most significant negative impacts of investment decisions on sustainability factors relating to environmental, social and employee matters, respect for human rights, anticorruption and antibribery matters.

January 2023 708 / 1075

- Board gender diversity (PAI 13, Table 1)

Post-investment, the following principal adverse impacts on sustainability factors are taken into account:

- o Via the application of the voting policy, the following PAIs are considered:
- All indicators related to GHG emissions (PAI 1-6, Table 1)
- Indicators related to social and employee matters (PAI 10-13, Table 1; PAI 5-8, Table 3)
- o Via Robeco's entity engagement program, the following PAIs are considered:
- All indicators related to Climate and other environment-related indicators (PAI 1-9, Table 1)
- Violations of the UN Global Compact Principles and Organisation for Economic Cooperation and Development (OECD) Guidelines for Multinational Enterprises (PAI 10, Table 1). On an ongoing basis, the investment universe is scanned for controversial behavior in relation to the aforementioned principles and guidelines.
- In addition, based on a yearly review of Robeco's performance on all mandatory and selected voluntary indicators, holdings of the Sub-fund that cause adverse impact might be selected for engagement.

More information is available via Robeco's Principal Adverse Impact Statement, published on Robeco's website. The Sub-fund will periodically report how it has considered the principal adverse impacts of its investments in the Company's annual report, which will be made available each year on or before 30 April at the Sub-fund page highlighted in final section of this document.



No

What investment strategy does this financial product follow?

Robeco Asian Stars Equities is an actively managed fund that invests in stocks of the most attractive companies in Asia. The selection of these stocks is based on fundamental analysis as described in the Investment policy strategy paragraph in Appendix I of this Prospectus. The strategy integrates sustainability indicators on a continuous basis as part of the stock selection process. Amongst others, the Sub-fund applies norms-based and activity-based exclusions, Robeco's good governance policy and considers Principal Adverse Impacts in the investment process.

What are the binding elements of the investment strategy used to select the investments to attain each of the environmental or social characteristics promoted by this financial product?

The Sub-fund has the following binding elements:

- 1. The Sub-fund's portfolio complies with Robeco's Exclusion Policy (https://www.robeco.com/docm/docu-exclusion-policy.pdf), that is based on exclusion criteria with regards to products and business practices that Robeco believes are detrimental to society and incompatible with sustainable investment strategies. This means that the Sub-fund has 0% exposure to excluded securities, taking into account a grace period. Information with regards to the effects of the exclusions on the Sub-fund's universe can be found at https://www.robeco.com/docm/docu-exclusion-list.pdf.
- 2. The Sub-fund scrutinizes investment in companies that are in breach of the ILO standards, UNGPs, UNGC or OECD Guidelines for Multinational Enterprises. If a company in the portfolio breaches one of the international guidelines during the investment period, the company will become part of the Enhanced Engagement program.
- 3. All equity holdings have a granted right to vote and Robeco exerts that right by voting according to Robeco's Proxy Voting Policy, unless impediments occur (e.g. share blocking). Robeco's Proxy Voting Policy can be found at https://www.robeco.com/docm/docu-robeco-stewardship-policy.pdf.
- 4. Investments with an elevated sustainability risk are defined by Robeco as companies with an ESG Risk Rating of 40 and higher. The Sub-fund is limited to a maximum exposure of 10% to investments

The investment strategy guides investment decisions based on factors such as investment objectives and risk tolerance.

January 2023 709 / 1075

with an elevated sustainability risk, based on the market weight in the portfolio taking into account regional differences and benchmark. Each investment with an ESG Risk rating of higher than 40 requires separate approval by a dedicated committee of SI specialists, compliance and risk management that oversees the bottom-up sustainability analysis.

What is the committed minimum rate to reduce the scope of the investments considered prior to the application of that investment strategy?

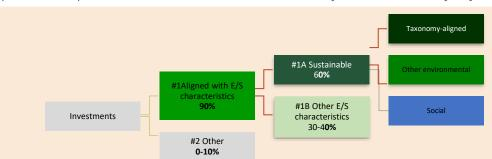
The Sub-Fund does not commit to a minimum rate to reduce the scope of investments prior to the application of the investment strategy.

What is the policy to assess good governance practices of the investee companies?

Robeco has a Good Governance policy to assess governance practices of companies. The policy describes how Robeco determines if and when a company does not follow good governance practices and is therefore excluded from the initial investment universe for Article 8 and 9 products. Robeco's Good Governance policy applies to the Sub-fund and tests on a set of governance criteria that reflect widely recognized industry-established norms and include topics as employee relations, management structure, tax compliance and remuneration. A link to the good governance test is made available in the final section of this document.

What is the asset allocation planned for this financial product?

At least 90% of the investments are aligned with the E/S characteristics of the Sub-fund. The Sub-fund plans to make a minimum of 60% sustainable investments, measured by positive scores via Robeco's SDG Framework. The investments in the category Other, estimated between 0-10%, are mostly in cash and cash equivalents. The planned asset allocation is monitored continuously, and evaluated on a yearly basis.



#1 Aligned with E/S characteristics includes the investments of the financial product used to attain the environmental or social characteristics promoted by the financial product.

#20ther includes the remaining investments of the financial product which are neither aligned with the environmental or social characteristics, nor are qualified as sustainable investments.

The category **#1 Aligned with E/S characteristics** covers:

- The sub-category **#1A Sustainable** covers sustainable investments with environmental or social objectives.
- The sub-category **#1B Other E/S characteristics** covers investments aligned with the environmental or social characteristics that do not qualify as sustainable investments.

How does the use of derivatives attain the environmental or social characteristics promoted by the financial product?

The Sub-fund does not make use of derivatives to attain the environmental or social characteristics promoted by the financial product. The Sub-fund may make use of derivatives for both hedging, liquidity and efficient portfolio management as well as investment purposes. Exchange traded and over-the-counter derivatives are permitted, including but not limited to futures, swaps, options and currency forwards. Whilst the Subfund may use derivatives both for investment purposes as well as for hedging and efficient portfolio

Good governance practices include sound management structures, employee relations, remuneration of staff and tax compliance.



Asset allocation describes the share of investments in specific assets.

Taxonomy-aligned activities are expressed as a share of:

- turnover
 reflecting the
 share of revenue
 from green
 activities of
 investee
 companies
- expenditure
 (CapEx) showing
 the green
 investments made
 by investee
 companies, e.g. for
 a transition to a
 green economy.
- operational expenditure (OpEx) reflecting green operational activities of investee companies.

January 2023 710 / 1075

management, it does not utilize derivatives for such purposes outside the intended share of investments allocated to the 'Other' category.

In case the Sub-fund uses derivatives, the underlying shall comply with the investment policy. Where relevant, minimum environmental or social safeguards are taken into account.



To what minimum extent are sustainable investments with an environmental objective aligned with the EU Taxonomy?

0%. The Sub-fund does not intend to make Taxonomy-aligned investments. It cannot be excluded that among the Sub-fund's holdings certain investments are Taxonomy aligned. The Sub-fund will report on Taxonomy-aligned investment in the periodic disclosures. In the future, once data-availability in relation to the EU Taxonomy will improve, Robeco might consider setting a target based on turnover or CAPEX. Robeco currently relies on third-party data, including data in relation to companies that do not disclose on the EU Taxonomy alignment of their activities. EU Taxonomy-alignment data is not yet subject to a review by third parties. The Sub-fund only makes investments in equity and therefore it does not have sovereign exposures. The expected level of alignment with and without sovereign bonds is the same.


Enabling activities directly enable other activities to make a substantial contribution to an environmental objective.


Transitional activities are

Transitional activities are activities for which low-carbon alternatives are not yet available and among others have greenhouse gas emission levels corresponding to the best performance.

are sustainable investments with an environmental objective that do not take into account the criteria for environmentally sustainable economic activities under the EU Taxonomy.

The two graphs below show in green the minimum percentage of investments that are aligned with the EU Taxonomy. As there is no appropriate methodology to determine the Taxonomy-alignment of sovereign bonds*, the first graph shows the Taxonomy alignment in relation to all the investments of the financial product including sovereign bonds, while the second graph shows the Taxonomy alignment only in relation to the investments of the financial product other than sovereign bonds.





- * For the purpose of these graphs, 'sovereign bonds' consist of all sovereign exposures
 - What is the minimum share of investments in transitional and enabling activities?

0%.



What is the minimum share of sustainable investments with an environmental objective that are not aligned with the EU Taxonomy?

The Sub-fund intends to make sustainable investments, measured as positive scores via Robeco's SDG Framework. Among those could be investments with environmental objectives that do not qualify as Taxonomy-aligned. The environmental objectives of the Sub-fund are attained by investing in companies that score positively on SDG 12 (Responsible consumption and production), SDG 13 (Climate action), SDG 14 (Life below water), and SDG 15 (Life on land) in Robeco's SDG Framework. While the sum of sustainable investments with an environmental objective and socially sustainable investments always adds up to the Subfund's minimum proportion of 60% sustainable investments, we do not commit to a minimum share of sustainable investments with an environmental objective because the Sub-fund's investment strategy does not have a specific environmental investment objective. Therefore, the minimum share of sustainable investments with an environmental objective is 0%.



What is the minimum share of socially sustainable investments?

The Sub-fund intends to make sustainable investments, measured as positive scores via Robeco's SDG Framework. Among those could be investments with social objectives. The social objectives of the Sub-fund are attained by investing in companies that score positively on SDG 1 (No poverty), SDG 2 (Zero hunger), SDG 3 (Good health and well-being), SDG 4 (Quality education), SDG 5 (Gender equality), SDG 6 (Clear water and sanitation), SDG 7 (Affordable and clean energy), SDG 8 (Decent work and economic growth), SDG 9 (Industry, innovation and infrastructure), SDG 10 (Reduced inequalities), SDG 11 (Sustainable cities and

January 2023 711 / 1075

communities), SDG 16 (Peace, justice and strong institutions) and SDG 17 (Partnerships for the goals), in Robeco's SDG Framework. While the sum of socially sustainable investments and sustainable investments with an environmental objective always adds up to the Sub-fund's minimum proportion of 60% sustainable investments, we do not commit to a minimum share of socially sustainable investment because the Sub-fund's investment strategy does not have a specific socially sustainable investment objective. Therefore, the minimum share of socially sustainable investments is 0%.



What investments are included under "#2 Other", what is their purpose and are there any minimum environmental or social safeguards?

The type of instruments included under "#2 Other" and their purpose are outlined in Annex I of this Prospectus under the header 'Financial instruments and investment restrictions'. Amongst others, the use of cash, cash equivalents and derivatives is included under "#2 Other". The Sub-fund may make use of derivatives for hedging, liquidity and efficient portfolio management as well as investment purposes (in line with the investment policy). Where relevant, minimum environmental or social safeguards apply to the underlying securities.



Reference

indexes to

the financial

social

benchmarks are

measure whether

product attains the environmental or

characteristics that

they promote.

Is a specific index designated as a reference benchmark to determine whether this financial product is aligned with the environmental and/or social characteristics that it promotes?

Not applicable

How is the reference benchmark continuously aligned with each of the environmental or social characteristics promoted by the financial product?

Not applicable

How is the alignment of the investment strategy with the methodology of the index ensured on a continuous basis?

Not applicable

How does the designated index differ from a relevant broad market index?

Not applicable

Where can the methodology used for the calculation of the designated index be found?

Not applicable



Where can I find more product specific information online?

- More product-specific information can be found on the website: https://www.robeco.com/en/funds/
- o Robeco's PAI Statement can be accessed via the following link: https://www.robeco.com/docm/docu-robeco-principal-adverse-impact-statement.pdf
- Robeco's Good Governance test can be accessed via the following link: https://www.robeco.com/docm/docu-robeco-good-governance-policy.pdf

January 2023 712 / 1075

Sustainable investment means an investment in an

economic activity

social objective, provided that the investment does not significantly harm any environmental or social objective and that the investee companies

follow good governance practices.

The **EU Taxonomy** is a classification system laid down in Regulation (EU) 2020/852,

establishing a list of environmentally sustainable

economic activities. That Regulation does not lay down a list of socially sustainable economic activities.

investments with an environmental objective might be aligned with the

Sustainable

that contributes to an environmental or

i) Robeco Sustainable Asian Stars Equities

Pre-contractual disclosure for the financial products referred to in Article 8, paragraphs 1, 2 and 2a, of Regulation (EU) 2019/2088 and Article 6, first paragraph, of Regulation (EU) 2020/852

Product name: Robeco Sustainable Asian Stars Equities Legal entity identifier: 213800C3QE3BF5TD6K08

Environmental and/or social characteristics

Does this financial product have a sustainable investment objective?		
Yes	• No	
It will make a minimum of sustainable investments with an environmental objective:% in economic activities that qualify as environmentally sustainable under the EU Taxonomy in economic activities that do not qualify as environmentally sustainable under the EU Taxonomy	It promotes Environmental/Social (E/S) characteristics and while it does not have as its objective a sustainable investment, it will have a minimum proportion of 70% of sustainable investments with an environmental objective in economic activities that qualify as environmentally sustainable under the EU Taxonomy with an environmental objective in economic activities that do not qualify as environmentally sustainable under the EU Taxonomy with a social objective	
It will make a minimum of sustainable investments with a social objective:%	It promotes E/S characteristics, but will not make any sustainable investments	

Taxonomy or not.

What environmental and/or social characteristics are promoted by this financial product?

The Sub-fund has the following E/S characteristics:

- 1. The Sub-fund promotes certain minimum environmental and social safeguards through applying exclusion criteria with regards to products and business practices that Robeco believes are detrimental to society and incompatible with sustainable investment strategies.
- 2. The Sub-fund promotes adherence to and conducting business activities in accordance with the United Nations Universal Declaration of Human Rights, the International Labor Organization's (ILO) labor standards, the United Nations Guiding Principles for Business and Human Rights (UNGPs), the United Nations Global Compact (UNGC) and the OECD Guidelines for Multinational Enterprises, by scrutinizing companies that violate these principles.

Sustainability indicators measure how the environmental or social characteristics promoted by the financial product are attained.

January 2023 713 / 1075



- 3. The Sub-fund promotes good governance and sustainable corporate practices through proxy voting, which contributes to long-term shareholder value creation. This includes taking an active stance on social and environmental topics through Robeco's proxy voting policy.
- 4. The Sub-fund promotes having a substantially lower environmental footprint than the general market index.
- 5. The Sub-fund's promotes having a weighted average ESG score that is better than that of the general market index.
- 6. The Sub-fund limits investing in companies with an elevated sustainability risk based on ESG risk scores whereas all such investments require separate approval of a dedicated committee that oversees that all investments are substantiated and eligible based on a fundamental review on the sustainability risk.

There is no reference benchmark designated for the purpose of attaining the environmental or social characteristics promoted by the Sub-fund.

What sustainability indicators are used to measure the attainment of each of the environmental or social characteristics promoted by this financial product?

The Sub-fund has the following sustainability indicators:

- 1. The % of investments in securities that are on Robeco's Exclusion list as result of the application of Robeco's Exclusion policy.
- 2. The number of companies that are in violation of the ILO standards, UNGPs, UNGC or OECD Guidelines for Multinational Enterprises and hence are a part of the Enhanced Engagement program.
- 3. The number of holdings and agenda items voted.
- 4. The Sub-fund's weighted carbon, water and waste footprint score compared to the general market index
- 5. The Sub-fund's weighted average ESG score compared to the general market index.
- 6. The % of holdings with an elevated sustainability risk profile.
 - What are the objectives of the sustainable investments that the financial product partially intends to make and how does the sustainable investment contribute to such objectives?

The sustainable investments aim to contribute to the UN Sustainable Development Goals, that have both social and environmental objectives. Robeco uses its proprietary SDG Framework and related SDG scores to determine which issuers constitute a sustainable investment as referred to in art 2(17) SFDR. Positive SDG scores (+1, +2, +3) are regarded as sustainable investments.

How do the sustainable investments that the financial product partially intends to make, not cause significant harm to any environmental or social sustainable investment objective?

The sustainable investments do no significant harm to any environmental or social sustainable investment objective by considering a principal adverse impact and aligning with the OECD Guidelines for Multinational Enterprises and the UN Guiding Principles on Business and Human Rights. In addition, sustainable investments score positively on Robeco's SDG Framework, and therefore do not cause significant harm.

How have the indicators for adverse impacts on sustainability factors been taken into account?

A detailed description of the incorporation of principal adverse impacts is available via Robeco's Principal Adverse Impact Statement published on the Robeco website. In this statement, Robeco sets out its approach to identifying and prioritizing principal adverse impact, and how principal adverse impacts are considered as part of Robeco's investment due diligence process and procedures relating to research and analysis, exclusions and restrictions and/or voting and engagement. For sustainable investments, the PAI indicators have been taken into account by ensuring that the investments do no significant harm to any environmental or social objective. For this purpose, many PAI indicators are either directly or indirectly included in Robeco's SDG Framework to determine whether a company has significant impacts on the SDGs related to the PAI indicators.

January 2023 714 / 1075

— How are the sustainable investments aligned with the OECD Guidelines for Multinational Enterprises and the UN Guiding Principles on Business and Human Rights? Details:

The sustainable investments are aligned with the OECD Guidelines for Multinational Enterprises and the UN Guiding Principles on Business and Human Rights via both Robeco's Exclusion Policy and Robeco's SDG Framework.

Robeco's Exclusion Policy includes an explanation of how Robeco acts in accordance with the International Labor Organization (ILO) standards, United Nations Guiding Principles (UNGPs), United Nations Global Compact (UNGC) Principles and the Organization for Economic Co-operation and Development (OECD) Guidelines for Multinational Enterprises and is guided by these international treaties to assess the behavior of companies. Robeco continuously screens its investments for breaches of these principles. In case of a breach, the company will be excluded or engaged with, and is not considered a sustainable investment. Robeco's SDG Framework screens for breaches on these principles in the final step of the framework. In this step, Robeco checks whether the company concerned has been involved in any controversies. Involvement in any controversy will result in a negative SDG score for the company, meaning it is not a sustainable investment.

The EU Taxonomy sets out a "do not significant harm" principle by which Taxonomy-aligned investments should not significantly harm EU Taxonomy objectives and is accompanied by specific EU criteria.

The "do no significant harm" principle applies only to those investments underlying the financial product that take into account the EU criteria for environmentally sustainable economic activities. The investments underlying the remaining portion of this financial product do not take into account the EU criteria for environmentally sustainable economic activities.

Any other sustainable investments must also not significantly harm any environmental or social objectives.



Does this financial product consider principal adverse impacts on sustainability factors?

×

Yes, _____

The Sub-fund considers principal adverse impacts on sustainability factors as referred to in Annex I of the SFDR Delegated Act.

Pre-investment, the following principal adverse impacts on sustainability factors are considered:

- Via the applied normative and activity-based exclusions, the following PAIs are considered:
- Exposure to companies active in the fossil fuel sector (PAI 4, Table 1)
- Violations of the UN Global Compact Principles and Organisation for Economic Cooperation and Development (OECD) Guidelines for Multinational Enterprises (PAI 10, Table 1)
- Activities negatively affecting biodiversity-sensitive areas (PAI 7, Table 1). The consideration of this
 PAI is currently restricted to applying exclusions to palm oil producing companies and for any
 breaches to the UNGC, UNGP and OECD Guidelines for Multinational Enterprises in relation to
 biodiversity.
- Exposure to controversial weapons (anti-personnel mines, cluster munitions, chemical weapons (PAI 14, Table 1)
- o Via the ESG integration process, as part of the investment due diligence policies and procedures, the following PAIs are considered:
- All indicators related to GHG emissions, as part of the required Climate Risk analysis (PAI 1-6, Table 1, PAI 4, Table 2)

Principal adverse impacts are the most significant negative impacts of investment decisions on sustainability factors relating to environmental, social and employee matters, respect for human rights, anticorruption and antibribery matters.

January 2023 715 / 1075

716 / 1075

- Biodiversity, water and waste indicators (PAI 7-9, Table 1) when relevant for the sector
- Board gender diversity (PAI 13, Table 1)
- o Via the environmental footprint performance targets of the Sub-Fund, the following PAIs are considered:
- Carbon footprint (PAI 2, Table 1)
- Water and waste indicators (PAI 7-9, Table 1). Robeco will use on water and waste footprint until data quality and coverage of the PAIs will improve.

Post-investment, the following principal adverse impacts on sustainability factors are taken into account:

- Via the application of the voting policy, the following PAIs are considered:
- All indicators related to GHG emissions (PAI 1-6, Table 1)
- Indicators in related to social and employee matters (PAI 10-13, Table 1; PAI 5-8, Table 3)
- o Via Robeco's entity engagement program, the following PAIs are considered:
- All indicators related to Climate and other environment-related indicators (PAI 1-9, Table 1)
- Violations of the UN Global Compact Principles and Organisation for Economic Cooperation and Development (OECD) Guidelines for Multinational Enterprises (PAI 10, Table 1)
- In addition, based on a yearly review of Robeco's performance on all mandatory and selected voluntary indicators, holdings of the Sub-fund that cause adverse impact might be selected for engagement.

More information is available via Robeco's Principal Adverse Impact Statement, published on Robeco's website. The Sub-fund will periodically report how it has considered the principal adverse impacts of its investments in the Company's annual report, which will be made available each year on or before 30 April at the Sub-fund page highlighted in final section of this document.



January 2023

What investment strategy does this financial product follow?

Robeco Sustainable Asian Stars Equities is an actively managed fund that invests in stocks of the most attractive companies in Asia. The selection of these stocks is based on fundamental analysis as described in the Investment policy strategy paragraph in Appendix I of this Prospectus. The strategy integrates sustainability indicators on a continuous basis as part of the stock selection process. Amongst others, the Sub-fund applies norms-based and activity-based exclusions, Robeco's good governance policy and considers Principal Adverse Impacts in the investment process.

What are the binding elements of the investment strategy used to select the investments to attain each of the environmental or social characteristics promoted by this financial product?

The Sub-fund has the following binding elements:

No

- The Sub-fund's portfolio complies with Robeco's Exclusion Policy (https://www.robeco.com/docm/docu-exclusion-policy.pdf), that is based on exclusion criteria with regards to products and business practices that Robeco believes are detrimental to society and incompatible with sustainable investment strategies. This means that the Sub-fund has 0% exposure to excluded securities, taking into account a grace period. Information with regards to the effects of the exclusions on the Sub-fund's universe can be found at https://www.robeco.com/docm/docu-exclusion-list.pdf
- 2. The Sub-fund avoids investment in companies that are in breach of the ILO standards, UNGPs, UNGC or OECD Guidelines for Multinational Enterprises. Companies that breach the international norms will be excluded from the investment universe. All equity holdings have a granted right to vote and Robeco exerts that right by voting according to Robeco's Proxy Voting Policy, unless impediments occur (e.g. share blocking). Robeco's Proxy Voting Policy can be found at https://www.robeco.com/docm/docu-robeco-stewardship-policy.pdf.
- 3. The Sub-fund's weighted carbon, water and waste footprint score is 20% better than that of the general market index
- 4. The Sub-fund's weighted average ESG score is better than that of the general market index.

The investment strategy guides investment decisions based on factors such as investment objectives and risk tolerance.

- elevated sustainability risk, based on the market weight in the portfolio taking into account regional differences and benchmark. Each investment with an ESG Risk rating of higher than 40 requires separate approval by a dedicated committee of SI specialists, compliance and risk management that oversees the bottom-up sustainability analysis.

 What is the committed minimum rate to reduce the scope of the
 - What is the committed minimum rate to reduce the scope of the investments considered prior to the application of that investment strategy?

Investments with an elevated sustainability risk are defined by Robeco as companies with an ESG Risk Rating of 40 and higher. The Sub-fund is limited to a maximum exposure of 5% to investments with an

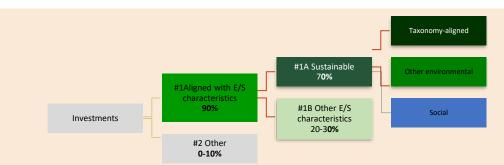
The Sub-Fund does not commit to a minimum rate to reduce the scope of investments prior to the application of the investment strategy.

What is the policy to assess good governance practices of the investee companies?

Robeco has a Good Governance policy to assess governance practices of companies. The policy describes how Robeco determines if and when a company does not follow good governance practices and is therefore excluded from the initial investment universe for Article 8 and 9 products. Robeco's Good Governance policy applies to the Sub-fund and tests on a set of governance criteria that reflect widely recognized industry-established norms and include topics as employee relations, management structure, tax compliance and remuneration. A link to the good governance test is made available in the final section of this document.

What is the asset allocation planned for this financial product?

At least 90% of the investments are aligned with the E/S characteristics of the Sub-fund. The Sub-fund plans to make a minimum of 70% sustainable investments, measured by positive scores via Robeco's SDG Framework. The investments in the category Other, estimated between 0-10%, are mostly in cash and cash equivalents. The planned asset allocation is monitored continuously, and evaluated on a yearly basis.



#1 Aligned with E/S characteristics includes the investments of the financial product used to attain the environmental or social characteristics promoted by the financial product.

#20ther includes the remaining investments of the financial product which are neither aligned with the environmental or social characteristics, nor are qualified as sustainable investments.

The category **#1 Aligned with E/S characteristics** covers:

- The sub-category **#1A Sustainable** covers sustainable investments with environmental or social objectives
- The sub-category **#1B Other E/S characteristics** covers investments aligned with the environmental or social characteristics that do not qualify as sustainable investments.
 - How does the use of derivatives attain the environmental or social characteristics promoted by the financial product?

The Sub-fund does not make use of derivatives to attain the environmental or social characteristics promoted by the financial product. The Sub-fund may make use of derivatives for both hedging, liquidity and efficient

Good governance practices include sound management structures, employee relations, remuneration of staff and tax compliance.



Asset allocation describes the share of investments in specific assets.

Taxonomy-aligned activities are expressed as a share of:

- turnover
 reflecting the
 share of revenue
 from green
 activities of
 investee
 companies
- capital
 expenditure
 (CapEx) showing
 the green
 investments made
 by investee
 companies, e.g. for
 a transition to a
 green economy.
- operational expenditure (OpEx) reflecting green operational activities of investee companies.

January 2023 717 / 1075

portfolio management as well as investment purposes. Exchange traded and over-the-counter derivatives are permitted, including but not limited to futures, swaps, options and currency forwards. Whilst the Subfund may use derivatives both for investment purposes as well as for hedging and efficient portfolio management, it does not utilize derivatives for such purposes outside the intended share of investments allocated to the 'Other' category.


In case the Sub-fund uses derivatives, the underlying shall comply with the investment policy. Where relevant, minimum environmental or social safeguards are taken into account.




To what minimum extent are sustainable investments with an environmental objective aligned with the EU Taxonomy?

0%. The Sub-fund does not intend to make Taxonomy-aligned investments. It cannot be excluded that among the Sub-fund's holdings certain investments are Taxonomy aligned. The Sub-fund will report on Taxonomy-aligned investment in the periodic disclosures. In the future, once data-availability in relation to the EU Taxonomy will improve, Robeco might consider setting a target based on turnover or CAPEX. Robeco currently relies on third-party data, including data in relation to companies that do not disclose on the EU Taxonomy alignment of their activities. EU Taxonomy-alignment data is not yet subject to a review by third parties. The Sub-fund only makes investments in equity and therefore it does not have sovereign exposures. The expected level of alignment with and without sovereign bonds is the same.

The two graphs below show in green the minimum percentage of investments that are aligned with the EU Taxonomy. As there is no appropriate methodology to determine the Taxonomy-alignment of sovereign bonds*, the first graph shows the Taxonomy alignment in relation to all the investments of the financial product including sovereign bonds, while the second graph shows the Taxonomy alignment only in relation to the investments of the financial product other than sovereign bonds.





- * For the purpose of these graphs, 'sovereign bonds' consist of all sovereign exposures
 - What is the minimum share of investments in transitional and enabling activities?

0%.



What is the minimum share of sustainable investments with an environmental objective that are not aligned with the EU Taxonomy?

The Sub-fund intends to make sustainable investments, measured as positive scores via Robeco's SDG Framework. Among those could be investments with environmental objectives that do not qualify as Taxonomy-aligned. The environmental objectives of the Sub-fund are attained by investing in companies that score positively on SDG 12 (Responsible consumption and production), SDG 13 (Climate action), SDG 14 (Life below water), and SDG 15 (Life on land) in Robeco's SDG Framework. While the sum of sustainable investments with an environmental objective and socially sustainable investments always adds up to the Subfund's minimum proportion of 70% sustainable investments, we do not commit to a minimum share of sustainable investments with an environmental objective because the Sub-fund's investment strategy does not have a specific environmental investment objective. Therefore, the minimum share of sustainable investments with an environmental objective is 0%.

Enabling activities
directly enable
other activities to
make a substantial
contribution to an
environmental
objective.
Transitional
activities are
activities for which
low-carbon
alternatives are not
yet available and
among others have
greenhouse gas

emission levels corresponding to

performance.

the best

are sustainable investments with an environmental objective that do not take into account the criteria for environmentally sustainable economic activities under the EU Taxonomy.

January 2023 718 / 1075



What is the minimum share of socially sustainable investments?

The Sub-fund intends to make sustainable investments, measured as positive scores via Robeco's SDG Framework. Among those could be investments with social objectives. The social objectives of the Sub-fund are attained by investing in companies that score positively on SDG 1 (No poverty), SDG 2 (Zero hunger), SDG 3 (Good health and well-being), SDG 4 (Quality education), SDG 5 (Gender equality), SDG 6 (Clear water and sanitation), SDG 7 (Affordable and clean energy), SDG 8 (Decent work and economic growth), SDG 9 (Industry, innovation and infrastructure), SDG 10 (Reduced inequalities), SDG 11 (Sustainable cities and communities), SDG 16 (Peace, justice and strong institutions) and SDG 17 (Partnerships for the goals), in Robeco's SDG Framework. While the sum of socially sustainable investments and sustainable investments with an environmental objective always adds up to the Sub-fund's minimum proportion of 70% sustainable investments, we do not commit to a minimum share of socially sustainable investment objective. Therefore, the minimum share of socially sustainable investment objective. Therefore, the minimum share of socially sustainable investments is 0%.

What investments are included under "#2 Other", what is their purpose and are there any minimum environmental or social safeguards?

The type of instruments included under "#2 Other" and their purpose are outlined in Annex I of this Prospectus under the header 'Financial instruments and investment restrictions'. Amongst others, the use of cash, cash equivalents and derivatives is included under "#2 Other". The Sub-fund may make use of derivatives for hedging, liquidity and efficient portfolio management as well as investment purposes (in line with the investment policy). Where relevant, minimum environmental or social safeguards apply to the underlying securities.



Reference benchmarks are

indexes to measure whether

the financial

social

product attains the environmental or

characteristics that

they promote.

Is a specific index designated as a reference benchmark to determine whether this financial product is aligned with the environmental and/or social characteristics that it promotes?

Not applicable

How is the reference benchmark continuously aligned with each of the environmental or social characteristics promoted by the financial product?

Not applicable

How is the alignment of the investment strategy with the methodology of the index ensured on a continuous basis?

Not applicable

How does the designated index differ from a relevant broad market index?

Not applicable

Where can the methodology used for the calculation of the designated index be found?

Not applicable



Where can I find more product specific information online?

- More product-specific information can be found on the website: https://www.robeco.com/en/funds/
- o Robeco's PAI Statement can be accessed via the following link: https://www.robeco.com/docm/docu-robeco-principal-adverse-impact-statement.pdf

January 2023 719 / 1075

o Robeco's Good Governance test can be accessed via the following link: https://www.robeco.com/docm/docu-robeco-good-governance-policy.pdf

January 2023 720 / 1075

j) Robeco BP US Large Cap Equities

Pre-contractual disclosure for the financial products referred to in Article 8, paragraphs 1, 2 and 2a, of Regulation (EU) 2019/2088 and Article 6, first paragraph, of Regulation (EU) 2020/852

Product name: Robeco BP US Large Cap Equities Legal entity identifier: 213800J0Q7MWBS9GH642

Environmental and/or social characteristics

Does this financial product have a sustainable investment objective?		
Yes	● ○ 🗶 No	
It will make a minimum of sustainable investments with an environmental objective:% in economic activities that qualify as environmentally sustainable under the EU Taxonomy in economic activities that do not qualify as environmentally sustainable under the EU Taxonomy	 It promotes Environmental/Social (E/S) characteristics and while it does not have as its objective a sustainable investment, it will have a minimum proportion of 30% of sustainable investments with an environmental objective in economic activities that qualify as environmentally sustainable under the EU Taxonomy with an environmental objective in economic activities that do not qualify as environmentally sustainable under the EU Taxonomy with a social objective 	
It will make a minimum of sustainable investments with a social objective:%	It promotes E/S characteristics, but will not make any sustainable investments	

environmentally sustainable economic activities. That Regulation does not lay down a list of socially sustainable economic activities. Sustainable investments with an environmental objective might be aligned with the

Taxonomy or not.

Sustainable investment means
an investment in an

economic activity

social objective, provided that the investment does not significantly harm any environmental or social objective and that the investee companies

follow good governance practices.

The **EU Taxonomy** is a classification system laid down in Regulation (EU) 2020/852,

establishing a list of

that contributes to an environmental or



Sustainability indicators measure how the environmental or social characteristics promoted by the financial product are

attained.

What environmental and/or social characteristics are promoted by this financial product?

The Sub-fund has the following E/S characteristics:

- 1. The Sub-fund promotes certain minimum environmental and social standards and therefore applies exclusion criteria with regards to products and business practices that Robeco believes are detrimental to society and incompatible with sustainable investment strategies.
- 2. The Sub-fund promotes adherence to and conducting business activities in accordance with the United Nations Universal Declaration of Human Rights, the International Labor Organization's (ILO) labor standards, the United Nations Guiding Principles for Business and Human Rights (UNGPs), the United Nations Global Compact (UNGC) and the OECD Guidelines for Multinational Enterprises, by scrutinizing companies that violate these principles.

January 2023 721 / 1075

- 3. The Sub-fund promotes good governance and sustainable corporate practices through proxy voting, which contributes to long-term shareholder value creation. This includes taking an active stance on social and environmental topics through Robeco's proxy voting policy.
- 4. The Sub-fund limits investing in companies with an elevated sustainability risk based on ESG risk scores whereas all such investments require separate approval of a dedicated committee that oversees that all investments are substantiated and eligible based on a fundamental review on the sustainability risk.
- 5. The Sub-fund promotes having a lower carbon footprint than the general market index.

There is no reference benchmark designated for the purpose of attaining the environmental or social characteristics promoted by the Sub-fund.

What sustainability indicators are used to measure the attainment of each of the environmental or social characteristics promoted by this financial product?

The Sub-fund has the following sustainability indicators:

- 1. The % of investments in securities that are on Robeco's Exclusion list as result of the application of Robeco's Exclusion policy.
- 2. The number of companies that are in violation of the ILO standards, UNGPs, UNGC or OECD Guidelines for Multinational Enterprises and hence are a part of the Enhanced Engagement program.
- 3. The number of holdings and agenda items voted.
- 4. The % of holdings with an elevated sustainability risk profile.
- 5. The weighted carbon footprint score of the Sub-fund compared to the general market index.
 - What are the objectives of the sustainable investments that the financial product partially intends to make and how does the sustainable investment contribute to such objectives?

The sustainable investments aim to contribute to the UN Sustainable Development Goals, that have both social and environmental objectives. Robeco uses its proprietary SDG Framework and related SDG scores to determine which issuers constitute a sustainable investment as referred to in art 2(17) SFDR. Positive SDG scores (+1, +2, +3) are regarded as sustainable investments.

How do the sustainable investments that the financial product partially intends to make, not cause significant harm to any environmental or social sustainable investment objective?

The sustainable investments do no significant harm to any environmental or social sustainable investment objective by considering a principal adverse impact and aligning with the OECD Guidelines for Multinational Enterprises and the UN Guiding Principles on Business and Human Rights. In addition, sustainable investments score positively on Robeco's SDG Framework, and therefore do not cause significant harm.

How have the indicators for adverse impacts on sustainability factors been taken into account?

A detailed description of the incorporation of principal adverse impacts is available via Robeco's Principal Adverse Impact Statement published on the Robeco website. In this statement, Robeco sets out its approach to identifying and prioritizing principal adverse impact, and how principal adverse impacts are considered as part of Robeco's investment due diligence process and procedures relating to research and analysis, exclusions and restrictions and/or voting and engagement. For sustainable investments, the PAI indicators have been taken into account by ensuring that the investments do no significant harm to any environmental or social objective. For this purpose, many PAI indicators are either directly or indirectly included in Robeco's SDG Framework to determine whether a company has significant impacts on the SDGs related to the PAI indicators.

How are the sustainable investments aligned with the OECD Guidelines for Multinational Enterprises and the UN Guiding Principles on Business and Human Rights? Details:

January 2023 722 / 1075

The sustainable investments are aligned with the OECD Guidelines for Multinational Enterprises and the UN Guiding Principles on Business and Human Rights via both Robeco's Exclusion Policy and Robeco's SDG Framework.

Robeco's Exclusion Policy includes an explanation of how Robeco acts in accordance with the International Labor Organization (ILO) standards, United Nations Guiding Principles (UNGPs), United Nations Global Compact (UNGC) Principles and the Organization for Economic Co-operation and Development (OECD) Guidelines for Multinational Enterprises and is guided by these international treaties to assess the behavior of companies. Robeco continuously screens its investments for breaches of these principles. In case of a breach, the company will be excluded or engaged with, and is not considered a sustainable investment. Robeco's SDG Framework screens for breaches on these principles in the final step of the framework. In this step, Robeco checks whether the company concerned has been involved in any controversies. Involvement in any controversy will result in a negative SDG score for the company, meaning it is not a sustainable investment.

The EU Taxonomy sets out a "do not significant harm" principle by which Taxonomy-aligned investments should not significantly harm EU Taxonomy objectives and is accompanied by specific EU criteria.

The "do no significant harm" principle applies only to those investments underlying the financial product that take into account the EU criteria for environmentally sustainable economic activities. The investments underlying the remaining portion of this financial product do not take into account the EU criteria for environmentally sustainable economic activities.

Any other sustainable investments must also not significantly harm any environmental or social objectives.



Does this financial product consider principal adverse impacts on sustainability factors?

×

Yes, _____

The Sub-fund considers principal adverse impacts on sustainability factors as referred to in Annex I of the SFDR Delegated Act.

Pre-investment, the following principal adverse impacts on sustainability factors are considered:

- o Via the applied normative and activity-based exclusions, the following PAIs are considered:
- Exposure to companies active in the fossil fuel sector (PAI 4, Table 1)
- Violations of the UN Global Compact Principles and Organisation for Economic Cooperation and Development (OECD) Guidelines for Multinational Enterprises (PAI 10, Table 1)
- Activities negatively affecting biodiversity-sensitive areas (PAI 7, Table 1). The consideration of this PAI is currently restricted to applying exclusions to palm oil producing companies and for any breaches to the UNGC, UNGP and OECD Guidelines for Multinational Enterprises in relation to biodiversity.
- Exposure to controversial weapons (anti-personnel mines, cluster munitions, chemical weapons (PAI 14, Table 1)
- Via the ESG integration process, as part of the investment due diligence policies and procedures, the following PAIs are considered:

Principal adverse impacts are the most significant negative impacts of investment decisions on sustainability factors relating to environmental, social and employee matters, respect for human rights, anticorruption and antibribery matters.

January 2023 723 / 1075

- All indicators related to GHG emissions, as part of the required Climate Risk analysis (PAI 1-6, Table 1, PAI 4, Table 2)
- Biodiversity, water and waste indicators (PAI 7-9, Table 1)
- Board gender diversity (PAI 13, Table 1)

Post-investment, the following principal adverse impacts on sustainability factors are taken into account:

- Via the application of the voting policy, the following PAIs are considered:
- All indicators related to GHG emissions (PAI 1-6, Table 1)
- Indicators related to social and employee matters (PAI 10-13, Table 1; PAI 5-8, Table 3)
- Via Robeco's entity engagement program, the following PAIs are considered:
- All indicators related to Climate and other environment-related indicators (PAI 1-9, Table 1)
- Violations of the UN Global Compact Principles and Organisation for Economic Cooperation and Development (OECD) Guidelines for Multinational Enterprises (PAI 10, Table 1). On an ongoing basis, the investment universe is scanned for controversial behavior in relation to the aforementioned principles and guidelines.
- In addition, based on a yearly review of Robeco's performance on all mandatory and selected voluntary indicators, holdings of the Sub-fund that cause adverse impact might be selected for engagement.

More information is available via Robeco's Principal Adverse Impact Statement, published on Robeco's website. The Sub-fund will periodically report how it has considered the principal adverse impacts of its investments in the Company's annual report, which will be made available each year on or before 30 April at the Sub-fund page highlighted in final section of this document.



No



What investment strategy does this financial product follow?

Robeco BP US Large Cap Equities is an actively managed fund that invests in large-cap stocks in the United States. The selection of these stocks is based on fundamental analysis as described in the Investment policy strategy paragraph in Appendix I of this Prospectus. The strategy integrates sustainability indicators on a continuous basis as part of the stock selection process. Amongst others, the Sub-fund applies normsbased and activity-based exclusions, Robeco's good governance policy and considers Principal Adverse Impacts in the investment process.

What are the binding elements of the investment strategy used to select the investments to attain each of the environmental or social characteristics promoted by this financial product?

The Sub-fund has the following binding elements:

- Robeco's 1 Sub-fund's portfolio complies with (https://www.robeco.com/docm/docu-exclusion-policy.pdf) that is based on exclusion criteria with regards to products and business practices that Robeco believes are detrimental to society and incompatible with sustainable investment strategies. This means that the Sub-fund has 0% exposure to excluded securities, taking into account a grace period. Information with regards to the effects of the exclusions on the Sub-fund's universe can be found at https://www.robeco.com/docm/docu-exclusion-list.pdf.
- 2. The Sub-fund scrutinizes investment in companies that are in breach of the ILO standards, UNGPs, UNGC or OECD Guidelines for Multinational Enterprises. If a company in the portfolio breaches one of the international guidelines during the investment period, the company will become part of the Enhanced Engagement program.

The investment strategy guides investment decisions based on factors such as investment objectives and risk tolerance.

> January 2023 724 / 1075

- 3. All equity holdings have a granted right to vote and Robeco exerts that right by voting according to Robeco's Proxy Voting Policy, unless impediments occur (e.g. share blocking). Robeco's Proxy Voting Policy can be found at https://www.robeco.com/docm/docu-robeco-stewardshippolicy.pdf.
- 4. Investments with an elevated sustainability risk are defined by Robeco as companies with an ESG Risk Rating of 40 and higher. The Sub-fund is limited to a maximum exposure of 3% to investments with an elevated sustainability risk, based on the market weight in the portfolio taking into account regional differences and benchmark. Each investment with an ESG Risk rating of higher than 40 requires separate approval by a dedicated committee of SI specialists, compliance and risk management that oversees the bottom-up sustainability analysis.
- 5. The Sub-fund's weighted carbon footprint score is better than that of the general market index.
 - What is the committed minimum rate to reduce the scope of the investments considered prior to the application of that investment strategy?

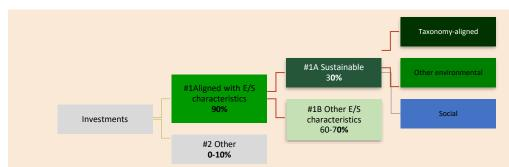
The Sub-Fund does not commit to a minimum rate to reduce the scope of investments prior to the application of the investment strategy.

What is the policy to assess good governance practices of the investee companies?

Robeco has a Good Governance policy to assess governance practices of companies. The policy describes how Robeco determines if and when a company does not follow good governance practices and is therefore excluded from the initial investment universe for Article 8 and 9 products. Robeco's Good Governance policy applies to the Sub-fund and tests on a set of governance criteria that reflect widely recognized industryestablished norms and include topics as employee relations, management structure, tax compliance and remuneration. A link to the good governance test is made available in the final section of this document.

What is the asset allocation planned for this financial product?

At least 90% of the investments are aligned with the E/S characteristics of the Sub-fund. The Sub-fund plans to make a minimum of 30% sustainable investments, measured by positive scores via Robeco's SDG Framework. The investments in the category Other, estimated between 0-10%, are mostly in cash and cash equivalents. The planned asset allocation is monitored continuously, and evaluated on a yearly basis.



#1 Aligned with E/S characteristics includes the investments of the financial product used to attain the environmental or social characteristics promoted by the financial product.

#2Other includes the remaining investments of the financial product which are neither aligned with the environmental or social characteristics, nor are qualified as sustainable investments.

The category #1 Aligned with E/S characteristics covers:

- The sub-category #1A Sustainable covers sustainable investments with environmental or social objectives.
- The sub-category #1B Other E/S characteristics covers investments aligned with the environmental or social characteristics that do not qualify as sustainable investments.

Good governance practices include sound management structures, employee relations, remuneration of staff and tax compliance.



describes the share of investments in specific assets.

> January 2023 725 / 1075

Taxonomy-aligned activities are expressed as a share of:

- turnover
 reflecting the
 share of revenue
 from green
 activities of
 investee
 companies
- capital
 expenditure
 (CapEx) showing
 the green
 investments made
 by investee
 companies, e.g. for
 a transition to a
 green economy.
- operational expenditure (OpEx) reflecting green operational activities of investee companies.

Enabling activities directly enable other activities to make a substantial contribution to an environmental objective.

Transitional activities are activities for which low-carbon alternatives are not yet available and among others have greenhouse gas emission levels corresponding to the best performance.



How does the use of derivatives attain the environmental or social characteristics promoted by the financial product?


The Sub-fund does not make use of derivatives to attain the environmental or social characteristics promoted by the financial product. The Sub-fund may make use of derivatives for both hedging, liquidity and efficient portfolio management as well as investment purposes. Exchange traded and over-the-counter derivatives are permitted, including but not limited to futures, swaps, options and currency forwards. Whilst the Subfund may use derivatives both for investment purposes as well as for hedging and efficient portfolio management, it does not utilize derivatives for such purposes outside the intended share of investments allocated to the 'Other' category.


In case the Sub-fund uses derivatives, the underlying shall comply with the investment policy. Where relevant, minimum environmental or social safeguards are taken into account.

To what minimum extent are sustainable investments with an environmental objective aligned with the EU Taxonomy?

0%. The Sub-fund does not intend to make Taxonomy-aligned investments. It cannot be excluded that among the Sub-fund's holdings certain investments are Taxonomy aligned. The Sub-fund will report on Taxonomy-aligned investment in the periodic disclosures. In the future, once data-availability in relation to the EU Taxonomy will improve, Robeco might consider setting a target based on turnover or CAPEX. Robeco currently relies on third-party data, including data in relation to companies that do not disclose on the EU Taxonomy alignment of their activities. EU Taxonomy-alignment data is not yet subject to a review by third parties. The Sub-fund only makes investments in equity and therefore it does not have sovereign exposures. The expected level of alignment with and without sovereign bonds is the same.

The two graphs below show in green the minimum percentage of investments that are aligned with the EU Taxonomy. As there is no appropriate methodology to determine the Taxonomy-alignment of sovereign bonds*, the first graph shows the Taxonomy alignment in relation to all the investments of the financial product including sovereign bonds, while the second graph shows the Taxonomy alignment only in relation to the investments of the financial product other than sovereign bonds.





- * For the purpose of these graphs, 'sovereign bonds' consist of all sovereign exposures
 - What is the minimum share of investments in transitional and enabling activities?

0%.



What is the minimum share of sustainable investments with an environmental objective that are not aligned with the EU Taxonomy?

The Sub-fund intends to make sustainable investments, measured as positive scores via Robeco's SDG Framework. Among those could be investments with environmental objectives that do not qualify as Taxonomy-aligned. The environmental objectives of the Sub-fund are attained by investing in companies that score positively on SDG 12 (Responsible consumption and production), SDG 13 (Climate action), SDG 14 (Life below water), and SDG 15 (Life on land) in Robeco's SDG Framework. While the sum of sustainable investments with an environmental objective and socially sustainable investments always adds up to the Subfund's minimum proportion of 30% sustainable investments, we do not commit to a minimum share of sustainable investments with an environmental objective because the Sub-fund's investment strategy does not have a specific environmental investment objective. Therefore, the minimum share of sustainable investments with an environmental objective is 0%.

January 2023 726 / 1075



What is the minimum share of socially sustainable investments?

The Sub-fund intends to make sustainable investments, measured as positive scores via Robeco's SDG Framework. Among those could be investments with social objectives. The social objectives of the Sub-fund are attained by investing in companies that score positively on SDG 1 (No poverty), SDG 2 (Zero hunger), SDG 3 (Good health and well-being), SDG 4 (Quality education), SDG 5 (Gender equality), SDG 6 (Clear water and sanitation), SDG 7 (Affordable and clean energy), SDG 8 (Decent work and economic growth), SDG 9 (Industry, innovation and infrastructure), SDG 10 (Reduced inequalities), SDG 11 (Sustainable cities and communities), SDG 16 (Peace, justice and strong institutions) and SDG 17 (Partnerships for the goals), in Robeco's SDG Framework. While the sum of socially sustainable investments and sustainable investments with an environmental objective always adds up to the Sub-fund's minimum proportion of 30% sustainable investments, we do not commit to a minimum share of socially sustainable investment objective. Therefore, the minimum share of socially sustainable investment objective. Therefore, the minimum share of socially sustainable investments is 0%.

What investments are included under "#2 Other", what is their purpose and are there any minimum environmental or social safeguards?

The type of instruments included under "#2 Other" and their purpose are outlined in Annex I of this Prospectus under the header 'Financial instruments and investment restrictions'. Amongst others, the use of cash, cash equivalents and derivatives is included under "#2 Other". The Sub-fund may make use of derivatives for hedging, liquidity and efficient portfolio management as well as investment purposes (in line with the investment policy). Where relevant, minimum environmental or social safeguards apply to the underlying securities.



Is a specific index designated as a reference benchmark to determine whether this financial product is aligned with the environmental and/or social characteristics that it promotes?

Not applicable

How is the reference benchmark continuously aligned with each of the environmental or social characteristics promoted by the financial product?

Not applicable

How is the alignment of the investment strategy with the methodology of the index ensured on a continuous basis?

Not applicable

How does the designated index differ from a relevant broad market index?

Not applicable

Where can the methodology used for the calculation of the designated index be found?

Not applicable

Where can I find more product specific information online?



- $\circ\quad$ More product-specific information can be found on the website:
 - https://www.robeco.com/en/funds/
- o Robeco's PAI Statement can be accessed via the following link: https://www.robeco.com/docm/docu-robeco-principal-adverse-impact-statement.pdf

January 2023 727 / 1075

Reference benchmarks are indexes to measure whether the financial product attains the environmental or social characteristics that

they promote.

o Robeco's Good Governance test can be accessed via the following link: https://www.robeco.com/docm/docu-robeco-good-governance-policy.pdf

January 2023 728 / 1075

Sustainable investment means
an investment in an

economic activity

social objective, provided that the investment does not significantly harm any environmental or social objective and that the investee companies

follow good governance practices.

The **EU Taxonomy** is a classification system laid down in Regulation (EU) 2020/852,

establishing a list of environmentally sustainable

economic activities. That Regulation does not lay down a list of socially sustainable economic activities.

investments with an environmental objective might be

Sustainable

that contributes to an environmental or

k) Robeco BP US Select Opportunities Equities

Pre-contractual disclosure for the financial products referred to in Article 8, paragraphs 1, 2 and 2a, of Regulation (EU) 2019/2088 and Article 6, first paragraph, of Regulation (EU) 2020/852

Product name: Robeco BP US Select Opportunities Equities

Legal entity identifier: 213800YIJJ667CDPK983

Environmental and/or social characteristics

Does this financial product have a sustainable investment objective?				
	Yes		×	No
sus	in economic activities that qualify as environmentally sustainable under the EU Taxonomy in economic activities that qualify as environmentally sustainable under the EU Taxonomy in economic activities that do not qualify as environmentally sustainable under the EU Taxonomy	×	chara its ok have	comotes Environmental/Social (E/S) acteristics and while it does not have as ojective a sustainable investment, it will a minimum proportion of 30% of ainable investments with an environmental objective in economic activities that qualify as environmentally sustainable under the EU Taxonomy with an environmental objective in economic activities that do not qualify as environmentally sustainable under the EU Taxonomy with a social objective
sus	vill make a minimum of stainable investments with a sial objective:%			omotes E/S characteristics, but will not e any sustainable investments

aligned with the Taxonomy or not.

What environmental and/or social characteristics are promoted by this financial product?

The Sub-fund has the following E/S characteristics:

- 1. The Sub-fund promotes certain minimum environmental and social standards and therefore applies exclusion criteria with regards to products and business practices that Robeco believes are detrimental to society and incompatible with sustainable investment strategies.
- 2. The Sub-fund promotes adherence to and conducting business activities in accordance with the United Nations Universal Declaration of Human Rights, the International Labor Organization's (ILO) labor standards, the United Nations Guiding Principles for Business and Human Rights (UNGPs), the United Nations Global Compact (UNGC) and the OECD Guidelines for Multinational Enterprises, by scrutinizing companies that violate these principles.

Sustainability indicators measure how the environmental or social characteristics promoted by the financial product are attained.

January 2023 729 / 1075



- 3. The Sub-fund promotes good governance and sustainable corporate practices through proxy voting, which contributes to long-term shareholder value creation. This includes taking an active stance on social and environmental topics through Robeco's proxy voting policy.
- 4. The Sub-fund limits investing in companies with an elevated sustainability risk based on ESG risk scores whereas all such investments require separate approval of a dedicated committee that oversees that all investments are substantiated and eligible based on a fundamental review on the sustainability risk.
- 5. The Sub-fund promotes having a lower carbon footprint than the general market index.

There is no reference benchmark designated for the purpose of attaining the environmental or social characteristics promoted by the Sub-fund.

What sustainability indicators are used to measure the attainment of each of the environmental or social characteristics promoted by this financial product?

The Sub-fund has the following sustainability indicators:

- 1. The % of investments in securities that are on Robeco's Exclusion list as result of the application of Robeco's Exclusion policy.
- 2. The number of companies that are in violation of the ILO standards, UNGPs, UNGC or OECD Guidelines for Multinational Enterprises and hence are a part of the Enhanced Engagement program.
- 3. The number of holdings and agenda items voted.
- 4. The % of holdings with an elevated sustainability risk profile.
- 5. The weighted carbon footprint score of the Sub-fund compared to the general market index.
 - What are the objectives of the sustainable investments that the financial product partially intends to make and how does the sustainable investment contribute to such objectives?

The sustainable investments aim to contribute to the UN Sustainable Development Goals, that have both social and environmental objectives. Robeco uses its proprietary SDG Framework and related SDG scores to determine which issuers constitute a sustainable investment as referred to in art 2(17) SFDR. Positive SDG scores (+1, +2, +3) are regarded as sustainable investments.

How do the sustainable investments that the financial product partially
intends to make, not cause significant harm to any environmental or social
sustainable investment objective?

The sustainable investments do no significant harm to any environmental or social sustainable investment objective by considering a principal adverse impact and aligning with the OECD Guidelines for Multinational Enterprises and the UN Guiding Principles on Business and Human Rights. In addition, sustainable investments score positively on Robeco's SDG Framework, and therefore do not cause significant harm.

How have the indicators for adverse impacts on sustainability factors been taken into account?

A detailed description of the incorporation of principal adverse impacts is available via Robeco's Principal Adverse Impact Statement published on the Robeco website. In this statement, Robeco sets out its approach to identifying and prioritizing principal adverse impact, and how principal adverse impacts are considered as part of Robeco's investment due diligence process and procedures relating to research and analysis, exclusions and restrictions and/or voting and engagement. For sustainable investments, the PAI indicators have been taken into account by ensuring that the investments do no significant harm to any environmental or social objective. For this purpose, many PAI indicators are either directly or indirectly included in Robeco's SDG Framework to determine whether a company has significant impacts on the SDGs related to the PAI indicators.

 How are the sustainable investments aligned with the OECD Guidelines for Multinational Enterprises and the UN Guiding Principles on Business and Human Rights? Details:

January 2023 730 / 1075

The sustainable investments are aligned with the OECD Guidelines for Multinational Enterprises and the UN Guiding Principles on Business and Human Rights via both Robeco's Exclusion Policy and Robeco's SDG Framework.

Robeco's Exclusion Policy includes an explanation of how Robeco acts in accordance with the International Labor Organization (ILO) standards, United Nations Guiding Principles (UNGPs), United Nations Global Compact (UNGC) Principles and the Organization for Economic Co-operation and Development (OECD) Guidelines for Multinational Enterprises and is guided by these international treaties to assess the behavior of companies. Robeco continuously screens its investments for breaches of these principles. In case of a breach, the company will be excluded or engaged with, and is not considered a sustainable investment. Robeco's SDG Framework screens for breaches on these principles in the final step of the framework. In this step, Robeco checks whether the company concerned has been involved in any controversies. Involvement in any controversy will result in a negative SDG score for the company, meaning it is not a sustainable investment.

The EU Taxonomy sets out a "do not significant harm" principle by which Taxonomy-aligned investments should not significantly harm EU Taxonomy objectives and is accompanied by specific EU criteria.

The "do no significant harm" principle applies only to those investments underlying the financial product that take into account the EU criteria for environmentally sustainable economic activities. The investments underlying the remaining portion of this financial product do not take into account the EU criteria for environmentally sustainable economic activities.

Any other sustainable investments must also not significantly harm any environmental or social objectives.



Does this financial product consider principal adverse impacts on sustainability factors?

x Yes, _____

The Sub-fund considers principal adverse impacts on sustainability factors as referred to in Annex I of the SFDR Delegated Act.

Pre-investment, the following principal adverse impacts on sustainability factors are considered:

- o Via the applied normative and activity-based exclusions, the following PAIs are considered:
- Exposure to companies active in the fossil fuel sector (PAI 4, Table 1)
- Violations of the UN Global Compact Principles and Organisation for Economic Cooperation and Development (OECD) Guidelines for Multinational Enterprises (PAI 10, Table 1)
- Activities negatively affecting biodiversity-sensitive areas (PAI 7, Table 1). The consideration of this
 PAI is currently restricted to applying exclusions to palm oil producing companies and for any
 breaches to the UNGC, UNGP and OECD Guidelines for Multinational Enterprises in relation to
 biodiversity.
- Exposure to controversial weapons (anti-personnel mines, cluster munitions, chemical weapons (PAI 14, Table 1)
- o Via the ESG integration process, as part of the investment due diligence policies and procedures, the following PAIs are considered:

Principal adverse impacts are the most significant negative impacts of investment decisions on sustainability factors relating to environmental, social and employee matters, respect for human rights, anticorruption and antibribery matters.

January 2023 731 / 1075

- All indicators related to GHG emissions, as part of the required Climate Risk analysis (PAI 1-6, Table 1, PAI 4, Table 2)
- Biodiversity, water and waste indicators (PAI 7-9, Table 1)
- Board gender diversity (PAI 13, Table 1)

Post-investment, the following principal adverse impacts on sustainability factors are taken into account:

- o Via the application of the voting policy, the following PAIs are considered:
- All indicators related to GHG emissions (PAI 1-6, Table 1)
- Indicators related to social and employee matters (PAI 10-13, Table 1; PAI 5-8, Table 3)
- Via Robeco's entity engagement program, the following PAIs are considered:
- All indicators related to Climate and other environment-related indicators (PAI 1-9, Table 1)
- Violations of the UN Global Compact Principles and Organisation for Economic Cooperation and Development (OECD) Guidelines for Multinational Enterprises (PAI 10, Table 1). On an ongoing basis, the investment universe is scanned for controversial behavior in relation to the aforementioned principles and guidelines.
- In addition, based on a yearly review of Robeco's performance on all mandatory and selected voluntary indicators, holdings of the Sub-fund that cause adverse impact might be selected for engagement.

More information is available via Robeco's Principal Adverse Impact Statement, published on Robeco's website. The Sub-fund will periodically report how it has considered the principal adverse impacts of its investments in the Company's annual report, which will be made available each year on or before 30 April at the Sub-fund page highlighted in final section of this document.





What investment strategy does this financial product follow?

Robeco BP US Select Opportunities Equities is an actively managed fund that invests in mid-cap stocks in the United States. The selection of these stocks is based on fundamental analysis as described in the Investment policy strategy paragraph in Appendix I of this Prospectus. The strategy integrates sustainability indicators on a continuous basis as part of the stock selection process. Amongst others, the Sub-fund applies norms-based and activity-based exclusions, Robeco's good governance policy and considers Principal Adverse Impacts in the investment process.

What are the binding elements of the investment strategy used to select the investments to attain each of the environmental or social characteristics promoted by this financial product?

The Sub-fund has the following binding elements:

- 1. The Sub-fund's portfolio complies with Robeco's Exclusion Policy (https://www.robeco.com/docm/docu-exclusion-policy.pdf) that is based on exclusion criteria with regards to products and business practices that Robeco believes are detrimental to society and incompatible with sustainable investment strategies. This means that the Sub-fund has 0% exposure to excluded securities, taking into account a grace period. Information with regards to the effects of the exclusions on the Sub-fund's universe can be found at https://www.robeco.com/docm/docu-exclusion-list.pdf.
- 2. The Sub-fund scrutinizes investment in companies that are in breach of the ILO standards, UNGPs, UNGC or OECD Guidelines for Multinational Enterprises. If a company in the portfolio breaches one of the international guidelines during the investment period, the company will become part of the Enhanced Engagement program.

The investment strategy guides investment decisions based on factors such as investment objectives and risk tolerance.

January 2023 732 / 1075

- 3. All equity holdings have a granted right to vote and Robeco exerts that right by voting according to Robeco's Proxy Voting Policy, unless impediments occur (e.g. share blocking). Robeco's Proxy Voting Policy can be found at https://www.robeco.com/docm/docu-robeco-stewardship-policy.pdf.
- 4. Investments with an elevated sustainability risk are defined by Robeco as companies with an ESG Risk Rating of 40 and higher. The Sub-fund is limited to a maximum exposure of 3% to investments with an elevated sustainability risk, based on the market weight in the portfolio taking into account regional differences and benchmark. Each investment with an ESG Risk rating of higher than 40 requires separate approval by a dedicated committee of SI specialists, compliance and risk management that oversees the bottom-up sustainability analysis.
- 5. The Sub-fund's weighted carbon footprint is better than that of the general market index.
 - What is the committed minimum rate to reduce the scope of the investments considered prior to the application of that investment strategy?

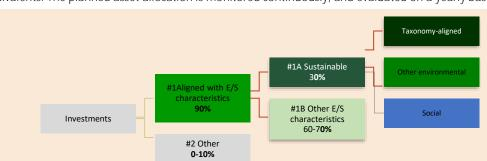
The Sub-Fund does not commit to a minimum rate to reduce the scope of investments prior to the application of the investment strategy.

What is the policy to assess good governance practices of the investee companies?

Robeco has a Good Governance policy to assess governance practices of companies. The policy describes how Robeco determines if and when a company does not follow good governance practices and is therefore excluded from the initial investment universe for Article 8 and 9 products. Robeco's Good Governance policy applies to the Sub-fund and tests on a set of governance criteria that reflect widely recognized industry-established norms and include topics as employee relations, management structure, tax compliance and remuneration. A link to the good governance test is made available in the final section of this document.

What is the asset allocation planned for this financial product?

At least 90% of the investments are aligned with the E/S characteristics of the Sub-fund. The Sub-fund plans to make a minimum of 30% sustainable investments, measured by positive scores via Robeco's SDG Framework. The investments in the category Other, estimated between 0-10%, are mostly in cash and cash equivalents. The planned asset allocation is monitored continuously, and evaluated on a yearly basis.



#1 Aligned with E/S characteristics includes the investments of the financial product used to attain the environmental or social characteristics promoted by the financial product.

#20ther includes the remaining investments of the financial product which are neither aligned with the environmental or social characteristics, nor are qualified as sustainable investments.

The category #1 Aligned with E/S characteristics covers:

- The sub-category **#1A Sustainable** covers sustainable investments with environmental or social objectives.
- The sub-category **#1B Other E/S characteristics** covers investments aligned with the environmental or social characteristics that do not qualify as sustainable investments.

Good governance practices include sound management structures, employee relations, remuneration of staff and tax compliance.



January 2023 733 / 1075

Taxonomy-aligned activities are expressed as a share of:

- turnover
 reflecting the
 share of revenue
 from green
 activities of
 investee
 companies
- capital
 expenditure
 (CapEx) showing
 the green
 investments made
 by investee
 companies, e.g. for
 a transition to a
 green economy.
- operational expenditure (OpEx) reflecting green operational activities of investee companies.

Enabling activities directly enable other activities to make a substantial contribution to an environmental objective.

Transitional activities are

objective.

Transitional
activities are
activities for which
low-carbon
alternatives are not
yet available and
among others have
greenhouse gas
emission levels
corresponding to
the best
performance.

How does the use of derivatives attain the environmental or social characteristics promoted by the financial product?

The Sub-fund does not make use of derivatives to attain the environmental or social characteristics promoted by the financial product. The Sub-fund may make use of derivatives for both hedging, liquidity and efficient portfolio management as well as investment purposes. Exchange traded and over-the-counter derivatives are permitted, including but not limited to futures, swaps, options and currency forwards. Whilst the Subfund may use derivatives both for investment purposes as well as for hedging and efficient portfolio management, it does not utilize derivatives for such purposes outside the intended share of investments allocated to the 'Other' category.

In case the Sub-fund uses derivatives, the underlying shall comply with the investment policy. Where relevant, minimum environmental or social safeguards are taken into account.




To what minimum extent are sustainable investments with an environmental objective aligned with the EU Taxonomy?

0%. The Sub-fund does not intend to make Taxonomy-aligned investments. It cannot be excluded that among the Sub-fund's holdings certain investments are Taxonomy aligned. The Sub-fund will report on Taxonomy-aligned investment in the periodic disclosures. In the future, once data-availability in relation to the EU Taxonomy will improve, Robeco might consider setting a target based on turnover or CAPEX. Robeco currently relies on third-party data, including data in relation to companies that do not disclose on the EU Taxonomy alignment of their activities. EU Taxonomy-alignment data is not yet subject to a review by third parties. The Sub-fund only makes investments in equity and therefore it does not have sovereign exposures. The expected level of alignment with and without sovereign bonds is the same.

The two graphs below show in green the minimum percentage of investments that are aligned with the EU Taxonomy. As there is no appropriate methodology to determine the Taxonomy-alignment of sovereign bonds*, the first graph shows the Taxonomy alignment in relation to all the investments of the financial product including sovereign bonds, while the second graph shows the Taxonomy alignment only in relation to the investments of the financial product other than sovereign bonds.





- * For the purpose of these graphs, 'sovereign bonds' consist of all sovereign exposures
 - What is the minimum share of investments in transitional and enabling activities?

0%.



What is the minimum share of sustainable investments with an environmental objective that are not aligned with the EU Taxonomy?

The Sub-fund intends to make sustainable investments, measured as positive scores via Robeco's SDG Framework. Among those could be investments with environmental objectives that do not qualify as Taxonomy-aligned. The environmental objectives of the Sub-fund are attained by investing in companies that score positively on SDG 12 (Responsible consumption and production), SDG 13 (Climate action), SDG 14 (Life below water), and SDG 15 (Life on land) in Robeco's SDG Framework. While the sum of sustainable investments with an environmental objective and socially sustainable investments always adds up to the Subfund's minimum proportion of 30% sustainable investments, we do not commit to a minimum share of sustainable investments with an environmental objective because the Sub-fund's investment strategy does not have a specific environmental investment objective. Therefore, the minimum share of sustainable investments with an environmental objective is 0%.

January 2023 734 / 1075



What is the minimum share of socially sustainable investments?

The Sub-fund intends to make sustainable investments, measured as positive scores via Robeco's SDG Framework. Among those could be investments with social objectives. The social objectives of the Sub-fund are attained by investing in companies that score positively on SDG 1 (No poverty), SDG 2 (Zero hunger), SDG 3 (Good health and well-being), SDG 4 (Quality education), SDG 5 (Gender equality), SDG 6 (Clear water and sanitation), SDG 7 (Affordable and clean energy), SDG 8 (Decent work and economic growth), SDG 9 (Industry, innovation and infrastructure), SDG 10 (Reduced inequalities), SDG 11 (Sustainable cities and communities), SDG 16 (Peace, justice and strong institutions) and SDG 17 (Partnerships for the goals), in Robeco's SDG Framework. While the sum of socially sustainable investments and sustainable investments with an environmental objective always adds up to the Sub-fund's minimum proportion of 30% sustainable investments, we do not commit to a minimum share of socially sustainable investment objective. Therefore, the minimum share of socially sustainable investment objective. Therefore, the minimum share of socially sustainable investment objective. Therefore, the minimum share of socially sustainable investments is 0%.



What investments are included under "#2 Other", what is their purpose and are there any minimum environmental or social safeguards?

The type of instruments included under "#2 Other" and their purpose are outlined in Annex I of this Prospectus under the header 'Financial instruments and investment restrictions'. Amongst others, the use of cash, cash equivalents and derivatives is included under "#2 Other". The Sub-fund may make use of derivatives for hedging, liquidity and efficient portfolio management as well as investment purposes (in line with the investment policy). Where relevant, minimum environmental or social safeguards apply to the underlying securities.



Is a specific index designated as a reference benchmark to determine whether this financial product is aligned with the environmental and/or social characteristics that it promotes?

Not applicable

How is the reference benchmark continuously aligned with each of the environmental or social characteristics promoted by the financial product?

Not applicable

How is the alignment of the investment strategy with the methodology of the index ensured on a continuous basis?

Not applicable

How does the designated index differ from a relevant broad market index?

Not applicable

Where can the methodology used for the calculation of the designated index be found?

Not applicable

Reference benchmarks are indexes to measure whether the financial product attains the environmental or social characteristics that they promote.

sustainable

environmental

not take into

sustainable

Taxonomy.

objective that **do**

account the criteria for environmentally

economic activities under the EU

investments with an

January 2023





Where can I find more product specific information online?

- More product-specific information can be found on the website: https://www.robeco.com/en/funds/
- o Robeco's PAI Statement can be accessed via the following link: https://www.robeco.com/docm/docu-robeco-principal-adverse-impact-statement.pdf
- o Robeco's Good Governance test can be accessed via the following link: https://www.robeco.com/docm/docu-robeco-good-governance-policy.pdf

January 2023 736 / 1075

I) Robeco Chinese A-share Equities

Pre-contractual disclosure for the financial products referred to in Article 8, paragraphs 1, 2 and 2a, of Regulation (EU) 2019/2088 and Article 6, first paragraph, of Regulation (EU) 2020/852

Product name: Robeco Chinese A-share Equities Legal entity identifier: 213800GE9C6GVRJ3AM62

Environmental and/or social characteristics

Does this financial product have a sustainable investment objective?		
Yes	• No	
It will make a minimum of sustainable investments with an environmental objective:% in economic activities that qualify as environmentally sustainable under the EU Taxonomy in economic activities that do not qualify as environmentally sustainable under the EU Taxonomy	 It promotes Environmental/Social (E/S) characteristics and while it does not have as its objective a sustainable investment, it will have a minimum proportion of 45% of sustainable investments with an environmental objective in economic activities that qualify as environmentally sustainable under the EU Taxonomy with an environmental objective in economic activities that do not qualify as environmentally sustainable under the EU Taxonomy with a social objective 	
It will make a minimum of sustainable investments with a social objective:%	It promotes E/S characteristics, but will not make any sustainable investments	

economic activities.
That Regulation does not lay down a list of socially sustainable economic activities.
Sustainable investments with an environmental objective might be aligned with the

Taxonomy or not.

Sustainable investment means an investment in an

economic activity

social objective, provided that the investment does not significantly harm any environmental or social objective and that the investee companies

follow good governance practices.

The **EU Taxonomy** is a classification system laid down in Regulation (EU) 2020/852,

establishing a list of environmentally sustainable

that contributes to an environmental or



What environmental and/or social characteristics are promoted by this financial product?

The Sub-fund has the following E/S characteristics:

- 1. The Sub-fund promotes certain minimum environmental and social safeguards through applying exclusion criteria with regards to products and business practices that Robeco believes are detrimental to society and incompatible with sustainable investment strategies.
- 2. The Sub-fund promotes adherence to and conducting business activities in accordance with the United Nations Universal Declaration of Human Rights, the International Labor Organization's (ILO) labor standards, the United Nations Guiding Principles for Business and Human Rights (UNGPs), the United Nations Global Compact (UNGC) and the OECD Guidelines for Multinational Enterprises, by scrutinizing companies that violate these principles.

Sustainability indicators measure how the environmental or social characteristics promoted by the financial product are attained.

January 2023 737 / 1075



- 3. The Sub-fund promotes good governance and sustainable corporate practices through proxy voting, which contributes to long-term shareholder value creation. This includes taking an active stance on social and environmental topics through Robeco's proxy voting policy.
- 4. The Sub-fund limits investing in companies with an elevated sustainability risk based on ESG risk scores whereas all such investments require separate approval of a dedicated committee that oversees that all investments are substantiated and eligible based on a fundamental review on the sustainability risk.
- 5. The Sub-fund's weighted average ESG score is better than that of the general market index.

There is no reference benchmark designated for the purpose of attaining the environmental or social characteristics promoted by the Sub-fund.

What sustainability indicators are used to measure the attainment of each of the environmental or social characteristics promoted by this financial product?

The Sub-fund has the following sustainability indicators:

- 1. The % of investments in securities that are on Robeco's Exclusion list as result of the application of Robeco's Exclusion policy.
- 2. The number of companies that are in violation of the ILO standards, UNGPs, UNGC or OECD Guidelines for Multinational Enterprises and hence are a part of the Enhanced Engagement program.
- 3. The number of holdings and agenda items voted.
- 4. The % of holdings with an elevated sustainability risk profile.
- 5. The Sub-fund's weighted average ESG score compared to the general market index.
- What are the objectives of the sustainable investments that the financial product partially intends to make and how does the sustainable investment contribute to such objectives?

The sustainable investments aim to contribute to the UN Sustainable Development Goals, that have both social and environmental objectives. Robeco uses its proprietary SDG Framework and related SDG scores to determine which issuers constitute a sustainable investment as referred to in art 2(17) SFDR. Positive SDG scores (+1, +2, +3) are regarded as sustainable investments.

How do the sustainable investments that the financial product partially
intends to make, not cause significant harm to any environmental or social
sustainable investment objective?

The sustainable investments do no significant harm to any environmental or social sustainable investment objective by considering a principal adverse impact and aligning with the OECD Guidelines for Multinational Enterprises and the UN Guiding Principles on Business and Human Rights. In addition, sustainable investments score positively on Robeco's SDG Framework, and therefore do not cause significant harm.

How have the indicators for adverse impacts on sustainability factors been taken into account?

A detailed description of the incorporation of principal adverse impacts is available via Robeco's Principal Adverse Impact Statement published on the Robeco website. In this statement, Robeco sets out its approach to identifying and prioritizing principal adverse impact, and how principal adverse impacts are considered as part of Robeco's investment due diligence process and procedures relating to research and analysis, exclusions and restrictions and/or voting and engagement. For sustainable investments, the PAI indicators have been taken into account by ensuring that the investments do no significant harm to any environmental or social objective. For this purpose, many PAI indicators are either directly or indirectly included in Robeco's SDG Framework to determine whether a company has significant impacts on the SDGs related to the PAI indicators.

How are the sustainable investments aligned with the OECD Guidelines for Multinational Enterprises and the UN Guiding Principles on Business and Human Rights? Details:

January 2023 738 / 1075

The sustainable investments are aligned with the OECD Guidelines for Multinational Enterprises and the UN Guiding Principles on Business and Human Rights via both Robeco's Exclusion Policy and Robeco's SDG Framework.

Robeco's Exclusion Policy includes an explanation of how Robeco acts in accordance with the International Labor Organization (ILO) standards, United Nations Guiding Principles (UNGPs), United Nations Global Compact (UNGC) Principles and the Organization for Economic Co-operation and Development (OECD) Guidelines for Multinational Enterprises and is guided by these international treaties to assess the behavior of companies. Robeco continuously screens its investments for breaches of these principles. In case of a breach, the company will be excluded or engaged with, and is not considered a sustainable investment. Robeco's SDG Framework screens for breaches on these principles in the final step of the framework. In this step, Robeco checks whether the company concerned has been involved in any controversies. Involvement in any controversy will result in a negative SDG score for the company, meaning it is not a sustainable investment.

The EU Taxonomy sets out a "do not significant harm" principle by which Taxonomy-aligned investments should not significantly harm EU Taxonomy objectives and is accompanied by specific EU criteria.

The "do no significant harm" principle applies only to those investments underlying the financial product that take into account the EU criteria for environmentally sustainable economic activities. The investments underlying the remaining portion of this financial product do not take into account the EU criteria for environmentally sustainable economic activities.

Any other sustainable investments must also not significantly harm any environmental or social objectives.



Does this financial product consider principal adverse impacts on sustainability factors?

×

Yes, _____

The Sub-fund considers principal adverse impacts on sustainability factors as referred to in Annex I of the SFDR Delegated Act.

Pre-investment, the following principal adverse impacts on sustainability factors are considered:

- o Via the applied normative and activity-based exclusions, the following PAIs are considered:
- Exposure to companies active in the fossil fuel sector (PAI 4, Table 1)
- Violations of the UN Global Compact Principles and Organisation for Economic Cooperation and Development (OECD) Guidelines for Multinational Enterprises (PAI 10, Table 1)
- Activities negatively affecting biodiversity-sensitive areas (PAI 7, Table 1). The consideration of this PAI is currently restricted to applying exclusions to palm oil producing companies and for any breaches to the UNGC, UNGP and OECD Guidelines for Multinational Enterprises in relation to biodiversity.
- Exposure to controversial weapons (anti-personnel mines, cluster munitions, chemical weapons (PAI 14, Table 1)
- o Via the ESG integration process, as part of the investment due diligence policies and procedures, the following PAIs are considered:

Principal adverse impacts are the most significant negative impacts of investment decisions on sustainability factors relating to environmental, social and employee matters, respect for human rights, anticorruption and antibribery matters.

January 2023 739 / 1075

- All indicators related to GHG emissions, as part of the required Climate Risk analysis (PAI 1-6, Table 1, PAI 4, Table 2)
- Biodiversity, water and waste indicators (PAI 7-9, Table 1)
- Board gender diversity (PAI 13, Table 1)

Post-investment, the following principal adverse impacts on sustainability factors are taken into account:

- Via the application of the voting policy, the following PAIs are considered:
- All indicators related to GHG emissions (PAI 1-6, Table 1)
- Indicators related to social and employee matters (PAI 10-13, Table 1; PAI 5-8, Table 3)
- Via Robeco's entity engagement program, the following PAIs are considered:
- All indicators related to Climate and other environment-related indicators (PAI 1-9, Table 1)
- Violations of the UN Global Compact Principles and Organisation for Economic Cooperation and Development (OECD) Guidelines for Multinational Enterprises (PAI 10, Table 1). On an ongoing basis, the investment universe is scanned for controversial behavior in relation to the aforementioned principles and guidelines.
- In addition, based on a yearly review of Robeco's performance on all mandatory and selected voluntary indicators, holdings of the Sub-fund that cause adverse impact might be selected for engagement.

More information is available via Robeco's Principal Adverse Impact Statement, published on Robeco's website. The Sub-fund will periodically report how it has considered the principal adverse impacts of its investments in the Company's annual report, which will be made available each year on or before 30 April at the Sub-fund page highlighted in final section of this document.







What investment strategy does this financial product follow?

Robeco Chinese A-share Equities is an actively managed fund that invests in Chinese A-shares. The selection of these stocks is based on fundamental analysis as described in the Investment policy strategy paragraph in Appendix I of this Prospectus. The strategy integrates sustainability indicators on a continuous basis as part of the stock selection process. Amongst others, the Sub-fund applies normsbased and activity-based exclusions, Robeco's good governance policy and considers Principal Adverse Impacts in the investment process.

What are the binding elements of the investment strategy used to select the investments to attain each of the environmental or social characteristics promoted by this financial product?

The Sub-fund has the following binding elements:

- Sub-fund's Robeco's Exclusion 1. The portfolio complies with Policy (https://www.robeco.com/docm/docu-exclusion-policy.pdf), that is based on exclusion criteria with regards to products and business practices that Robeco believes are detrimental to society and incompatible with sustainable investment strategies. This means that the Subfund has 0% exposure to excluded securities, taking into account a grace period. Information with regards to the effects of the exclusions on the Sub-fund's universe can be found at https://www.robeco.com/docm/docu-exclusion-list.pdf.
- 2. The Sub-fund scrutinizes investment in companies that are in breach of the ILO standards, UNGPs, UNGC or OECD Guidelines for Multinational Enterprises. If a company in the portfolio breaches one of the international guidelines during the investment period, the company will become part of the Enhanced Engagement program.
- 3. All equity holdings have a granted right to vote and Robeco exerts that right by voting according to Robeco's Proxy Voting Policy, unless impediments occur (e.g. share blocking).

The investment **strategy** guides investment decisions based on factors such as investment objectives and risk tolerance.

> January 2023 740 / 1075

Robeco's Proxy Voting Policy can be found at https://www.robeco.com/docm/docu-robeco-stewardship-policy.pdf.

- 4. Investments with an elevated sustainability risk are defined by Robeco as companies with an ESG Risk Rating of 40 and higher. The Sub-fund is limited to a maximum exposure of 25% to investments with an elevated sustainability risk, based on the market weight in the portfolio taking into account regional differences and benchmark. Each investment with an ESG Risk rating of higher than 40 requires separate approval by a dedicated committee of SI specialists, compliance and risk management that oversees the bottom-up sustainability analysis.
- 5. The Sub-fund's weighted average ESG score is better than that of the general market index.
- What is the committed minimum rate to reduce the scope of the investments considered prior to the application of that investment strategy?

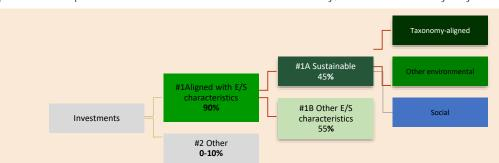
The Sub-Fund does not commit to a minimum rate to reduce the scope of investments prior to the application of the investment strategy.

What is the policy to assess good governance practices of the investee companies?

Robeco has a Good Governance policy to assess governance practices of companies. The policy describes how Robeco determines if and when a company does not follow good governance practices and is therefore excluded from the initial investment universe for Article 8 and 9 products. Robeco's Good Governance policy applies to the Sub-fund and tests on a set of governance criteria that reflect widely recognized industry-established norms and include topics as employee relations, management structure, tax compliance and remuneration. A link to the good governance test is made available in the final section of this document.

What is the asset allocation planned for this financial product?

At least 90% of the investments are aligned with the E/S characteristics of the Sub-fund. The Sub-fund plans to make a minimum of 45% sustainable investments, measured by positive scores via Robeco's SDG Framework. The investments in the category Other, estimated between 0-10%, are mostly in cash and cash equivalents. The planned asset allocation is monitored continuously, and evaluated on a yearly basis.



#1 Aligned with E/S characteristics includes the investments of the financial product used to attain the environmental or social characteristics promoted by the financial product.

#20ther includes the remaining investments of the financial product which are neither aligned with the environmental or social characteristics, nor are qualified as sustainable investments.

The category #1 Aligned with E/S characteristics covers:

- The sub-category **#1A Sustainable** covers sustainable investments with environmental or social objectives.
- The sub-category **#1B Other E/S characteristics** covers investments aligned with the environmental or social characteristics that do not qualify as sustainable investments.
 - How does the use of derivatives attain the environmental or social characteristics promoted by the financial product?

Good governance practices include sound management structures, employee relations, remuneration of staff and tax compliance.



Asset allocation describes the share of investments in specific assets.

January 2023 741 / 1075

Taxonomy-aligned activities are expressed as a share of:

- turnover
 reflecting the
 share of revenue
 from green
 activities of
 investee
 companies
- capital
 expenditure
 (CapEx) showing
 the green
 investments made
 by investee
 companies, e.g. for
 a transition to a
 green economy.
- operational expenditure (OpEx) reflecting green operational activities of investee companies.

Enabling activities directly enable other activities to make a substantial contribution to an environmental objective. **Transitional** activities are activities for which low-carbon alternatives are not yet available and among others have greenhouse gas emission levels corresponding to the best performance.

The Sub-fund does not make use of derivatives to attain the environmental or social characteristics promoted by the financial product. The Sub-fund may make use of derivatives for both hedging, liquidity and efficient portfolio management as well as investment purposes. Exchange traded and over-the-counter derivatives are permitted, including but not limited to futures, swaps, options and currency forwards. Whilst the Subfund may use derivatives both for investment purposes as well as for hedging and efficient portfolio management, it does not utilize derivatives for such purposes outside the intended share of investments allocated to the 'Other' category.


In case the Sub-fund uses derivatives, the underlying shall comply with the investment policy. Where relevant, minimum environmental or social safeguards are taken into account.




To what minimum extent are sustainable investments with an environmental objective aligned with the EU Taxonomy?

0%. The Sub-fund does not intend to make Taxonomy-aligned investments. It cannot be excluded that among the Sub-fund's holdings certain investments are Taxonomy aligned. The Sub-fund will report on Taxonomy-aligned investment in the periodic disclosures. In the future, once data-availability in relation to the EU Taxonomy will improve, Robeco might consider setting a target based on turnover or CAPEX. Robeco currently relies on third-party data, including data in relation to companies that do not disclose on the EU Taxonomy alignment of their activities. EU Taxonomy-alignment data is not yet subject to a review by third parties. The Sub-fund only makes investments in equity and therefore it does not have sovereign exposures. The expected level of alignment with and without sovereign bonds is the same.

The two graphs below show in green the minimum percentage of investments that are aligned with the EU Taxonomy. As there is no appropriate methodology to determine the Taxonomy-alignment of sovereign bonds*, the first graph shows the Taxonomy alignment in relation to all the investments of the financial product including sovereign bonds, while the second graph shows the Taxonomy alignment only in relation to the investments of the financial product other than sovereign bonds.





- * For the purpose of these graphs, 'sovereign bonds' consist of all sovereign exposures
 - What is the minimum share of investments in transitional and enabling activities?

0%.



What is the minimum share of sustainable investments with an environmental objective that are not aligned with the EU Taxonomy?

The Sub-fund intends to make sustainable investments, measured as positive scores via Robeco's SDG Framework. Among those could be investments with environmental objectives that do not qualify as Taxonomy-aligned. The environmental objectives of the Sub-fund are attained by investing in companies that score positively on SDG 12 (Responsible consumption and production), SDG 13 (Climate action), SDG 14 (Life below water), and SDG 15 (Life on land) in Robeco's SDG Framework. While the sum of sustainable investments with an environmental objective and socially sustainable investments always adds up to the Subfund's minimum proportion of 45% sustainable investments, we do not commit to a minimum share of sustainable investments with an environmental objective because the Sub-fund's investment strategy does not have a specific environmental investment objective. Therefore, the minimum share of sustainable investments with an environmental objective is 0%.

January 2023 742 / 1075

are sustainable investments with an environmental objective that do not take into account the criteria for environmentally sustainable economic activities under the EU Taxonomy.



What is the minimum share of socially sustainable investments?

The Sub-fund intends to make sustainable investments, measured as positive scores via Robeco's SDG Framework. Among those could be investments with social objectives. The social objectives of the Sub-fund are attained by investing in companies that score positively on SDG 1 (No poverty), SDG 2 (Zero hunger), SDG 3 (Good health and well-being), SDG 4 (Quality education), SDG 5 (Gender equality), SDG 6 (Clear water and sanitation), SDG 7 (Affordable and clean energy), SDG 8 (Decent work and economic growth), SDG 9 (Industry, innovation and infrastructure), SDG 10 (Reduced inequalities), SDG 11 (Sustainable cities and communities), SDG 16 (Peace, justice and strong institutions) and SDG 17 (Partnerships for the goals), in Robeco's SDG Framework. While the sum of socially sustainable investments and sustainable investments with an environmental objective always adds up to the Sub-fund's minimum proportion of 45% sustainable investments, we do not commit to a minimum share of socially sustainable investment objective. Therefore, the minimum share of socially sustainable investment objective. Therefore, the minimum share of socially sustainable investments is 0%.



What investments are included under "#2 Other", what is their purpose and are there any minimum environmental or social safeguards?

The type of instruments included under "#2 Other" and their purpose are outlined in Annex I of this Prospectus under the header 'Financial instruments and investment restrictions'. Amongst others, the use of cash, cash equivalents and derivatives is included under "#2 Other". The Sub-fund may make use of derivatives for hedging, liquidity and efficient portfolio management as well as investment purposes (in line with the investment policy). Where relevant, minimum environmental or social safeguards apply to the underlying securities.



Is a specific index designated as a reference benchmark to determine whether this financial product is aligned with the environmental and/or social characteristics that it promotes?

Not applicable

How is the reference benchmark continuously aligned with each of the environmental or social characteristics promoted by the financial product?

Not applicable

How is the alignment of the investment strategy with the methodology of the index ensured on a continuous basis?

Not applicable

How does the designated index differ from a relevant broad market index?

Not applicable

Where can the methodology used for the calculation of the designated index be found?

Not applicable



Where can I find more product specific information online?

 More product-specific information can be found on the website: https://www.robeco.com/en/funds/

January 2023 743 / 1075

Reference benchmarks are indexes to measure whether the financial product attains the environmental or social characteristics that

they promote.

- o Robeco's PAI Statement can be accessed via the following link: https://www.robeco.com/docm/docu-robeco-principal-adverse-impact-statement.pdf
- o Robeco's Good Governance test can be accessed via the following link: https://www.robeco.com/docm/docu-robeco-good-governance-policy.pdf

January 2023 744 / 1075

Sustainable

investment means an investment in an economic activity

that contributes to

provided that the investment does not significantly harm any environmental or social objective and that the investee companies

follow good governance practices.

The **EU Taxonomy** is a classification system laid down in Regulation (EU) 2020/852,

establishing a list of environmentally sustainable

economic activities. That Regulation does not lay down a list of socially sustainable economic activities.

investments with an environmental objective might be aligned with the Taxonomy or not.

Sustainable

an environmental or social objective,

m) Robeco QI Chinese A-share Active Equities

Pre-contractual disclosure for the financial products referred to in Article 8, paragraphs 1, 2 and 2a, of Regulation (EU) 2019/2088 and Article 6, first paragraph, of Regulation (EU) 2020/852

Product name: Robeco QI Chinese A-share Active Equities

Legal entity identifier: 2138000ARI6HPJH22T56

Environmental and/or social characteristics

Does this financial product have a sustainable investment objective?		
Yes	• No	
It will make a minimum of sustainable investments with an environmental objective:% in economic activities that qualify as environmentally sustainable under the EU Taxonomy in economic activities that do not qualify as environmentally sustainable under the EU Taxonomy	the promotes Environmental/Social (E/S) characteristics and while it does not have as its objective a sustainable investment, it will have a minimum proportion of 40% of sustainable investments with an environmental objective in economic activities that qualify as environmentally sustainable under the EU Taxonomy with an environmental objective in economic activities that do not qualify as environmentally sustainable under the EU Taxonomy with a social objective	
It will make a minimum of sustainable investments with a social objective:%	It promotes E/S characteristics, but will not make any sustainable investments	



What environmental and/or social characteristics are promoted by this financial product?

The Sub-fund has the following E/S characteristics:

- 1. The Sub-fund promotes good governance and sustainable corporate practices through proxy voting, which contributes to long-term shareholder value creation. This includes taking an active stance on social and environmental topics through Robeco's proxy voting policy.
- 2. The Sub-fund promotes certain minimum environmental and social safeguards through applying exclusion criteria with regards to products and business practices that Robeco believes are detrimental to society and incompatible with sustainable investment strategies.
- 3. The Sub-fund promotes having a lower environmental footprint than the general market index.
- 4. The Sub-fund promotes adherence to and conducting business activities in accordance with the United Nations Universal Declaration of Human Rights, the International Labor Organization's (ILO) labor

Sustainability indicators measure how the environmental or social characteristics promoted by the financial product are attained.

January 2023 745 / 1075



standards, the United Nations Guiding Principles for Business and Human Rights (UNGPs), the United Nations Global Compact (UNGC) and the OECD Guidelines for Multinational Enterprises, by scrutinizing companies that violate these principles.

5. The Sub-fund's promotes having a weighted average ESG score that is better than that of the general market index.

There is no reference benchmark designated for the purpose of attaining the environmental or social characteristics promoted by the Sub-fund.

What sustainability indicators are used to measure the attainment of each of the environmental or social characteristics promoted by this financial product?

The Sub-fund has the following sustainability indicators:

- 1. The number of holdings and agenda items voted.
- 2. The % of investments in securities that are on Robeco's Exclusion list as result of the application of Robeco's Exclusion policy.
- The Sub-fund's weighted carbon, water and waste footprint score compared to the general market index.
- 4. The number of companies that are in violation of the ILO standards, UNGPs, UNGC or OECD Guidelines for Multinational Enterprises and hence are a part of the Enhanced Engagement program.
- 5. The Sub-fund's weighted average ESG score compared to the general market index.
 - What are the objectives of the sustainable investments that the financial product partially intends to make and how does the sustainable investment contribute to such objectives?

The sustainable investments aim to contribute to the UN Sustainable Development Goals, that have both social and environmental objectives. Robeco uses its proprietary SDG Framework and related SDG scores to determine which issuers constitute a sustainable investment as referred to in art 2(17) SFDR. Positive SDG scores (+1, +2, +3) are regarded as sustainable investments.

How do the sustainable investments that the financial product partially intends to make, not cause significant harm to any environmental or social sustainable investment objective?

The sustainable investments do no significant harm to any environmental or social sustainable investment objective by considering a principal adverse impact and aligning with the OECD Guidelines for Multinational Enterprises and the UN Guiding Principles on Business and Human Rights. In addition, sustainable investments score positively on Robeco's SDG Framework, and therefore do not cause significant harm.

How have the indicators for adverse impacts on sustainability factors been taken into account?

A detailed description of the incorporation of principal adverse impacts is available via Robeco's Principal Adverse Impact Statement published on the Robeco website. In this statement, Robeco sets out its approach to identifying and prioritizing principal adverse impact, and how principal adverse impacts are considered as part of Robeco's investment due diligence process and procedures relating to research and analysis, exclusions and restrictions and/or voting and engagement. For sustainable investments, the PAI indicators have been taken into account by ensuring that the investments do no significant harm to any environmental or social objective. For this purpose, many PAI indicators are either directly or indirectly included in Robeco's SDG Framework to determine whether a company has significant impacts on the SDGs related to the PAI indicators.

How are the sustainable investments aligned with the OECD Guidelines for Multinational Enterprises and the UN Guiding Principles on Business and Human Rights? Details:

January 2023 746 / 1075

The sustainable investments are aligned with the OECD Guidelines for Multinational Enterprises and the UN Guiding Principles on Business and Human Rights via both Robeco's Exclusion Policy as well as Robeco's SDG Framework.

Robeco's Exclusion Policy includes an explanation of how Robeco acts in accordance with the International Labor Organization (ILO) standards, United Nations Guiding Principles (UNGPs), United Nations Global Compact (UNGC) Principles and the Organization for Economic Co-operation and Development (OECD) Guidelines for Multinational Enterprises and is guided by these international treaties to assess the behavior of companies. Robeco continuously screens its investments for breaches of these principles. In case of a breach, the company will be excluded or engaged with, and is not considered a sustainable investment. Robeco's SDG Framework screens for breaches on these principles in the final step of the framework. In this step, Robeco checks whether the company concerned has been involved in any controversies. Involvement in any controversy will result in a negative SDG score for the company, meaning it is not a sustainable investment.

The EU Taxonomy sets out a "do not significant harm" principle by which Taxonomy-aligned investments should not significantly harm EU Taxonomy objectives and is accompanied by specific EU criteria.

The "do no significant harm" principle applies only to those investments underlying the financial product that take into account the EU criteria for environmentally sustainable economic activities. The investments underlying the remaining portion of this financial product do not take into account the EU criteria for environmentally sustainable economic activities.

Any other sustainable investments must also not significantly harm any environmental or social objectives.



Does this financial product consider principal adverse impacts on sustainability factors?

×

Yes, _____

The Sub-fund considers principal adverse impacts on sustainability factors as referred to in Annex I of the SFDR Delegated Act.

Pre-investment, the following principal adverse impacts on sustainability factors are considered:

- o Via the applied normative and activity-based exclusions, the following PAIs are considered:
- Exposure to companies active in the fossil fuel sector (PAI 4, Table 1)
- Violations of the UN Global Compact Principles and Organisation for Economic Cooperation and Development (OECD) Guidelines for Multinational Enterprises (PAI 10, Table 1)
- Activities negatively affecting biodiversity-sensitive areas (PAI 7, Table 1). The consideration of this
 PAI is currently restricted to applying exclusions to palm oil producing companies and for any
 breaches to the UNGC, UNGP and OECD Guidelines for Multinational Enterprises in relation to
 biodiversity.
- Exposure to controversial weapons (anti-personnel mines, cluster munitions, chemical weapons (PAI 14, Table 1)
- o Via the environmental footprint performance targets of the Sub-Fund, the following PAIs are considered:
- Carbon footprint (PAI 2, Table 1)
- Water and waste indicators (PAI 7-9, Table 1). Robeco will use on water and waste footprint until data quality and coverage of the PAIs will improve.

Principal adverse impacts are the most significant negative impacts of investment decisions on sustainability factors relating to environmental, social and employee matters, respect for human rights, anticorruption and antibribery matters.

January 2023 747 / 1075

Post-investment, the following principal adverse impacts on sustainability factors are taken into account:

- o Via the application of the voting policy, the following PAIs are considered:
- All indicators related to GHG emissions (PAI 1-6, Table 1)
- Indicators in related to social and employee matters (PAI 10-13, Table 1; PAI 5-8, Table 3)
- o Via Robeco's entity engagement program, the following PAIs are considered:
- All indicators related to Climate and other environment-related indicators (PAI 1-9, Table 1)
- Violations of the UN Global Compact Principles and Organisation for Economic Cooperation and Development (OECD) Guidelines for Multinational Enterprises (PAI 10, Table 1)
- In addition, based on a yearly review of Robeco's performance on all mandatory and selected voluntary indicators, holdings of the Sub-fund that cause adverse impact might be selected for engagement.

More information is available via Robeco's Principal Adverse Impact Statement, published on Robeco's website. The Sub-fund will periodically report how it has considered the principal adverse impacts of its investments in the Company's annual report, which will be made available each year on or before 30 April at the Sub-fund page highlighted in final section of this document.





What investment strategy does this financial product follow?

Robeco QI Chinese A-share Active Equities is an actively managed fund that invests in stocks of companies with an A-share listing in mainland China. The selection of these stocks is based on a quantitative model as described in the Investment policy strategy paragraph in Appendix I of this Prospectus. The strategy integrates sustainability indicators on a continuous basis as part of the stock selection process. Amongst others, the Sub-fund applies norms-based and activity-based exclusions, Robeco's good governance policy and considers Principal Adverse Impacts in the investment process.

What are the binding elements of the investment strategy used to select the investments to attain each of the environmental or social characteristics promoted by this financial product?

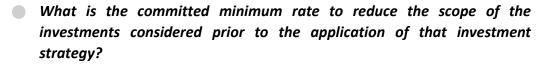
The Sub-fund has the following binding elements:

- 1. All equity holdings have a granted right to vote and Robeco exerts that right by voting according to Robeco's Proxy Voting Policy, unless impediments occur (e.g. share blocking). Robeco's Proxy Voting Policy can be found at https://www.robeco.com/docu-robeco-stewardship-policy.pdf
- 2. The Sub-fund's portfolio complies with Robeco's Exclusion Policy (https://www.robeco.com/docm/docu-exclusion-policy.pdf), that is based on exclusion criteria with regards to products and business practices that Robeco believes are detrimental to society and incompatible with sustainable investment strategies. This means that the Sub-fund has 0% exposure to excluded securities, taking into account a grace period. Information with regards to the effects of the exclusions on the Sub-fund's universe can be found at https://www.robeco.com/docm/docu-exclusion-list.pdf
- 3. The Sub-fund's weighted carbon, water and waste footprint score is a better than that of the general market index.
- 4. The Sub-fund scrutinizes investment in companies that are in breach of the ILO standards, UNGPs, UNGC or OECD Guidelines for Multinational Enterprises. If a company in the portfolio breaches one of the international guidelines during the investment period, the company will become part of the Enhanced Engagement program. When engagement is deemed highly unlikely to succeed, the company might be excluded directly.
- 5. The Sub-fund's weighted average ESG score is better than that of the general market index.

The investment strategy guides investment decisions based on factors such as investment objectives and risk tolerance.

January 2023 748 / 1075

Good governance practices include sound management structures, employee relations, remuneration of staff and tax compliance.



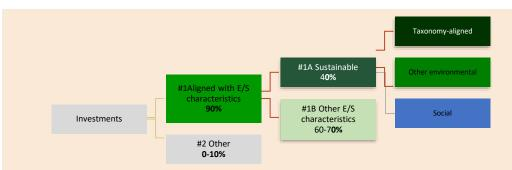
The Sub-Fund does not commit to a minimum rate to reduce the scope of investments prior to the application of the investment strategy.

What is the policy to assess good governance practices of the investee companies?

Robeco has a Good Governance policy to assess governance practices of companies. The policy describes how Robeco determines if and when a company does not follow good governance practices and is therefore excluded from the initial investment universe for Article 8 and 9 products. Robeco's Good Governance policy applies to the Sub-fund and tests on a set of governance criteria that reflect widely recognized industry-established norms and include topics as employee relations, management structure, tax compliance and remuneration. A link to the good governance test is made available in the final section of this document.

What is the asset allocation planned for this financial product?

At least 90% of the investments are aligned with the E/S characteristics of the Sub-fund. The Sub-fund plans to make a minimum of 50% sustainable investments, measured by positive scores via Robeco's SDG Framework. The investments in the category Other, estimated between 0-10%, are mostly in cash and cash equivalents. The planned asset allocation is monitored continuously, and evaluated on a yearly basis.



#1 Aligned with E/S characteristics includes the investments of the financial product used to attain the environmental or social characteristics promoted by the financial product.

#20ther includes the remaining investments of the financial product which are neither aligned with the environmental or social characteristics, nor are qualified as sustainable investments.

The category **#1 Aligned with E/S characteristics** covers:

- The sub-category **#1A Sustainable** covers sustainable investments with environmental or social objectives.
- The sub-category **#1B Other E/S characteristics** covers investments aligned with the environmental or social characteristics that do not qualify as sustainable investments.

Taxonomy-aligned activities are expressed as a share of:

Asset allocation describes the share of

investments in specific assets.


- turnover
 reflecting the
 share of revenue
 from green
 activities of
 investee
 companies
- capital
 expenditure
 (CapEx) showing
 the green
 investments made
 by investee
 companies, e.g. for
 a transition to a
 green economy.
- operational expenditure (OpEx) reflecting green operational activities of investee companies.

How does the use of derivatives attain the environmental or social characteristics promoted by the financial product?

The Sub-fund does not make use of derivatives to attain the environmental or social characteristics promoted by the financial product. The Sub-fund may make use of derivatives for both hedging, liquidity and efficient portfolio management as well as investment purposes. Exchange traded and over-the-counter derivatives are permitted, including but not limited to futures, swaps, options and currency forwards. Whilst the Subfund may use derivatives both for investment purposes as well as for hedging and efficient portfolio management, it does not utilize derivatives for such purposes outside the intended share of investments allocated to the 'Other' category.

In case the Sub-fund uses derivatives, the underlying shall comply with the investment policy. Where relevant, minimum environmental or social safeguards are taken into account.

January 2023 749 / 1075



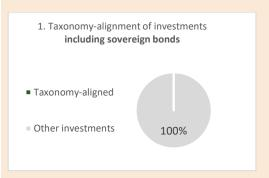
make a substantial contribution to an environmental objective. **Transitional** activities are activities for which low-carbon alternatives are not yet available and among others have greenhouse gas emission levels corresponding to the best performance.


are
sustainable
investments with an
environmental
objective that do
not take into
account the criteria
for environmentally
sustainable
economic activities
under the EU
Taxonomy.

To what minimum extent are sustainable investments with an environmental objective aligned with the EU Taxonomy?

0%. The Sub-fund does not intend to make Taxonomy-aligned investments. It cannot be excluded that among the Sub-fund's holdings certain investments are Taxonomy aligned. The Sub-fund will report on Taxonomy-aligned investment in the periodic disclosures. In the future, once data-availability in relation to the EU Taxonomy will improve, Robeco might consider setting a target based on turnover or CAPEX. Robeco currently relies on third-party data, including data in relation to companies that do not disclose on the EU Taxonomy alignment of their activities. EU Taxonomy-alignment data is not yet subject to a review by third parties. The Sub-fund only makes investments in equity and therefore it does not have sovereign exposures. The expected level of alignment with and without sovereign bonds is the same.

The two graphs below show in green the minimum percentage of investments that are aligned with the EU Taxonomy. As there is no appropriate methodology to determine the Taxonomy-alignment of sovereign bonds*, the first graph shows the Taxonomy alignment in relation to all the investments of the financial product including sovereign bonds, while the second graph shows the Taxonomy alignment only in relation to the investments of the financial product other than sovereign bonds.





- * For the purpose of these graphs, 'sovereign bonds' consist of all sovereign exposures
 - What is the minimum share of investments in transitional and enabling activities?

0%.



What is the minimum share of sustainable investments with an environmental objective that are not aligned with the EU Taxonomy?

The Sub-fund intends to make sustainable investments, measured as positive scores via Robeco's SDG Framework. Among those could be investments with environmental objectives that do not qualify as Taxonomy-aligned. The environmental objectives of the Sub-fund are attained by investing in companies that score positively on SDG 12 (Responsible consumption and production), SDG 13 (Climate action), SDG 14 (Life below water), and SDG 15 (Life on land) in Robeco's SDG Framework. While the sum of sustainable investments with an environmental objective and socially sustainable investments always adds up to the Subfund's minimum proportion of 40% sustainable investments, we do not commit to a minimum share of sustainable investments with an environmental objective because the Sub-fund's investment strategy does not have a specific environmental investment objective. Therefore, the minimum share of sustainable investments with an environmental objective is 0%.



What is the minimum share of socially sustainable investments?

The Sub-fund intends to make sustainable investments, measured as positive scores via Robeco's SDG Framework. Among those could be investments with social objectives. The social objectives of the Sub-fund are attained by investing in companies that score positively on SDG 1 (No poverty), SDG 2 (Zero hunger), SDG 3 (Good health and well-being), SDG 4 (Quality education), SDG 5 (Gender equality), SDG 6 (Clear water and sanitation), SDG 7 (Affordable and clean energy), SDG 8 (Decent work and economic growth), SDG 9 (Industry, innovation and infrastructure), SDG 10 (Reduced inequalities), SDG 11 (Sustainable cities and communities), SDG 16 (Peace, justice and strong institutions) and SDG 17 (Partnerships for the goals), in Robeco's SDG Framework. While the sum of socially sustainable investments and sustainable investments with an environmental objective always adds up to the Sub-fund's minimum proportion of 40% sustainable

January 2023 750 / 1075

investments, we do not commit to a minimum share of socially sustainable investments because the Subfund's investment strategy does not have a specific socially sustainable investment objective. Therefore, the minimum share of socially sustainable investments is 0%.



What investments are included under "#2 Other", what is their purpose and are there any minimum environmental or social safeguards?

The type of instruments included under "#2 Other" and their purpose are outlined in Annex I of this Prospectus under the header 'Financial instruments and investment restrictions'. Amongst others, the use of cash, cash equivalents and derivatives is included under "#2 Other". The Sub-fund may make use of derivatives for hedging, liquidity and efficient portfolio management as well as investment purposes (in line with the investment policy). Where relevant, minimum environmental or social safeguards apply to the underlying securities.



Reference benchmarks are

indexes to

social

measure whether the financial

product attains the environmental or

characteristics that

they promote.

Is a specific index designated as a reference benchmark to determine whether this financial product is aligned with the environmental and/or social characteristics that it promotes?

Not applicable

How is the reference benchmark continuously aligned with each of the environmental or social characteristics promoted by the financial product?

Not applicable

How is the alignment of the investment strategy with the methodology of the index ensured on a continuous basis?

Not applicable

How does the designated index differ from a relevant broad market index?

Not applicable

Where can the methodology used for the calculation of the designated index be found?

Not applicable



Where can I find more product specific information online?

- More product-specific information can be found on the website: https://www.robeco.com/en/funds/
- o Robeco's PAI Statement can be accessed via the following link: https://www.robeco.com/docm/docu-robeco-principal-adverse-impact-statement.pdf
- Robeco's Good Governance test can be accessed via the following link: https://www.robeco.com/docm/docu-robeco-good-governance-policy.pdf

January 2023 751 / 1075

Sustainable investment means an investment in an

economic activity

social objective, provided that the investment does not significantly harm any environmental or social objective and that the investee companies

follow good governance practices.

The **EU Taxonomy** is a classification system laid down in Regulation (EU) 2020/852,

establishing a list of environmentally sustainable

economic activities. That Regulation does not lay down a list of socially sustainable economic activities.

investments with an environmental objective might be aligned with the Taxonomy or not.

Sustainable

that contributes to an environmental or

n) Robeco QI Chinese A-share Conservative Equities

Pre-contractual disclosure for the financial products referred to in Article 8, paragraphs 1, 2 and 2a, of Regulation (EU) 2019/2088 and Article 6, first paragraph, of Regulation (EU) 2020/852

Product name: Robeco QI Chinese A-share Conservative Equities

Legal entity identifier: 213800XWLW8UPEKC9R39

Environmental and/or social characteristics

Does this financial product have a sustainable investment objective?		
Yes	• No	
It will make a minimum of sustainable investments with an environmental objective:% in economic activities that qualify as environmentally sustainable under the EU Taxonomy in economic activities that do not qualify as environmentally sustainable under the EU Taxonomy	 It promotes Environmental/Social (E/S) characteristics and while it does not have as its objective a sustainable investment, it will have a minimum proportion of 40% of sustainable investments with an environmental objective in economic activities that qualify as environmentally sustainable under the EU Taxonomy with an environmental objective in economic activities that do not qualify as environmentally sustainable under the EU Taxonomy with a social objective 	
It will make a minimum of sustainable investments with a social objective:%	It promotes E/S characteristics, but will not make any sustainable investments	



Sustainability indicators measure how the environmental or social characteristics promoted by the financial product are attained.

What environmental and/or social characteristics are promoted by this financial product?

The Sub-fund has the following E/S characteristics:

- 1. The Sub-fund promotes certain minimum environmental and social safeguards through applying exclusion criteria with regards to products and business practices that Robeco believes are detrimental to society and incompatible with sustainable investment strategies.
- The Sub-fund promotes having a lower environmental footprint than the general market index.
- 3. The Sub-fund promotes adherence to and conducting business activities in accordance with the United Nations Universal Declaration of Human Rights, the International Labor Organization's (ILO) labor standards, the United Nations Guiding Principles for Business and Human Rights (UNGPs), the United Nations Global Compact (UNGC) and the OECD Guidelines for Multinational Enterprises, by scrutinizing companies that violate these principles.

January 2023 752 / 1075

4. The Sub-fund's promotes having a weighted average ESG score that is better than that of the market index.

There is no reference benchmark designated for the purpose of attaining the environmental or social characteristics promoted by the Sub-fund.

What sustainability indicators are used to measure the attainment of each of the environmental or social characteristics promoted by this financial product?

The Sub-fund has the following sustainability indicators:

- 1. The % of investments in securities that are on Robeco's Exclusion list as result of the application of Robeco's Exclusion policy.
- The Sub-fund's weighted carbon, water and waste footprint score compared to the general market index.
- The number of companies that are in violation of the ILO standards, UNGPs, UNGC or OECD Guidelines for Multinational Enterprises and hence are a part of the Enhanced Engagement program.
- 4. The Sub-fund's weighted average ESG score compared to the general market index.
- What are the objectives of the sustainable investments that the financial product partially intends to make and how does the sustainable investment contribute to such objectives?

The sustainable investments aim to contribute to the UN Sustainable Development Goals, that have both social and environmental objectives. Robeco uses its proprietary SDG Framework and related SDG scores to determine which issuers constitute a sustainable investment as referred to in art 2(17) SFDR. Positive SDG scores (+1, +2, +3) are regarded as sustainable investments.

How do the sustainable investments that the financial product partially intends to make, not cause significant harm to any environmental or social sustainable investment objective?

The sustainable investments do no significant harm to any environmental or social sustainable investment objective by considering a principal adverse impact and aligning with the OECD Guidelines for Multinational Enterprises and the UN Guiding Principles on Business and Human Rights. In addition, sustainable investments score positively on Robeco's SDG Framework, and therefore do not cause significant harm.

How have the indicators for adverse impacts on sustainability factors been taken into account?

Robeco's SDG Framework assesses the contribution of companies to the Sustainable Development Goals (SDGs). Many PAI indicators are either directly or indirectly included in the SDG Framework to determine whether a company has significant impacts on the SDGs related to the PAI indicators. A detailed description of the incorporation of Principal Adverse Impact is available via Robeco's Principal Adverse Impact Statement published on the Robeco website.

How are the sustainable investments aligned with the OECD Guidelines for Multinational Enterprises and the UN Guiding Principles on Business and Human Rights? Details:

The sustainable investments are aligned with the OECD Guidelines for Multinational Enterprises and the UN Guiding Principles on Business and Human Rights via both Robeco's Exclusion Policy as well as Robeco's SDG Framework.

Robeco's Exclusion Policy includes an explanation of how Robeco acts in accordance with the International Labor Organization (ILO) standards, United Nations Guiding Principles (UNGPs), United Nations Global Compact (UNGC) Principles and the Organization for Economic Co-operation and Development (OECD) Guidelines for Multinational Enterprises and is guided by these international treaties to assess the behavior of companies. Robeco continuously screens its investments for breaches of these principles. In case of a breach, the company will be excluded or engaged with, and is not considered a sustainable investment. Robeco's SDG Framework screens for breaches on these principles in the final step of the framework. In this step, Robeco checks whether the company concerned has been involved in any controversies. Involvement

January 2023 753 / 1075

in any controversy will result in a negative SDG score for the company, meaning it is not a sustainable investment.

The EU Taxonomy sets out a "do not significant harm" principle by which Taxonomy-aligned investments should not significantly harm EU Taxonomy objectives and is accompanied by specific EU criteria.

The "do no significant harm" principle applies only to those investments underlying the financial product that take into account the EU criteria for environmentally sustainable economic activities. The investments underlying the remaining portion of this financial product do not take into account the EU criteria for environmentally sustainable economic activities.

Any other sustainable investments must also not significantly harm any environmental or social objectives.



Does this financial product consider principal adverse impacts on sustainability factors?

×	Yes,	
---	------	--

The Sub-fund considers principal adverse impacts on sustainability factors as referred to in Annex I of the SFDR Delegated Act.

Pre-investment, the following principal adverse impacts on sustainability factors are considered:

- o Via the applied normative and activity-based exclusions, the following PAIs are considered:
 - Exposure to companies active in the fossil fuel sector (PAI 4, Table 1)
- Violations of the UN Global Compact Principles and Organisation for Economic Cooperation and Development (OECD) Guidelines for Multinational Enterprises (PAI 10, Table 1)
- Activities negatively affecting biodiversity-sensitive areas (PAI 7, Table 1). The consideration of this PAI is currently restricted to applying exclusions to palm oil producing companies and for any breaches to the UNGC, UNGP and OECD Guidelines for Multinational Enterprises in relation to biodiversity.
- Exposure to controversial weapons (anti-personnel mines, cluster munitions, chemical weapons (PAI 14, Table 1)
- Via the environmental footprint performance targets of the Sub-Fund, the following PAIs are considered:
- Carbon footprint (PAI 2, Table 1)
- Water and waste indicators (PAI 7-9, Table 1). Robeco will use on water and waste footprint until data quality and coverage of the PAIs will improve.

Post-investment, the following principal adverse impacts on sustainability factors are taken into account:

- o Via the application of the voting policy, the following PAIs are considered:
- All indicators related to GHG emissions (PAI 1-6, Table 1)
- Indicators in related to social and employee matters (PAI 10-13, Table 1; PAI 5-8, Table 3)
- o Via Robeco's entity engagement program, the following PAIs are considered:

Principal adverse impacts are the most significant negative impacts of investment decisions on sustainability factors relating to

environmental, social

matters, respect for human rights, anti-

corruption and anti-

bribery matters.

and employee

January 2023 754 / 1075

- All indicators related to Climate and other environment-related indicators (PAI 1-9, Table 1)
- Violations of the UN Global Compact Principles and Organisation for Economic Cooperation and Development (OECD) Guidelines for Multinational Enterprises (PAI 10, Table 1)
- In addition, based on a yearly review of Robeco's performance on all mandatory and selected voluntary indicators, holdings of the Sub-fund that cause adverse impact might be selected for engagement.

More information is available via Robeco's Principal Adverse Impact Statement, published on Robeco's website. The Sub-fund will periodically report how it has considered the principal adverse impacts of its investments in the Company's annual report, which will be made available each year on or before 30 April at the Sub-fund page highlighted in final section of this document.





What investment strategy does this financial product follow?

Robeco QI Chinese A-share Conservative Equities is an actively managed fund that invests in low-volatility stocks of companies with an A-share listing in mainland China. The selection of these stocks is based on a quantitative model as described in the Investment policy strategy paragraph in Appendix I of this Prospectus. Conservative refers to the focus on equities that show a lower expected volatility than average global equity. The strategy integrates sustainability indicators on a continuous basis as part of the stock selection process. Amongst others, the Sub-fund applies norms-based and activity-based exclusions, Robeco's good governance policy and considers Principal Adverse Impacts in the investment process.

What are the binding elements of the investment strategy used to select the investments to attain each of the environmental or social characteristics promoted by this financial product?

The Sub-fund has the following binding elements:

- portfolio Robeco's 1. The Sub-fund's complies with **Exclusion** Policy (https://www.robeco.com/docm/docu-exclusion-policy.pdf), that is based on exclusion criteria with regards to products and business practices that Robeco believes are detrimental to society and incompatible with sustainable investment strategies. This means that the Sub-fund has 0% exposure to excluded securities, taking into account a grace period. Information with regards to the Sub-fund's found the exclusions on the universe can be https://www.robeco.com/docm/docu-exclusion-list.pdf
- 2. The Sub-fund's weighted carbon, water and waste footprint score is a better than that of the general market index.
- 3. The Sub-fund scrutinizes investment in companies that are in breach of the ILO standards, UNGPs, UNGC or OECD Guidelines for Multinational Enterprises. If a company in the portfolio breaches one of the international guidelines during the investment period, the company will become part of the Enhanced Engagement program. When engagement is deemed highly unlikely to succeed, the company might be excluded directly.
- 4. The Sub-fund's weighted average ESG score is better than that of the general market index.
- What is the committed minimum rate to reduce the scope of the investments considered prior to the application of that investment strategy?

The Sub-Fund does not commit to a minimum rate to reduce the scope of investments prior to the application of the investment strategy.

The investment strategy guides investment decisions based on factors such as investment objectives and risk tolerance.

January 2023 755 / 1075

Good governance practices include sound management structures, employee relations, remuneration of staff and tax compliance.



Asset allocation describes the share of investments in specific assets.

Taxonomy-aligned activities are expressed as a share of:

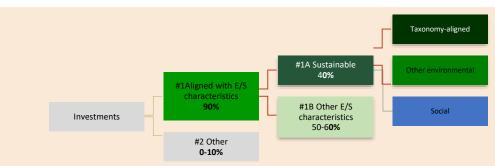
- turnover
 reflecting the
 share of revenue
 from green
 activities of
 investee
 companies
- capital
 expenditure
 (CapEx) showing
 the green
 investments made
 by investee
 companies, e.g. for
 a transition to a
 green economy.
- operational expenditure (OpEx) reflecting green operational activities of investee

What is the policy to assess good governance practices of the investee companies?

Robeco has a Good Governance policy to assess governance practices of companies. The policy describes how Robeco determines if and when a company does not follow good governance practices and is therefore excluded from the initial investment universe for Article 8 and 9 products. Robeco's Good Governance policy applies to the Sub-fund and tests on a set of governance criteria that reflect widely recognized industry-established norms and include topics as employee relations, management structure, tax compliance and remuneration. A link to the good governance test is made available in the final section of this document.

What is the asset allocation planned for this financial product?

At least 90% of the investments are aligned with the E/S characteristics of the Sub-fund. The Sub-fund plans to make a minimum of 50% sustainable investments, measured by positive scores via Robeco's SDG Framework. The investments in the category Other, estimated between 0-10%, are mostly in cash and cash equivalents. The planned asset allocation is monitored continuously, and evaluated on a yearly basis.



#1 Aligned with E/S characteristics includes the investments of the financial product used to attain the environmental or social characteristics promoted by the financial product.

#20ther includes the remaining investments of the financial product which are neither aligned with the environmental or social characteristics, nor are qualified as sustainable investments.

The category **#1 Aligned with E/S characteristics** covers:

- The sub-category **#1A Sustainable** covers sustainable investments with environmental or social objectives.
- The sub-category **#1B Other E/S characteristics** covers investments aligned with the environmental or social characteristics that do not qualify as sustainable investments.

How does the use of derivatives attain the environmental or social characteristics promoted by the financial product?

The Sub-fund does not make use of derivatives to attain the environmental or social characteristics promoted by the financial product. The Sub-fund may make use of derivatives for both hedging, liquidity and efficient portfolio management as well as investment purposes. Exchange traded and over-the-counter derivatives are permitted, including but not limited to futures, swaps, options and currency forwards. Whilst the Subfund may use derivatives both for investment purposes as well as for hedging and efficient portfolio management, it does not utilize derivatives for such purposes outside the intended share of investments allocated to the 'Other' category.

In case the Sub-fund uses derivatives, the underlying shall comply with the investment policy. Where relevant, minimum environmental or social safeguards are taken into account.



To what minimum extent are sustainable investments with an environmental objective aligned with the EU Taxonomy?

0%. The Sub-fund does not intend to make Taxonomy-aligned investments. It cannot be excluded that among the Sub-fund's holdings certain investments are Taxonomy aligned. The Sub-fund will report on Taxonomy-aligned investment in the periodic disclosures. In the future, once data-availability in relation to the EU Taxonomy will improve, Robeco might consider setting a target based on turnover or CAPEX. Robeco


January 2023 756 / 1075

Enabling activities directly enable other activities to make a substantial contribution to an environmental objective. **Transitional** activities are activities for which low-carbon alternatives are not yet available and among others have greenhouse gas emission levels corresponding to the best performance.

currently relies on third-party data, including data in relation to companies that do not disclose on the EU Taxonomy alignment of their activities. EU Taxonomy-alignment data is not yet subject to a review by third parties. The Sub-fund only makes investments in equity and therefore it does not have sovereign exposures. The expected level of alignment with and without sovereign bonds is the same.

The two graphs below show in green the minimum percentage of investments that are aligned with the EU Taxonomy. As there is no appropriate methodology to determine the Taxonomy-alignment of sovereign bonds*, the first graph shows the Taxonomy alignment in relation to all the investments of the financial product including sovereign bonds, while the second graph shows the Taxonomy alignment only in relation to the investments of the financial product other than sovereign bonds.





- * For the purpose of these graphs, 'sovereign bonds' consist of all sovereign exposures
 - What is the minimum share of investments in transitional and enabling activities?

0%.



What is the minimum share of sustainable investments with an environmental objective that are not aligned with the EU Taxonomy?

The Sub-fund intends to make sustainable investments, measured as positive scores via Robeco's SDG Framework. Among those could be investments with environmental objectives that do not qualify as Taxonomy-aligned. The environmental objectives of the Sub-fund are attained by investing in companies that score positively on SDG 12 (Responsible consumption and production), SDG 13 (Climate action), SDG 14 (Life below water), and SDG 15 (Life on land) in Robeco's SDG Framework. While the sum of sustainable investments with an environmental objective and socially sustainable investments always adds up to the Subfund's minimum proportion of 40% sustainable investments, we do not commit to a minimum share of sustainable investments with an environmental objective because the Sub-fund's investment strategy does not have a specific environmental investment objective. Therefore, the minimum share of sustainable investments with an environmental objective is 0%.



What is the minimum share of socially sustainable investments?

The Sub-fund intends to make sustainable investments, measured as positive scores via Robeco's SDG Framework. Among those could be investments with social objectives. The social objectives of the Sub-fund are attained by investing in companies that score positively on SDG 1 (No poverty), SDG 2 (Zero hunger), SDG 3 (Good health and well-being), SDG 4 (Quality education), SDG 5 (Gender equality), SDG 6 (Clear water and sanitation), SDG 7 (Affordable and clean energy), SDG 8 (Decent work and economic growth), SDG 9 (Industry, innovation and infrastructure), SDG 10 (Reduced inequalities), SDG 11 (Sustainable cities and communities), SDG 16 (Peace, justice and strong institutions) and SDG 17 (Partnerships for the goals), in Robeco's SDG Framework. While the sum of socially sustainable investments and sustainable investments with an environmental objective always adds up to the Sub-fund's minimum proportion of 40% sustainable investments, we do not commit to a minimum share of socially sustainable investment objective. Therefore, the minimum share of socially sustainable investment objective. Therefore, the minimum share of socially sustainable investments is 0%.

are sustainable investments with an environmental objective that do not take into account the criteria for environmentally sustainable economic activities under the EU Taxonomy.

January 2023 757 / 1075



What investments are included under "#2 Other", what is their purpose and are there any minimum environmental or social safeguards?

The type of instruments included under "#2 Other" and their purpose are outlined in Annex I of this Prospectus under the header 'Financial instruments and investment restrictions'. Amongst others, the use of cash, cash equivalents and derivatives is included under "#2 Other". The Sub-fund may make use of derivatives for hedging and liquidity management (in line with the investment policy). Where relevant, minimum environmental or social safeguards apply to the underlying securities.



Reference

social

benchmarks are indexes to

measure whether the financial

product attains the

characteristics that

they promote.

environmental or

Is a specific index designated as a reference benchmark to determine whether this financial product is aligned with the environmental and/or social characteristics that it promotes?

Not applicable

How is the reference benchmark continuously aligned with each of the environmental or social characteristics promoted by the financial product?

Not applicable

How is the alignment of the investment strategy with the methodology of the index ensured on a continuous basis?

Not applicable

How does the designated index differ from a relevant broad market index?

Not applicable

Where can the methodology used for the calculation of the designated index be found?

Not applicable



Where can I find more product specific information online?

- More product-specific information can be found on the website: https://www.robeco.com/en/funds/
- Robeco's PAI Statement can be accessed via the following link: https://www.robeco.com/docm/docu-robeco-principal-adverse-impact-statement.pdf
- Robeco's Good Governance test can be accessed via the following link: https://www.robeco.com/docm/docu-robeco-good-governance-policy.pdf

January 2023 758 / 1075

Sustainable investment means an investment in an

economic activity

social objective, provided that the investment does not significantly harm any environmental or social objective and that the investee companies

follow good governance practices.

The **EU Taxonomy** is a classification system laid down in Regulation (EU) 2020/852,

establishing a list of environmentally sustainable

economic activities. That Regulation does not lay down a list of socially sustainable economic activities.

investments with an environmental objective might be

Sustainable

that contributes to an environmental or

o) Robeco QI European Value Equities

Pre-contractual disclosure for the financial products referred to in Article 8, paragraphs 1, 2 and 2a, of Regulation (EU) 2019/2088 and Article 6, first paragraph, of Regulation (EU) 2020/852

Product name: Robeco QI European Value Equities Legal entity identifier: 213800SX488DS47PZG42

Environmental and/or social characteristics

Does this financial product have a sustainable investment objective?				
Yes		•• 🗶	No	
sustainak environm in qu su: Ta in no	ke a minimum of ple investments with an mental objective:% economic activities that halify as environmentally stainable under the EU economy economic activities that do hat qualify as environmentally stainable under the EU exonomy	chara its ob have	economic activities that do not qualify as environmentally sustainable under the EU Taxonomy	
It will make a minimum of sustainable investments with a social objective:%			motes E/S characteristics, but will not any sustainable investments	

aligned with the Taxonomy or not.

What environmental and/or social characteristics are promoted by this financial product?

The Sub-fund has the following E/S characteristics:

- 1. The Sub-fund promotes certain minimum environmental and social safeguards through applying exclusion criteria with regards to products and business practices that Robeco believes are detrimental to society and incompatible with sustainable investment strategies.
- The Sub-fund promotes having a lower environmental footprint than the general market index.
- 3. The Sub-fund promotes adherence to and conducting business activities in accordance with the United Nations Universal Declaration of Human Rights, the International Labor Organization's (ILO) labor standards, the United Nations Guiding Principles for Business and Human Rights (UNGPs), the United Nations Global Compact (UNGC) and the OECD Guidelines for Multinational Enterprises, by scrutinizing companies that violate these principles.

Sustainability indicators measure how the environmental or social characteristics promoted by the financial product are attained.

January 2023 759 / 1075

4. The Sub-fund's promotes having a weighted average ESG score that is better than that of the general market index.

There is no reference benchmark designated for the purpose of attaining the environmental or social characteristics promoted by the Sub-fund.

What sustainability indicators are used to measure the attainment of each of the environmental or social characteristics promoted by this financial product?

The Sub-fund has the following sustainability indicators:

- 1. The % of investments in securities that are on Robeco's Exclusion list as result of the application of Robeco's Exclusion policy.
- 2. The Sub-fund's weighted carbon, water and waste footprint score compared to the general market index
- The number of companies that are in violation of the ILO standards, UNGPs, UNGC or OECD Guidelines for Multinational Enterprises and hence are a part of the Enhanced Engagement program.
- 4. The Sub-fund's weighted average ESG score compared to the general market index.
 - What are the objectives of the sustainable investments that the financial product partially intends to make and how does the sustainable investment contribute to such objectives?

The sustainable investments aim to contribute to the UN Sustainable Development Goals, that have both social and environmental objectives. Robeco uses its proprietary SDG Framework and related SDG scores to determine which issuers constitute a sustainable investment as referred to in art 2(17) SFDR. Positive SDG scores (+1, +2, +3) are regarded as sustainable investments.

How do the sustainable investments that the financial product partially intends to make, not cause significant harm to any environmental or social sustainable investment objective?

The sustainable investments do no significant harm to any environmental or social sustainable investment objective by considering a principal adverse impact and aligning with the OECD Guidelines for Multinational Enterprises and the UN Guiding Principles on Business and Human Rights. In addition, sustainable investments score positively on Robeco's SDG Framework, and therefore do not cause significant harm.

How have the indicators for adverse impacts on sustainability factors been taken into account?

A detailed description of the incorporation of principal adverse impacts is available via Robeco's Principal Adverse Impact Statement published on the Robeco website. In this statement, Robeco sets out its approach to identifying and prioritizing principal adverse impact, and how principal adverse impacts are considered as part of Robeco's investment due diligence process and procedures relating to research and analysis, exclusions and restrictions and/or voting and engagement. For sustainable investments, the PAI indicators have been taken into account by ensuring that the investments do no significant harm to any environmental or social objective. For this purpose, many PAI indicators are either directly or indirectly included in Robeco's SDG Framework to determine whether a company has significant impacts on the SDGs related to the PAI indicators.

How are the sustainable investments aligned with the OECD Guidelines for Multinational Enterprises and the UN Guiding Principles on Business and Human Rights? Details:

The sustainable investments are aligned with the OECD Guidelines for Multinational Enterprises and the UN Guiding Principles on Business and Human Rights via both Robeco's Exclusion Policy as well as Robeco's SDG Framework.

Robeco's Exclusion Policy includes an explanation of how Robeco acts in accordance with the International Labor Organization (ILO) standards, United Nations Guiding Principles (UNGPs), United Nations Global Compact (UNGC) Principles and the Organization for Economic Co-operation and Development (OECD)

January 2023 760 / 1075

Guidelines for Multinational Enterprises and is guided by these international treaties to assess the behavior of companies. Robeco continuously screens its investments for breaches of these principles. In case of a breach, the company will be excluded or engaged with, and is not considered a sustainable investment. Robeco's SDG Framework screens for breaches on these principles in the final step of the framework. In this step, Robeco checks whether the company concerned has been involved in any controversies. Involvement in any controversy will result in a negative SDG score for the company, meaning it is not a sustainable investment.

The EU Taxonomy sets out a "do not significant harm" principle by which Taxonomy-aligned investments should not significantly harm EU Taxonomy objectives and is accompanied by specific EU criteria.

The "do no significant harm" principle applies only to those investments underlying the financial product that take into account the EU criteria for environmentally sustainable economic activities. The investments underlying the remaining portion of this financial product do not take into account the EU criteria for environmentally sustainable economic activities.

Any other sustainable investments must also not significantly harm any environmental or social objectives.



Does this financial product consider principal adverse impacts on sustainability factors?



Yes, _____

The Sub-fund considers principal adverse impacts on sustainability factors as referred to in Annex I of the SFDR Delegated Act.

Pre-investment, the following principal adverse impacts on sustainability factors are considered:

- o Via the applied normative and activity-based exclusions, the following PAIs are considered:
- Exposure to companies active in the fossil fuel sector (PAI 4, Table 1)
- Violations of the UN Global Compact Principles and Organisation for Economic Cooperation and Development (OECD) Guidelines for Multinational Enterprises (PAI 10, Table 1)
- Activities negatively affecting biodiversity-sensitive areas (PAI 7, Table 1). The consideration of this
 PAI is currently restricted to applying exclusions to palm oil producing companies and for any
 breaches to the UNGC, UNGP and OECD Guidelines for Multinational Enterprises in relation to
 biodiversity.
- Exposure to controversial weapons (anti-personnel mines, cluster munitions, chemical weapons (PAI 14, Table 1)
- Via the environmental footprint performance targets of the Sub-Fund, the following PAIs are considered:
- Carbon footprint (PAI 2, Table 1)
- Water and waste indicators (PAI 7-9, Table 1). Robeco will use on water and waste footprint until data quality and coverage of the PAIs will improve.

Post-investment, the following principal adverse impacts on sustainability factors are taken into account:

o Via the application of the voting policy, the following PAIs are considered:

Principal adverse impacts are the most significant negative impacts of investment decisions on sustainability factors relating to environmental, social and employee matters, respect for human rights, anticorruption and antibribery matters.

January 2023 761 / 1075

- All indicators related to GHG emissions (PAI 1-6, Table 1)
- Indicators in related to social and employee matters (PAI 10-13, Table 1; PAI 5-8, Table 3)
- o Via Robeco's entity engagement program, the following PAIs are considered:
- All indicators related to Climate and other environment-related indicators (PAI 1-9, Table 1)
- Violations of the UN Global Compact Principles and Organisation for Economic Cooperation and Development (OECD) Guidelines for Multinational Enterprises (PAI 10, Table 1)
- In addition, based on a yearly review of Robeco's performance on all mandatory and selected voluntary indicators, holdings of the Sub-fund that cause adverse impact might be selected for engagement.

More information is available via Robeco's Principal Adverse Impact Statement, published on Robeco's website. The Sub-fund will periodically report how it has considered the principal adverse impacts of its investments in the Company's annual report, which will be made available each year on or before 30 April at the Sub-fund page highlighted in final section of this document.





What investment strategy does this financial product follow?

Robeco QI European Value Equities is an actively managed fund that invests in stocks in European countries. The selection of these stocks is based on a quantitative model as described in the Investment policy strategy paragraph in Appendix I of this Prospectus. The strategy integrates sustainability indicators on a continuous basis as part of the stock selection process. Amongst others, the Sub-fund applies norms-based and activity-based exclusions, Robeco's good governance policy and considers Principal Adverse Impacts in the investment process.

What are the binding elements of the investment strategy used to select the investments to attain each of the environmental or social characteristics promoted by this financial product?

The Sub-fund has the following binding elements:

- 1. Sub-fund's portfolio complies Robeco's Exclusion Policy The with (https://www.robeco.com/docm/docu-exclusion-policy.pdf), that is based on exclusion criteria with regards to products and business practices that Robeco believes are detrimental to society and incompatible with sustainable investment strategies. This means that the Sub-fund has 0% exposure to excluded securities, taking into account a grace period. Information with regards to the the exclusions on the Sub-fund's universe can be https://www.robeco.com/docm/docu-exclusion-list.pdf
- 2. The Sub-fund's weighted carbon, water and waste footprint score is a better than that of the general market index.
- 3. The Sub-fund scrutinizes investment in companies that are in breach of the ILO standards, UNGPs, UNGC or OECD Guidelines for Multinational Enterprises. If a company in the portfolio breaches one of the international guidelines during the investment period, the company will become part of the Enhanced Engagement program. When engagement is deemed highly unlikely to succeed, the company might be excluded directly.
- 4. The Sub-fund's weighted average ESG score is better than that of the general market index.
- What is the committed minimum rate to reduce the scope of the investments considered prior to the application of that investment strategy?

The Sub-Fund does not commit to a minimum rate to reduce the scope of investments prior to the application of the investment strategy.

The investment strategy guides investment decisions based on factors such as investment objectives and risk tolerance.

January 2023 762 / 1075

Good governance practices include sound management structures, employee relations, remuneration of staff and tax compliance.



Asset allocation describes the share of investments in specific assets.

Taxonomy-aligned activities are expressed as a share of:

- turnover
 reflecting the
 share of revenue
 from green
 activities of
 investee
 companies
- capital
 expenditure
 (CapEx) showing
 the green
 investments made
 by investee
 companies, e.g. for
 a transition to a
 green economy.
- operational expenditure (OpEx) reflecting green operational activities of investee

What is the policy to assess good governance practices of the investee companies?

Robeco has a Good Governance policy to assess governance practices of companies. The policy describes how Robeco determines if and when a company does not follow good governance practices and is therefore excluded from the initial investment universe for Article 8 and 9 products. Robeco's Good Governance policy applies to the Sub-fund and tests on a set of governance criteria that reflect widely recognized industry-established norms and include topics as employee relations, management structure, tax compliance and remuneration. A link to the good governance test is made available in the final section of this document.

What is the asset allocation planned for this financial product?

At least 90% of the investments are aligned with the E/S characteristics of the Sub-fund. The Sub-fund plans to make a minimum of 50% sustainable investments, measured by positive scores via Robeco's SDG Framework. The investments in the category Other, estimated between 0-10%, are mostly in cash and cash equivalents. The planned asset allocation is monitored continuously, and evaluated on a yearly basis.



#1 Aligned with E/S characteristics includes the investments of the financial product used to attain the environmental or social characteristics promoted by the financial product.

#20ther includes the remaining investments of the financial product which are neither aligned with the environmental or social characteristics, nor are qualified as sustainable investments.

The category **#1 Aligned with E/S characteristics** covers:

- The sub-category **#1A Sustainable** covers sustainable investments with environmental or social objectives.
- The sub-category **#1B Other E/S characteristics** covers investments aligned with the environmental or social characteristics that do not qualify as sustainable investments.

How does the use of derivatives attain the environmental or social characteristics promoted by the financial product?

The Sub-fund does not make use of derivatives to attain the environmental or social characteristics promoted by the financial product. The Sub-fund may make use of derivatives for both hedging, liquidity and efficient portfolio management as well as investment purposes. Exchange traded and over-the-counter derivatives are permitted, including but not limited to futures, swaps, options and currency forwards. Whilst the Subfund may use derivatives both for investment purposes as well as for hedging and efficient portfolio management, it does not utilize derivatives for such purposes outside the intended share of investments allocated to the 'Other' category.

In case the Sub-fund uses derivatives, the underlying shall comply with the investment policy. Where relevant, minimum environmental or social safeguards are taken into account.



To what minimum extent are sustainable investments with an environmental objective aligned with the EU Taxonomy?

O%. The Sub-fund does not intend to make Taxonomy-aligned investments. It cannot be excluded that among the Sub-fund's holdings certain investments are Taxonomy aligned. The Sub-fund will report on Taxonomy-aligned investment in the periodic disclosures. In the future, once data-availability in relation to the EU Taxonomy will improve, Robeco might consider setting a target based on turnover or CAPEX. Robeco currently relies on third-party data, including data in relation to companies that do not disclose on the EU


January 2023 763 / 1075

Enabling activities directly enable other activities to make a substantial contribution to an environmental objective. **Transitional** activities are activities for which low-carbon alternatives are not yet available and among others have greenhouse gas emission levels corresponding to the best performance.

Taxonomy alignment of their activities. EU Taxonomy-alignment data is not yet subject to a review by third parties. The Sub-fund only makes investments in equity and therefore it does not have sovereign exposures. The expected level of alignment with and without sovereign bonds is the same.

The two graphs below show in green the minimum percentage of investments that are aligned with the EU Taxonomy. As there is no appropriate methodology to determine the Taxonomy-alignment of sovereign bonds*, the first graph shows the Taxonomy alignment in relation to all the investments of the financial product including sovereign bonds, while the second graph shows the Taxonomy alignment only in relation to the investments of the financial product other than sovereign bonds.





- * For the purpose of these graphs, 'sovereign bonds' consist of all sovereign exposures
 - What is the minimum share of investments in transitional and enabling activities?

0%.



What is the minimum share of sustainable investments with an environmental objective that are not aligned with the EU Taxonomy?

The Sub-fund intends to make sustainable investments, measured as positive scores via Robeco's SDG Framework. Among those could be investments with environmental objectives that do not qualify as Taxonomy-aligned. The environmental objectives of the Sub-fund are attained by investing in companies that score positively on SDG 12 (Responsible consumption and production), SDG 13 (Climate action), SDG 14 (Life below water), and SDG 15 (Life on land) in Robeco's SDG Framework. While the sum of sustainable investments with an environmental objective and socially sustainable investments always adds up to the Subfund's minimum proportion of 50% sustainable investments, we do not commit to a minimum share of sustainable investments with an environmental objective because the Sub-fund's investment strategy does not have a specific environmental investment objective. Therefore, the minimum share of sustainable investments with an environmental objective is 0%.



What is the minimum share of socially sustainable investments?

The Sub-fund intends to make sustainable investments, measured as positive scores via Robeco's SDG Framework. Among those could be investments with social objectives. The social objectives of the Sub-fund are attained by investing in companies that score positively on SDG 1 (No poverty), SDG 2 (Zero hunger), SDG 3 (Good health and well-being), SDG 4 (Quality education), SDG 5 (Gender equality), SDG 6 (Clear water and sanitation), SDG 7 (Affordable and clean energy), SDG 8 (Decent work and economic growth), SDG 9 (Industry, innovation and infrastructure), SDG 10 (Reduced inequalities), SDG 11 (Sustainable cities and communities), SDG 16 (Peace, justice and strong institutions) and SDG 17 (Partnerships for the goals), in Robeco's SDG Framework. While the sum of socially sustainable investments and sustainable investments with an environmental objective always adds up to the Sub-fund's minimum proportion of 50% sustainable investments, we do not commit to a minimum share of socially sustainable investment objective. Therefore, the minimum share of socially sustainable investment objective. Therefore, the minimum share of socially sustainable investments is 0%.

are
sustainable
investments with an
environmental
objective that do
not take into
account the criteria
for environmentally
sustainable
economic activities
under the EU
Taxonomy.

January 2023 764 / 1075



What investments are included under "#2 Other", what is their purpose and are there any minimum environmental or social safeguards?

The type of instruments included under "#2 Other" and their purpose are outlined in Annex I of this Prospectus under the header 'Financial instruments and investment restrictions'. Amongst others, the use of cash, cash equivalents and derivatives is included under "#2 Other". The Sub-fund may make use of derivatives for hedging, liquidity and efficient portfolio management as well as investment purposes (in line with the investment policy). Where relevant, minimum environmental or social safeguards apply to the underlying securities.



Reference benchmarks are

indexes to

the financial

measure whether

product attains the environmental or

characteristics that

they promote.

Is a specific index designated as a reference benchmark to determine whether this financial product is aligned with the environmental and/or social characteristics that it promotes?

Not applicable

How is the reference benchmark continuously aligned with each of the environmental or social characteristics promoted by the financial product?

Not applicable

How is the alignment of the investment strategy with the methodology of the index ensured on a continuous basis?

Not applicable

How does the designated index differ from a relevant broad market index?

Not applicable

Where can the methodology used for the calculation of the designated index be found?

Not applicable



Where can I find more product specific information online?

- More product-specific information can be found on the website: https://www.robeco.com/en/funds/
- o Robeco's PAI Statement can be accessed via the following link: https://www.robeco.com/docm/docu-robeco-principal-adverse-impact-statement.pdf
- Robeco's Good Governance test can be accessed via the following link: https://www.robeco.com/docm/docu-robeco-good-governance-policy.pdf



January 2023

p) RobecoSAM QI US Climate Beta Equities

Sustainable
investment means
an investment in an
economic activity
that contributes to
an environmental or
social objective,
provided that the
investment does not
significantly harm
any environmental or
social objective and
that the investee
companies follow

The EU Taxonomy is a classification system laid down in Regulation (EU) 2020/852, establishing a list of environmentally sustainable economic activities.

good governance practices.

That Regulation does not include a list of socially sustainable economic activities. Sustainable investments with an environmental objective might be aligned with the Taxonomy or not.

Pre-contractual disclosure for the financial products referred to in Article 9, paragraphs 1 to 4a, of Regulation (EU) 2019/2088 and Article 5, first paragraph, of Regulation (EU) 2020/852

Product name: RobecoSAM QI US Climate Beta Equities

Legal entity identifier: 2138002ROX4K9YH3D187

Sustainable investment objective

Does this financial product have a sustainable investment objective?				
• • X Yes	• No			
in economic activities that qualify as environmental under the EU Taxonomy in economic activities that qualify as environmentally sustainable under the EU Taxonomy in economic activities that do not qualify as environmentally sustainable under the EU Taxonomy	It promotes Environmental/Social (E/S) characteristics and while it does not have as its objective a sustainable investment, it will have a minimum proportion of% of sustainable investments with an environmental objective in economic activities that qualify as environmentally sustainable under the EU Taxonomy with an environmental objective in economic activities that do not qualify as environmentally sustainable under the EU Taxonomy with a social objective			
It will make a minimum of sustainable investments with a social objective: 0%	It promotes E/S characteristics, but will not make any sustainable investments			

Sustainability indicators measure
how the sustainable
objectives of this
financial product are
attained.

What is the sustainable investment objective of this financial product?

The sustainable investments of the Sub-fund contribute to the sustainable investment objective of keeping the maximum global temperature rise well-below 2°C by reducing the carbon footprint of its portfolio. The Sub-fund has a carbon-reduction objective and uses the MSCI US Climate Paris Aligned Index to monitor the carbon profile of the Sub-fund. The sustainable investments contribute partly to the environmental objective of Climate Mitigation under the Taxonomy regulation.

What sustainability indicators are used to measure the attainment of the sustainable investment objective of this financial product?

The Sub-fund has the following sustainability indicators:

- 1. The number of holdings and agenda items voted.
- 2. The Sub-fund's weighted carbon footprint score compared to the Paris aligned benchmark.

January 2023 766 / 1075

- 3. The Sub-fund's weighted water and waste footprint score compared to the general market index.
- 4. The % of investments in securities that are on Robeco's Exclusion list as result of the application of the Exclusion policy.
- 5. The number of companies that are in violation of the UNGPs or OECD Guidelines for Multinational Enterprises.
- 6. The Sub-fund's weighted average ESG score compared to the general market index.
- 7. The proportion of companies that hold a high or medium negative SDG score (-3 or -2) based on the internally developed SDG Framework.

How do sustainable investments not cause significant harm to any environmental or social sustainable investment objective?

The sustainable investments do no significant harm to any environmental or social sustainable investment objective by considering a principal adverse impact and aligning with the OECD Guidelines for Multinational Enterprises and the UN Guiding Principles on Business and Human Rights. In addition, sustainable investments made through the Paris Aligned Benchmark follow eligibility requirements as per Article 12 of the EU regulation EU Paris-aligned Benchmarks and sustainability-related disclosures for benchmarks and follows Robeco's Exclusion policy. In accordance with Robeco's SDG framework, any off benchmark investments are only considered by the Sub-fund when they have a positive contribution to the UN SDGs and therefore not cause significant harm to any environmental or social sustainable investment objective.

How have the indicators for adverse impacts on sustainability factors been taken into account?

All sustainable investments are constituents of Paris-Aligned Benchmark, or follow the benchmark methodology. The benchmark methodology directly assesses the following PAI indicators:

- Table 1, PAI 2 (Carbon Footprint)
- Table 1, PAI 4 (Exposure to companies in the fossil fuel sector)
- Table 1, PAI 10 (Violations of the UN Global Compact principles and Organisation for Economic Cooperation and Development (OECD) Guidelines for Multinational Enterprises)
 - Table 1, PAI 14 (Exposure to controversial weapons)

Post-investment, the Sub-fund assesses the performance on all mandatory PAI indicators on a regular basis.

How are the sustainable investments aligned with the OECD Guidelines for Multinational Enterprises and the UN Guiding Principles on Business and Human Rights?

The sustainable investments are aligned with the OECD Guidelines for Multinational Enterprises and the UN Guiding Principles on Business and Human Rights via both Robeco's Exclusion Policy as well as the methodology of the benchmark provider.



Does this financial product consider principal adverse impacts on sustainability factors?



Yes

The Sub-fund considers principal adverse impacts on sustainability factors as referred to in Annex 1 of the SFDR Delegated Act.

Pre-investment, the following principal adverse impacts on sustainability factors are considered:

- o Via the applied normative and activity-based exclusions, the following PAIs are considered:
- Exposure to companies active in the fossil fuel sector (PAI 4, Table 1)
- Violations of the UN Global Compact Principles and Organisation for Economic Cooperation and Development (OECD) Guidelines for Multinational Enterprises (PAI 10, Table 1)
- Activities negatively affecting biodiversity-sensitive areas (PAI 7, Table 1). The consideration of this
 PAI is currently restricted to applying exclusions to palm oil producing companies and for any
 breaches to the UNGC, UNGP and OECD Guidelines for Multinational Enterprises in relation to
 biodiversity.

Principal adverse impacts are the most significant negative impacts of investment decisions on sustainability factors relating to environmental, social and employee matters, respect for human rights, anticorruption and antibribery matters.

January 2023 767 / 1075

- Exposure to controversial weapons (anti-personnel mines, cluster munitions, chemical weapons (PAI 14, Table 1)
- Via the environmental footprint performance targets of the Sub-Fund, the following PAIs are considered:
- Carbon footprint (PAI 2, Table 1), via the Paris-Aligned Benchmark
- Water and waste indicators (PAI 8-9, Table 1). Robeco will use on water and waste footprint until data quality and coverage of the PAIs will improve.

Post-investment, the following principal adverse impacts on sustainability factors are taken into account:

- Via the application of the voting policy, the following PAIs are considered:
- All indicators related to GHG emissions (PAI 1-6, Table 1)
- Indicators in related to social and employee matters (PAI 10-13, Table 1; PAI 5-8, Table 3)
- Via Robeco's entity engagement program, the following PAIs are considered:
- All indicators related to Climate and other environment-related indicators (PAI 1-9, Table 1)
- Violations of the UN Global Compact Principles and Organisation for Economic Cooperation and Development (OECD) Guidelines for Multinational Enterprises (PAI 10, Table 1)
- Activities negatively affecting biodiversity sensitive areas (PAI 7, Table 1). The consideration of this PAI is currently restricted to applying exclusions to palm oil producing companies and for any breaches to the UNGC, UNGP and OECD Guidelines for Multinational Enterprises in relation to biodiversity.
- In addition, based on a yearly review of Robeco's performance on all mandatory and selected voluntary indicators, holdings of the Sub-fund that cause adverse impact might be selected for engagement.

More information is available via Robeco's Principal Adverse Impact Statement, published on Robeco's website. The Sub-fund will periodically report how it has considered the principal adverse impacts of its investments in the Company's annual report, which will be made available each year on or before 30 April at the Sub-fund page highlighted in final section of this document.





What investment strategy does this financial product follow?

RobecoSAM QI US Climate Beta Equities is an actively managed fund that invests in equities of companies in the Unites States of America. The selection of these stocks is based on a quantitative model as described in the Investment policy strategy paragraph in Appendix I of this Prospectus. Beta stands for the investment management approach of the Sub-fund that follows the sole purpose of pursuing the sustainable investment objective of the Sub-fund. The strategy integrates sustainability indicators on a continuous basis as part of the stock selection process. Amongst others, the Sub-fund applies normsbased and activity-based exclusions, Robeco's good governance policy and considers Principal Adverse Impacts in the investment process.

What are the binding elements of the investment strategy used to select the investments to attain the sustainable investment objective?

The Sub-fund has the following binding elements:

- All equity holdings have a granted right to vote and Robeco exerts that right by voting according to 1. Robeco's Proxy Voting Policy, unless impediments occur (e.g. share blocking). Robeco's Proxy Voting Policy can be found at https://www.robeco.com/docm/docu-robeco-stewardship-policy.pdf
- 2. The Sub-fund's weighted carbon footprint score is better than that of the Paris aligned benchmark.

The investment strategy guides investment decisions based on factors such as investment objectives and risk tolerance.

January 2023

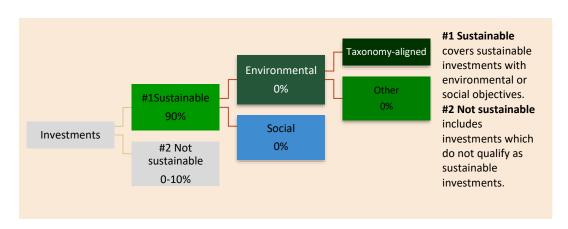
- 3. The Sub-fund's weighted water and waste footprint score is at least 20% better than that of the general market index.
- 4. The Sub-fund fully complies with activity based exclusions with regards to products (including controversial weapons, tobacco, palm oil, and thermal coal, upstream oil and gas and electricity producers in line with Article 12 of the EU regulation Climate Transition Benchmarks, EU Parisaligned Benchmarks and sustainability-related disclosures for benchmarks) as applicable. In the Sub-fund's portfolio complies with Robeco's Exclusion (https://www.robeco.com/docm/docu-exclusion-policy.pdf), that is based on exclusion criteria with regards to products and business practices that Robeco believes are detrimental to society and incompatible with sustainable investment strategies. This means that the Sub-fund has 0% exposure to excluded securities, taking into account a grace period. Information with regards to the the exclusions the Sub-fund's universe can on https://www.robeco.com/docm/docu-exclusion-list.pdf
- 5. The Sub-fund avoids investment in companies that are in breach of the ILO standards, UNGPs, UNGC or OECD Guidelines for Multinational Enterprises. Companies that breach these international norms will be excluded from the investment universe.
- 6. The Sub-fund's weighted average ESG score is at least 10% better than that of the general market index.
- 7. The Sub-fund excludes all high or medium negative SDG scores (-3 or -2).

What is the policy to assess good governance practices of the investee companies?

Robeco has a Good Governance policy to assess governance practices of companies. The policy describes how Robeco determines if and when a company does not follow good governance practices and is therefore excluded from the initial investment universe for Article 8 and 9 products. Robeco's Good Governance policy applies to the Sub-fund and tests on a set of governance criteria that reflect widely recognized industry- established norms and include topics as employee relations, management structure, tax compliance and remuneration. A link to the good governance test is made available in the final section of this document.

What is the asset allocation and the minimum share of sustainable investments?

The Sub-Fund plans to make a minimum of 90% sustainable investments, measured by the by holdings that are part of the Paris Aligned Benchmark or follow the methodology of the Paris Aligned Benchmark. The investments in the category non-sustainable, estimated between 0-10%, are mostly in cash and cash equivalents. The planned asset allocation is monitored continuously, and evaluated on a yearly basis.



How does the use of derivatives attain the sustainable investment objective?

The Sub-fund does not make use of derivatives to attain the sustainable objective promoted by the financial product. The Sub-fund may make use of derivatives for hedging and liquidity management. This includes the usage of derivatives to manage currency and market e

Good governance practices include sound management structures, employee relations, remuneration of staff and tax compliance.



Asset allocation describes the share of investments in specific assets.

January 2023 769 / 1075

Taxonomy-aligned activities are expressed as a share of:

- turnover
 reflecting the
 share of revenue
 from green
 activities of
 investee
 companies
- capital
 expenditure
 (CapEx) showing
 the green
 investments made
 by investee
 companies, e.g. for
 a transition to a
 green economy.
- operational expenditure
 (OpEx) reflecting green operational activities of investee companies.

Enabling activities directly enable other activities to make a substantial contribution to an environmental objective. **Transitional** activities are activities for which low-carbon alternatives are not yet available ad among others have greenhouse gas emission levels corresponding to the best performance.

xposures in a cost-effective manner. To that purpose exchange traded and over-the-counter derivatives linked to equity indices and currencies are permitted.

In case the Sub-fund uses derivatives, the underlying shall comply with the investment policy. Where relevant, minimum environmental or social safeguards are taken into account.




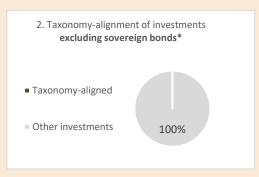
To what minimum extent are sustainable investments with an environmental objective aligned with the EU Taxonomy?

The Sub-fund intends to contribute to the climate change mitigation objective under the EU Taxonomy. The Sub-fund commits to a minimum share of 0% of Taxonomy-aligned activities. The Sub-fund intends to increase the minimum share of Taxonomy aligned activities for the Sub-fund once data availability in relation to the EU Taxonomy improves and stabilises.

The Sub-fund will report on Taxonomy-aligned investment in the periodic disclosures. In the future, once data-availability in relation to the EU Taxonomy will improve, Robeco might consider setting a target based on turnover or CAPEX. Robeco currently relies on third-party data in relation to the EU Taxonomy, including data in relation to companies that do not disclose on the EU Taxonomy alignment of their activities. EU Taxonomy-alignment data is not yet subject to a review by third parties. Given the current commitment, the expected level of alignment with and without sovereign bonds is the same.

The two graphs below show in green the minimum percentage of investments that are aligned with the EU Taxonomy. As there is no appropriate methodology to determine the Taxonomy-alignment of sovereign bonds*, the first graph shows the Taxonomy alignment in relation to all the investments of the financial product including sovereign bonds, while the second graph shows the Taxonomy alignment only in relation to the investments of the financial product other than sovereign bonds.





- * For the purpose of these graphs, 'sovereign bonds' consist of all sovereign exposures
- What is the minimum share of investments in transitional and enabling activities?

0%



What is the minimum share of sustainable investments with an environmental objective that are not aligned with the EU Taxonomy?

The Sub-fund makes sustainable investments with environmental objectives that do not qualify as Taxonomy-aligned. The environmental objectives of the Sub-fund are attained by investing in companies with a low carbon footprint, in line with a low carbon scenario. However, some of these companies with a low carbon footprint may not be exposed to activities that are eligible under the EU Taxonomy.



What is the minimum share of sustainable investments with a social objective?

The Sub-fund does not intend to make investments to sustainable investments with a social objective. However, it could be possible that some companies contribute to social objectives either by being a part of the Paris Aligned Benchmark or off-benchmark holdings that have a positive score via Robeco's SDG Framework. Therefore, the minimum share of socially sustainable investments is 0%.

January 2023 770 / 1075



Taxonomy.





What investments are included under "#2 Not sustainable", what is their purpose and are there any minimum environmental or social safeguards?

The type of instruments included under "#2 Not Sustainable" and their purpose are outlined in Annex I of this Prospectus under the header 'Financial instruments and investment restrictions'. Amongst others, the use of cash, cash equivalents and derivatives is included under "#2 Not Sustainable". The Sub-fund may make use of derivatives for hedging and liquidity management. This includes the usage of derivatives to manage currency and market exposures in a cost-effective manner (in line with the investment policy). Where relevant, minimum environmental or social safeguards apply to the underlying securities.

Is a specific index designated as a reference benchmark to meet the sustainable investment objective?

Yes, the Sub-fund uses the MSCI US Climate Paris Aligned Index as a reference index to meet the carbon footprint reduction objective of the Sub-fund and thereby keeping the maximum global temperature rise well-below 2°C.

How does the reference benchmark take into account sustainability factors in a way that is continuously aligned with the sustainable investment objective?

Given that sustainable investment objective of the Sub-fund of reducing the carbon footprint of its portfolio, the reference index is aligned with such objective of the Sub-fund by applying in its methodology clearly defined rules for evaluating securities on their carbon footprint.

The reference index is designed to align with a 1.5°C climate scenario using the MSCI Climate Value-at-Risk and a "self-decarbonization" rate of 10% year on year. The methodology of the reference index is designed in accordance with the requirements of point (d) of Article 13 (1) of the Benchmark Regulation and of the Commission Delegated Regulation (EU) 2020/1817 and incorporates the TCFD recommendations. The index is constructed by following a detailed exclusion list and by applying constraints to increase the weight of companies with climate transition opportunities and reduce the weight of companies exposed to climate transition risks. The above aspects followed by the index align with the environmental or social characteristics as promoted by the financial product.

How is the alignment of the investment strategy with the methodology of the index ensured on a continuous basis?

The methodology of the reference index follows rebalancing rules which ensures alignment with the investment strategy and objective of the Sub-fund.

The index uses data such as MSCI Climate Change Metrics, MSCI Climate Value-at-Risk, MSCI ESG Sustainable Impact Metrics, MSCI ESG Controversies and MSCI Business Involvement Screening Research) as of the end of the month, preceding the Index Reviews, for the rebalancing of the index.

How does the designated index differ from a relevant broad market index?

The benchmark differs from a broad general market index in that the latter does not take into account in its methodology any criteria on the carbon reduction objective and carbon footprint of companies.

Where can the methodology used for the calculation of the designated index be found?

The index methodology can be found on the relevant webpages by the index provider: https://www.msci.com

January 2023 771 / 1075





Where can I find more product specific information online?

- More product-specific information can be found on the website: https://www.robeco.com/en/funds/
- o Robeco's PAI Statement can be accessed via the following link: https://www.robeco.com/docm/docu-robeco-principal-adverse-impact-statement.pdf
- o Robeco's Good Governance test can be accessed via the following link: https://www.robeco.com/docm/docu-robeco-good-governance-policy.pdf

January 2023 772 / 1075

q) Robeco QI European Active Equities

Pre-contractual disclosure for the financial products referred to in Article 8, paragraphs 1, 2 and 2a, of Regulation (EU) 2019/2088 and Article 6, first paragraph, of Regulation (EU) 2020/852

Product name: Robeco QI European Active Equities Legal entity identifier: 213800SATZYOKMAPLJ87

Environmental and/or social characteristics

Does this financial product have a sustainable investment objective?				
Yes	• No			
It will make a minimum of sustainable investments with an environmental objective:% in economic activities that qualify as environmentally sustainable under the EU Taxonomy in economic activities that do not qualify as environmentally sustainable under the EU Taxonomy	 It promotes Environmental/Social (E/S) characteristics and while it does not have as its objective a sustainable investment, it will have a minimum proportion of 60% of sustainable investments with an environmental objective in economic activities that qualify as environmentally sustainable under the EU Taxonomy with an environmental objective in economic activities that do not qualify as environmentally sustainable under the EU Taxonomy with a social objective 			
It will make a minimum of sustainable investments with a social objective:%	It promotes E/S characteristics, but will not make any sustainable investments			

establishing a list of environmentally sustainable economic activities. That Regulation does not lay down a list of socially sustainable economic activities. Sustainable investments with an environmental objective might be aligned with the

Taxonomy or not.

Sustainable investment means an investment in an

economic activity

social objective, provided that the investment does not significantly harm any environmental or social objective and that the investee companies

follow good governance practices.

The **EU Taxonomy** is a classification system laid down in Regulation (EU) 2020/852,

that contributes to an environmental or



What environmental and/or social characteristics are promoted by this financial product?

The Sub-fund has the following E/S characteristics:

- 1. The Sub-fund promotes certain minimum environmental and social safeguards through applying exclusion criteria with regards to products and business practices that Robeco believes are detrimental to society and incompatible with sustainable investment strategies.
- The Sub-fund promotes having a lower environmental footprint than the general market index.
- 3. The Sub-fund promotes adherence to and conducting business activities in accordance with the United Nations Universal Declaration of Human Rights, the International Labor Organization's (ILO) labor standards, the United Nations Guiding Principles for Business and Human Rights (UNGPs), the United Nations Global Compact (UNGC) and the OECD Guidelines for Multinational Enterprises, by scrutinizing companies that violate these principles.

Sustainability indicators measure how the environmental or social characteristics promoted by the financial product are attained.

January 2023 773 / 1075

4. The Sub-fund's promotes having a weighted average ESG score that is better than that of the general market index.

There is no reference benchmark designated for the purpose of attaining the environmental or social characteristics promoted by the Sub-fund.

What sustainability indicators are used to measure the attainment of each of the environmental or social characteristics promoted by this financial product?

The Sub-fund has the following sustainability indicators:

- 1. The % of investments in securities that are on Robeco's Exclusion list as result of the application of Robeco's Exclusion policy.
- 2. The Sub-fund's weighted carbon, water and waste footprint score compared to the general market index.
- The number of companies that are in violation of the ILO standards, UNGPs, UNGC or OECD Guidelines for Multinational Enterprises and hence are a part of the Enhanced Engagement program.
- 4. The Sub-fund's weighted average ESG score compared to the general market index.
- What are the objectives of the sustainable investments that the financial product partially intends to make and how does the sustainable investment contribute to such objectives?

The sustainable investments aim to contribute to the UN Sustainable Development Goals, that have both social and environmental objectives. Robeco uses its proprietary SDG Framework and related SDG scores to determine which issuers constitute a sustainable investment as referred to in art 2(17) SFDR. Positive SDG scores (+1, +2, +3) are regarded as sustainable investments.

How do the sustainable investments that the financial product partially intends to make, not cause significant harm to any environmental or social sustainable investment objective?

The sustainable investments do no significant harm to any environmental or social sustainable investment objective by considering a principal adverse impact and aligning with the OECD Guidelines for Multinational Enterprises and the UN Guiding Principles on Business and Human Rights. In addition, sustainable investments score positively on Robeco's SDG Framework, and therefore do not cause significant harm.

How have the indicators for adverse impacts on sustainability factors been taken into account?

A detailed description of the incorporation of principal adverse impacts is available via Robeco's Principal Adverse Impact Statement published on the Robeco website. In this statement, Robeco sets out its approach to identifying and prioritizing principal adverse impact, and how principal adverse impacts are considered as part of Robeco's investment due diligence process and procedures relating to research and analysis, exclusions and restrictions and/or voting and engagement. For sustainable investments, the PAI indicators have been taken into account by ensuring that the investments do no significant harm to any environmental or social objective. For this purpose, many PAI indicators are either directly or indirectly included in Robeco's SDG Framework to determine whether a company has significant impacts on the SDGs related to the PAI indicators.

— How are the sustainable investments aligned with the OECD Guidelines for Multinational Enterprises and the UN Guiding Principles on Business and Human Rights? Details:

The sustainable investments are aligned with the OECD Guidelines for Multinational Enterprises and the UN Guiding Principles on Business and Human Rights via both Robeco's Exclusion Policy as well as Robeco's SDG Framework.

Robeco's Exclusion Policy includes an explanation of how Robeco acts in accordance with the International Labor Organization (ILO) standards, United Nations Guiding Principles (UNGPs), United Nations Global Compact (UNGC) Principles and the Organization for Economic Co-operation and Development (OECD) Guidelines for Multinational Enterprises and is guided by these international treaties to assess the behavior

January 2023 774 / 1075

of companies. Robeco continuously screens its investments for breaches of these principles. In case of a breach, the company will be excluded or engaged with, and is not considered a sustainable investment. Robeco's SDG Framework screens for breaches on these principles in the final step of the framework. In this step, Robeco checks whether the company concerned has been involved in any controversies. Involvement in any controversy will result in a negative SDG score for the company, meaning it is not a sustainable investment.

The EU Taxonomy sets out a "do not significant harm" principle by which Taxonomy-aligned investments should not significantly harm EU Taxonomy objectives and is accompanied by specific EU criteria.

The "do no significant harm" principle applies only to those investments underlying the financial product that take into account the EU criteria for environmentally sustainable economic activities. The investments underlying the remaining portion of this financial product do not take into account the EU criteria for environmentally sustainable economic activities.

Any other sustainable investments must also not significantly harm any environmental or social objectives.



Does this financial product consider principal adverse impacts on sustainability factors?



Yes, _____

The Sub-fund considers principal adverse impacts on sustainability factors as referred to in Annex I of the SFDR Delegated Act.

Pre-investment, the following principal adverse impacts on sustainability factors are considered:

- o Via the applied normative and activity-based exclusions, the following PAIs are considered:
- Exposure to companies active in the fossil fuel sector (PAI 4, Table 1)
- Violations of the UN Global Compact Principles and Organisation for Economic Cooperation and Development (OECD) Guidelines for Multinational Enterprises (PAI 10, Table 1)
- Activities negatively affecting biodiversity-sensitive areas (PAI 7, Table 1). The consideration of this
 PAI is currently restricted to applying exclusions to palm oil producing companies and for any
 breaches to the UNGC, UNGP and OECD Guidelines for Multinational Enterprises in relation to
 biodiversity.
- Exposure to controversial weapons (anti-personnel mines, cluster munitions, chemical weapons (PAI 14, Table 1)
- Via the environmental footprint performance targets of the Sub-Fund, the following PAIs are considered:
- Carbon footprint (PAI 2, Table 1)
- Water and waste indicators (PAI 7-9, Table 1). Robeco will use on water and waste footprint until data quality and coverage of the PAIs will improve.

Post-investment, the following principal adverse impacts on sustainability factors are taken into account:

- o Via Robeco's entity engagement program, the following PAIs are considered:
- All indicators related to Climate and other environment-related indicators (PAI 1-9, Table 1)

Principal adverse impacts are the most significant negative impacts of investment decisions on sustainability factors relating to environmental, social and employee matters, respect for human rights, anticorruption and antibribery matters.

January 2023 775 / 1075

- Violations of the UN Global Compact Principles and Organisation for Economic Cooperation and Development (OECD) Guidelines for Multinational Enterprises (PAI 10, Table 1)
- In addition, based on a yearly review of Robeco's performance on all mandatory and selected voluntary indicators, holdings of the Sub-fund that cause adverse impact might be selected for engagement.

More information is available via Robeco's Principal Adverse Impact Statement, published on Robeco's website. The Sub-fund will periodically report how it has considered the principal adverse impacts of its investments in the Company's annual report, which will be made available each year on or before 30 April at the Sub-fund page highlighted in final section of this document.





What investment strategy does this financial product follow?

Robeco QI European Active Equities is an actively managed fund that invests in stocks of companies in Europe. The selection of these stocks is based on a quantitative model as described in the Investment policy strategy paragraph in Appendix I of this Prospectus. The strategy integrates sustainability indicators on a continuous basis as part of the stock selection process. Amongst others, the Sub-fund applies norms-based and activity-based exclusions, Robeco's good governance policy and considers Principal Adverse Impacts in the investment process.

- What are the binding elements of the investment strategy used to select the investments to attain each of the environmental or social characteristics promoted by this financial product?
- 1. The Sub-fund's portfolio complies with Robeco's Exclusion Policy (https://www.robeco.com/docm/docu-exclusion-policy.pdf), that is based on exclusion criteria with regards to products and business practices that Robeco believes are detrimental to society and incompatible with sustainable investment strategies. This means that the Sub-fund has 0% exposure to excluded securities, taking into account a grace period. Information with regards to the effects of the exclusions on the Sub-fund's universe can be found at https://www.robeco.com/docm/docu-exclusion-list.pdf
- 2. The Sub-fund's weighted carbon, water and waste footprint score is a better than that of the general market index.
- 3. The Sub-fund scrutinizes investment in companies that are in breach of the ILO standards, UNGPs, UNGC or OECD Guidelines for Multinational Enterprises. If a company in the portfolio breaches one of the international guidelines during the investment period, the company will become part of the Enhanced Engagement program. When engagement is deemed highly unlikely to succeed, the company might be excluded directly.
- 4. The Sub-fund's weighted average ESG score is better than that of the general market index.
 - What is the committed minimum rate to reduce the scope of the investments considered prior to the application of that investment strategy?

The Sub-Fund does not commit to a minimum rate to reduce the scope of investments prior to the application of the investment strategy.

What is the policy to assess good governance practices of the investee companies?

Robeco has a Good Governance policy to assess governance practices of companies. The policy describes how Robeco determines if and when a company does not follow good governance practices and is therefore excluded from the initial investment universe for Article 8 and 9 products. Robeco's Good Governance policy applies to the Sub-fund and tests on a set of governance criteria that reflect widely recognized industry-

The investment strategy guides investment decisions based on factors such as investment objectives and risk tolerance.

Good governance practices include sound management structures, employee relations, remuneration of staff and tax compliance.

January 2023 776 / 1075

established norms and include topics as employee relations, management structure, tax compliance and remuneration. A link to the good governance test is made available in the final section of this document.

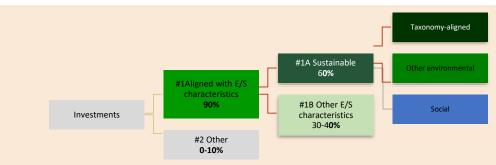
Asset allocation describes the share of investments in specific assets.

Taxonomy-aligned activities are expressed as a share of:

- turnover
 reflecting the
 share of revenue
 from green
 activities of
 investee
 companies
- capital
 expenditure
 (CapEx) showing
 the green
 investments made
 by investee
 companies, e.g. for
 a transition to a
 green economy.
- operational expenditure (OpEx) reflecting green operational activities of investee companies.

What is the asset allocation planned for this financial product?

At least 90% of the investments are aligned with the E/S characteristics of the Sub-fund. The Sub-fund plans to make a minimum of 50% sustainable investments, measured by positive scores via Robeco's SDG Framework. The investments in the category Other, estimated between 0-10%, are mostly in cash and cash equivalents. The planned asset allocation is monitored continuously, and evaluated on a yearly basis.



#1 Aligned with E/S characteristics includes the investments of the financial product used to attain the environmental or social characteristics promoted by the financial product.

#20ther includes the remaining investments of the financial product which are neither aligned with the environmental or social characteristics, nor are qualified as sustainable investments.

The category **#1 Aligned with E/S characteristics** covers:

- The sub-category **#1A Sustainable** covers sustainable investments with environmental or social objectives.
- The sub-category **#1B Other E/S characteristics** covers investments aligned with the environmental or social characteristics that do not qualify as sustainable investments.

How does the use of derivatives attain the environmental or social characteristics promoted by the financial product?

The Sub-fund does not make use of derivatives to attain the environmental or social characteristics promoted by the financial product. The Sub-fund may make use of derivatives for both hedging, liquidity and efficient portfolio management as well as investment purposes. Exchange traded and over-the-counter derivatives are permitted, including but not limited to futures, swaps, options and currency forwards. Whilst the Subfund may use derivatives both for investment purposes as well as for hedging and efficient portfolio management, it does not utilize derivatives for such purposes outside the intended share of investments allocated to the 'Other' category.

In case the Sub-fund uses derivatives, the underlying shall comply with the investment policy. Where relevant, minimum environmental or social safeguards are taken into account.




To what minimum extent are sustainable investments with an environmental objective aligned with the EU Taxonomy?

0%. The Sub-fund does not intend to make Taxonomy-aligned investments. It cannot be excluded that among the Sub-fund's holdings certain investments are Taxonomy aligned. The Sub-fund will report on Taxonomy-aligned investment in the periodic disclosures. In the future, once data-availability in relation to the EU Taxonomy will improve, Robeco might consider setting a target based on turnover or CAPEX. Robeco currently relies on third-party data, including data in relation to companies that do not disclose on the EU Taxonomy alignment of their activities. EU Taxonomy-alignment data is not yet subject to a review by third parties. The Sub-fund only makes investments in equity and therefore it does not have sovereign exposures. The expected level of alignment with and without sovereign bonds is the same.

January 2023 777 / 1075

The two graphs below show in green the minimum percentage of investments that are aligned with the EU Taxonomy. As there is no appropriate methodology to determine the Taxonomy-alignment of sovereign bonds*, the first graph shows the Taxonomy alignment in relation to all the investments of the financial product including sovereign bonds, while the second graph shows the Taxonomy alignment only in relation to the investments of the financial product other than sovereign bonds.





- * For the purpose of these graphs, 'sovereign bonds' consist of all sovereign exposures
 - What is the minimum share of investments in transitional and enabling activities?

0%.



What is the minimum share of sustainable investments with an environmental objective that are not aligned with the EU Taxonomy?

The Sub-fund intends to make sustainable investments, measured as positive scores via Robeco's SDG Framework. Among those could be investments with environmental objectives that do not qualify as Taxonomy-aligned. The environmental objectives of the Sub-fund are attained by investing in companies that score positively on SDG 12 (Responsible consumption and production), SDG 13 (Climate action), SDG 14 (Life below water), and SDG 15 (Life on land) in Robeco's SDG Framework. While the sum of sustainable investments with an environmental objective and socially sustainable investments always adds up to the Subfund's minimum proportion of 60% sustainable investments, we do not commit to a minimum share of sustainable investments with an environmental objective because the Sub-fund's investment strategy does not have a specific environmental investment objective. Therefore, the minimum share of sustainable investments with an environmental objective is 0%.



What is the minimum share of socially sustainable investments?

The Sub-fund intends to make sustainable investments, measured as positive scores via Robeco's SDG Framework. Among those could be investments with social objectives. The social objectives of the Sub-fund are attained by investing in companies that score positively on SDG 1 (No poverty), SDG 2 (Zero hunger), SDG 3 (Good health and well-being), SDG 4 (Quality education), SDG 5 (Gender equality), SDG 6 (Clear water and sanitation), SDG 7 (Affordable and clean energy), SDG 8 (Decent work and economic growth), SDG 9 (Industry, innovation and infrastructure), SDG 10 (Reduced inequalities), SDG 11 (Sustainable cities and communities), SDG 16 (Peace, justice and strong institutions) and SDG 17 (Partnerships for the goals), in Robeco's SDG Framework. While the sum of socially sustainable investments and sustainable investments with an environmental objective always adds up to the Sub-fund's minimum proportion of 60% sustainable investments, we do not commit to a minimum share of socially sustainable investment objective. Therefore, the minimum share of socially sustainable investment objective. Therefore, the minimum share of socially sustainable investments is 0%.



What investments are included under "#2 Other", what is their purpose and are there any minimum environmental or social safeguards?

The type of instruments included under "#2 Other" and their purpose are outlined in Annex I of this Prospectus under the header 'Financial instruments and investment restrictions'. Amongst others, the use of cash, cash equivalents and derivatives is included under "#2 Other". The Sub-fund may make use of derivatives for hedging, liquidity and efficient portfolio management as well as investment purposes (in line with the investment policy). Where relevant, minimum environmental or social safeguards apply to the underlying securities.

directly enable other activities to make a substantial contribution to an environmental objective. **Transitional** activities are activities for which low-carbon alternatives are not yet available and among others have greenhouse gas emission levels corresponding to the best performance.

Enabling activities

are
sustainable
investments with an
environmental
objective that do
not take into
account the criteria
for environmentally
sustainable
economic activities
under the EU
Taxonomy.

January 2023 778 / 1075



Reference benchmarks are indexes to measure whether the financial product attains the environmental or social characteristics that they promote. Is a specific index designated as a reference benchmark to determine whether this financial product is aligned with the environmental and/or social characteristics that it promotes?

Not applicable

How is the reference benchmark continuously aligned with each of the environmental or social characteristics promoted by the financial product?

Not applicable

How is the alignment of the investment strategy with the methodology of the index ensured on a continuous basis?

Not applicable

How does the designated index differ from a relevant broad market index?

Not applicable

Where can the methodology used for the calculation of the designated index be found?

Not applicable



Where can I find more product specific information online?

- More product-specific information can be found on the website: https://www.robeco.com/en/funds/
- Robeco's PAI Statement can be accessed via the following link: https://www.robeco.com/docm/docu-robeco-principal-adverse-impact-statement.pdf
- Robeco's Good Governance test can be accessed via the following link: https://www.robeco.com/docm/docu-robeco-good-governance-policy.pdf

January 2023 779 / 1075

3. THEME EQUITY SUB-FUNDS

a) Robeco New World Financials

Pre-contractual disclosure for the financial products referred to in Article 8, paragraphs 1, 2 and 2a, of Regulation (EU) 2019/2088 and Article 6, first paragraph, of Regulation (EU) 2020/852

Product name: Robeco New World Financials Legal entity identifier: 213800WE9J70V8D0ET07

Environmental and/or social characteristics

Does this financial product have a sustainable investment objective?				
Yes	• X No			
in economic activities that qualify as environmental under the EU Taxonomy in economic activities that qualify as environmentally sustainable under the EU Taxonomy in economic activities that do not qualify as environmentally sustainable under the EU Taxonomy	It promotes Environmental/Social (E/S) characteristics and while it does not have as its objective a sustainable investment, it will have a minimum proportion of 50% of sustainable investments with an environmental objective in economic activities that qualify as environmentally sustainable under the EU Taxonomy with an environmental objective in economic activities that do not qualify as environmentally sustainable under the EU Taxonomy with a social objective			
It will make a minimum of sustainable investments with a	It promotes E/S characteristics, but will not make any sustainable investments			
social objective:%				

Sustainable investment means an investment in an economic activity that contributes to an environmental or social objective, provided that the investment does not significantly harm any environmental or social objective and that the investee companies follow good governance practices.

The EU Taxonomy is a classification system laid down in Regulation (EU) 2020/852, establishing a list of environmentally sustainable economic activities. That Regulation does

not lay down a list of socially sustainable economic activities. Sustainable investments with an environmental objective might be aligned with the Taxonomy or not.

Sustainability indicators measure how the environmental or social characteristics promoted by the financial product are attained.

What environmental and/or social characteristics are promoted by this financial product?

The Sub-fund has the following E/S characteristics:

1. The Sub-fund promotes certain minimum environmental and social safeguards through applying exclusion criteria with regards to products and business practices that Robeco believes are detrimental to society and incompatible with sustainable investment strategies.

January 2023 780 / 1075

- 2. The Sub-fund promotes adherence to and conducting business activities in accordance with the United Nations Universal Declaration of Human Rights, the International Labor Organization's (ILO) labor standards, the United Nations Guiding Principles for Business and Human Rights (UNGPs), the United Nations Global Compact (UNGC) and the OECD Guidelines for Multinational Enterprises, by scrutinizing companies that violate these principles.
- 3. The Sub-fund promotes good governance and sustainable corporate practices through proxy voting, which contributes to long-term shareholder value creation. This includes taking an active stance on social and environmental topics through Robeco's proxy voting policy.
- 4. The Sub-fund limits investing in companies with an elevated sustainability risk based on ESG risk scores whereas all such investments require separate approval of a dedicated committee that oversees that all investments are substantiated and eligible based on a fundamental review on the sustainability risk.
- 5. The Sub-fund applies negative screening.

There is no reference benchmark designated for the purpose of attaining the environmental or social characteristics promoted by the Sub-fund.

What sustainability indicators are used to measure the attainment of each of the environmental or social characteristics promoted by this financial product?

The Sub-fund has the following sustainability indicators:

- 1. The % of investments in securities that are on Robeco's Exclusion list as result of the application of Robeco's Exclusion policy.
- 2. The number of companies that are in violation of the ILO standards, UNGPs, UNGC or OECD Guidelines for Multinational Enterprises and hence are a part of the Enhanced Engagement program.
- 3. The number of holdings and agenda items voted.
- 4. The % of holdings with an elevated sustainability risk profile.
- 5. The % of worst ESG performers excluded from the investment universe.
 - What are the objectives of the sustainable investments that the financial product partially intends to make and how does the sustainable investment contribute to such objectives?

The sustainable investments aim to contribute to the UN Sustainable Development Goals, that have both social and environmental objectives. Robeco uses its proprietary SDG Framework and related SDG scores to determine which issuers constitute a sustainable investment as referred to in art 2(17) SFDR. Positive SDG scores (+1, +2, +3) are regarded as sustainable investments.

How do the sustainable investments that the financial product partially intends to make, not cause significant harm to any environmental or social sustainable investment objective?

The sustainable investments do no significant harm to any environmental or social sustainable investment objective by considering a principal adverse impact and aligning with the OECD Guidelines for Multinational Enterprises and the UN Guiding Principles on Business and Human Rights. In addition, sustainable investments score positively on Robeco's SDG Framework, and therefore do not cause significant harm.

How have the indicators for adverse impacts on sustainability factors been taken into account?

A detailed description of the incorporation of principal adverse impacts is available via Robeco's Principal Adverse Impact Statement published on the Robeco website. In this statement, Robeco sets out its approach to identifying and prioritizing principal adverse impact, and how principal adverse impacts are considered as part of Robeco's investment due diligence process and procedures relating to research and analysis, exclusions and restrictions and/or voting and engagement. For sustainable investments, the PAI indicators have been taken into account by ensuring that the investments do no significant harm to any environmental or social objective. For this purpose, many PAI indicators are either

January 2023 781 / 1075

directly or indirectly included in Robeco's SDG Framework to determine whether a company has significant impacts on the SDGs related to the PAI indicators.

— How are the sustainable investments aligned with the OECD Guidelines for Multinational Enterprises and the UN Guiding Principles on Business and Human Rights? Details:

The sustainable investments are aligned with the OECD Guidelines for Multinational Enterprises and the UN Guiding Principles on Business and Human Rights via both Robeco's Exclusion Policy and Robeco's SDG Framework.

Robeco's Exclusion Policy includes an explanation of how Robeco acts in accordance with the International Labor Organization (ILO) standards, United Nations Guiding Principles (UNGPs), United Nations Global Compact (UNGC) Principles and the Organization for Economic Co-operation and Development (OECD) Guidelines for Multinational Enterprises and is guided by these international treaties to assess the behavior of companies. Robeco continuously screens its investments for breaches of these principles. In case of a breach, the company will be excluded or engaged with, and is not considered a sustainable investment. Robeco's SDG Framework screens for breaches on these principles in the final step of the framework. In this step, Robeco checks whether the company concerned has been involved in any controversies. Involvement in any controversy will result in a negative SDG score for the company, meaning it is not a sustainable investment.

The EU Taxonomy sets out a "do not significant harm" principle by which Taxonomy-aligned investments should not significantly harm EU Taxonomy objectives and is accompanied by specific EU criteria.

The "do no significant harm" principle applies only to those investments underlying the financial product that take into account the EU criteria for environmentally sustainable economic activities. The investments underlying the remaining portion of this financial product do not take into account the EU criteria for environmentally sustainable economic activities.

Any other sustainable investments must also not significantly harm any environmental or social objectives.



Does this financial product consider principal adverse impacts on sustainability factors?

×

Yes, _____

The Sub-fund considers principal adverse impacts on sustainability factors as referred to in Annex I of the SFDR Delegated Act.

Pre-investment, the following principal adverse impacts on sustainability factors are considered:

- o Via the applied normative and activity-based exclusions, the following PAIs are considered:
- Exposure to companies active in the fossil fuel sector (PAI 4, Table 1)
- Violations of the UN Global Compact Principles and Organisation for Economic Cooperation and Development (OECD) Guidelines for Multinational Enterprises (PAI 10, Table 1)
- Activities negatively affecting biodiversity-sensitive areas (PAI 7, Table 1). The consideration of this
 PAI is currently restricted to applying exclusions to palm oil producing companies and for any
 breaches to the UNGC, UNGP and OECD Guidelines for Multinational Enterprises in relation to
 biodiversity.
- Exposure to controversial weapons (anti-personnel mines, cluster munitions, chemical weapons (PAI 14, Table 1)

Principal adverse impacts are the most significant negative impacts of investment decisions on sustainability factors relating to environmental, social and employee matters, respect for human rights, anticorruption and antibribery matters.

January 2023 782 / 1075

- Via the ESG integration process, as part of the investment due diligence policies and procedures, the following PAIs are considered:
- All indicators related to GHG emissions, as part of the required Climate Risk analysis (PAI 1-6, Table 1, PAI 4, Table 2)
- Biodiversity, water and waste indicators (PAI 7-9, Table 1)
- Board gender diversity (PAI 13, Table 1)

Post-investment, the following principal adverse impacts on sustainability factors are taken into account:

- Via the application of the voting policy, the following PAIs are considered:
- All indicators related to GHG emissions (PAI 1-6, Table 1)
- Indicators related to social and employee matters (PAI 10-13, Table 1; PAI 5-8, Table 3)
- Via Robeco's entity engagement program, the following PAIs are considered:
- All indicators related to Climate and other environment-related indicators (PAI 1-9, Table 1)
- Violations of the UN Global Compact Principles and Organisation for Economic Cooperation and Development (OECD) Guidelines for Multinational Enterprises (PAI 10, Table 1). On an ongoing basis, the investment universe is scanned for controversial behavior in relation to the aforementioned principles and guidelines.
- In addition, based on a yearly review of Robeco's performance on all mandatory and selected voluntary indicators, holdings of the Sub-fund that cause adverse impact might be selected for engagement.

More information is available via Robeco's Principal Adverse Impact Statement, published on Robeco's website. The Sub-fund will periodically report how it has considered the principal adverse impacts of its investments in the Company's annual report, which will be made available each year on or before 30 April at the Sub-fund page highlighted in final section of this document.



No



What investment strategy does this financial product follow?

Robeco New World Financials is an actively managed fund that invests in equities from developed and emerging countries all over the world. The selection of these stocks is based on fundamental analysis as described in the Investment policy strategy paragraph in Appendix I of this Prospectus. The strategy integrates sustainability indicators on a continuous basis as part of the stock selection process. Amongst others, the Sub-fund applies norms-based and activity-based exclusions, Robeco's good governance policy and considers Principal Adverse Impacts in the investment process.

What are the binding elements of the investment strategy used to select the investments to attain each of the environmental or social characteristics promoted by this financial product?

The Sub-fund has the following binding elements:

- 1. The Sub-fund's portfolio complies with Robeco's Exclusion Policy (https://www.robeco.com/docm/docu-exclusion-policy.pdf), that is based on exclusion criteria with regards to products and business practices that Robeco believes are detrimental to society and incompatible with sustainable investment strategies. This means that the Sub-fund has 0% exposure to excluded securities, taking into account a grace period. Information with regards to the effects of the exclusions on the Sub-fund's universe can be found at https://www.robeco.com/docm/docu-exclusion-list.pdf.
- 2. The Sub-fund scrutinizes investment in companies that are in breach of the ILO standards, UNGPs, UNGC or OECD Guidelines for Multinational Enterprises. If a company in the portfolio breaches one

The investment strategy guides investment decisions based on factors such as investment objectives and risk tolerance.

January 2023 783 / 1075

- of the international guidelines during the investment period, the company will become part of the Enhanced Engagement program.
- 3. All equity holdings have a granted right to vote and Robeco exerts that right by voting according to Robeco's Proxy Voting Policy, unless impediments occur (e.g. share blocking). Robeco's Proxy Voting Policy can be found at https://www.robeco.com/docm/docu-robeco-stewardship-policy.pdf.
- 4. Investments with an elevated sustainability risk are defined by Robeco as companies with an ESG Risk Rating of 40 and higher. The Sub-fund is limited to a maximum exposure of 3% to investments with an elevated sustainability risk, based on the market weight in the portfolio taking into account regional differences and benchmark. Each investment with an ESG Risk rating of higher than 40 requires separate approval by a dedicated committee of SI specialists, compliance and risk management that oversees the bottom-up sustainability analysis.
- 5. The Sub-fund excludes the bottom 10% ranked companies on ESG from the investment universe.
 - What is the committed minimum rate to reduce the scope of the investments considered prior to the application of that investment strategy?

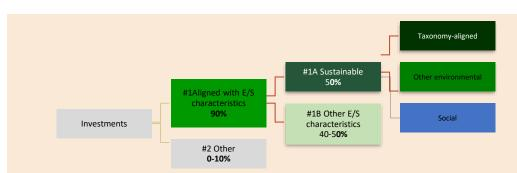
The Sub-Fund does not commit to a minimum rate to reduce the scope of investments prior to the application of the investment strategy.

What is the policy to assess good governance practices of the investee companies?

Robeco has a Good Governance policy to assess governance practices of companies. The policy describes how Robeco determines if and when a company does not follow good governance practices and is therefore excluded from the initial investment universe for Article 8 and 9 products. Robeco's Good Governance policy applies to the Sub-fund and tests on a set of governance criteria that reflect widely recognized industry-established norms and include topics as employee relations, management structure, tax compliance and remuneration. A link to the good governance test is made available in the final section of this document.

What is the asset allocation planned for this financial product?

At least 90% of the investments are aligned with the E/S characteristics of the Sub-fund. The Sub-fund plans to make a minimum of 50% sustainable investments, measured by positive scores via Robeco's SDG Framework. The investments in the category Other, estimated between 0-10%, are mostly in cash and cash equivalents. The planned asset allocation is monitored continuously, and evaluated on a yearly basis.



#1 Aligned with E/S characteristics includes the investments of the financial product used to attain the environmental or social characteristics promoted by the financial product.

#20ther includes the remaining investments of the financial product which are neither aligned with the environmental or social characteristics, nor are qualified as sustainable investments.

The category **#1 Aligned with E/S characteristics** covers:

- The sub-category **#1A Sustainable** covers sustainable investments with environmental or social objectives.
- The sub-category **#1B Other E/S characteristics** covers investments aligned with the environmental or social characteristics that do not qualify as sustainable investments.

Good governance practices include sound management structures, employee relations, remuneration of staff and tax compliance.



Asset allocation describes the share of investments in specific assets.

January 2023 784 / 1075

Taxonomy-aligned activities are expressed as a share

- turnover
 reflecting the
 share of revenue
 from green
 activities of
 investee
 companies
- capital
 expenditure
 (CapEx) showing
 the green
 investments made
 by investee
 companies, e.g. for
 a transition to a
 green economy.
- operational expenditure (OpEx) reflecting green operational activities of investee

Enabling activities directly enable other activities to make a substantial contribution to an environmental objective. **Transitional** activities are activities for which low-carbon alternatives are not vet available and among others have greenhouse gas emission levels corresponding to the best performance.

How does the use of derivatives attain the environmental or social characteristics promoted by the financial product?


The Sub-fund does not make use of derivatives to attain the environmental or social characteristics promoted by the financial product. The Sub-fund may make use of derivatives for both hedging, liquidity and efficient portfolio management as well as investment purposes. Exchange traded and over-the-counter derivatives are permitted, including but not limited to futures, swaps, options and currency forwards. Whilst the Subfund may use derivatives both for investment purposes as well as for hedging and efficient portfolio management, it does not utilize derivatives for such purposes outside the intended share of investments allocated to the 'Other' category.


In case the Sub-fund uses derivatives, the underlying shall comply with the investment policy. Where relevant, minimum environmental or social safeguards are taken into account.

To what minimum extent are sustainable investments with an environmental objective aligned with the EU Taxonomy?

0%. The Sub-fund does not intend to make Taxonomy-aligned investments. It cannot be excluded that among the Sub-fund's holdings certain investments are Taxonomy aligned. The Sub-fund will report on Taxonomy-aligned investment in the periodic disclosures. In the future, once data-availability in relation to the EU Taxonomy will improve, Robeco might consider setting a target based on turnover or CAPEX. Robeco currently relies on third-party data, including data in relation to companies that do not disclose on the EU Taxonomy alignment of their activities. EU Taxonomy-alignment data is not yet subject to a review by third parties. The Sub-fund only makes investments in equity and therefore it does not have sovereign exposures. The expected level of alignment with and without sovereign bonds is the same.

The two graphs below show in green the minimum percentage of investments that are aligned with the EU Taxonomy. As there is no appropriate methodology to determine the Taxonomy-alignment of sovereign bonds*, the first graph shows the Taxonomy alignment in relation to all the investments of the financial product including sovereign bonds, while the second graph shows the Taxonomy alignment only in relation to the investments of the financial product other than sovereign bonds.





- * For the purpose of these graphs, 'sovereign bonds' consist of all sovereign exposures
 - What is the minimum share of investments in transitional and enabling activities?

0%.

What is the minimum share of sustainable investments with an environmental objective that are not aligned with the EU Taxonomy?

The Sub-fund intends to make sustainable investments, measured as positive scores via Robeco's SDG Framework. Among those could be investments with environmental objectives that do not qualify as Taxonomy-aligned. The environmental objectives of the Sub-fund are attained by investing in companies that score positively on SDG 12 (Responsible consumption and production), SDG 13 (Climate action), SDG 14 (Life below water), and SDG 15 (Life on land) in Robeco's SDG Framework. While the sum of sustainable investments with an environmental objective and socially sustainable investments always adds up to the Subfund's minimum proportion of 50% sustainable investments, we do not commit to a minimum share of sustainable investments with an environmental objective because the Sub-fund's investment strategy does not have a specific environmental investment objective. Therefore, the minimum share of sustainable investments with an environmental objective is 0%.

January 2023 785 / 1075





What is the minimum share of socially sustainable investments?

The Sub-fund intends to make sustainable investments, measured as positive scores via Robeco's SDG Framework. Among those could be investments with social objectives. The social objectives of the Sub-fund are attained by investing in companies that score positively on SDG 1 (No poverty), SDG 2 (Zero hunger), SDG 3 (Good health and well-being), SDG 4 (Quality education), SDG 5 (Gender equality), SDG 6 (Clear water and sanitation), SDG 7 (Affordable and clean energy), SDG 8 (Decent work and economic growth), SDG 9 (Industry, innovation and infrastructure), SDG 10 (Reduced inequalities), SDG 11 (Sustainable cities and communities), SDG 16 (Peace, justice and strong institutions) and SDG 17 (Partnerships for the goals), in Robeco's SDG Framework. While the sum of socially sustainable investments and sustainable investments with an environmental objective always adds up to the Sub-fund's minimum proportion of 50% sustainable investments, we do not commit to a minimum share of socially sustainable investment objective. Therefore, the minimum share of socially sustainable investment objective. Therefore, the minimum share of socially sustainable investments is 0%.



What investments are included under "#2 Other", what is their purpose and are there any minimum environmental or social safeguards?

The type of instruments included under "#2 Other" and their purpose are outlined in Annex I of this Prospectus under the header 'Financial instruments and investment restrictions'. Amongst others, the use of cash, cash equivalents and derivatives is included under "#2 Other". The Sub-fund may make use of derivatives for hedging, liquidity and efficient portfolio management as well as investment purposes (in line with the investment policy). Where relevant, minimum environmental or social safeguards apply to the underlying securities.



Is a specific index designated as a reference benchmark to determine whether this financial product is aligned with the environmental and/or social characteristics that it promotes?

Not applicable

How is the reference benchmark continuously aligned with each of the environmental or social characteristics promoted by the financial product?

Not applicable

How is the alignment of the investment strategy with the methodology of the index ensured on a continuous basis?

Not applicable

How does the designated index differ from a relevant broad market index?

Not applicable

Where can the methodology used for the calculation of the designated index be found?

Not applicable

Reference benchmarks are indexes to measure whether the financial product attains the environmental or social characteristics that they promote.

January 2023 786 / 1075





Where can I find more product specific information online?

- More product-specific information can be found on the website: https://www.robeco.com/en/funds/
- Robeco's PAI Statement can be accessed via the following link: https://www.robeco.com/docm/docu-robeco-principal-adverse-impact-statement.pdf
- o Robeco's Good Governance test can be accessed via the following link: https://www.robeco.com/docm/docu-robeco-good-governance-policy.pdf

January 2023 787 / 1075

Sustainable investment means an investment in an

economic activity

social objective, provided that the investment does not significantly harm any environmental or social objective and that the investee companies

follow good governance practices.

The **EU Taxonomy** is a classification system laid down in Regulation (EU) 2020/852,

establishing a list of environmentally sustainable

economic activities. That Regulation does not lay down a list of socially sustainable economic activities.

investments with an environmental objective might be

Sustainable

that contributes to an environmental or b) Robeco Sustainable Property Equities

Pre-contractual disclosure for the financial products referred to in Article 8, paragraphs 1, 2 and 2a, of Regulation (EU) 2019/2088 and Article 6, first paragraph, of Regulation (EU) 2020/852

Product name: Robeco Sustainable Property Equities Legal entity identifier: 2138003BSHS5NJ9EBX10

Environmental and/or social characteristics

Does this financial product have a sustainable investment objective?				
Yes	• No			
It will make a minimum of sustainable investments with an environmental objective:% in economic activities that qualify as environmentally sustainable under the EU Taxonomy in economic activities that do not qualify as environmentally sustainable under the EU Taxonomy	 It promotes Environmental/Social (E/S) characteristics and while it does not have as its objective a sustainable investment, it will have a minimum proportion of 50% of sustainable investments with an environmental objective in economic activities that qualify as environmentally sustainable under the EU Taxonomy with an environmental objective in economic activities that do not qualify as environmentally sustainable under the EU Taxonomy with a social objective 			
It will make a minimum of sustainable investments with a social objective:%	It promotes E/S characteristics, but will not make any sustainable investments			

aligned with the Taxonomy or not.

What environmental and/or social characteristics are promoted by this financial product?

The Sub-fund has the following E/S characteristics:

- The Sub-fund promotes certain minimum environmental and social safeguards through applying exclusion criteria with regards to products and business practices that Robeco believes are detrimental to society and incompatible with sustainable investment strategies.
- The Sub-fund promotes adherence to and conducting business activities in accordance with the United Nations Universal Declaration of Human Rights, the International Labor Organization's (ILO) labor standards, the United Nations Guiding Principles for Business and Human Rights (UNGPs), the United Nations Global Compact (UNGC) and the OECD Guidelines for Multinational Enterprises, by scrutinizing companies that violate these principles.

Sustainability indicators measure how the environmental or social characteristics promoted by the financial product are attained.

> January 2023 788 / 1075



- 3. The Sub-fund promotes good governance and sustainable corporate practices through proxy voting, which contributes to long-term shareholder value creation. This includes taking an active stance on social and environmental topics through Robeco's proxy voting policy.
- 4. The Sub-fund promotes having a substantially lower environmental footprint than the general market index.
- 5. The Sub-fund's promotes having a weighted average ESG score that is better than that of the general market index.
- 6. The Sub-fund limits investing in companies with an elevated sustainability risk based on ESG risk scores whereas all such investments require separate approval of a dedicated committee that oversees that all investments are substantiated and eligible based on a fundamental review on the sustainability risk.

There is no reference benchmark designated for the purpose of attaining the environmental or social characteristics promoted by the Sub-fund.

What sustainability indicators are used to measure the attainment of each of the environmental or social characteristics promoted by this financial product?

The Sub-fund has the following sustainability indicators:

- 1. The % of investments in securities that are on Robeco's Exclusion list as result of the application of Robeco's Exclusion policy.
- 2. The number of companies that are in violation of the ILO standards, UNGPs, UNGC or OECD Guidelines for Multinational Enterprises and hence are a part of the Enhanced Engagement program.
- 3. The number of holdings and agenda items voted.
- 4. The Sub-fund's weighted carbon, water and waste footprint score compared to the general market index.
- 5. The Sub-fund's weighted average ESG score compared to the general market index.
- 6. The % of holdings with an elevated sustainability risk profile.
 - What are the objectives of the sustainable investments that the financial product partially intends to make and how does the sustainable investment contribute to such objectives?

The sustainable investments aim to contribute to the UN Sustainable Development Goals, that have both social and environmental objectives. Robeco uses its proprietary SDG Framework and related SDG scores to determine which issuers constitute a sustainable investment as referred to in art 2(17) SFDR. Positive SDG scores (+1, +2, +3) are regarded as sustainable investments.

How do the sustainable investments that the financial product partially intends to make, not cause significant harm to any environmental or social sustainable investment objective?

The sustainable investments do no significant harm to any environmental or social sustainable investment objective by considering a principal adverse impact and aligning with the OECD Guidelines for Multinational Enterprises and the UN Guiding Principles on Business and Human Rights. In addition, sustainable investments score positively on Robeco's SDG Framework, and therefore do not cause significant harm.

How have the indicators for adverse impacts on sustainability factors been taken into account?

A detailed description of the incorporation of principal adverse impacts is available via Robeco's Principal Adverse Impact Statement published on the Robeco website. In this statement, Robeco sets out its approach to identifying and prioritizing principal adverse impact, and how principal adverse impacts are considered as part of Robeco's investment due diligence process and procedures relating to research and analysis, exclusions and restrictions and/or voting and engagement. For sustainable investments, the PAI indicators have been taken into account by ensuring that the investments do no significant harm to any environmental or social objective. For this purpose, many PAI indicators are either directly or indirectly included in Robeco's SDG Framework to determine whether a company has significant impacts on the SDGs related to the PAI indicators.

January 2023 789 / 1075

— How are the sustainable investments aligned with the OECD Guidelines for Multinational Enterprises and the UN Guiding Principles on Business and Human Rights? Details:

The sustainable investments are aligned with the OECD Guidelines for Multinational Enterprises and the UN Guiding Principles on Business and Human Rights via both Robeco's Exclusion Policy and Robeco's SDG Framework.

Robeco's Exclusion Policy includes an explanation of how Robeco acts in accordance with the International Labor Organization (ILO) standards, United Nations Guiding Principles (UNGPs), United Nations Global Compact (UNGC) Principles and the Organization for Economic Co-operation and Development (OECD) Guidelines for Multinational Enterprises and is guided by these international treaties to assess the behavior of companies. Robeco continuously screens its investments for breaches of these principles. In case of a breach, the company will be excluded or engaged with, and is not considered a sustainable investment. Robeco's SDG Framework screens for breaches on these principles in the final step of the framework. In this step, Robeco checks whether the company concerned has been involved in any controversies. Involvement in any controversy will result in a negative SDG score for the company, meaning it is not a sustainable investment.

The EU Taxonomy sets out a "do not significant harm" principle by which Taxonomy-aligned investments should not significantly harm EU Taxonomy objectives and is accompanied by specific EU criteria.

The "do no significant harm" principle applies only to those investments underlying the financial product that take into account the EU criteria for environmentally sustainable economic activities. The investments underlying the remaining portion of this financial product do not take into account the EU criteria for environmentally sustainable economic activities.

Any other sustainable investments must also not significantly harm any environmental or social objectives.



Does this financial product consider principal adverse impacts on sustainability factors?

×

Yes, _____

The Sub-fund considers principal adverse impacts on sustainability factors as referred to in Annex I of the SFDR Delegated Act.

Pre-investment, the following principal adverse impacts on sustainability factors are considered:

- o Via the applied normative and activity-based exclusions, the following PAIs are considered:
- Exposure to companies active in the fossil fuel sector (PAI 4, Table 1)
- Violations of the UN Global Compact Principles and Organisation for Economic Cooperation and Development (OECD) Guidelines for Multinational Enterprises (PAI 10, Table 1)
- Activities negatively affecting biodiversity-sensitive areas (PAI 7, Table 1). The consideration of this
 PAI is currently restricted to applying exclusions to palm oil producing companies and for any
 breaches to the UNGC, UNGP and OECD Guidelines for Multinational Enterprises in relation to
 biodiversity.
- Exposure to controversial weapons (anti-personnel mines, cluster munitions, chemical weapons (PAI 14, Table 1)
- o Via the ESG integration process, as part of the investment due diligence policies and procedures, the following PAIs are considered:
- All indicators related to GHG emissions, as part of the required Climate Risk analysis (PAI 1-6, Table 1, PAI 4, Table 2)
- Biodiversity, water and waste indicators (PAI 7-9, Table 1) when relevant for the sector
- Board gender diversity (PAI 13, Table 1)

Principal adverse impacts are the most significant negative impacts of investment decisions on sustainability factors relating to environmental, social and employee matters, respect for human rights, anticorruption and antibribery matters.

January 2023 790 / 1075

- o Via the environmental footprint performance targets of the Sub-Fund, the following PAIs are considered:
- Carbon footprint (PAI 2, Table 1)
- Water and waste indicators (PAI 7-9, Table 1). Robeco will use on water and waste footprint until data quality and coverage of the PAIs will improve.

Post-investment, the following principal adverse impacts on sustainability factors are taken into account:

- Via the application of the voting policy, the following PAIs are considered:
- All indicators related to GHG emissions (PAI 1-6, Table 1)
- Indicators in related to social and employee matters (PAI 10-13, Table 1; PAI 5-8, Table 3)
- o Via Robeco's entity engagement program, the following PAIs are considered:
- All indicators related to Climate and other environment-related indicators (PAI 1-9, Table 1)
- Violations of the UN Global Compact Principles and Organisation for Economic Cooperation and Development (OECD) Guidelines for Multinational Enterprises (PAI 10, Table 1)
- In addition, based on a yearly review of Robeco's performance on all mandatory and selected voluntary indicators, holdings of the Sub-fund that cause adverse impact might be selected for engagement.

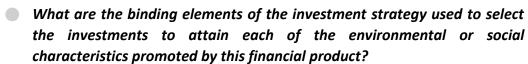
More information is available via Robeco's Principal Adverse Impact Statement, published on Robeco's website. The Sub-fund will periodically report how it has considered the principal adverse impacts of its investments in the Company's annual report, which will be made available each year on or before 30 April at the Sub-fund page highlighted in final section of this document.



No

What investment strategy does this financial product follow?

Robeco Sustainable Property Equities is an actively managed fund that invests in stocks in developed countries across the world. The selection of these stocks is based on fundamental analysis. The selection of these stocks is based on fundamental analysis as described in the Investment policy strategy paragraph in Appendix I of this Prospectus. The strategy integrates sustainability indicators on a continuous basis as part of the stock selection process. Amongst others, the Sub-fund applies norms-based and activity-based exclusions, Robeco's good governance policy and considers Principal Adverse Impacts in the investment process.



The Sub-fund has the following binding elements:

- The Sub-fund's portfolio complies with Robeco's Exclusion Policy (https://www.robeco.com/docm/docu-exclusion-policy.pdf), that is based on exclusion criteria with regards to products and business practices that Robeco believes are detrimental to society and incompatible with sustainable investment strategies. This means that the Sub-fund has 0% exposure to excluded securities, taking into account a grace period. Information with regards to the effects of the exclusions on the Sub-fund's universe can be found at https://www.robeco.com/docm/docu-exclusion-list.pdf
- 2. The Sub-fund avoids investment in companies that are in breach of the ILO standards, UNGPs, UNGC or OECD Guidelines for Multinational Enterprises. If a company in the portfolio breaches one of the international guidelines during the investment period, the company will become part of the Enhanced Engagement program. When engagement is deemed highly unlikely to succeed, the company might be excluded directly.
- 3. All equity holdings have a granted right to vote and Robeco exerts that right by voting according to Robeco's Proxy Voting Policy, unless impediments occur (e.g. share blocking). Robeco's Proxy Voting Policy can be found at https://www.robeco.com/docu-robeco-stewardship-policy.pdf.
- 4. The Sub-fund's weighted carbon, water and waste footprint score is 20% better than that of the general market index.
- 5. The Sub-fund's weighted average ESG score is better than that of the general market index.

The investment strategy guides investment decisions based on factors such as investment objectives and risk tolerance.

January 2023 791 / 1075

Good governance practices include sound management structures, employee relations, remuneration of staff and tax compliance.

- 6. Investments with an elevated sustainability risk are defined by Robeco as companies with an ESG Risk Rating of 40 and higher. The Sub-fund is limited to a maximum exposure of 2% to investments with an elevated sustainability risk, based on the market weight in the portfolio taking into account regional differences and benchmark. Each investment with an ESG Risk rating of higher than 40 requires separate approval by a dedicated committee of SI specialists, compliance and risk management that oversees the bottom-up sustainability analysis.
 - What is the committed minimum rate to reduce the scope of the investments considered prior to the application of that investment strategy?

The Sub-Fund does not commit to a minimum rate to reduce the scope of investments prior to the application of the investment strategy.

What is the policy to assess good governance practices of the investee companies?

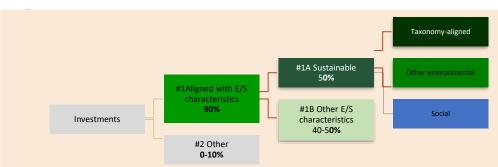
Robeco has a Good Governance policy to assess governance practices of companies. The policy describes how Robeco determines if and when a company does not follow good governance practices and is therefore excluded from the initial investment universe for Article 8 and 9 products. Robeco's Good Governance policy applies to the Sub-fund and tests on a set of governance criteria that reflect widely recognized industry-established norms and include topics as employee relations, management structure, tax compliance and remuneration. A link to the good governance test is made available in the final section of this document.

What is the asset allocation planned for this financial product?

At least 90% of the investments are aligned with the E/S characteristics of the Sub-fund. The Sub-fund plans to make a minimum of 70% sustainable investments, measured by positive scores via Robeco's SDG Framework. The investments in the category Other, estimated between 0-10%, are mostly in cash and cash equivalents. The planned asset allocation is monitored continuously, and evaluated on a yearly basis.



Asset allocation describes the share of investments in specific assets.



#1 Aligned with E/S characteristics includes the investments of the financial product used to attain the environmental or social characteristics promoted by the financial product.

#20ther includes the remaining investments of the financial product which are neither aligned with the environmental or social characteristics, nor are qualified as sustainable investments.

The category #1 Aligned with E/S characteristics covers:

- The sub-category **#1A Sustainable** covers sustainable investments with environmental or social objectives.
- The sub-category **#1B Other E/S characteristics** covers investments aligned with the environmental or social characteristics that do not qualify as sustainable investments.

How does the use of derivatives attain the environmental or social characteristics promoted by the financial product?

The Sub-fund does not make use of derivatives to attain the environmental or social characteristics promoted by the financial product. The Sub-fund may make use of derivatives for both hedging, liquidity and efficient portfolio management as well as investment purposes. Exchange traded and over-the-counter derivatives

January 2023 792 / 1075

Taxonomy-aligned activities are expressed as a share of:

- turnover
 reflecting the
 share of revenue
 from green
 activities of
 investee
 companies
- capital expenditure
 (CapEx) showing the green investments made by investee companies, e.g. for a transition to a green economy.
- operational expenditure (OpEx) reflecting green operational activities of investee companies.

Enabling activities directly enable other activities to make a substantial contribution to an environmental objective. **Transitional** activities are activities for which low-carbon alternatives are not yet available and among others have greenhouse gas emission levels corresponding to the best performance.

are permitted, including but not limited to futures, swaps, options and currency forwards. Whilst the Subfund may use derivatives both for investment purposes as well as for hedging and efficient portfolio management, it does not utilize derivatives for such purposes outside the intended share of investments allocated to the 'Other' category.


In case the Sub-fund uses derivatives, the underlying shall comply with the investment policy. Where relevant, minimum environmental or social safeguards are taken into account.

To what minimum extent are sustainable investments with an environmental objective aligned with the EU Taxonomy?

0%. The Sub-fund does not intend to make Taxonomy-aligned investments. It cannot be excluded that among the Sub-fund's holdings certain investments are Taxonomy aligned. The Sub-fund will report on Taxonomy-aligned investment in the periodic disclosures. In the future, once data-availability in relation to the EU Taxonomy will improve, Robeco might consider setting a target based on turnover or CAPEX. Robeco currently relies on third-party data, including data in relation to companies that do not disclose on the EU Taxonomy alignment of their activities. EU Taxonomy-alignment data is not yet subject to a review by third parties. The Sub-fund only makes investments in equity and therefore it does not have sovereign exposures. The expected level of alignment with and without sovereign bonds is the same.

The two graphs below show in green the minimum percentage of investments that are aligned with the EU Taxonomy. As there is no appropriate methodology to determine the Taxonomy-alignment of sovereign bonds*, the first graph shows the Taxonomy alignment in relation to all the investments of the financial product including sovereign bonds, while the second graph shows the Taxonomy alignment only in relation to the investments of the financial product other than sovereign bonds.





- * For the purpose of these graphs, 'sovereign bonds' consist of all sovereign exposures
 - What is the minimum share of investments in transitional and enabling activities?

0%.



What is the minimum share of sustainable investments with an environmental objective that are not aligned with the EU Taxonomy?

The Sub-fund intends to make sustainable investments, measured as positive scores via Robeco's SDG Framework. Among those could be investments with environmental objectives that do not qualify as Taxonomy-aligned. The environmental objectives of the Sub-fund are attained by investing in companies that score positively on SDG 12 (Responsible consumption and production), SDG 13 (Climate action), SDG 14 (Life below water), and SDG 15 (Life on land) in Robeco's SDG Framework. While the sum of sustainable investments with an environmental objective and socially sustainable investments always adds up to the Subfund's minimum proportion of 50% sustainable investments, we do not commit to a minimum share of sustainable investments with an environmental objective because the Sub-fund's investment strategy does not have a specific environmental investment objective. Therefore, the minimum share of sustainable investments with an environmental objective is 0%.



What is the minimum share of socially sustainable investments?

The Sub-fund intends to make sustainable investments, measured as positive scores via Robeco's SDG Framework. Among those could be investments with social objectives. The social objectives of the Sub-fund are attained by investing in companies that score positively on SDG 1 (No poverty), SDG 2 (Zero hunger), SDG

January 2023 793 / 1075

are sustainable investments with an environmental objective that do not take into account the criteria for environmentally sustainable economic activities under the EU Taxonomy.

Reference

indexes to

the financial product attains the

social

benchmarks are

measure whether

environmental or

characteristics that

they promote.

3 (Good health and well-being), SDG 4 (Quality education), SDG 5 (Gender equality), SDG 6 (Clear water and sanitation), SDG 7 (Affordable and clean energy), SDG 8 (Decent work and economic growth), SDG 9 (Industry, innovation and infrastructure), SDG 10 (Reduced inequalities), SDG 11 (Sustainable cities and communities), SDG 16 (Peace, justice and strong institutions) and SDG 17 (Partnerships for the goals), in Robeco's SDG Framework. While the sum of socially sustainable investments and sustainable investments with an environmental objective always adds up to the Sub-fund's minimum proportion of 50% sustainable investments, we do not commit to a minimum share of socially sustainable investment objective. Therefore, the minimum share of socially sustainable investment objective. Therefore, the minimum share of socially sustainable investments is 0%.



What investments are included under "#2 Other", what is their purpose and are there any minimum environmental or social safeguards?

The type of instruments included under "#2 Other" and their purpose are outlined in Annex I of this Prospectus under the header 'Financial instruments and investment restrictions'. Amongst others, the use of cash, cash equivalents and derivatives is included under "#2 Other". The Sub-fund may make use of derivatives for hedging, liquidity and efficient portfolio management as well as investment purposes (in line with the investment policy). Where relevant, minimum environmental or social safeguards apply to the underlying securities.



Is a specific index designated as a reference benchmark to determine whether this financial product is aligned with the environmental and/or social characteristics that it promotes?

Not applicable

How is the reference benchmark continuously aligned with each of the environmental or social characteristics promoted by the financial product?

Not applicable

How is the alignment of the investment strategy with the methodology of the index ensured on a continuous basis?

Not applicable

How does the designated index differ from a relevant broad market index?

Not applicable

Where can the methodology used for the calculation of the designated index be found?

Not applicable



Where can I find more product specific information online?

- More product-specific information can be found on the website: https://www.robeco.com/en/funds/
- Robeco's PAI Statement can be accessed via the following link: https://www.robeco.com/docm/docu-robeco-principal-adverse-impact-statement.pdf
- o Robeco's Good Governance test can be accessed via the following link: https://www.robeco.com/docm/docu-robeco-good-governance-policy.pdf

January 2023 794 / 1075

c) Robeco Global Consumer Trends

Pre-contractual disclosure for the financial products referred to in Article 8, paragraphs 1, 2 and 2a, of Regulation (EU) 2019/2088 and Article 6, first paragraph, of Regulation (EU) 2020/852

Product name: Robeco Global Consumer Trends Legal entity identifier: 213800PFG7CLST9A1742

Environmental and/or social characteristics

Does this financial product have a sustainable investment objective?		
Yes	● ○ 🗶 No	
It will make a minimum of sustainable investments with an environmental objective:% in economic activities that qualify as environmentally sustainable under the EU Taxonomy in economic activities that do not qualify as environmentally sustainable under the EU Taxonomy	 It promotes Environmental/Social (E/S) characteristics and while it does not have as its objective a sustainable investment, it will have a minimum proportion of 50% of sustainable investments with an environmental objective in economic activities that qualify as environmentally sustainable under the EU Taxonomy with an environmental objective in economic activities that do not qualify as environmentally sustainable under the EU Taxonomy with a social objective 	
It will make a minimum of sustainable investments with a social objective:%	It promotes E/S characteristics, but will not make any sustainable investments	

establishing a list of environmentally sustainable economic activities. That Regulation does not lay down a list of socially sustainable economic activities. Sustainable investments with an environmental

objective might be aligned with the Taxonomy or not.

The **EU Taxonomy** is a classification system laid down in Regulation (EU) 2020/852,

Sustainable investment means an investment in an

economic activity

social objective, provided that the investment does not significantly harm any environmental or social objective and that the investee companies

follow good governance practices.

that contributes to an environmental or



What environmental and/or social characteristics are promoted by this financial product?

The Sub-fund has the following E/S characteristics:

- 1. The Sub-fund promotes certain minimum environmental and social safeguards through applying exclusion criteria with regards to products and business practices that Robeco believes are detrimental to society and incompatible with sustainable investment strategies.
- 2. The Sub-fund promotes adherence to and conducting business activities in accordance with the United Nations Universal Declaration of Human Rights, the International Labor Organization's (ILO) labor standards, the United Nations Guiding Principles for Business and Human Rights (UNGPs), the United Nations Global Compact (UNGC) and the OECD Guidelines for Multinational Enterprises, by scrutinizing companies that violate these principles.

Sustainability indicators measure how the environmental or social characteristics promoted by the financial product are attained.

January 2023 795 / 1075

- 3. The Sub-fund promotes good governance and sustainable corporate practices through proxy voting, which contributes to long-term shareholder value creation. This includes taking an active stance on social and environmental topics through Robeco's proxy voting policy.
- 4. The Sub-fund limits investing in companies with an elevated sustainability risk based on ESG risk scores whereas all such investments require separate approval of a dedicated committee that oversees that all investments are substantiated and eligible based on a fundamental review on the sustainability risk.
- 5. The Sub-fund's weighted average ESG score is better than that of the general market index.

There is no reference benchmark designated for the purpose of attaining the environmental or social characteristics promoted by the Sub-fund.

What sustainability indicators are used to measure the attainment of each of the environmental or social characteristics promoted by this financial product?

The Sub-fund has the following sustainability indicators:

- 1. The % of investments in securities that are on Robeco's Exclusion list as result of the application of Robeco's Exclusion policy.
- 2. The number of companies that are in violation of the ILO standards, UNGPs, UNGC or OECD Guidelines for Multinational Enterprises and hence are a part of the Enhanced Engagement program.
- 3. The number of holdings and agenda items voted.
- 4. The % of holdings with an elevated sustainability risk profile.
- 5. The Sub-fund's weighted average ESG score.
 - What are the objectives of the sustainable investments that the financial product partially intends to make and how does the sustainable investment contribute to such objectives?

The sustainable investments aim to contribute to the UN Sustainable Development Goals, that have both social and environmental objectives. Robeco uses its proprietary SDG Framework and related SDG scores to determine which issuers constitute a sustainable investment as referred to in art 2(17) SFDR. Positive SDG scores (+1, +2, +3) are regarded as sustainable investments.

How do the sustainable investments that the financial product partially intends to make, not cause significant harm to any environmental or social sustainable investment objective?

The sustainable investments do no significant harm to any environmental or social sustainable investment objective by considering a principal adverse impact and aligning with the OECD Guidelines for Multinational Enterprises and the UN Guiding Principles on Business and Human Rights. In addition, sustainable investments score positively on Robeco's SDG Framework, and therefore do not cause significant harm.

How have the indicators for adverse impacts on sustainability factors been taken into account?

A detailed description of the incorporation of principal adverse impacts is available via Robeco's Principal Adverse Impact Statement published on the Robeco website. In this statement, Robeco sets out its approach to identifying and prioritizing principal adverse impact, and how principal adverse impacts are considered as part of Robeco's investment due diligence process and procedures relating to research and analysis, exclusions and restrictions and/or voting and engagement. For sustainable investments, the PAI indicators have been taken into account by ensuring that the investments do no significant harm to any environmental or social objective. For this purpose, many PAI indicators are either directly or indirectly included in Robeco's SDG Framework to determine whether a company has significant impacts on the SDGs related to the PAI indicators.

 How are the sustainable investments aligned with the OECD Guidelines for Multinational Enterprises and the UN Guiding Principles on Business and Human Rights? Details:

January 2023 796 / 1075

The sustainable investments are aligned with the OECD Guidelines for Multinational Enterprises and the UN Guiding Principles on Business and Human Rights via both Robeco's Exclusion Policy and Robeco's SDG Framework.

Robeco's Exclusion Policy includes an explanation of how Robeco acts in accordance with the International Labor Organization (ILO) standards, United Nations Guiding Principles (UNGPs), United Nations Global Compact (UNGC) Principles and the Organization for Economic Co-operation and Development (OECD) Guidelines for Multinational Enterprises and is guided by these international treaties to assess the behavior of companies. Robeco continuously screens its investments for breaches of these principles. In case of a breach, the company will be excluded or engaged with, and is not considered a sustainable investment. Robeco's SDG Framework screens for breaches on these principles in the final step of the framework. In this step, Robeco checks whether the company concerned has been involved in any controversies. Involvement in any controversy will result in a negative SDG score for the company, meaning it is not a sustainable investment.

The EU Taxonomy sets out a "do not significant harm" principle by which Taxonomy-aligned investments should not significantly harm EU Taxonomy objectives and is accompanied by specific EU criteria.

The "do no significant harm" principle applies only to those investments underlying the financial product that take into account the EU criteria for environmentally sustainable economic activities. The investments underlying the remaining portion of this financial product do not take into account the EU criteria for environmentally sustainable economic activities.

Any other sustainable investments must also not significantly harm any environmental or social objectives.



Does this financial product consider principal adverse impacts on sustainability factors?

×

Yes, _____

The Sub-fund considers principal adverse impacts on sustainability factors as referred to in Annex I of the SFDR Delegated Act.

Pre-investment, the following principal adverse impacts on sustainability factors are considered:

- o Via the applied normative and activity-based exclusions, the following PAIs are considered:
- Exposure to companies active in the fossil fuel sector (PAI 4, Table 1)
- Violations of the UN Global Compact Principles and Organisation for Economic Cooperation and Development (OECD) Guidelines for Multinational Enterprises (PAI 10, Table 1)
- Activities negatively affecting biodiversity-sensitive areas (PAI 7, Table 1). The consideration of this
 PAI is currently restricted to applying exclusions to palm oil producing companies and for any
 breaches to the UNGC, UNGP and OECD Guidelines for Multinational Enterprises in relation to
 biodiversity.
- Exposure to controversial weapons (anti-personnel mines, cluster munitions, chemical weapons (PAI 14, Table 1)
- Via the ESG integration process, as part of the investment due diligence policies and procedures, the following PAIs are considered:
- All indicators related to GHG emissions, as part of the required Climate Risk analysis (PAI 1-6, Table 1, PAI 4, Table 2)
- Biodiversity, water and waste indicators (PAI 7-9, Table 1)
- Board gender diversity (PAI 13, Table 1)

Principal adverse impacts are the most significant negative impacts of investment decisions on sustainability factors relating to environmental, social and employee matters, respect for human rights, anticorruption and antibribery matters.

January 2023 797 / 1075

798 / 1075

Post-investment, the following principal adverse impacts on sustainability factors are taken into account:

- o Via the application of the voting policy, the following PAIs are considered:
- All indicators related to GHG emissions (PAI 1-6, Table 1)
- Indicators related to social and employee matters (PAI 10-13, Table 1; PAI 5-8, Table 3)
- o Via Robeco's entity engagement program, the following PAIs are considered:
- All indicators related to Climate and other environment-related indicators (PAI 1-9, Table 1)
- Violations of the UN Global Compact Principles and Organisation for Economic Cooperation and Development (OECD) Guidelines for Multinational Enterprises (PAI 10, Table 1). On an ongoing basis, the investment universe is scanned for controversial behavior in relation to the aforementioned principles and guidelines.
- In addition, based on a yearly review of Robeco's performance on all mandatory and selected voluntary indicators, holdings of the Sub-fund that cause adverse impact might be selected for engagement.

More information is available via Robeco's Principal Adverse Impact Statement, published on Robeco's website. The Sub-fund will periodically report how it has considered the principal adverse impacts of its investments in the Company's annual report, which will be made available each year on or before 30 April at the Sub-fund page highlighted in final section of this document.



What investment strategy does this financial product follow?

Robeco Global Consumer Trends is an actively managed fund that invests in stocks in developed and emerging countries across the world. The selection of these stocks is based on fundamental analysis as described in the Investment policy strategy paragraph in Appendix I of this Prospectus. The strategy integrates sustainability indicators on a continuous basis as part of the stock selection process. Amongst others, the Sub-fund applies norms-based and activity-based exclusions, Robeco's good governance policy and considers Principal Adverse Impacts in the investment process.

What are the binding elements of the investment strategy used to select the investments to attain each of the environmental or social characteristics promoted by this financial product?

The Sub-fund has the following binding elements:

No

- 1. The Sub-fund's portfolio complies with Robeco's Exclusion Policy (https://www.robeco.com/docm/docu-exclusion-policy.pdf), that is based on exclusion criteria with regards to products and business practices that Robeco believes are detrimental to society and incompatible with sustainable investment strategies. This means that the Sub-fund has 0% exposure to excluded securities, taking into account a grace period. Information with regards to the effects of the exclusions on the Sub-fund's universe can be found at https://www.robeco.com/docm/docu-exclusion-list.pdf.
- 2. The Sub-fund scrutinizes investment in companies that are in breach of the ILO standards, UNGPs, UNGC or OECD Guidelines for Multinational Enterprises. If a company in the portfolio breaches one of the international guidelines during the investment period, the company will become part of the Enhanced Engagement program.
- 3. All equity holdings have a granted right to vote and Robeco exerts that right by voting according to Robeco's Proxy Voting Policy, unless impediments occur (e.g. share blocking). Robeco's Proxy Voting Policy can be found at https://www.robeco.com/docm/docu-robeco-stewardship-policy.pdf.
- 4. Investments with an elevated sustainability risk are defined by Robeco as companies with an ESG Risk Rating of 40 and higher. The Sub-fund is limited to a maximum exposure of 3% to investments with an elevated sustainability risk, based on the market weight in the portfolio

The investment strategy guides investment decisions based on factors such as investment objectives and risk tolerance.

January 2023

Good governance practices include sound management structures, employee relations, remuneration of staff and tax

compliance.

taking into account regional differences and benchmark. Each investment with an ESG Risk rating of higher than 40 requires separate approval by a dedicated committee of SI specialists, compliance and risk management that oversees the bottom-up sustainability analysis.

The Sub fund's weighted average ESG seers is better than that of the general market index.

- 5. The Sub-fund's weighted average ESG score is better than that of the general market index.
 - What is the committed minimum rate to reduce the scope of the investments considered prior to the application of that investment strategy?

The Sub-Fund does not commit to a minimum rate to reduce the scope of investments prior to the application of the investment strategy.

What is the policy to assess good governance practices of the investee companies?

Robeco has a Good Governance policy to assess governance practices of companies. The policy describes how Robeco determines if and when a company does not follow good governance practices and is therefore excluded from the initial investment universe for Article 8 and 9 products. Robeco's Good Governance policy applies to the Sub-fund and tests on a set of governance criteria that reflect widely recognized industry-established norms and include topics as employee relations, management structure, tax compliance and remuneration. A link to the good governance test is made available in the final section of this document.



What is the asset allocation planned for this financial product?

At least 90% of the investments are aligned with the E/S characteristics of the Sub-fund. The Sub-fund plans to make a minimum of 50% sustainable investments, measured by positive scores via Robeco's SDG Framework. The investments in the category Other, estimated between 0-10%, are mostly in cash and cash equivalents. The planned asset allocation is monitored continuously, and evaluated on a yearly basis.

#1Aligned with E/S characteristics 90% #1B Other E/S characteristics 40-50% We are a constant of the constan

#1 Aligned with E/S characteristics includes the investments of the financial product used to attain the environmental or social characteristics promoted by the financial product.

#20ther includes the remaining investments of the financial product which are neither aligned with the environmental or social characteristics, nor are qualified as sustainable investments.

The category **#1 Aligned with E/S characteristics** covers:

- The sub-category **#1A Sustainable** covers sustainable investments with environmental or social objectives.
- The sub-category **#1B Other E/S characteristics** covers investments aligned with the environmental or social characteristics that do not qualify as sustainable investments.

share of investments in specific assets.

Asset allocation

describes the

Taxonomy-aligned activities are expressed as a share of:

- reflecting the share of revenue from green activities of investee companies
- capital
 expenditure
 (CapEx) showing
 the green
 investments made
 by investee
 companies, e.g. for
 a transition to a
 green economy.
- operational expenditure (OpEx) reflecting green operational activities of investee companies.

How does the use of derivatives attain the environmental or social characteristics promoted by the financial product?

The Sub-fund does not make use of derivatives to attain the environmental or social characteristics promoted by the financial product. The Sub-fund may make use of derivatives for both hedging, liquidity and efficient

January 2023 799 / 1075

portfolio management as well as investment purposes. Exchange traded and over-the-counter derivatives are permitted, including but not limited to futures, swaps, options and currency forwards. Whilst the Subfund may use derivatives both for investment purposes as well as for hedging and efficient portfolio management, it does not utilize derivatives for such purposes outside the intended share of investments allocated to the 'Other' category.


In case the Sub-fund uses derivatives, the underlying shall comply with the investment policy. Where relevant, minimum environmental or social safeguards are taken into account.




To what minimum extent are sustainable investments with an environmental objective aligned with the EU Taxonomy?

0%. The Sub-fund does not intend to make Taxonomy-aligned investments. It cannot be excluded that among the Sub-fund's holdings certain investments are Taxonomy aligned. The Sub-fund will report on Taxonomy-aligned investment in the periodic disclosures. In the future, once data-availability in relation to the EU Taxonomy will improve, Robeco might consider setting a target based on turnover or CAPEX. Robeco currently relies on third-party data, including data in relation to companies that do not disclose on the EU Taxonomy alignment of their activities. EU Taxonomy-alignment data is not yet subject to a review by third parties. The Sub-fund only makes investments in equity and therefore it does not have sovereign exposures. The expected level of alignment with and without sovereign bonds is the same.

The two graphs below show in green the minimum percentage of investments that are aligned with the EU Taxonomy. As there is no appropriate methodology to determine the Taxonomy-alignment of sovereign bonds*, the first graph shows the Taxonomy alignment in relation to all the investments of the financial product including sovereign bonds, while the second graph shows the Taxonomy alignment only in relation to the investments of the financial product other than sovereign bonds.





- * For the purpose of these graphs, 'sovereign bonds' consist of all sovereign exposures
 - What is the minimum share of investments in transitional and enabling activities?

0%.



What is the minimum share of sustainable investments with an environmental objective that are not aligned with the EU Taxonomy?

The Sub-fund intends to make sustainable investments, measured as positive scores via Robeco's SDG Framework. Among those could be investments with environmental objectives that do not qualify as Taxonomy-aligned. The environmental objectives of the Sub-fund are attained by investing in companies that score positively on SDG 12 (Responsible consumption and production), SDG 13 (Climate action), SDG 14 (Life below water), and SDG 15 (Life on land) in Robeco's SDG Framework. While the sum of sustainable investments with an environmental objective and socially sustainable investments always adds up to the Subfund's minimum proportion of 50% sustainable investments, we do not commit to a minimum share of sustainable investments with an environmental objective because the Sub-fund's investment strategy does not have a specific environmental investment objective. Therefore, the minimum share of sustainable investments with an environmental objective is 0%.



What is the minimum share of socially sustainable investments?

The Sub-fund intends to make sustainable investments, measured as positive scores via Robeco's SDG Framework. Among those could be investments with social objectives. The social objectives of the Sub-fund

Enabling activities

directly enable other activities to make a substantial contribution to an environmental objective. **Transitional** activities are activities for which low-carbon alternatives are not yet available and among others have greenhouse gas emission levels corresponding to the best performance.

are
sustainable
investments with an
environmental
objective that do
not take into
account the criteria
for environmentally
sustainable
economic activities
under the EU
Taxonomy.

January 2023 800 / 1075

are attained by investing in companies that score positively on SDG 1 (No poverty), SDG 2 (Zero hunger), SDG 3 (Good health and well-being), SDG 4 (Quality education), SDG 5 (Gender equality), SDG 6 (Clear water and sanitation), SDG 7 (Affordable and clean energy), SDG 8 (Decent work and economic growth), SDG 9 (Industry, innovation and infrastructure), SDG 10 (Reduced inequalities), SDG 11 (Sustainable cities and communities), SDG 16 (Peace, justice and strong institutions) and SDG 17 (Partnerships for the goals), in Robeco's SDG Framework. While the sum of socially sustainable investments and sustainable investments with an environmental objective always adds up to the Sub-fund's minimum proportion of 50% sustainable investments, we do not commit to a minimum share of socially sustainable investment objective. Therefore, the minimum share of socially sustainable investment objective. Therefore, the minimum share of socially sustainable investments is 0%.



What investments are included under "#2 Other", what is their purpose and are there any minimum environmental or social safeguards?

The type of instruments included under "#2 Other" and their purpose are outlined in Annex I of this Prospectus under the header 'Financial instruments and investment restrictions'. Amongst others, the use of cash, cash equivalents and derivatives is included under "#2 Other". The Sub-fund may make use of derivatives for hedging, liquidity and efficient portfolio management as well as investment purposes (in line with the investment policy). Where relevant, minimum environmental or social safeguards apply to the underlying securities.



Reference

indexes to measure whether

the financial product attains the

social

benchmarks are

environmental or

characteristics that

they promote.

Is a specific index designated as a reference benchmark to determine whether this financial product is aligned with the environmental and/or social characteristics that it promotes?

Not applicable

How is the reference benchmark continuously aligned with each of the environmental or social characteristics promoted by the financial product?

Not applicable

How is the alignment of the investment strategy with the methodology of the index ensured on a continuous basis?

Not applicable

How does the designated index differ from a relevant broad market index?

Not applicable

Where can the methodology used for the calculation of the designated index be found?

Not applicable



Where can I find more product specific information online?

- More product-specific information can be found on the website: https://www.robeco.com/en/funds/
- Robeco's PAI Statement can be accessed via the following link: https://www.robeco.com/docm/docu-robeco-principal-adverse-impact-statement.pdf
- Robeco's Good Governance test can be accessed via the following link: https://www.robeco.com/docm/docu-robeco-good-governance-policy.pdf

January 2023 801 / 1075

d) Robeco MegaTrends

Pre-contractual disclosure for the financial products referred to in Article 8, paragraphs 1, 2 and 2a, of Regulation (EU) 2019/2088 and Article 6, first paragraph, of Regulation (EU) 2020/852

Product name: Robeco MegaTrends

Legal entity identifier: 2138006ECAW1JTNY4V89

Environmental and/or social characteristics

Does this financial product have a sustainable investment objective?		
Yes	• No	
It will make a minimum of sustainable investments with an environmental objective:% in economic activities that qualify as environmentally sustainable under the EU Taxonomy in economic activities that do not qualify as environmentally sustainable under the EU Taxonomy	It promotes Environmental/Social (E/S) characteristics and while it does not have as its objective a sustainable investment, it will have a minimum proportion of 50% of sustainable investments with an environmental objective in economic activities that qualify as environmentally sustainable under the EU Taxonomy with an environmental objective in economic activities that do not qualify as environmentally sustainable under the EU Taxonomy with a social objective	
It will make a minimum of sustainable investments with a social objective:%	It promotes E/S characteristics, but will not make any sustainable investments	

environmentally sustainable economic activities. That Regulation does not lay down a list of socially sustainable economic activities. Sustainable investments with an environmental objective might be

aligned with the Taxonomy or not.

The **EU Taxonomy** is a classification system laid down in Regulation (EU) 2020/852,

establishing a list of

Sustainable investment means an investment in an

economic activity

social objective, provided that the investment does not significantly harm any environmental or social objective and that the investee companies

follow good governance practices.

that contributes to an environmental or



What environmental and/or social characteristics are promoted by this financial product?

The Sub-fund has the following E/S characteristics:

- 1. The Sub-fund promotes certain minimum environmental and social safeguards through applying exclusion criteria with regards to products and business practices that Robeco believes are detrimental to society and incompatible with sustainable investment strategies.
- 2. The Sub-fund promotes adherence to and conducting business activities in accordance with the United Nations Universal Declaration of Human Rights, the International Labor Organization's (ILO) labor standards, the United Nations Guiding Principles for Business and Human Rights (UNGPs), the United Nations Global Compact (UNGC) and the OECD Guidelines for Multinational Enterprises, by scrutinizing companies that violate these principles.

Sustainability indicators measure how the environmental or social characteristics promoted by the financial product are attained.

January 2023 802 / 1075

- 3. The Sub-fund promotes good governance and sustainable corporate practices through proxy voting, which contributes to long-term shareholder value creation. This includes taking an active stance on social and environmental topics through Robeco's proxy voting policy.
- 4. The Sub-fund limits investing in companies with an elevated sustainability risk based on ESG risk scores whereas all such investments require separate approval of a dedicated committee that oversees that all investments are substantiated and eligible based on a fundamental review on the sustainability risk.

There is no reference benchmark designated for the purpose of attaining the environmental or social characteristics promoted by the Sub-fund.

What sustainability indicators are used to measure the attainment of each of the environmental or social characteristics promoted by this financial product?

The Sub-fund has the following sustainability indicators:

- 1. The % of investments in securities that are on Robeco's Exclusion list as result of the application of Robeco's Exclusion policy.
- 2. The number of companies that are in violation of the ILO standards, UNGPs, UNGC or OECD Guidelines for Multinational Enterprises and hence are a part of the Enhanced Engagement program.
- 3. The number of holdings and agenda items voted.
- 4. The % of holdings with an elevated sustainability risk profile.
 - What are the objectives of the sustainable investments that the financial product partially intends to make and how does the sustainable investment contribute to such objectives?

The sustainable investments aim to contribute to the UN Sustainable Development Goals, that have both social and environmental objectives. Robeco uses its proprietary SDG Framework and related SDG scores to determine which issuers constitute a sustainable investment as referred to in art 2(17) SFDR. Positive SDG scores (+1, +2, +3) are regarded as sustainable investments.

How do the sustainable investments that the financial product partially intends to make, not cause significant harm to any environmental or social sustainable investment objective?

The sustainable investments do no significant harm to any environmental or social sustainable investment objective by considering a principal adverse impact and aligning with the OECD Guidelines for Multinational Enterprises and the UN Guiding Principles on Business and Human Rights. In addition, sustainable investments score positively on Robeco's SDG Framework, and therefore do not cause significant harm.

How have the indicators for adverse impacts on sustainability factors been taken into account?

A detailed description of the incorporation of principal adverse impacts is available via Robeco's Principal Adverse Impact Statement published on the Robeco website. In this statement, Robeco sets out its approach to identifying and prioritizing principal adverse impact, and how principal adverse impacts are considered as part of Robeco's investment due diligence process and procedures relating to research and analysis, exclusions and restrictions and/or voting and engagement. For sustainable investments, the PAI indicators have been taken into account by ensuring that the investments do no significant harm to any environmental or social objective. For this purpose, many PAI indicators are either directly or indirectly included in Robeco's SDG Framework to determine whether a company has significant impacts on the SDGs related to the PAI indicators.

How are the sustainable investments aligned with the OECD Guidelines for Multinational Enterprises and the UN Guiding Principles on Business and Human Rights? Details:

January 2023 803 / 1075

The sustainable investments are aligned with the OECD Guidelines for Multinational Enterprises and the UN Guiding Principles on Business and Human Rights via both Robeco's Exclusion Policy and Robeco's SDG Framework.

Robeco's Exclusion Policy includes an explanation of how Robeco acts in accordance with the International Labor Organization (ILO) standards, United Nations Guiding Principles (UNGPs), United Nations Global Compact (UNGC) Principles and the Organization for Economic Co-operation and Development (OECD) Guidelines for Multinational Enterprises and is guided by these international treaties to assess the behavior of companies. Robeco continuously screens its investments for breaches of these principles. In case of a breach, the company will be excluded or engaged with, and is not considered a sustainable investment. Robeco's SDG Framework screens for breaches on these principles in the final step of the framework. In this step, Robeco checks whether the company concerned has been involved in any controversies. Involvement in any controversy will result in a negative SDG score for the company, meaning it is not a sustainable investment.

The EU Taxonomy sets out a "do not significant harm" principle by which Taxonomy-aligned investments should not significantly harm EU Taxonomy objectives and is accompanied by specific EU criteria.

The "do no significant harm" principle applies only to those investments underlying the financial product that take into account the EU criteria for environmentally sustainable economic activities. The investments underlying the remaining portion of this financial product do not take into account the EU criteria for environmentally sustainable economic activities.

Any other sustainable investments must also not significantly harm any environmental or social objectives.



Does this financial product consider principal adverse impacts on sustainability factors?

×

Yes, _____

The Sub-fund considers principal adverse impacts on sustainability factors as referred to in Annex I of the SFDR Delegated Act.

Pre-investment, the following principal adverse impacts on sustainability factors are considered:

- o Via the applied normative and activity-based exclusions, the following PAIs are considered:
- Exposure to companies active in the fossil fuel sector (PAI 4, Table 1)
- Violations of the UN Global Compact Principles and Organisation for Economic Cooperation and Development (OECD) Guidelines for Multinational Enterprises (PAI 10, Table 1)
- Activities negatively affecting biodiversity-sensitive areas (PAI 7, Table 1). The consideration of this
 PAI is currently restricted to applying exclusions to palm oil producing companies and for any
 breaches to the UNGC, UNGP and OECD Guidelines for Multinational Enterprises in relation to
 biodiversity.
- Exposure to controversial weapons (anti-personnel mines, cluster munitions, chemical weapons (PAI 14, Table 1)
- o Via the ESG integration process, as part of the investment due diligence policies and procedures, the following PAIs are considered:
- All indicators related to GHG emissions, as part of the required Climate Risk analysis (PAI 1-6, Table 1, PAI 4, Table 2)
- Biodiversity, water and waste indicators (PAI 7-9, Table 1)
- Board gender diversity (PAI 13, Table 1)

Principal adverse impacts are the most significant negative impacts of investment decisions on sustainability factors relating to environmental, social and employee matters, respect for human rights, anticorruption and antibribery matters.

January 2023 804 / 1075

Post-investment, the following principal adverse impacts on sustainability factors are taken into account:

- Via the application of the voting policy, the following PAIs are considered:
- All indicators related to GHG emissions (PAI 1-6, Table 1)
- Indicators related to social and employee matters (PAI 10-13, Table 1; PAI 5-8, Table 3)
- o Via Robeco's entity engagement program, the following PAIs are considered:
- All indicators related to Climate and other environment-related indicators (PAI 1-9, Table 1)
- Violations of the UN Global Compact Principles and Organisation for Economic Cooperation and Development (OECD) Guidelines for Multinational Enterprises (PAI 10, Table 1). On an ongoing basis, the investment universe is scanned for controversial behavior in relation to the aforementioned principles and guidelines.
- In addition, based on a yearly review of Robeco's performance on all mandatory and selected voluntary indicators, holdings of the Sub-fund that cause adverse impact might be selected for engagement.

More information is available via Robeco's Principal Adverse Impact Statement, published on Robeco's website. The Sub-fund will periodically report how it has considered the principal adverse impacts of its investments in the Company's annual report, which will be made available each year on or before 30 April at the Sub-fund page highlighted in final section of this document.



No

What investment strategy does this financial product follow?

Robeco MegaTrends is an actively managed fund that invests worldwide in equities from developed and emerging countries. The selection of these stocks is based on fundamental analysis as described in the Investment policy strategy paragraph in Appendix I of this Prospectus. The strategy integrates sustainability indicators on a continuous basis as part of the stock selection process. Amongst others, the Sub-fund applies norms-based and activity-based exclusions, Robeco's good governance policy and considers Principal Adverse Impacts in the investment process.

What are the binding elements of the investment strategy used to select the investments to attain each of the environmental or social characteristics promoted by this financial product?

The Sub-fund has the following binding elements:

- 1. The Sub-fund's portfolio complies with Robeco's Exclusion Policy (https://www.robeco.com/docm/docu-exclusion-policy.pdf), that is based on exclusion criteria with regards to products and business practices that Robeco believes are detrimental to society and incompatible with sustainable investment strategies. This means that the Sub-fund has 0% exposure to excluded securities, taking into account a grace period. Information with regards to the effects of the exclusions on the Sub-fund's universe can be found at https://www.robeco.com/docm/docu-exclusion-list.pdf.
- 2. The Sub-fund scrutinizes investment in companies that are in breach of the ILO standards, UNGPs, UNGC or OECD Guidelines for Multinational Enterprises. If a company in the portfolio breaches one of the international guidelines during the investment period, the company will become part of the Enhanced Engagement program.
- 3. All equity holdings have a granted right to vote and Robeco exerts that right by voting according to Robeco's Proxy Voting Policy, unless impediments occur (e.g. share blocking). Robeco's Proxy Voting Policy can be found at https://www.robeco.com/docm/docu-robeco-stewardship-policy.pdf.
- 4. Investments with an elevated sustainability risk are defined by Robeco as companies with an ESG Risk Rating of 40 and higher. The Sub-fund is limited to a maximum exposure of 3% to investments with an elevated sustainability risk, based on the market weight in the portfolio taking into account regional differences and benchmark. Each investment with an ESG Risk rating of higher than 40

The investment strategy guides investment decisions based on factors such as investment objectives and risk tolerance.

January 2023 805 / 1075

Good governance practices include sound management structures, employee relations, remuneration of staff and tax compliance.

requires separate approval by a dedicated committee of SI specialists, compliance and risk management that oversees the bottom-up sustainability analysis.

What is the committed minimum rate to reduce the scope of the investments considered prior to the application of that investment strategy?

The Sub-Fund does not commit to a minimum rate to reduce the scope of investments prior to the application of the investment strategy.

What is the policy to assess good governance practices of the investee companies?

Robeco has a Good Governance policy to assess governance practices of companies. The policy describes how Robeco determines if and when a company does not follow good governance practices and is therefore excluded from the initial investment universe for Article 8 and 9 products. Robeco's Good Governance policy applies to the Sub-fund and tests on a set of governance criteria that reflect widely recognized industry-established norms and include topics as employee relations, management structure, tax compliance and remuneration. A link to the good governance test is made available in the final section of this document.

What is the asset allocation planned for this financial product?

At least 90% of the investments are aligned with the E/S characteristics of the Sub-fund. The Sub-fund plans to make a minimum of 50% sustainable investments, measured by positive scores via Robeco's SDG Framework. The investments in the category Other, estimated between 0-10%, are mostly in cash and cash equivalents. The planned asset allocation is monitored continuously, and evaluated on a yearly basis.



#1 Aligned with E/S characteristics includes the investments of the financial product used to attain the environmental or social characteristics promoted by the financial product.

#20ther includes the remaining investments of the financial product which are neither aligned with the environmental or social characteristics, nor are qualified as sustainable investments.

The category **#1 Aligned with E/S characteristics** covers:

- The sub-category **#1A Sustainable** covers sustainable investments with environmental or social objectives.
- The sub-category **#1B Other E/S characteristics** covers investments aligned with the environmental or social characteristics that do not qualify as sustainable investments.

How does the use of derivatives attain the environmental or social characteristics promoted by the financial product?

The Sub-fund does not make use of derivatives to attain the environmental or social characteristics promoted by the financial product. The Sub-fund may make use of derivatives for both hedging, liquidity and efficient portfolio management as well as investment purposes. Exchange traded and over-the-counter derivatives are permitted, including but not limited to futures, swaps, options and currency forwards. Whilst the Subfund may use derivatives both for investment purposes as well as for hedging and efficient portfolio



Asset allocation describes the share of investments in specific assets.

Taxonomy-aligned activities are expressed as a share

- turnover
 reflecting the
 share of revenue
 from green
 activities of
 investee
 companies
- capital
 expenditure
 (CapEx) showing
 the green
 investments made
 by investee
 companies, e.g. for
 a transition to a
 green economy.
- operational expenditure (OpEx) reflecting green operational activities of investee companies.

January 2023 806 / 1075

management, it does not utilize derivatives for such purposes outside the intended share of investments allocated to the 'Other' category.




To what minimum extent are sustainable investments with an environmental objective aligned with the EU Taxonomy?

0%. The Sub-fund does not intend to make Taxonomy-aligned investments. It cannot be excluded that among the Sub-fund's holdings certain investments are Taxonomy aligned. The Sub-fund will report on Taxonomy-aligned investment in the periodic disclosures. In the future, once data-availability in relation to the EU Taxonomy will improve, Robeco might consider setting a target based on turnover or CAPEX. Robeco currently relies on third-party data, including data in relation to companies that do not disclose on the EU Taxonomy alignment of their activities. EU Taxonomy-alignment data is not yet subject to a review by third parties. The Sub-fund only makes investments in equity and therefore it does not have sovereign exposures. The expected level of alignment with and without sovereign bonds is the same.

The two graphs below show in green the minimum percentage of investments that are aligned with the EU Taxonomy. As there is no appropriate methodology to determine the Taxonomy-alignment of sovereign bonds*, the first graph shows the Taxonomy alignment in relation to all the investments of the financial product including sovereign bonds, while the second graph shows the Taxonomy alignment only in relation to the investments of the financial product other than sovereign bonds.





- * For the purpose of these graphs, 'sovereign bonds' consist of all sovereign exposures
 - What is the minimum share of investments in transitional and enabling activities?

0%.



What is the minimum share of sustainable investments with an environmental objective that are not aligned with the EU Taxonomy?

The Sub-fund intends to make sustainable investments, measured as positive scores via Robeco's SDG Framework. Among those could be investments with environmental objectives that do not qualify as Taxonomy-aligned. The environmental objectives of the Sub-fund are attained by investing in companies that score positively on SDG 12 (Responsible consumption and production), SDG 13 (Climate action), SDG 14 (Life below water), and SDG 15 (Life on land) in Robeco's SDG Framework. While the sum of sustainable investments with an environmental objective and socially sustainable investments always adds up to the Subfund's minimum proportion of 50% sustainable investments, we do not commit to a minimum share of sustainable investments with an environmental objective because the Sub-fund's investment strategy does not have a specific environmental investment objective. Therefore, the minimum share of sustainable investments with an environmental objective is 0%.



What is the minimum share of socially sustainable investments?

The Sub-fund intends to make sustainable investments, measured as positive scores via Robeco's SDG Framework. Among those could be investments with social objectives. The social objectives of the Sub-fund are attained by investing in companies that score positively on SDG 1 (No poverty), SDG 2 (Zero hunger), SDG 3 (Good health and well-being), SDG 4 (Quality education), SDG 5 (Gender equality), SDG 6 (Clear water and sanitation), SDG 7 (Affordable and clean energy), SDG 8 (Decent work and economic growth), SDG 9 (Industry, innovation and infrastructure), SDG 10 (Reduced inequalities), SDG 11 (Sustainable cities and communities), SDG 16 (Peace, justice and strong institutions) and SDG 17 (Partnerships for the goals), in

yet available and among others have greenhouse gas emission levels corresponding to the best performance.

Enabling activities

other activities to

make a substantial

contribution to an

environmental

objective.

Transitional
activities are
activities for which

low-carbon

alternatives are not

directly enable

are sustainable investments with an environmental objective that do not take into account the criteria for environmentally sustainable economic activities under the EU Taxonomy.

January 2023 807 / 1075

Robeco's SDG Framework. While the sum of socially sustainable investments and sustainable investments with an environmental objective always adds up to the Sub-fund's minimum proportion of 50% sustainable investments, we do not commit to a minimum share of socially sustainable investments because the Sub-fund's investment strategy does not have a specific socially sustainable investment objective. Therefore, the minimum share of socially sustainable investments is 0%.



What investments are included under "#2 Other", what is their purpose and are there any minimum environmental or social safeguards?

The type of instruments included under "#2 Other" and their purpose are outlined in Annex I of this Prospectus under the header 'Financial instruments and investment restrictions'. Amongst others, the use of cash, cash equivalents and derivatives is included under "#2 Other". The Sub-fund may make use of derivatives for hedging, liquidity and efficient portfolio management as well as investment purposes (in line with the investment policy). Where relevant, minimum environmental or social safeguards apply to the underlying securities.



Reference

indexes to measure whether

the financial

social

benchmarks are

product attains the environmental or

characteristics that

they promote.

Is a specific index designated as a reference benchmark to determine whether this financial product is aligned with the environmental and/or social characteristics that it promotes?

Not applicable

How is the reference benchmark continuously aligned with each of the environmental or social characteristics promoted by the financial product?

Not applicable

How is the alignment of the investment strategy with the methodology of the index ensured on a continuous basis?

Not applicable

How does the designated index differ from a relevant broad market index?

Not applicable

Where can the methodology used for the calculation of the designated index be found?

Not applicable



Where can I find more product specific information online?

- More product-specific information can be found on the website: https://www.robeco.com/en/funds/
- o Robeco's PAI Statement can be accessed via the following link: https://www.robeco.com/docm/docu-robeco-principal-adverse-impact-statement.pdf
- o Robeco's Good Governance test can be accessed via the following link: https://www.robeco.com/docm/docu-robeco-good-governance-policy.pdf

January 2023 808 / 1075

e) Robeco Digital Innovations

Pre-contractual disclosure for the financial products referred to in Article 8, paragraphs 1, 2 and 2a, of Regulation (EU) 2019/2088 and Article 6, first paragraph, of Regulation (EU) 2020/852

Product name: Robeco Digital Innovations Legal entity identifier: 213800WH91CRLWH4AL56

Environmental and/or social characteristics

Does this financial product have a sustainable investment objective?		
Yes	• No	
It will make a minimum of sustainable investments with an environmental objective:% in economic activities that qualify as environmentally sustainable under the EU Taxonomy in economic activities that do not qualify as environmentally sustainable under the EU Taxonomy	 It promotes Environmental/Social (E/S) characteristics and while it does not have as its objective a sustainable investment, it will have a minimum proportion of 50% of sustainable investments with an environmental objective in economic activities that qualify as environmentally sustainable under the EU Taxonomy with an environmental objective in economic activities that do not qualify as environmentally sustainable under the EU Taxonomy with a social objective 	
It will make a minimum of sustainable investments with a social objective:%	It promotes E/S characteristics, but will not make any sustainable investments	

economic activity that contributes to an environmental or social objective, provided that the investment does not significantly harm any environmental or social objective and that the investee companies follow good governance practices. The **EU Taxonomy** is a classification

Sustainable investment means
an investment in an

a classification system laid down in Regulation (EU) 2020/852, establishing a list of environmentally sustainable economic activities. That Regulation does not lay down a list of socially sustainable economic activities. Sustainable

investments with an environmental objective might be aligned with the Taxonomy or not.

Sustainability indicators measure how the environmental or social characteristics promoted by the financial product are attained.

What environmental and/or social characteristics are promoted by this financial product?

The Sub-fund has the following E/S characteristics:

- 1. The Sub-fund promotes certain minimum environmental and social safeguards through applying exclusion criteria with regards to products and business practices that Robeco believes are detrimental to society and incompatible with sustainable investment strategies.
- 2. The Sub-fund promotes adherence to and conducting business activities in accordance with the United Nations Universal Declaration of Human Rights, the International Labor Organization's (ILO) labor standards, the United Nations Guiding Principles for Business and Human Rights (UNGPs), the United Nations Global Compact (UNGC) and the OECD Guidelines for Multinational Enterprises, by scrutinizing companies that violate these principles.

January 2023 809 / 1075

- 3. The Sub-fund promotes good governance and sustainable corporate practices through proxy voting, which contributes to long-term shareholder value creation. This includes taking an active stance on social and environmental topics through Robeco's proxy voting policy.
- 4. The Sub-fund limits investing in companies with an elevated sustainability risk based on ESG risk scores whereas all such investments require separate approval of a dedicated committee that oversees that all investments are substantiated and eligible based on a fundamental review on the sustainability risk.

There is no reference benchmark designated for the purpose of attaining the environmental or social characteristics promoted by the Sub-fund.

What sustainability indicators are used to measure the attainment of each of the environmental or social characteristics promoted by this financial product?

The Sub-fund has the following sustainability indicators:

- 1. The % of investments in securities that are on Robeco's Exclusion list as result of the application of Robeco's Exclusion policy.
- 2. The number of companies that are in violation of the ILO standards, UNGPs, UNGC or OECD Guidelines for Multinational Enterprises and hence are a part of the Enhanced Engagement program.
- 3. The number of holdings and agenda items voted.
- 4. The % of holdings with an elevated sustainability risk profile.
 - What are the objectives of the sustainable investments that the financial product partially intends to make and how does the sustainable investment contribute to such objectives?

The sustainable investments aim to contribute to the UN Sustainable Development Goals, that have both social and environmental objectives. Robeco uses its proprietary SDG Framework and related SDG scores to determine which issuers constitute a sustainable investment as referred to in art 2(17) SFDR. Positive SDG scores (+1, +2, +3) are regarded as sustainable investments.

How do the sustainable investments that the financial product partially intends to make, not cause significant harm to any environmental or social sustainable investment objective?

The sustainable investments do no significant harm to any environmental or social sustainable investment objective by considering a principal adverse impact and aligning with the OECD Guidelines for Multinational Enterprises and the UN Guiding Principles on Business and Human Rights. In addition, sustainable investments score positively on Robeco's SDG Framework, and therefore do not cause significant harm.

How have the indicators for adverse impacts on sustainability factors been taken into account?

A detailed description of the incorporation of principal adverse impacts is available via Robeco's Principal Adverse Impact Statement published on the Robeco website. In this statement, Robeco sets out its approach to identifying and prioritizing principal adverse impact, and how principal adverse impacts are considered as part of Robeco's investment due diligence process and procedures relating to research and analysis, exclusions and restrictions and/or voting and engagement. For sustainable investments, the PAI indicators have been taken into account by ensuring that the investments do no significant harm to any environmental or social objective. For this purpose, many PAI indicators are either directly or indirectly included in Robeco's SDG Framework to determine whether a company has significant impacts on the SDGs related to the PAI indicators.

 How are the sustainable investments aligned with the OECD Guidelines for Multinational Enterprises and the UN Guiding Principles on Business and Human Rights? Details:

January 2023 810 / 1075

The sustainable investments are aligned with the OECD Guidelines for Multinational Enterprises and the UN Guiding Principles on Business and Human Rights via both Robeco's Exclusion Policy and Robeco's SDG Framework.

Robeco's Exclusion Policy includes an explanation of how Robeco acts in accordance with the International Labor Organization (ILO) standards, United Nations Guiding Principles (UNGPs), United Nations Global Compact (UNGC) Principles and the Organization for Economic Co-operation and Development (OECD) Guidelines for Multinational Enterprises and is guided by these international treaties to assess the behavior of companies. Robeco continuously screens its investments for breaches of these principles. In case of a breach, the company will be excluded or engaged with, and is not considered a sustainable investment. Robeco's SDG Framework screens for breaches on these principles in the final step of the framework. In this step, Robeco checks whether the company concerned has been involved in any controversies. Involvement in any controversy will result in a negative SDG score for the company, meaning it is not a sustainable investment.

The EU Taxonomy sets out a "do not significant harm" principle by which Taxonomy-aligned investments should not significantly harm EU Taxonomy objectives and is accompanied by specific EU criteria.

The "do no significant harm" principle applies only to those investments underlying the financial product that take into account the EU criteria for environmentally sustainable economic activities. The investments underlying the remaining portion of this financial product do not take into account the EU criteria for environmentally sustainable economic activities.

Any other sustainable investments must also not significantly harm any environmental or social objectives.



Does this financial product consider principal adverse impacts on sustainability factors?

×

Yes, _____

The Sub-fund considers principal adverse impacts on sustainability factors as referred to in Annex I of the SFDR Delegated Act.

Pre-investment, the following principal adverse impacts on sustainability factors are considered:

- o Via the applied normative and activity-based exclusions, the following PAIs are considered:
- Exposure to companies active in the fossil fuel sector (PAI 4, Table 1)
- Violations of the UN Global Compact Principles and Organisation for Economic Cooperation and Development (OECD) Guidelines for Multinational Enterprises (PAI 10, Table 1)
- Activities negatively affecting biodiversity-sensitive areas (PAI 7, Table 1). The consideration of this
 PAI is currently restricted to applying exclusions to palm oil producing companies and for any
 breaches to the UNGC, UNGP and OECD Guidelines for Multinational Enterprises in relation to
 biodiversity.
- Exposure to controversial weapons (anti-personnel mines, cluster munitions, chemical weapons (PAI 14, Table 1)
- Via the ESG integration process, as part of the investment due diligence policies and procedures, the following PAIs are considered:
- All indicators related to GHG emissions, as part of the required Climate Risk analysis (PAI 1-6, Table 1, PAI 4, Table 2)
- Biodiversity, water and waste indicators (PAI 7-9, Table 1)

Principal adverse impacts are the most significant negative impacts of investment decisions on sustainability factors relating to environmental, social and employee matters, respect for human rights, anticorruption and antibribery matters.

January 2023 811 / 1075

- Board gender diversity (PAI 13, Table 1)

Post-investment, the following principal adverse impacts on sustainability factors are taken into account:

- o Via the application of the voting policy, the following PAIs are considered:
- All indicators related to GHG emissions (PAI 1-6, Table 1)
- Indicators related to social and employee matters (PAI 10-13, Table 1; PAI 5-8, Table 3)
- o Via Robeco's entity engagement program, the following PAIs are considered:
- All indicators related to Climate and other environment-related indicators (PAI 1-9, Table 1)
- Violations of the UN Global Compact Principles and Organisation for Economic Cooperation and Development (OECD) Guidelines for Multinational Enterprises (PAI 10, Table 1). On an ongoing basis, the investment universe is scanned for controversial behavior in relation to the aforementioned principles and guidelines.
- In addition, based on a yearly review of Robeco's performance on all mandatory and selected voluntary indicators, holdings of the Sub-fund that cause adverse impact might be selected for engagement.

More information is available via Robeco's Principal Adverse Impact Statement, published on Robeco's website. The Sub-fund will periodically report how it has considered the principal adverse impacts of its investments in the Company's annual report, which will be made available each year on or before 30 April at the Sub-fund page highlighted in final section of this document.



No

What investment strategy does this financial product follow?

Robeco Digital Innovations is an actively managed fund that invests worldwide in equities from developed and emerging countries. The selection of these stocks is based on fundamental analysis as described in the Investment policy strategy paragraph in Appendix I of this Prospectus. The strategy integrates sustainability indicators on a continuous basis as part of the stock selection process. Amongst others, the Sub-fund applies norms-based and activity-based exclusions, Robeco's good governance policy and considers Principal Adverse Impacts in the investment process.

What are the binding elements of the investment strategy used to select the investments to attain each of the environmental or social characteristics promoted by this financial product?

The Sub-fund has the following binding elements:

- 1. The Sub-fund's portfolio complies with Robeco's Exclusion Policy (https://www.robeco.com/docm/docu-exclusion-policy.pdf), that is based on exclusion criteria with regards to products and business practices that Robeco believes are detrimental to society and incompatible with sustainable investment strategies. This means that the Sub-fund has 0% exposure to excluded securities, taking into account a grace period. Information with regards to the effects of the exclusions on the Sub-fund's universe can be found at https://www.robeco.com/docm/docu-exclusion-list.pdf.
- 2. The Sub-fund scrutinizes investment in companies that are in breach of the ILO standards, UNGPs, UNGC or OECD Guidelines for Multinational Enterprises. If a company in the portfolio breaches one of the international guidelines during the investment period, the company will become part of the Enhanced Engagement program.
- 3. All equity holdings have a granted right to vote and Robeco exerts that right by voting according to Robeco's Proxy Voting Policy, unless impediments occur (e.g. share blocking). Robeco's Proxy Voting Policy can be found at https://www.robeco.com/docm/docu-robeco-stewardship-policy.pdf.

The investment strategy guides investment decisions based on factors such as investment objectives and risk tolerance.

January 2023 812 / 1075

Good governance practices include sound management structures, employee relations, remuneration of staff and tax compliance.

- 4. Investments with an elevated sustainability risk are defined by Robeco as companies with an ESG Risk Rating of 40 and higher. The Sub-fund is limited to a maximum exposure of 3% to investments with an elevated sustainability risk, based on the market weight in the portfolio taking into account regional differences and benchmark. Each investment with an ESG Risk rating of higher than 40 requires separate approval by a dedicated committee of SI specialists, compliance and risk management that oversees the bottom-up sustainability analysis.
 - What is the committed minimum rate to reduce the scope of the investments considered prior to the application of that investment strategy?

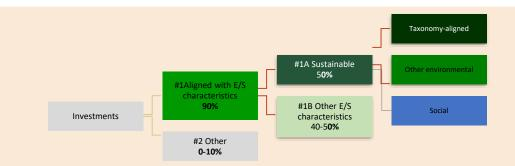
The Sub-Fund does not commit to a minimum rate to reduce the scope of investments prior to the application of the investment strategy.

What is the policy to assess good governance practices of the investee companies?

Robeco has a Good Governance policy to assess governance practices of companies. The policy describes how Robeco determines if and when a company does not follow good governance practices and is therefore excluded from the initial investment universe for Article 8 and 9 products. Robeco's Good Governance policy applies to the Sub-fund and tests on a set of governance criteria that reflect widely recognized industry-established norms and include topics as employee relations, management structure, tax compliance and remuneration. A link to the good governance test is made available in the final section of this document.

What is the asset allocation planned for this financial product?

At least 90% of the investments are aligned with the E/S characteristics of the Sub-fund. The Sub-fund plans to make a minimum of 60% sustainable investments, measured by positive scores via Robeco's SDG Framework. The investments in the category Other, estimated between 0-10%, are mostly in cash and cash equivalents. The planned asset allocation is monitored continuously, and evaluated on a yearly basis.



#1 Aligned with E/S characteristics includes the investments of the financial product used to attain the environmental or social characteristics promoted by the financial product.

#20ther includes the remaining investments of the financial product which are neither aligned with the environmental or social characteristics, nor are qualified as sustainable investments.

The category #1 Aligned with E/S characteristics covers:

- The sub-category **#1A Sustainable** covers sustainable investments with environmental or social objectives.
- The sub-category **#1B Other E/S characteristics** covers investments aligned with the environmental or social characteristics that do not qualify as sustainable investments.

How does the use of derivatives attain the environmental or social characteristics promoted by the financial product?

The Sub-fund does not make use of derivatives to attain the environmental or social characteristics promoted by the financial product. The Sub-fund may make use of derivatives for both hedging, liquidity and efficient portfolio management as well as investment purposes. Exchange traded and over-the-counter derivatives



Asset allocation describes the share of investments in specific assets.

Taxonomy-aligned activities are expressed as a share of:

- turnover
 reflecting the
 share of revenue
 from green
 activities of
 investee
 companies
- capital
 expenditure
 (CapEx) showing
 the green
 investments made
 by investee
 companies, e.g. for
 a transition to a
 green economy.
- operational expenditure (OpEx) reflecting green operational activities of investee companies.

January 2023 813 / 1075

are permitted, including but not limited to futures, swaps, options and currency forwards. Whilst the Subfund may use derivatives both for investment purposes as well as for hedging and efficient portfolio management, it does not utilize derivatives for such purposes outside the intended share of investments allocated to the 'Other' category.


In case the Sub-fund uses derivatives, the underlying shall comply with the investment policy. Where relevant,


In case the Sub-fund uses derivatives, the underlying shall comply with the investment policy. Where relevant minimum environmental or social safeguards are taken into account.

To what minimum extent are sustainable investments with an environmental objective aligned with the EU Taxonomy?

0%. The Sub-fund does not intend to make Taxonomy-aligned investments. It cannot be excluded that among the Sub-fund's holdings certain investments are Taxonomy aligned. The Sub-fund will report on Taxonomy-aligned investment in the periodic disclosures. In the future, once data-availability in relation to the EU Taxonomy will improve, Robeco might consider setting a target based on turnover or CAPEX. Robeco currently relies on third-party data, including data in relation to companies that do not disclose on the EU Taxonomy alignment of their activities. EU Taxonomy-alignment data is not yet subject to a review by third parties. The Sub-fund only makes investments in equity and therefore it does not have sovereign exposures. The expected level of alignment with and without sovereign bonds is the same.

The two graphs below show in green the minimum percentage of investments that are aligned with the EU Taxonomy. As there is no appropriate methodology to determine the Taxonomy-alignment of sovereign bonds*, the first graph shows the Taxonomy alignment in relation to all the investments of the financial product including sovereign bonds, while the second graph shows the Taxonomy alignment only in relation to the investments of the financial product other than sovereign bonds.





- * For the purpose of these graphs, 'sovereign bonds' consist of all sovereign exposures
 - What is the minimum share of investments in transitional and enabling activities?

0%.



What is the minimum share of sustainable investments with an environmental objective that are not aligned with the EU Taxonomy?

The Sub-fund intends to make sustainable investments, measured as positive scores via Robeco's SDG Framework. Among those could be investments with environmental objectives that do not qualify as Taxonomy-aligned. The environmental objectives of the Sub-fund are attained by investing in companies that score positively on SDG 12 (Responsible consumption and production), SDG 13 (Climate action), SDG 14 (Life below water), and SDG 15 (Life on land) in Robeco's SDG Framework. While the sum of sustainable investments with an environmental objective and socially sustainable investments always adds up to the Subfund's minimum proportion of 50% sustainable investments, we do not commit to a minimum share of sustainable investments with an environmental objective because the Sub-fund's investment strategy does not have a specific environmental investment objective. Therefore, the minimum share of sustainable investments with an environmental objective is 0%.



What is the minimum share of socially sustainable investments?

The Sub-fund intends to make sustainable investments, measured as positive scores via Robeco's SDG Framework. Among those could be investments with social objectives. The social objectives of the Sub-fund are attained by investing in companies that score positively on SDG 1 (No poverty), SDG 2 (Zero hunger), SDG 3 (Good health and well-being), SDG 4 (Quality education), SDG 5 (Gender equality), SDG 6 (Clear water and

low-carbon alternatives are not yet available and among others have greenhouse gas emission levels corresponding to the best performance.

Enabling activities directly enable

other activities to make a substantial

contribution to an

activities for which

environmental

objective.

Transitional

activities are

sustainable investments with an environmental objective that do not take into account the criteria for environmentally sustainable economic activities under the EU Taxonomy.

January 2023 814 / 1075

sanitation), SDG 7 (Affordable and clean energy), SDG 8 (Decent work and economic growth), SDG 9 (Industry, innovation and infrastructure), SDG 10 (Reduced inequalities), SDG 11 (Sustainable cities and communities), SDG 16 (Peace, justice and strong institutions) and SDG 17 (Partnerships for the goals), in Robeco's SDG Framework. While the sum of socially sustainable investments and sustainable investments with an environmental objective always adds up to the Sub-fund's minimum proportion of 50% sustainable investments, we do not commit to a minimum share of socially sustainable investment because the Sub-fund's investment strategy does not have a specific socially sustainable investment objective. Therefore, the minimum share of socially sustainable investments is 0%.



What investments are included under "#2 Other", what is their purpose and are there any minimum environmental or social safeguards?

The type of instruments included under "#2 Other" and their purpose are outlined in Annex I of this Prospectus under the header 'Financial instruments and investment restrictions'. Amongst others, the use of cash, cash equivalents and derivatives is included under "#2 Other". The Sub-fund may make use of derivatives for hedging, liquidity and efficient portfolio management as well as investment purposes (in line with the investment policy). Where relevant, minimum environmental or social safeguards apply to the underlying securities.



Reference

indexes to measure whether

the financial product attains the

social

benchmarks are

environmental or

characteristics that

they promote.

Is a specific index designated as a reference benchmark to determine whether this financial product is aligned with the environmental and/or social characteristics that it promotes?

Not applicable

How is the reference benchmark continuously aligned with each of the environmental or social characteristics promoted by the financial product?

Not applicable

How is the alignment of the investment strategy with the methodology of the index ensured on a continuous basis?

Not applicable

How does the designated index differ from a relevant broad market index?

Not applicable

Where can the methodology used for the calculation of the designated index be found?



Not applicable

Where can I find more product specific information online?

- More product-specific information can be found on the website: https://www.robeco.com/en/funds/
- Robeco's PAI Statement can be accessed via the following link: https://www.robeco.com/docm/docu-robeco-principal-adverse-impact-statement.pdf
- Robeco's Good Governance test can be accessed via the following link: https://www.robeco.com/docm/docu-robeco-good-governance-policy.pdf

January 2023 815 / 1075

Sustainable investment means an investment in an

follow good governance practices.

The **EU Taxonomy** is a classification system laid down in Regulation (EU) 2020/852,

establishing a list of environmentally sustainable

economic activities. That Regulation does not lay down a list of socially sustainable economic activities.

investments with an environmental objective might be

Sustainable

economic activity

that contributes to

an environmental or social objective, provided that the investment does not significantly harm any environmental or social objective and that the investee companies f) Robeco FinTech

Pre-contractual disclosure for the financial products referred to in Article 8, paragraphs 1, 2 and 2a, of Regulation (EU) 2019/2088 and Article 6, first paragraph, of Regulation (EU) 2020/852

Product name: Robeco FinTech

Legal entity identifier: 213800XVWPYZAY58YG68

Environmental and/or social characteristics

Does this financial product have a sustainable investment objective?		
Yes	● ○ 🗶 No	
It will make a minimum of sustainable investments with an environmental objective:% in economic activities that qualify as environmentally sustainable under the EU Taxonomy in economic activities that do not qualify as environmentally sustainable under the EU Taxonomy	 It promotes Environmental/Social (E/S) characteristics and while it does not have as its objective a sustainable investment, it will have a minimum proportion of 50% of sustainable investments with an environmental objective in economic activities that qualify as environmentally sustainable under the EU Taxonomy with an environmental objective in economic activities that do not qualify as environmentally sustainable under the EU Taxonomy with a social objective 	
It will make a minimum of sustainable investments with a social objective:%	It promotes E/S characteristics, but will not make any sustainable investments	

aligned with the Taxonomy or not.

What environmental and/or social characteristics are promoted by this financial product?

The Sub-fund has the following E/S characteristics:

- 1. The Sub-fund promotes certain minimum environmental and social safeguards through applying exclusion criteria with regards to products and business practices that Robeco believes are detrimental to society and incompatible with sustainable investment strategies.
- 2. The Sub-fund promotes adherence to and conducting business activities in accordance with the United Nations Universal Declaration of Human Rights, the International Labor Organization's (ILO) labor standards, the United Nations Guiding Principles for Business and Human Rights (UNGPs), the United Nations Global Compact (UNGC) and the OECD Guidelines for Multinational Enterprises, by scrutinizing companies that violate these principles.

Sustainability indicators measure how the environmental or social characteristics promoted by the financial product are attained.

January 2023 816 / 1075

- 3. The Sub-fund promotes good governance and sustainable corporate practices through proxy voting, which contributes to long-term shareholder value creation. This includes taking an active stance on social and environmental topics through Robeco's proxy voting policy.
- 4. The Sub-fund limits investing in companies with an elevated sustainability risk based on ESG risk scores whereas all such investments require separate approval of a dedicated committee that oversees that all investments are substantiated and eligible based on a fundamental review on the sustainability risk.

There is no reference benchmark designated for the purpose of attaining the environmental or social characteristics promoted by the Sub-fund.

What sustainability indicators are used to measure the attainment of each of the environmental or social characteristics promoted by this financial product?

The Sub-fund has the following sustainability indicators:

- 1. The % of investments in securities that are on Robeco's Exclusion list as result of the application of Robeco's Exclusion policy.
- 2. The number of companies that are in violation of the ILO standards, UNGPs, UNGC or OECD Guidelines for Multinational Enterprises and hence are a part of the Enhanced Engagement program.
- 3. The number of holdings and agenda items voted.
- 4. The % of holdings with an elevated sustainability risk profile.
 - What are the objectives of the sustainable investments that the financial product partially intends to make and how does the sustainable investment contribute to such objectives?

The sustainable investments aim to contribute to the UN Sustainable Development Goals, that have both social and environmental objectives. Robeco uses its proprietary SDG Framework and related SDG scores to determine which issuers constitute a sustainable investment as referred to in art 2(17) SFDR. Positive SDG scores (+1, +2, +3) are regarded as sustainable investments.

How do the sustainable investments that the financial product partially intends to make, not cause significant harm to any environmental or social sustainable investment objective?

The sustainable investments do no significant harm to any environmental or social sustainable investment objective by considering a principal adverse impact and aligning with the OECD Guidelines for Multinational Enterprises and the UN Guiding Principles on Business and Human Rights. In addition, sustainable investments score positively on Robeco's SDG Framework, and therefore do not cause significant harm.

How have the indicators for adverse impacts on sustainability factors been taken into account?

A detailed description of the incorporation of principal adverse impacts is available via Robeco's Principal Adverse Impact Statement published on the Robeco website. In this statement, Robeco sets out its approach to identifying and prioritizing principal adverse impact, and how principal adverse impacts are considered as part of Robeco's investment due diligence process and procedures relating to research and analysis, exclusions and restrictions and/or voting and engagement. For sustainable investments, the PAI indicators have been taken into account by ensuring that the investments do no significant harm to any environmental or social objective. For this purpose, many PAI indicators are either directly or indirectly included in Robeco's SDG Framework to determine whether a company has significant impacts on the SDGs related to the PAI indicators.

How are the sustainable investments aligned with the OECD Guidelines for Multinational Enterprises and the UN Guiding Principles on Business and Human Rights? Details:

January 2023 817 / 1075

The sustainable investments are aligned with the OECD Guidelines for Multinational Enterprises and the UN Guiding Principles on Business and Human Rights via both Robeco's Exclusion Policy and Robeco's SDG Framework.

Robeco's Exclusion Policy includes an explanation of how Robeco acts in accordance with the International Labor Organization (ILO) standards, United Nations Guiding Principles (UNGPs), United Nations Global Compact (UNGC) Principles and the Organization for Economic Co-operation and Development (OECD) Guidelines for Multinational Enterprises and is guided by these international treaties to assess the behavior of companies. Robeco continuously screens its investments for breaches of these principles. In case of a breach, the company will be excluded or engaged with, and is not considered a sustainable investment. Robeco's SDG Framework screens for breaches on these principles in the final step of the framework. In this step, Robeco checks whether the company concerned has been involved in any controversies. Involvement in any controversy will result in a negative SDG score for the company, meaning it is not a sustainable investment.

The EU Taxonomy sets out a "do not significant harm" principle by which Taxonomy-aligned investments should not significantly harm EU Taxonomy objectives and is accompanied by specific EU criteria.

The "do no significant harm" principle applies only to those investments underlying the financial product that take into account the EU criteria for environmentally sustainable economic activities. The investments underlying the remaining portion of this financial product do not take into account the EU criteria for environmentally sustainable economic activities.

Any other sustainable investments must also not significantly harm any environmental or social objectives.



Does this financial product consider principal adverse impacts on sustainability factors?

×

Yes, _____

The Sub-fund considers principal adverse impacts on sustainability factors as referred to in Annex I of the SFDR Delegated Act.

Pre-investment, the following principal adverse impacts on sustainability factors are considered:

- o Via the applied normative and activity-based exclusions, the following PAIs are considered:
- Exposure to companies active in the fossil fuel sector (PAI 4, Table 1)
- Violations of the UN Global Compact Principles and Organisation for Economic Cooperation and Development (OECD) Guidelines for Multinational Enterprises (PAI 10, Table 1)
- Activities negatively affecting biodiversity-sensitive areas (PAI 7, Table 1). The consideration of this
 PAI is currently restricted to applying exclusions to palm oil producing companies and for any
 breaches to the UNGC, UNGP and OECD Guidelines for Multinational Enterprises in relation to
 biodiversity.
- Exposure to controversial weapons (anti-personnel mines, cluster munitions, chemical weapons (PAI 14, Table 1)
- Via the ESG integration process, as part of the investment due diligence policies and procedures, the following PAIs are considered:
- All indicators related to GHG emissions, as part of the required Climate Risk analysis (PAI 1-6, Table 1, PAI 4, Table 2)
- Biodiversity, water and waste indicators (PAI 7-9, Table 1)
- Board gender diversity (PAI 13, Table 1)

Principal adverse impacts are the most significant negative impacts of investment decisions on sustainability factors relating to environmental, social and employee matters, respect for human rights, anticorruption and antibribery matters.

January 2023 818 / 1075

819 / 1075

Post-investment, the following principal adverse impacts on sustainability factors are taken into account:

- o Via the application of the voting policy, the following PAIs are considered:
- All indicators related to GHG emissions (PAI 1-6, Table 1)
- Indicators related to social and employee matters (PAI 10-13, Table 1; PAI 5-8, Table 3)
- o Via Robeco's entity engagement program, the following PAIs are considered:
- All indicators related to Climate and other environment-related indicators (PAI 1-9, Table 1)
- Violations of the UN Global Compact Principles and Organisation for Economic Cooperation and Development (OECD) Guidelines for Multinational Enterprises (PAI 10, Table 1). On an ongoing basis, the investment universe is scanned for controversial behavior in relation to the aforementioned principles and guidelines.
- In addition, based on a yearly review of Robeco's performance on all mandatory and selected voluntary indicators, holdings of the Sub-fund that cause adverse impact might be selected for engagement.

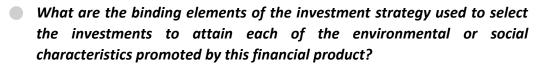
More information is available via Robeco's Principal Adverse Impact Statement, published on Robeco's website. The Sub-fund will periodically report how it has considered the principal adverse impacts of its investments in the Company's annual report, which will be made available each year on or before 30 April at the Sub-fund page highlighted in final section of this document.



No

What investment strategy does this financial product follow?

Robeco FinTech is an actively managed fund that invests in stocks in developed and emerging countries. The selection of these stocks is based on fundamental analysis as described in the Investment policy strategy paragraph in Appendix I of this Prospectus. The strategy integrates sustainability indicators on a continuous basis as part of the stock selection process. Amongst others, the Sub-fund applies norms-based and activity-based exclusions, Robeco's good governance policy and considers Principal Adverse Impacts in the investment process.



The Sub-fund has the following binding elements:

- 1. The Sub-fund's portfolio complies with Robeco's Exclusion Policy (https://www.robeco.com/docm/docu-exclusion-policy.pdf), that is based on exclusion criteria with regards to products and business practices that Robeco believes are detrimental to society and incompatible with sustainable investment strategies. This means that the Sub-fund has 0% exposure to excluded securities, taking into account a grace period. Information with regards to the effects of the exclusions on the Sub-fund's universe can be found at https://www.robeco.com/docm/docu-exclusion-list.pdf.
- 2. The Sub-fund scrutinizes investment in companies that are in breach of the ILO standards, UNGPs, UNGC or OECD Guidelines for Multinational Enterprises. If a company in the portfolio breaches one of the international guidelines during the investment period, the company will become part of the Enhanced Engagement program.
- 3. All equity holdings have a granted right to vote and Robeco exerts that right by voting according to Robeco's Proxy Voting Policy, unless impediments occur (e.g. share blocking). Robeco's Proxy Voting Policy can be found at https://www.robeco.com/docm/docu-robeco-stewardship-policy.pdf.
- 4. Investments with an elevated sustainability risk are defined by Robeco as companies with an ESG Risk Rating of 40 and higher. The Sub-fund is limited to a maximum exposure of 3% to investments with an elevated sustainability risk, based on the market weight in the portfolio taking into account regional differences and benchmark. Each investment with an ESG Risk rating of higher than 40

The investment strategy guides investment decisions based on factors such as investment objectives and risk tolerance.

January 2023

Good governance practices include sound management structures, employee relations, remuneration of staff and tax compliance.

requires separate approval by a dedicated committee of SI specialists, compliance and risk management that oversees the bottom-up sustainability analysis.

What is the committed minimum rate to reduce the scope of the investments considered prior to the application of that investment strategy?

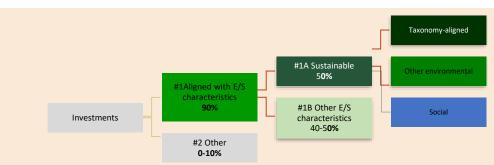
The Sub-Fund does not commit to a minimum rate to reduce the scope of investments prior to the application of the investment strategy.

What is the policy to assess good governance practices of the investee companies?

Robeco has a Good Governance policy to assess governance practices of companies. The policy describes how Robeco determines if and when a company does not follow good governance practices and is therefore excluded from the initial investment universe for Article 8 and 9 products. Robeco's Good Governance policy applies to the Sub-fund and tests on a set of governance criteria that reflect widely recognized industry-established norms and include topics as employee relations, management structure, tax compliance and remuneration. A link to the good governance test is made available in the final section of this document.

What is the asset allocation planned for this financial product?

At least 90% of the investments are aligned with the E/S characteristics of the Sub-fund. The Sub-fund plans to make a minimum of 60% sustainable investments, measured by positive scores via Robeco's SDG Framework. The investments in the category Other, estimated between 0-10%, are mostly in cash and cash equivalents. The planned asset allocation is monitored continuously, and evaluated on a yearly basis.



#1 Aligned with E/S characteristics includes the investments of the financial product used to attain the environmental or social characteristics promoted by the financial product.

#20ther includes the remaining investments of the financial product which are neither aligned with the environmental or social characteristics, nor are qualified as sustainable investments.

The category **#1 Aligned with E/S characteristics** covers:

- The sub-category **#1A Sustainable** covers sustainable investments with environmental or social objectives.
- The sub-category **#1B Other E/S characteristics** covers investments aligned with the environmental or social characteristics that do not qualify as sustainable investments.

How does the use of derivatives attain the environmental or social characteristics promoted by the financial product?

The Sub-fund does not make use of derivatives to attain the environmental or social characteristics promoted by the financial product. The Sub-fund may make use of derivatives for both hedging, liquidity and efficient portfolio management as well as investment purposes. Exchange traded and over-the-counter derivatives are permitted, including but not limited to futures, swaps, options and currency forwards. Whilst the Subfund may use derivatives both for investment purposes as well as for hedging and efficient portfolio management, it does not utilize derivatives for such purposes outside the intended share of investments allocated to the 'Other' category.



Asset allocation describes the share of investments in specific assets.

Taxonomy-aligned activities are expressed as a share

- turnover
 reflecting the
 share of revenue
 from green
 activities of
 investee
 companies
- expenditure
 (CapEx) showing
 the green
 investments made
 by investee
 companies, e.g. for
 a transition to a
 green economy.
- operational expenditure (OpEx) reflecting green operational activities of investee companies.

January 2023 820 / 1075


In case the Sub-fund uses derivatives, the underlying shall comply with the investment policy. Where relevant, minimum environmental or social safeguards are taken into account.




To what minimum extent are sustainable investments with an environmental objective aligned with the EU Taxonomy?

O%. The Sub-fund does not intend to make Taxonomy-aligned investments. It cannot be excluded that among the Sub-fund's holdings certain investments are Taxonomy aligned. The Sub-fund will report on Taxonomy-aligned investment in the periodic disclosures. In the future, once data-availability in relation to the EU Taxonomy will improve, Robeco might consider setting a target based on turnover or CAPEX. Robeco currently relies on third-party data, including data in relation to companies that do not disclose on the EU Taxonomy alignment of their activities. EU Taxonomy-alignment data is not yet subject to a review by third parties. The Sub-fund only makes investments in equity and therefore it does not have sovereign exposures. The expected level of alignment with and without sovereign bonds is the same.

The two graphs below show in green the minimum percentage of investments that are aligned with the EU Taxonomy. As there is no appropriate methodology to determine the Taxonomy-alignment of sovereign bonds*, the first graph shows the Taxonomy alignment in relation to all the investments of the financial product including sovereign bonds, while the second graph shows the Taxonomy alignment only in relation to the investments of the financial product other than sovereign bonds.





- * For the purpose of these graphs, 'sovereign bonds' consist of all sovereign exposures
 - What is the minimum share of investments in transitional and enabling activities?

0%.

What is the minimum share of sustainable investments with an environmental objective that are not aligned with the EU Taxonomy?

The Sub-fund intends to make sustainable investments, measured as positive scores via Robeco's SDG Framework. Among those could be investments with environmental objectives that do not qualify as Taxonomy-aligned. The environmental objectives of the Sub-fund are attained by investing in companies that score positively on SDG 12 (Responsible consumption and production), SDG 13 (Climate action), SDG 14 (Life below water), and SDG 15 (Life on land) in Robeco's SDG Framework. While the sum of sustainable investments with an environmental objective and socially sustainable investments always adds up to the Subfund's minimum proportion of 50% sustainable investments, we do not commit to a minimum share of sustainable investments with an environmental objective because the Sub-fund's investment strategy does not have a specific environmental investment objective. Therefore, the minimum share of sustainable investments with an environmental objective is 0%.



What is the minimum share of socially sustainable investments?

The Sub-fund intends to make sustainable investments, measured as positive scores via Robeco's SDG Framework. Among those could be investments with social objectives. The social objectives of the Sub-fund are attained by investing in companies that score positively on SDG 1 (No poverty), SDG 2 (Zero hunger), SDG 3 (Good health and well-being), SDG 4 (Quality education), SDG 5 (Gender equality), SDG 6 (Clear water and sanitation), SDG 7 (Affordable and clean energy), SDG 8 (Decent work and economic growth), SDG 9 (Industry, innovation and infrastructure), SDG 10 (Reduced inequalities), SDG 11 (Sustainable cities and communities), SDG 16 (Peace, justice and strong institutions) and SDG 17 (Partnerships for the goals), in Robeco's SDG Framework. While the sum of socially sustainable investments and sustainable investments

environmental objective.

Transitional activities are activities for which low-carbon alternatives are not yet available and among others have greenhouse gas emission levels corresponding to the best performance.

Enabling activities

other activities to

make a substantial

contribution to an

directly enable

are
sustainable
investments with an
environmental
objective that do
not take into
account the criteria
for environmentally
sustainable
economic activities
under the EU
Taxonomy.

January 2023 821 / 1075

with an environmental objective always adds up to the Sub-fund's minimum proportion of 50% sustainable investments, we do not commit to a minimum share of socially sustainable investments because the Sub-fund's investment strategy does not have a specific socially sustainable investment objective. Therefore, the minimum share of socially sustainable investments is 0%.



What investments are included under "#2 Other", what is their purpose and are there any minimum environmental or social safeguards?

The type of instruments included under "#2 Other" and their purpose are outlined in Annex I of this Prospectus under the header 'Financial instruments and investment restrictions'. Amongst others, the use of cash, cash equivalents and derivatives is included under "#2 Other". The Sub-fund may make use of derivatives for hedging, liquidity and efficient portfolio management as well as investment purposes (in line with the investment policy). Where relevant, minimum environmental or social safeguards apply to the underlying securities.



Reference

benchmarks are indexes to

measure whether

environmental or

characteristics that they promote.

the financial product attains the

social

Is a specific index designated as a reference benchmark to determine whether this financial product is aligned with the environmental and/or social characteristics that it promotes?

Not applicable

How is the reference benchmark continuously aligned with each of the environmental or social characteristics promoted by the financial product?

Not applicable

How is the alignment of the investment strategy with the methodology of the index ensured on a continuous basis?

Not applicable

How does the designated index differ from a relevant broad market index?

Not applicable

Where can the methodology used for the calculation of the designated index be found?

Not applicable



Where can I find more product specific information online?

- More product-specific information can be found on the website: https://www.robeco.com/en/funds/
- Robeco's PAI Statement can be accessed via the following link: https://www.robeco.com/docm/docu-robeco-principal-adverse-impact-statement.pdf
- o Robeco's Good Governance test can be accessed via the following link: https://www.robeco.com/docm/docu-robeco-good-governance-policy.pdf

January 2023 822 / 1075

g) RobecoSAM Circular Economy Equities

Sustainable
investment means
an investment in an
economic activity
that contributes to
an environmental or
social objective,
provided that the
investment does not
significantly harm
any environmental or
social objective and
that the investee
companies follow
good governance

The EU Taxonomy is a classification system laid down in Regulation (EU) 2020/852, establishing a list of environmentally sustainable economic activities.

practices.

That Regulation does not include a list of socially sustainable economic activities. Sustainable investments with an environmental objective might be aligned with the Taxonomy or not.

Pre-contractual disclosure for the financial products referred to in Article 9, paragraphs 1 to 4a, of Regulation (EU) 2019/2088 and Article 5, first paragraph, of Regulation (EU) 2020/852

Product name: RobecoSAM Circular Economy Equities Legal entity identifier: 21380076KKDPDXSFG955

Sustainable investment objective

Does this financial product have a sustainable investment objective?		
• • X Yes	• No	
It will make a minimum of sustainable investments with an environmental objective: 0% in economic activities that qualify as environmentally sustainable under the EU Taxonomy in economic activities that do not qualify as environmentally sustainable under the EU Taxonomy	It promotes Environmental/Social (E/S) characteristics and while it does not have as its objective a sustainable investment, it will have a minimum proportion of% of sustainable investments with an environmental objective in economic activities that qualify as environmentally sustainable under the EU Taxonomy with an environmental objective in economic activities that do not qualify as environmentally sustainable under the EU Taxonomy with a social objective	
It will make a minimum of sustainable investments with a social objective: 0%	It promotes E/S characteristics, but will not make any sustainable investments	

Sustainability indicators measure how the sustainable objectives of this financial product are attained.

What is the sustainable investment objective of this financial product?

The Sub-fund has the following sustainable investment objective: to finance solutions that support the transition from traditional production and consumption patterns toward a circular economy. The sustainable investment objective is attained by mainly investing in companies that advance the following United Nations Sustainable Development Goals (SDGs): Zero Hunger (SDG 2), Good health and well-being (SDG 3), Decent work and economic growth (SDG 8), Industry, innovation and infrastructure (SDG 9), Sustainable cities and communities (SDG 11) and Responsible consumption and production (SDG 12). The Sub-fund does not have a carbon-reduction objective and the reference benchmark has not been designated for the purpose of attaining the sustainable investment objective.

A part of the investments made by the Sub-fund contribute to the following environmental objectives of the EU Taxonomy regulation:

Protection and restoration of biodiversity and ecosystems

January 2023 823 / 1075

- Sustainable use and protection of water and marine resources
- Substantial contribution to the transition to a circular economy

There is no reference benchmark designated for the sustainable investment objective promoted by the Subfund.

What sustainability indicators are used to measure the attainment of the sustainable investment objective of this financial product?

The Sub-fund has the following sustainability indicators:

- 1. The number of companies with a positive or allowed neutral SDG score.
- 2. The % of investments in securities that are on Robeco's Exclusion list as result of the application of Robeco's Exclusion policy.
- The % of holdings that are in violation of the ILO standards, UNGPs, UNGC or OECD Guidelines for Multinational Enterprises.
- 4. The number of holdings and agenda items voted.

How do sustainable investments not cause significant harm to any environmental or social sustainable investment objective?

The sustainable investments do no significant harm to any environmental or social sustainable investment objective by considering a principal adverse impact and aligning with the OECD Guidelines for Multinational Enterprises and the UN Guiding Principles on Business and Human Rights. In addition, sustainable investments score positively on Robeco's SDG Framework, and therefore do not cause significant harm.

How have the indicators for adverse impacts on sustainability factors been taken into account?

A detailed description of the incorporation of principal adverse impacts is available via Robeco's Principal Adverse Impact Statement published on the Robeco website. In this statement, Robeco sets out its approach to identifying and prioritizing principal adverse impact, and how principal adverse impacts are considered as part of Robeco's investment due diligence process and procedures relating to research and analysis, exclusions and restrictions and/or voting and engagement. For sustainable investments, the PAI indicators have been taken into account by ensuring that the investments do no significant harm to any environmental or social objective. For this purpose, many PAI indicators are either directly or indirectly included in Robeco's SDG Framework to determine whether a company has significant impacts on the SDGs related to the PAI indicators.

How are the sustainable investments aligned with the OECD Guidelines for Multinational Enterprises and the UN Guiding Principles on Business and Human Rights?

The sustainable investments are aligned with the OECD Guidelines for Multinational Enterprises and the UN Guiding Principles on Business and Human Rights via both Robeco's Exclusion Policy and Robeco's SDG Framework.



Does this financial product consider principal adverse impacts on sustainability factors?



Yes

The Sub-fund considers principal adverse impacts on sustainability factors as referred to in Annex I of the SFDR Delegated Act.

Pre-investment, Robeco's SDG Framework assesses companies' positive and negative contributions to the Sustainable Development Goals (SDGs). Robeco's SDG Framework directly and/or indirectly screens companies on many of the topics considered by the PAI indicators.

Post-investment, the following principal adverse impacts on sustainability factors are taken into account:

- o Via the application of the voting policy, the following PAIs are considered:
- All indicators related to GHG emissions (PAI 1-6, Table 1)

impacts are the most significant negative impacts of investment decisions on sustainability factors relating to environmental, social and employee matters, respect for human rights, anticorruption and antibribery matters.

Principal adverse

January 2023 824 / 1075

- Indicators in related to social and employee matters (PAI 10-13, Table 1; PAI 5-8, Table 3)
- o Via Robeco's entity engagement program, the following PAIs are considered:
- All indicators related to Climate and other environment-related indicators (PAI 1-9, Table 1)
- Violations of the UN Global Compact Principles and Organisation for Economic Cooperation and Development (OECD) Guidelines for Multinational Enterprises (PAI 10, Table 1). On an ongoing basis, the investment universe is scanned for controversial behavior in relation to the aforementioned principles and guidelines.
- In addition, based on a yearly review of Robeco's performance on all mandatory and selected voluntary indicators, holdings of the Sub-fund that cause adverse impact might be selected for engagement.

More information is available via Robeco's Principal Adverse Impact Statement, published on Robeco's website. The Sub-fund will periodically report how it has considered the principal adverse impacts of its investments in the Company's annual report, which will be made available each year on or before 30 April at the Sub-fund page highlighted in final section of this document.



No

What investment strategy does this financial product follow?

RobecoSAM Circular Economy Equities is an actively managed fund that invests globally in companies aligned with circular economy principles. The selection of these stocks is based on fundamental analysis as described in the Investment policy strategy paragraph in Appendix I of this Prospectus. The strategy integrates sustainability indicators on a continuous basis as part of the stock selection process. Amongst others, the Sub-fund applies norms-based and activity-based exclusions, Robeco's good governance policy and considers Principal Adverse Impacts in the investment process. If the Sub-Fund is granted with the French SRI label, the Sub-Fund will target a reduction factor of its ESG universe relative to its initial investment universe of at least 20% as a result of the applied sustainability elements.

What are the binding elements of the investment strategy used to select the investments to attain the sustainable investment objective?

The Sub-fund has the following binding elements:

- 1. The Sub-fund is solely invested in companies that hold a positive or allowed neutral SDG score based on the internally developed SDG Framework.
- portfolio 2. Sub-fund's complies with Robeco's Exclusion Policy (https://www.robeco.com/docm/docu-exclusion-policy.pdf) excluding investments in companies that are exposed to controversial behavior and controversial products. This means that the Sub-fund has 0% exposure to excluded securities, taking into account a grace period. Information with regards to the impact of the exclusions on the Sub-fund's universe https://www.robeco.com/docm/docu-exclusion-list.pdf.
- 3. The Sub-fund avoids investment in companies that are in breach of the ILO standards, UNGPs, UNGC or OECD Guidelines for Multinational Enterprises. Companies that breach the international norms will be excluded from the investment universe.
- 4. All equity holdings have a granted right to vote and Robeco exerts that right by voting according to Robeco's Proxy Voting Policy, unless impediments occur (e.g. share blocking). Robeco's Proxy Voting Policy can be found at https://www.robeco.com/docm/docu-robeco-stewardship-policy.pdf.

What is the policy to assess good governance practices of the investee companies?

Robeco has a Good Governance policy to assess governance practices of companies. The policy describes how Robeco determines if and when a company does not follow good governance practices and is therefore excluded from the initial investment universe for Article 8 and 9 products. Robeco's Good Governance policy applies to the Sub-fund and tests on a set of governance criteria

The investment strategy guides investment decisions based on factors such as investment objectives and risk tolerance.

January 2023 825 / 1075

that reflect widely recognized industry- established norms and include topics as employee relations, management structure, tax compliance and remuneration. A link to the good governance test is made available in the final section of this document.



Asset allocation describes the share of investments in specific assets.

Taxonomy-aligned activities are expressed as a share of:

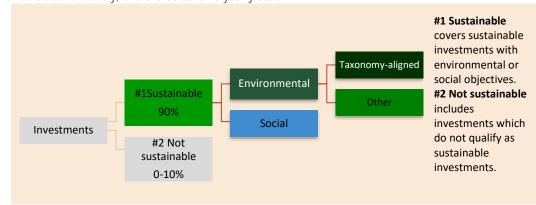
- turnover
 reflecting the
 share of revenue
 from green
 activities of
 investee
 companies
- capital
 expenditure
 (CapEx) showing
 the green
 investments made
 by investee
 companies, e.g. for
 a transition to a
 green economy.
- operational expenditure (OpEx) reflecting green operational activities of investee companies.

Enabling activities directly enable other activities to make a substantial contribution to an environmental objective. **Transitional** activities are activities for which low-carbon alternatives are not yet available ad among others have greenhouse gas emission levels corresponding to the best

performance.

What is the asset allocation and the minimum share of sustainable investments?

The Sub-Fund plans to make a minimum of 90% sustainable investments, measured by positive scores or allowed neutrals, via Robeco's SDG Framework. The investments in the category non-sustainable, estimated between 0-10%, are mostly in cash and cash equivalents. The planned asset allocation is monitored continuously, and evaluated on a yearly basis.



How does the use of derivatives attain the sustainable investment objective?

The Sub-fund does not make use of derivatives to attain the sustainable objective promoted by the financial product. The Sub-fund may make use of derivatives for hedging and liquidity management. This includes the usage of derivatives to manage currency and market exposures in a cost-effective manner. To that purpose exchange traded and over-the-counter derivatives linked to equity indices and currencies are permitted. In case the Sub-fund uses derivatives, the underlying shall comply with the investment policy. Where relevant, minimum environmental or social safeguards are taken into account.



To what minimum extent are sustainable investments with an environmental objective aligned with the EU Taxonomy?

The Sub-fund intends to contribute to the following environmental objectives the EU Taxonomy Regulation:

- Protection and restoration of biodiversity and ecosystems
- Sustainable use and protection of water and marine resources
- Substantial contribution to the transition to a circular economy


The Sub-fund commits to a minimum share of 0% of Taxonomy-aligned activities. The Sub-fund intends to increase the minimum share of Taxonomy aligned activities for the Sub-fund once data availability in relation to the EU Taxonomy improves and stabilises.

The Sub-fund will report on Taxonomy-aligned investment in the periodic disclosures. In the future, once data-availability in relation to the EU Taxonomy will improve, Robeco might consider setting a target based on turnover or CAPEX. Robeco currently relies on third-party data in relation to the EU Taxonomy, including data in relation to companies that do not disclose on the EU Taxonomy alignment of their activities. EU Taxonomy-alignment data is not yet subject to a review by third parties. The Sub-fund only makes investments in equity and therefore it does not have sovereign exposures. The expected level of alignment with and without sovereign bonds is the same.

January 2023 826 / 1075

The two graphs below show in green the minimum percentage of investments that are aligned with the EU Taxonomy. As there is no appropriate methodology to determine the Taxonomy-alignment of sovereign bonds*, the first graph shows the Taxonomy alignment in relation to all the investments of the financial product including sovereign bonds, while the second graph shows the Taxonomy alignment only in relation to the investments of the financial product other than sovereign bonds.





- st For the purpose of these graphs, 'sovereign bonds' consist of all sovereign exposures
 - What is the minimum share of investments in transitional and enabling activities?
 0%.

What is the minimum share of sustainable investments with an environmental objective that are not aligned with the EU Taxonomy?

The Sub-fund intends to make sustainable investments, measured as positive scores via Robeco's SDG Framework. Among those could be investments with environmental objectives that do not qualify as Taxonomy-aligned. The environmental objectives of the Sub-fund are attained by investing in companies that score positively on SDG 12 (Responsible consumption and production), SDG 13 (Climate action), SDG 14 (Life below water), and SDG 15 (Life on land) in Robeco's SDG Framework. While the sum of sustainable investments with an environmental objective and socially sustainable investments always adds up to the Subfund's minimum proportion of 90% sustainable investments, we do not commit to a minimum share of sustainable investments with an environmental objective because the Sub-fund's investment strategy does not have a specific environmental investment objective. Therefore, the minimum share of sustainable investments with an environmental objective is 0%.

1

What is the minimum share of sustainable investments with a social objective?

The Sub-fund intends to make sustainable investments, measured as positive scores via Robeco's SDG Framework. Among those could be investments with social objectives. The social objectives of the Sub-fund are attained by investing in companies that score positively on SDG 1 (No poverty), SDG 2 (Zero hunger), SDG 3 (Good health and well-being), SDG 4 (Quality education), SDG 5 (Gender equality), SDG 6 (Clear water and sanitation), SDG 7 (Affordable and clean energy), SDG 8 (Decent work and economic growth), SDG 9 (Industry, innovation and infrastructure), SDG 10 (Reduced inequalities), SDG 11 (Sustainable cities and communities), SDG 16 (Peace, justice and strong institutions) and SDG 17 (Partnerships for the goals), in Robeco's SDG Framework. While the sum of socially sustainable investments and sustainable investments with an environmental objective always adds up to the Sub-fund's minimum proportion of 90% sustainable investments, we do not commit to a minimum share of socially sustainable investment objective. Therefore, the minimum share of socially sustainable investment objective. Therefore, the minimum share of socially sustainable investment objective. Therefore, the minimum share of socially sustainable investments is 0%.



What investments are included under "#2 Not sustainable", what is their purpose and are there any minimum environmental or social safeguards?

The type of instruments included under "#2 Not Sustainable" and their purpose are outlined in Annex I of this Prospectus under the header 'Financial instruments and investment restrictions'. Amongst others, the use of cash, cash equivalents and derivatives is included under "#2 Not Sustainable". The Sub-fund may make use of derivatives for hedging and liquidity management. This includes the usage of derivatives to manage currency and market exposures in a cost-effective manner (in line with the

environmentally sustainable investments that do not take into account the criteria for environmentally sustainable economic activities under the EU Taxonomy.

January 2023 827 / 1075

investment policy). Where relevant, minimum environmental or social safeguards apply to the underlying securities.



Reference

sustainable

benchmarks are indexes to measure

whether the financial product attains the

investment objective.

Is a specific index designated as a reference benchmark to meet the sustainable investment objective?

Not applicable

How does the reference benchmark take into account sustainability factors in a way that is continuously aligned with the sustainable investment objective?

Not applicable

How is the alignment of the investment strategy with the methodology of the index ensured on a continuous basis?

Not applicable

- How does the designated index differ from a relevant broad market index?
 Not applicable
- Where can the methodology used for the calculation of the designated index be found?

Not applicable



Where can I find more product specific information online?

- More product-specific information can be found on the website: https://www.robeco.com/en/funds/
- o Robeco's PAI Statement can be accessed via the following link: https://www.robeco.com/docm/docu-robeco-principal-adverse-impact-statement.pdf
- Robeco's Good Governance test can be accessed via the following link: https://www.robeco.com/docm/docu-robeco-good-governance-policy.pdf

January 2023 828 / 1075

h) RobecoSAM Smart Energy Equities

Sustainable
investment means
an investment in an
economic activity
that contributes to
an environmental or
social objective,
provided that the
investment does not
significantly harm
any environmental or
social objective and
that the investee
companies follow
good governance

The EU Taxonomy is a classification system laid down in Regulation (EU) 2020/852, establishing a list of environmentally sustainable economic activities.

practices.

That Regulation does not include a list of socially sustainable economic activities. Sustainable investments with an environmental objective might be aligned with the Taxonomy or not.

Sustainability indicators measure how the sustainable objectives of this financial product are attained.

Pre-contractual disclosure for the financial products referred to in Article 9, paragraphs 1 to 4a, of Regulation (EU) 2019/2088 and Article 5, first paragraph, of Regulation (EU) 2020/852

Product name: RobecoSAM Smart Energy Equities Legal entity identifier: 213800XOKIZRP1SLWA28

Sustainable investment objective

Does this financial product have a sustainable investment objective? i	
• • X Yes	• No
It will make a minimum of sustainable investments with an environmental objective: 0% in economic activities that qualify as environmentally sustainable under the EU Taxonomy in economic activities that do not qualify as environmentally sustainable under the EU Taxonomy	It promotes Environmental/Social (E/S) characteristics and while it does not have as its objective a sustainable investment, it will have a minimum proportion of% of sustainable investments with an environmental objective in economic activities that qualify as environmentally sustainable under the EU Taxonomy with an environmental objective in economic activities that do not qualify as environmentally sustainable under the EU Taxonomy with a social objective
It will make a minimum of sustainable investments with a social objective: 0%	It promotes E/S characteristics, but will not make any sustainable investments

What is the sustainable investment objective of this financial product?

The sustainable investments of the Sub-fund aim to further the transformation and decarbonization of the global energy sector. The sustainable investment objective is attained by mainly investing in companies that advance the following United Nations Sustainable Development Goals (SDGs): Affordable and clean energy goal (SDG 7), Decent work and economic growth (SDG 8), Industry, innovation and infrastructure (SDG 9), Sustainable cities and communities (SDG 11) and Climate action (SDG 13).

A part of the investments made by the Sub-fund contribute to the environmental objective of Climate Mitigation under the Taxonomy regulation. The Sub-fund has a carbon-reduction objective and uses the Custom Bloomberg Climate Transition Benchmark to monitor the carbon profile of the Sub-fund.

What sustainability indicators are used to measure the attainment of the sustainable investment objective of this financial product?

January 2023 829 / 1075

The Sub-fund has the following sustainability indicators:

- 1. The Sub-fund's weighted carbon footprint compared to the Custom Bloomberg Climate Transition Benchmark.
- 2. The number of companies with a positive or allowed neutral SDG score.
- The % of investments in securities that are on Robeco's Exclusion list as result of the application of Robeco's Exclusion policy.
- The % of holdings that are in violation of the ILO standards, UNGPs, UNGC or OECD Guidelines for Multinational Enterprises.
- 5. The number of holdings and agenda items voted.

How do sustainable investments not cause significant harm to any environmental or social sustainable investment objective?

The sustainable investments do no significant harm to any environmental or social sustainable investment objective by considering a principal adverse impact and aligning with the OECD Guidelines for Multinational Enterprises and the UN Guiding Principles on Business and Human Rights. In addition, sustainable investments score positively on Robeco's SDG Framework, and therefore do not cause significant harm.

How have the indicators for adverse impacts on sustainability factors been taken into account?

A detailed description of the incorporation of principal adverse impacts is available via Robeco's Principal Adverse Impact Statement published on the Robeco website. In this statement, Robeco sets out its approach to identifying and prioritizing principal adverse impact, and how principal adverse impacts are considered as part of Robeco's investment due diligence process and procedures relating to research and analysis, exclusions and restrictions and/or voting and engagement. For sustainable investments, the PAI indicators have been taken into account by ensuring that the investments do no significant harm to any environmental or social objective. For this purpose, many PAI indicators are either directly or indirectly included in Robeco's SDG Framework to determine whether a company has significant impacts on the SDGs related to the PAI indicators.

How are the sustainable investments aligned with the OECD Guidelines for Multinational Enterprises and the UN Guiding Principles on Business and Human Rights?

The sustainable investments are aligned with the OECD Guidelines for Multinational Enterprises and the UN Guiding Principles on Business and Human Rights via both Robeco's Exclusion Policy and Robeco's SDG Framework.

Does this financial product consider principal adverse impacts on sustainability factors?



Yes

The Sub-fund considers principal adverse impacts on sustainability factors as referred to in Annex I of the SFDR Delegated Act.

Pre-investment, Robeco's SDG Framework assesses companies' positive and negative contributions to the Sustainable Development Goals (SDGs). Robeco's SDG Framework directly and/or indirectly screens companies on many of the topics considered by the PAI indicators.

Post-investment, the following principal adverse impacts on sustainability factors are taken into account:

- o Via the application of the voting policy, the following PAIs are considered:
- All indicators related to GHG emissions (PAI 1-6, Table 1)
- Indicators in related to social and employee matters (PAI 10-13, Table 1; PAI 5-8, Table 3)
- o Via Robeco's entity engagement program, the following PAIs are considered:
- All indicators related to Climate and other environment-related indicators (PAI 1-9, Table 1)

Principal adverse impacts are the most significant negative impacts of investment decisions on sustainability factors relating to environmental, social and employee matters, respect for human rights, anticorruption and antibribery matters.

January 2023 830 / 1075

- Violations of the UN Global Compact Principles and Organisation for Economic Cooperation and Development (OECD) Guidelines for Multinational Enterprises (PAI 10, Table 1). On an ongoing basis, the investment universe is scanned for controversial behavior in relation to the aforementioned principles and guidelines.
- In addition, based on a yearly review of Robeco's performance on all mandatory and selected voluntary indicators, holdings of the Sub-fund that cause adverse impact might be selected for engagement.

More information is available via Robeco's Principal Adverse Impact Statement, published on Robeco's website. The Sub-fund will periodically report how it has considered the principal adverse impacts of its investments in the Company's annual report, which will be made available each year on or before 30 April at the Sub-fund page highlighted in final section of this document.





What investment strategy does this financial product follow?

RobecoSAM Smart Energy Equities is an actively managed fund that invests globally in companies providing technologies for clean energy production, distribution, power management infrastructure and energy efficiency. The selection of these stocks is based on fundamental analysis as described in the Investment policy strategy paragraph in Appendix I of this Prospectus. The strategy integrates sustainability indicators on a continuous basis as part of the stock selection process. Amongst others, the Sub-fund applies norms-based and activity-based exclusions, Robeco's good governance policy and considers Principal Adverse Impacts in the investment process. If the Sub-Fund is granted with the French SRI label, the Sub-Fund will target a reduction factor of its ESG universe relative to its initial investment universe of at least 20% as a result of the applied sustainability elements.

What are the binding elements of the investment strategy used to select the investments to attain the sustainable investment objective?

The Sub-fund has the following binding elements:

- 1. The Sub-fund's weighted carbon footprint score is equal or better than that of the Custom Bloomberg Climate Transition Benchmark.
- 2. The Sub-fund is solely invested in companies that hold a positive or allowed neutral SDG score based on the internally developed SDG Framework.
- 3. The Sub-fund's portfolio complies with Robeco's Exclusion Policy (https://www.robeco.com/docm/docu-exclusion-policy.pdf) excluding investments in companies that are exposed to controversial behavior and controversial products. This means that the Subfund has 0% exposure to excluded securities, taking into account a grace period. Information with regards to the impact of the exclusions on the Sub-fund's universe can be found at https://www.robeco.com/docm/docu-exclusion-list.pdf.
- 4. The Sub-fund avoids investment in companies that are in breach of the ILO standards, UNGPs, UNGC or OECD Guidelines for Multinational Enterprises. Companies that breach the international norms will be excluded from the investment universe.
- 5. All equity holdings have a granted right to vote and Robeco exerts that right by voting according to Robeco's Proxy Voting Policy, unless impediments occur (e.g. share blocking). Robeco's Proxy Voting Policy can be found at https://www.robeco.com/docm/docu-robeco-stewardship-policy.pdf.

What is the policy to assess good governance practices of the investee companies?

Robeco has a Good Governance policy to assess governance practices of companies. The policy describes how Robeco determines if and when a company does not follow good governance practices and is therefore excluded from the initial investment universe for Article 8 and 9 products. Robeco's Good Governance policy applies to the Sub-fund and tests on a set of governance criteria

The investment strategy guides investment decisions based on factors such as investment objectives and risk tolerance.

January 2023 831 / 1075



Asset allocation describes the share of investments in specific assets.

Taxonomy-aligned activities are expressed as a share of:

- turnover
 reflecting the
 share of revenue
 from green
 activities of
 investee
 companies
- capital
 expenditure
 (CapEx) showing
 the green
 investments made
 by investee
 companies, e.g. for
 a transition to a
 green economy.
- operational expenditure (OpEx) reflecting green operational activities of investee companies.

Enabling activities

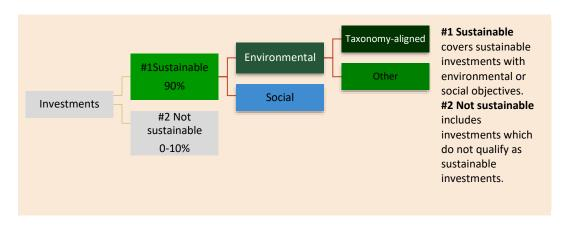
directly enable other activities to make a substantial contribution to an environmental objective. **Transitional** activities are activities for which low-carbon alternatives are not yet available ad among others have greenhouse gas emission levels corresponding to the best

performance.

that reflect widely recognized industry- established norms and include topics as employee relations, management structure, tax compliance and remuneration. A link to the good governance test is made available in the final section of this document.

What is the asset allocation and the minimum share of sustainable investments?

The Sub-Fund plans to make a minimum of 90% sustainable investments, measured by positive scores or allowed neutrals, via Robeco's SDG Framework. The investments in the category non-sustainable, estimated between 0-10%, are mostly in cash and cash equivalents. The planned asset allocation is monitored continuously, and evaluated on a yearly basis.



How does the use of derivatives attain the sustainable investment objective?

The Sub-fund does not make use of derivatives to attain the sustainable objective promoted by the financial product. The Sub-fund may make use of derivatives for hedging and liquidity management. This includes the usage of derivatives to manage currency and market exposures in a cost-effective manner. To that purpose exchange traded and over-the-counter derivatives linked to equity indices and currencies are permitted. In case the Sub-fund uses derivatives, the underlying shall comply with the investment policy. Where relevant, minimum environmental or social safeguards are taken into account.



To what minimum extent are sustainable investments with an environmental objective aligned with the EU Taxonomy?

The Sub-fund intends to contribute to the environmental objective of Climate Mitigation under the EU Taxonomy.

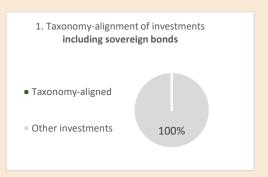
The Sub-fund commits to a minimum share of 0% of Taxonomy-aligned activities. The Sub-fund intends to increase the minimum share of Taxonomy aligned activities for the Sub-fund once data availability in relation to the EU Taxonomy improves and stabilises.


The Sub-fund will report on Taxonomy-aligned investment in the periodic disclosures. In the future, once data-availability in relation to the EU Taxonomy will improve, Robeco might consider setting a target based on turnover or CAPEX. Robeco currently relies on third-party data in relation to the EU Taxonomy, including data in relation to companies that do not disclose on the EU Taxonomy alignment of their activities. EU Taxonomy-alignment data is not yet subject to a review by third parties. The Sub-fund only makes investments in equity and therefore it does not have sovereign exposures. The expected level of alignment with and without sovereign bonds is the same.

January 2023 832 / 1075

are
environmentally
sustainable
investments that
do not take into
account the
criteria for
environmentally
sustainable
economic activities
under the EU
Taxonomy.

The two graphs below show in green the minimum percentage of investments that are aligned with the EU Taxonomy. As there is no appropriate methodology to determine the Taxonomy-alignment of sovereign bonds*, the first graph shows the Taxonomy alignment in relation to all the investments of the financial product including sovereign bonds, while the second graph shows the Taxonomy alignment only in relation to the investments of the financial product other than sovereign bonds.





- For the purpose of these graphs, 'sovereign bonds' consist of all sovereign exposures
 - What is the minimum share of investments in transitional and enabling activities?

0%

What is the minimum share of sustainable investments with an environmental objective that are not aligned with the EU Taxonomy?

The Sub-fund intends to make sustainable investments, measured as positive scores via Robeco's SDG Framework. Among those could be investments with environmental objectives that do not qualify as Taxonomy-aligned. The environmental objectives of the Sub-fund are attained by investing in companies that score positively on SDG 12 (Responsible consumption and production), SDG 13 (Climate action), SDG 14 (Life below water), and SDG 15 (Life on land) in Robeco's SDG Framework. While the sum of sustainable investments with an environmental objective and socially sustainable investments always adds up to the Subfund's minimum proportion of 90% sustainable investments, we do not commit to a minimum share of sustainable investments with an environmental objective because the Sub-fund's investment strategy does not have a specific environmental investment objective. Therefore, the minimum share of sustainable investments with an environmental objective is 0%.

What is the minimum share of sustainable investments with a social objective?

The Sub-fund intends to make sustainable investments, measured as positive scores via Robeco's SDG Framework. Among those could be investments with social objectives. The social objectives of the Sub-fund are attained by investing in companies that score positively on SDG 1 (No poverty), SDG 2 (Zero hunger), SDG 3 (Good health and well-being), SDG 4 (Quality education), SDG 5 (Gender equality), SDG 6 (Clear water and sanitation), SDG 7 (Affordable and clean energy), SDG 8 (Decent work and economic growth), SDG 9 (Industry, innovation and infrastructure), SDG 10 (Reduced inequalities), SDG 11 (Sustainable cities and communities), SDG 16 (Peace, justice and strong institutions) and SDG 17 (Partnerships for the goals), in Robeco's SDG Framework. While the sum of socially sustainable investments and sustainable investments with an environmental objective always adds up to the Sub-fund's minimum proportion of 90% sustainable investments, we do not commit to a minimum share of socially sustainable investment objective. Therefore, the minimum share of socially sustainable investment objective. Therefore, the minimum share of socially sustainable investment objective. Therefore, the minimum share of socially sustainable investments is 0%.



What investments are included under "#2 Not sustainable", what is their purpose and are there any minimum environmental or social safeguards?

The type of instruments included under "#2 Not Sustainable" and their purpose are outlined in Annex I of this Prospectus under the header 'Financial instruments and investment restrictions'. Amongst others, the use of cash, cash equivalents and derivatives is included under "#2 Not Sustainable". The Sub-fund may make use of derivatives for hedging and liquidity management. This includes the usage

January 2023 833 / 1075

fund.

of derivatives to manage currency and market exposures in a cost-effective manner (in line with the investment policy). Where relevant, minimum environmental or social safeguards apply to the underlying securities.

Is a specific index designated as a reference benchmark to meet the sustainable investment objective?

The Sub-fund uses the Custom Bloomberg Climate Transition Benchmark to meet the carbon objective of the Sub-fund.

How does the reference benchmark take into account sustainability factors in a way that is continuously aligned with the sustainable investment objective?

The reference benchmark is designed in accordance with the requirements of point (d) of Article 13 (1) of the Benchmark Regulation and of the Commission Delegated Regulation (EU) 2020/1817. The Sub-fund's exclusion criteria are similar to those of the reference index, and the Sub-fund's weighted carbon footprint score is equal to or better than the reference benchmark for the carbon objective of the Sub-

How is the alignment of the investment strategy with the methodology of the index ensured on a continuous basis?

The methodology of the reference index follows rebalancing rules which ensure alignment with the investment strategy of the Sub-fund. Bloomberg applies Robeco defined criteria on a regular basis to exclude companies which do not comply with the thematic objective of the Sub-fund.

How does the designated index differ from a relevant broad market index?

The benchmark differs from a broad general market index in that the latter does not take into account in its methodology any criteria on the carbon reduction objective and carbon footprint of companies. In addition, the designated index is tailored towards the sector-specific focus of the Sub-fund.

Where can the methodology used for the calculation of the designated index be found?

The index methodology can be found at

https://www.bloomberg.com/professional/product/indices/bloomberg-esg-and-climate-indices/.



Where can I find more product specific information online?

- More product-specific information can be found on the website: https://www.robeco.com/en/funds/
- Robeco's PAI Statement can be accessed via the following link: https://www.robeco.com/docm/docu-robeco-principal-adverse-impact-statement.pdf
- o Robeco's Good Governance test can be accessed via the following link: https://www.robeco.com/docm/docu-robeco-good-governance-policy.pdf

Reference benchmarks are indexes to measure whether the financial product attains the sustainable investment objective.

January 2023 834 / 1075

i) RobecoSAM Smart Materials Equities

Sustainable investment means an investment in an economic activity that contributes to an environmental or social objective, provided that the investment does not significantly harm any environmental or social objective and that the investee companies follow good governance practices.

The EU Taxonomy is a classification system laid down in Regulation (EU) 2020/852, establishing a list of environmentally sustainable economic activities.

That Regulation does not include a list of socially sustainable economic activities. Sustainable investments with an environmental objective might be aligned with the Taxonomy or not.

Pre-contractual disclosure for the financial products referred to in Article 9, paragraphs 1 to 4a, of Regulation (EU) 2019/2088 and Article 5, first paragraph, of Regulation (EU) 2020/852

Product name: RobecoSAM Smart Materials Equities Legal entity identifier: 213800HUVXY434VECO29

Sustainable investment objective

Does this financial product have a sustainable investment objective?	
• • X Yes	• No
It will make a minimum of sustainable investments with an environmental objective: 0% in economic activities that qualify as environmentally sustainable under the EU Taxonomy in economic activities that do not qualify as environmentally sustainable under the EU Taxonomy	It promotes Environmental/Social (E/S) characteristics and while it does not have as its objective a sustainable investment, it will have a minimum proportion of% of sustainable investments with an environmental objective in economic activities that qualify as environmentally sustainable under the EU Taxonomy with an environmental objective in economic activities that do not qualify as environmentally sustainable under the EU Taxonomy with a social objective
It will make a minimum of sustainable investments with a social objective: 0%	It promotes E/S characteristics, but will not make any sustainable investments



Sustainability indicators measure how the sustainable objectives of this financial product are attained.

What is the sustainable investment objective of this financial product?

The sustainable investments of the Sub-fund aim to help mitigate the resource scarcity challenge within industries while supporting economic growth. The sustainable investment objective is attained by mainly investing in companies that advance the following United Nations Sustainable Development Goals (SDGs): Decent work and economic growth (SDG 8), Industry, innovation and infrastructure (SDG 9), Sustainable cities and communities (SDG 11), and Responsible consumption and production (SDG 12) as well as Climate action (SDG 13).

A part of the investments made by the Sub-fund contribute to the environmental objective of Climate Mitigation under the Taxonomy regulation. The Sub-fund has a carbon-reduction objective and uses the Custom Bloomberg Climate Transition Benchmark to monitor the carbon profile of the Sub-fund.

January 2023 835 / 1075

What sustainability indicators are used to measure the attainment of the sustainable investment objective of this financial product?

The Sub-fund has the following sustainability indicators:

- The Sub-fund's weighted carbon footprint compared to the Custom Bloomberg Climate Transition Benchmark.
- 2. The number of companies with a positive or allowed neutral SDG score.
- 3. The % of investments in securities that are on Robeco's Exclusion list as result of the application of Robeco's Exclusion policy.
- The % of holdings that are in violation of the ILO standards, UNGPs, UNGC or OECD Guidelines for Multinational Enterprises.
- 5. The number of holdings and agenda items voted.

How do sustainable investments not cause significant harm to any environmental or social sustainable investment objective?

The sustainable investments do no significant harm to any environmental or social sustainable investment objective by considering a principal adverse impact and aligning with the OECD Guidelines for Multinational Enterprises and the UN Guiding Principles on Business and Human Rights. In addition, sustainable investments score positively on Robeco's SDG Framework, and therefore do not cause significant harm.

How have the indicators for adverse impacts on sustainability factors been taken into account?

A detailed description of the incorporation of principal adverse impacts is available via Robeco's Principal Adverse Impact Statement published on the Robeco website. In this statement, Robeco sets out its approach to identifying and prioritizing principal adverse impact, and how principal adverse impacts are considered as part of Robeco's investment due diligence process and procedures relating to research and analysis, exclusions and restrictions and/or voting and engagement. For sustainable investments, the PAI indicators have been taken into account by ensuring that the investments do no significant harm to any environmental or social objective. For this purpose, many PAI indicators are either directly or indirectly included in Robeco's SDG Framework to determine whether a company has significant impacts on the SDGs related to the PAI indicators.

How are the sustainable investments aligned with the OECD Guidelines for Multinational Enterprises and the UN Guiding Principles on Business and Human Rights?

The sustainable investments are aligned with the OECD Guidelines for Multinational Enterprises and the UN Guiding Principles on Business and Human Rights via both Robeco's Exclusion Policy and Robeco's SDG Framework

Does this financial product consider principal adverse impacts on sustainability factors?



Yes

The Sub-fund considers principal adverse impacts on sustainability factors as referred to in Annex I of the SFDR Delegated Act.

Pre-investment, Robeco's SDG Framework assesses companies' positive and negative contributions to the Sustainable Development Goals (SDGs). Robeco's SDG Framework directly and/or indirectly screens companies on many of the topics considered by the PAI indicators.

Post-investment, the following principal adverse impacts on sustainability factors are taken into account:

- Via the application of the voting policy, the following PAIs are considered:
- All indicators related to GHG emissions (PAI 1-6, Table 1)
- Indicators in related to social and employee matters (PAI 10-13, Table 1; PAI 5-8, Table 3)

Principal adverse impacts are the most significant negative impacts of investment decisions on sustainability factors relating to environmental, social and employee matters, respect for human rights, anticorruption and antibribery matters.

January 2023 836 / 1075

- o Via Robeco's entity engagement program, the following PAIs are considered:
- All indicators related to Climate and other environment-related indicators (PAI 1-9, Table 1)
- Violations of the UN Global Compact Principles and Organisation for Economic Cooperation and Development (OECD) Guidelines for Multinational Enterprises (PAI 10, Table 1). On an ongoing basis, the investment universe is scanned for controversial behavior in relation to the aforementioned principles and guidelines.
- In addition, based on a yearly review of Robeco's performance on all mandatory and selected voluntary indicators, holdings of the Sub-fund that cause adverse impact might be selected for engagement.

More information is available via Robeco's Principal Adverse Impact Statement, published on Robeco's website. The Sub-fund will periodically report how it has considered the principal adverse impacts of its investments in the Company's annual report, which will be made available each year on or before 30 April at the Sub-fund page highlighted in final section of this document.





What investment strategy does this financial product follow?

RobecoSAM Smart Materials Equities is an actively managed fund that invests globally in companies that provide innovative materials and process technologies. The selection of these stocks is based on fundamental analysis as described in the Investment policy strategy paragraph in Appendix I of this Prospectus. The strategy integrates sustainability indicators on a continuous basis as part of the stock selection process. Amongst others, the Sub-fund applies norms-based and activity-based exclusions, Robeco's good governance policy and considers Principal Adverse Impacts in the investment process.

If the Sub-Fund is granted with the French SRI label, the Sub-Fund will target a reduction factor of its ESG universe relative to its initial investment universe of at least 20% as a result of the applied sustainability elements.

What are the binding elements of the investment strategy used to select the investments to attain the sustainable investment objective?

The Sub-fund has the following binding elements:

- 1. The Sub-fund's weighted carbon footprint score is equal or better than that of the Custom Bloomberg Climate Transition Benchmark.
- 2. The Sub-fund is solely invested in companies that hold a positive or allowed neutral SDG score based on the internally developed SDG Framework.
- 3. The Sub-fund's portfolio complies with Robeco's Exclusion Policy (https://www.robeco.com/docm/docu-exclusion-policy.pdf) excluding investments in companies that are exposed to controversial behavior and controversial products. This means that the Subfund has 0% exposure to excluded securities, taking into account a grace period. Information with regards to the impact of the exclusions on the Sub-fund's universe can be found at https://www.robeco.com/docm/docu-exclusion-list.pdf.
- 4. The Sub-fund avoids investment in companies that are in breach of the ILO standards, UNGPs, UNGC or OECD Guidelines for Multinational Enterprises. Companies that breach the international norms will be excluded from the investment universe.
- All equity holdings have a granted right to vote and Robeco exerts that right by voting according to Robeco's Proxy Voting Policy, unless impediments occur (e.g. share blocking). Robeco's Proxy Voting Policy can be found at https://www.robeco.com/docm/docu-robeco-stewardship-policy.pdf.

What is the policy to assess good governance practices of the investee companies?

Robeco has a Good Governance policy to assess governance practices of companies. The policy describes how Robeco determines if and when a company does not follow good governance practices and is therefore excluded from the initial investment universe for Article 8 and 9 products.

The investment strategy guides investment decisions based on factors such as investment objectives and risk tolerance.


January 2023 837 / 1075

Robeco's Good Governance policy applies to the Sub-fund and tests on a set of governance criteria that reflect widely recognized industry- established norms and include topics as employee relations, management structure, tax compliance and remuneration. A link to the good governance test is made available in the final section of this document.

What is the asset allocation and the minimum share of sustainable investments?

The Sub-Fund plans to make a minimum of 90% sustainable investments, measured by positive scores or allowed neutrals, via Robeco's SDG Framework. The investments in the category non-sustainable, estimated between 0-10%, are mostly in cash and cash equivalents. The planned asset

allocation is monitored continuously, and evaluated on a yearly basis.



#1 Sustainable
covers sustainable
investments with
environmental or
social objectives.
#2 Not sustainable
includes
investments which
do not qualify as
sustainable
investments.

How does the use of derivatives attain the sustainable investment objective?

The Sub-fund does not make use of derivatives to attain the sustainable objective promoted by the financial product. The Sub-fund may make use of derivatives for hedging and liquidity management. This includes the usage of derivatives to manage currency and market exposures in a cost-effective manner. To that purpose exchange traded and over-the-counter derivatives linked to equity indices and currencies are permitted. In case the Sub-fund uses derivatives, the underlying shall comply with the investment policy. Where relevant, minimum environmental or social safeguards are taken into account.

To what minimum extent are sustainable investments with an environmental objective aligned with the EU Taxonomy?

The Sub-fund intends to contribute to the environmental objective of Climate Mitigation under the EU Taxonomy.

The Sub-fund commits to a minimum share of 0% of Taxonomy-aligned activities. The Sub-fund intends to increase the minimum share of Taxonomy aligned activities for the Sub-fund once data availability in relation to the EU Taxonomy improves and stabilises.

The Sub-fund will report on Taxonomy-aligned investment in the periodic disclosures. In the future, once data-availability in relation to the EU Taxonomy will improve, Robeco might consider setting a target based on turnover or CAPEX. Robeco currently relies on third-party data in relation to the EU Taxonomy, including data in relation to companies that do not disclose on the EU Taxonomy alignment of their activities. EU Taxonomy-alignment data is not yet subject to a review by third parties. The Sub-fund only makes investments in equity and therefore it does not have sovereign exposures. The expected level of alignment with and without sovereign bonds is the same.



Asset allocation describes the share of investments in specific assets.

Taxonomy-aligned activities are expressed as a share of:

- turnover
 reflecting the
 share of revenue
 from green
 activities of
 investee
 companies
- expenditure
 (CapEx) showing
 the green
 investments made
 by investee
 companies, e.g. for
 a transition to a
 green economy.
- operational expenditure (OpEx) reflecting green operational activities of investee companies.


Enabling activities directly enable


other activities to make a substantial contribution to an environmental objective. **Transitional** activities are activities for which low-carbon alternatives are not yet available ad among others have greenhouse gas emission levels corresponding to the best

performance.

January 2023 838 / 1075

The two graphs below show in green the minimum percentage of investments that are aligned with the EU Taxonomy. As there is no appropriate methodology to determine the Taxonomy-alignment of sovereign bonds*, the first graph shows the Taxonomy alignment in relation to all the investments of the financial product including sovereign bonds, while the second graph shows the Taxonomy alignment only in relation to the investments of the financial product other than sovereign bonds.





- * For the purpose of these graphs, 'sovereign bonds' consist of all sovereign exposures
 - What is the minimum share of investments in transitional and enabling activities?

0%.



What is the minimum share of sustainable investments with an environmental objective that are not aligned with the EU Taxonomy?

The Sub-fund intends to make sustainable investments, measured as positive scores via Robeco's SDG Framework. Among those could be investments with environmental objectives that do not qualify as Taxonomy-aligned. The environmental objectives of the Sub-fund are attained by investing in companies that score positively on SDG 12 (Responsible consumption and production), SDG 13 (Climate action), SDG 14 (Life below water), and SDG 15 (Life on land) in Robeco's SDG Framework. While the sum of sustainable investments with an environmental objective and socially sustainable investments always adds up to the Subfund's minimum proportion of 90% sustainable investments, we do not commit to a minimum share of sustainable investments with an environmental objective because the Sub-fund's investment strategy does not have a specific environmental investment objective. Therefore, the minimum share of sustainable investments with an environmental objective is 0%.



What is the minimum share of sustainable investments with a social objective?

The Sub-fund intends to make sustainable investments, measured as positive scores via Robeco's SDG Framework. Among those could be investments with social objectives. The social objectives of the Sub-fund are attained by investing in companies that score positively on SDG 1 (No poverty), SDG 2 (Zero hunger), SDG 3 (Good health and well-being), SDG 4 (Quality education), SDG 5 (Gender equality), SDG 6 (Clear water and sanitation), SDG 7 (Affordable and clean energy), SDG 8 (Decent work and economic growth), SDG 9 (Industry, innovation and infrastructure), SDG 10 (Reduced inequalities), SDG 11 (Sustainable cities and communities), SDG 16 (Peace, justice and strong institutions) and SDG 17 (Partnerships for the goals), in Robeco's SDG Framework. While the sum of socially sustainable investments and sustainable investments with an environmental objective always adds up to the Sub-fund's minimum proportion of 90% sustainable investments, we do not commit to a minimum share of socially sustainable investment objective. Therefore, the minimum share of socially sustainable investment objective. Therefore, the minimum share of socially sustainable investments is 0%.



What investments are included under "#2 Not sustainable", what is their purpose and are there any minimum environmental or social safeguards?

The type of instruments included under "#2 Not Sustainable" and their purpose are outlined in Annex I of this Prospectus under the header 'Financial instruments and investment restrictions'. Amongst others, the use of cash, cash equivalents and derivatives is included under "#2 Not Sustainable". The Sub-fund may make use of derivatives for hedging and liquidity management. This includes the usage

are environmentally sustainable investments that do not take into account the criteria for environmentally sustainable economic activities under the EU Taxonomy.

January 2023 839 / 1075

of derivatives to manage currency and market exposures in a cost-effective manner (in line with the investment policy). Where relevant, minimum environmental or social safeguards apply to the underlying securities.



Reference

sustainable

benchmarks are

indexes to measure

product attains the

whether the financial

investment objective.

Is a specific index designated as a reference benchmark to meet the sustainable investment objective?

The Sub-fund uses the Custom Bloomberg Climate Transition Benchmark to meet the carbon objective of the Sub-fund.

How does the reference benchmark take into account sustainability factors in a way that is continuously aligned with the sustainable investment objective?

The reference benchmark is designed in accordance with the requirements of point (d) of Article 13 (1) of the Benchmark Regulation and of the Commission Delegated Regulation (EU) 2020/1817.

The Sub-fund's exclusion criteria are similar to those of the reference index, and the Sub-fund's weighted carbon footprint score is equal to or better than the reference benchmark for the carbon objective of the Sub-fund.

How is the alignment of the investment strategy with the methodology of the index ensured on a continuous basis?

The methodology of the reference index follows rebalancing rules which ensure alignment with the investment strategy of the Sub-fund. Bloomberg applies Robeco defined criteria on a regular basis to exclude companies which do not comply with the thematic objective of the Sub-fund.

How does the designated index differ from a relevant broad market index?

The benchmark differs from a broad general market index in that the latter does not take into account in its methodology any criteria on the carbon reduction objective and carbon footprint of companies. In addition, the designated index is tailored towards the sector-specific focus of the Sub-fund.

Where can the methodology used for the calculation of the designated index be found?

The index methodology can be found at

https://www.bloomberg.com/professional/product/indices/bloomberg-esg-and-climate-indices/.



Where can I find more product specific information online?

- More product-specific information can be found on the website: https://www.robeco.com/en/funds/
- Robeco's PAI Statement can be accessed via the following link: https://www.robeco.com/docm/docu-robeco-principal-adverse-impact-statement.pdf
- Robeco's Good Governance test can be accessed via the following link: https://www.robeco.com/docm/docu-robeco-good-governance-policy.pdf

January 2023 840 / 1075

j) RobecoSAM Smart Mobility Equities

Sustainable investment means an investment in an economic activity that contributes to an environmental or social objective, provided that the investment does not significantly harm any environmental or social objective and that the investee companies follow good governance practices.

The EU Taxonomy is a classification system laid down in Regulation (EU) 2020/852, establishing a list of environmentally sustainable economic activities.

That Regulation does not include a list of socially sustainable economic activities. Sustainable investments with an environmental objective might be aligned with the Taxonomy or not.

Pre-contractual disclosure for the financial products referred to in Article 9, paragraphs 1 to 4a, of Regulation (EU) 2019/2088 and Article 5, first paragraph, of Regulation (EU) 2020/852

Product name: RobecoSAM Smart Mobility Equities Legal entity identifier: 21380025AXSQN7Y4RV82

Sustainable investment objective

Does this financial product have a sustainable investment objective?	
•• X Yes	• No
It will make a minimum of sustainable investments with an environmental objective: 0% in economic activities that qualify as environmentally sustainable under the EU Taxonomy in economic activities that do not qualify as environmentally sustainable under the EU Taxonomy	It promotes Environmental/Social (E/S) characteristics and while it does not have as its objective a sustainable investment, it will have a minimum proportion of% of sustainable investments with an environmental objective in economic activities that qualify as environmentally sustainable under the EU Taxonomy with an environmental objective in economic activities that do not qualify as environmentally sustainable under the EU Taxonomy with a social objective
It will make a minimum of sustainable investments with a social objective: 0%	It promotes E/S characteristics, but will not make any sustainable investments

Sustainability indicators measure how the sustainable objectives of this financial product are attained.

What is the sustainable investment objective of this financial product?

The sustainable investments of the Sub-fund aim to support the transformation and decarbonization of the global transportation sector. The sustainable investment objective is attained by mainly investing in companies that advance the following United Nations Sustainable Development Goals (SDGs): Affordable and clean energy goal (SDG 7), Decent work and economic growth (SDG 8), Industry, innovation and infrastructure (SDG 9), Sustainable cities and communities (SDG 11) and Climate action (SDG 13).

A part of the investments made by the Sub-fund contribute to the environmental objective of Climate Mitigation under the Taxonomy regulation. The Sub-fund has a carbon-reduction objective and uses the Custom Bloomberg Climate Transition Benchmark to monitor the carbon profile of the Sub-fund.

January 2023 841 / 1075

What sustainability indicators are used to measure the attainment of the sustainable investment objective of this financial product?

The Sub-fund has the following sustainability indicators:

- 1. The Sub-fund's weighted carbon footprint compared to the Custom Bloomberg Climate Transition Benchmark.
- 2. The number of companies with a positive or allowed neutral SDG score.
- 3. The % of investments in securities that are on Robeco's Exclusion list as result of the application of Robeco's Exclusion policy.
- 4. The % of holdings that are in violation of the ILO standards, UNGPs, UNGC or OECD Guidelines for Multinational Enterprises.
- The number of holdings and agenda items voted.

How do sustainable investments not cause significant harm to any environmental or social sustainable investment objective?

The sustainable investments do no significant harm to any environmental or social sustainable investment objective by considering a principal adverse impact and aligning with the OECD Guidelines for Multinational Enterprises and the UN Guiding Principles on Business and Human Rights. In addition, sustainable investments score positively on Robeco's SDG Framework, and therefore do not cause significant harm.

How have the indicators for adverse impacts on sustainability factors been taken into account?

A detailed description of the incorporation of principal adverse impacts is available via Robeco's Principal Adverse Impact Statement published on the Robeco website. In this statement, Robeco sets out its approach to identifying and prioritizing principal adverse impact, and how principal adverse impacts are considered as part of Robeco's investment due diligence process and procedures relating to research and analysis, exclusions and restrictions and/or voting and engagement. For sustainable investments, the PAI indicators have been taken into account by ensuring that the investments do no significant harm to any environmental or social objective. For this purpose, many PAI indicators are either directly or indirectly included in Robeco's SDG Framework to determine whether a company has significant impacts on the SDGs related to the PAI indicators.

How are the sustainable investments aligned with the OECD Guidelines for Multinational Enterprises and the UN Guiding Principles on Business and Human Rights?

The sustainable investments are aligned with the OECD Guidelines for Multinational Enterprises and the UN Guiding Principles on Business and Human Rights via both Robeco's Exclusion Policy and Robeco's SDG Framework.

Does this financial product consider principal adverse impacts on sustainability factors?



Yes

The Sub-fund considers principal adverse impacts on sustainability factors as referred to in Annex I of the SFDR Delegated Act.

Pre-investment, Robeco's SDG Framework assesses companies' positive and negative contributions to the Sustainable Development Goals (SDGs). Robeco's SDG Framework directly and/or indirectly screens companies on many of the topics considered by the PAI indicators.

Post-investment, the following principal adverse impacts on sustainability factors are taken into account:

- o Via the application of the voting policy, the following PAIs are considered:
- All indicators related to GHG emissions (PAI 1-6, Table 1)
- Indicators in related to social and employee matters (PAI 10-13, Table 1; PAI 5-8, Table 3)

Principal adverse impacts are the most significant negative impacts of investment decisions on sustainability factors relating to environmental, social and employee matters, respect for human rights, anticorruption and antibribery matters.

January 2023 842 / 1075

- o Via Robeco's entity engagement program, the following PAIs are considered:
- All indicators related to Climate and other environment-related indicators (PAI 1-9, Table 1)
- Violations of the UN Global Compact Principles and Organisation for Economic Cooperation and Development (OECD) Guidelines for Multinational Enterprises (PAI 10, Table 1). On an ongoing basis, the investment universe is scanned for controversial behavior in relation to the aforementioned principles and guidelines.
- In addition, based on a yearly review of Robeco's performance on all mandatory and selected voluntary indicators, holdings of the Sub-fund that cause adverse impact might be selected for engagement.

More information is available via Robeco's Principal Adverse Impact Statement, published on Robeco's website. The Sub-fund will periodically report how it has considered the principal adverse impacts of its investments in the Company's annual report, which will be made available each year on or before 30 April at the Sub-fund page highlighted in final section of this document.





What investment strategy does this financial product follow?

RobecoSAM Smart Mobility Equities is an actively managed fund that invests globally in companies benefiting from the electrification of transportation. The selection of these stocks is based on fundamental analysis as described in the Investment policy strategy paragraph in Appendix I of this Prospectus. The strategy integrates sustainability indicators on a continuous basis as part of the stock selection process. Amongst others, the Sub-fund applies norms-based and activity-based exclusions, Robeco's good governance policy and considers Principal Adverse Impacts in the investment process.

If the Sub-Fund is granted with the French SRI label, the Sub-Fund will target a reduction factor of its ESG universe relative to its initial investment universe of at least 20% as a result of the applied sustainability elements.

What are the binding elements of the investment strategy used to select the investments to attain the sustainable investment objective?

The Sub-fund has the following binding elements:

- 1. The Sub-fund's weighted carbon footprint score is equal or better than that of the Custom Bloomberg Climate Transition Benchmark.
- 2. The Sub-fund is solely invested in companies that hold a positive or allowed neutral SDG score based on the internally developed SDG Framework.
- 3. The Sub-fund's portfolio complies with Robeco's Exclusion Policy (https://www.robeco.com/docu-exclusion-policy.pdf) excluding investments in companies that are exposed to controversial behavior and controversial products. This means that the Subfund has 0% exposure to excluded securities, taking into account a grace period. Information with regards to the impact of the exclusions on the Sub-fund's universe can be found at https://www.robeco.com/docm/docu-exclusion-list.pdf.
- 4. The Sub-fund avoids investment in companies that are in breach of the ILO standards, UNGPs, UNGC or OECD Guidelines for Multinational Enterprises. Companies that breach the international norms will be excluded from the investment universe.
- 5. All equity holdings have a granted right to vote and Robeco exerts that right by voting according to Robeco's Proxy Voting Policy, unless impediments occur (e.g. share blocking). Robeco's Proxy Voting Policy can be found at https://www.robeco.com/docm/docu-robeco-stewardship-policy.pdf.
- What is the policy to assess good governance practices of the investee companies?

The investment strategy guides investment decisions based on factors such as investment objectives and risk tolerance.

January 2023 843 / 1075



Asset allocation describes the share of investments in specific assets.

Taxonomy-aligned activities are expressed as a share of:

- turnover
 reflecting the
 share of revenue
 from green
 activities of
 investee
 companies
- expenditure
 (CapEx) showing
 the green
 investments made
 by investee
 companies, e.g. for
 a transition to a
 green economy.
- operational expenditure (OpEx) reflecting green operational activities of investee companies.

directly enable other activities to make a substantial contribution to an environmental objective.

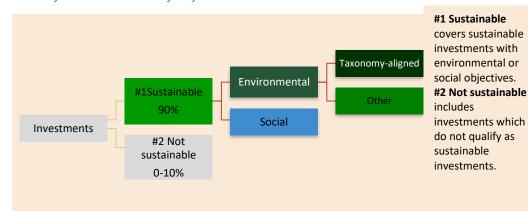
Enabling activities

Transitional activities are activities for which low-carbon alternatives are not yet available ad among others have greenhouse gas emission levels corresponding to the best performance.

Robeco has a Good Governance policy to assess governance practices of companies. The policy describes how Robeco determines if and when a company does not follow good governance practices and is therefore excluded from the initial investment universe for Article 8 and 9 products. Robeco's Good Governance policy applies to the Sub-fund and tests on a set of governance criteria that reflect widely recognized industry- established norms and include topics as employee relations, management structure, tax compliance and remuneration. A link to the good governance test is made available in the final section of this document.

What is the asset allocation and the minimum share of sustainable investments?

The Sub-Fund plans to make a minimum of 90% sustainable investments, measured by positive scores or allowed neutrals, via Robeco's SDG Framework. The investments in the category non-sustainable, estimated between 0-10%, are mostly in cash and cash equivalents. The planned asset allocation is monitored continuously, and evaluated on a yearly basis.



How does the use of derivatives attain the sustainable investment objective?

The Sub-fund does not make use of derivatives to attain the sustainable objective promoted by the financial product. The Sub-fund may make use of derivatives for hedging and liquidity management. This includes the usage of derivatives to manage currency and market exposures in a cost-effective manner. To that purpose exchange traded and over-the-counter derivatives linked to equity indices and currencies are permitted. In case the Sub-fund uses derivatives, the underlying shall comply with the investment policy. Where relevant, minimum environmental or social safeguards are taken into account.



To what minimum extent are sustainable investments with an environmental objective aligned with the EU Taxonomy?


The Sub-fund intends to contribute to the environmental objective of Climate Mitigation under the EU Taxonomy.


The Sub-fund commits to a minimum share of 0% of Taxonomy-aligned activities. The Sub-fund intends to increase the minimum share of Taxonomy aligned activities for the Sub-fund once data availability in relation to the EU Taxonomy improves and stabilises.

The Sub-fund will report on Taxonomy-aligned investment in the periodic disclosures. In the future, once data-availability in relation to the EU Taxonomy will improve, Robeco might consider setting a target based on turnover or CAPEX. Robeco currently relies on third-party data in relation to the EU Taxonomy, including data in relation to companies that do not disclose on the EU Taxonomy alignment of their activities. EU Taxonomy-alignment data is not yet subject to a review by third parties. The Sub-fund only makes investments in equity and therefore it does not have sovereign exposures. The expected level of alignment with and without sovereign bonds is the same.

January 2023 844 / 1075

The two graphs below show in green the minimum percentage of investments that are aligned with the EU Taxonomy. As there is no appropriate methodology to determine the Taxonomy-alignment of sovereign bonds*, the first graph shows the Taxonomy alignment in relation to all the investments of the financial product including sovereign bonds, while the second graph shows the Taxonomy alignment only in relation to the investments of the financial product other than sovereign bonds.





- * For the purpose of these graphs, 'sovereign bonds' consist of all sovereign exposures
 - What is the minimum share of investments in transitional and enabling activities?
 0%.

74

What is the minimum share of sustainable investments with an environmental objective that are not aligned with the EU Taxonomy?

The Sub-fund intends to make sustainable investments, measured as positive scores via Robeco's SDG Framework. Among those could be investments with environmental objectives that do not qualify as Taxonomy-aligned. The environmental objectives of the Sub-fund are attained by investing in companies that score positively on SDG 12 (Responsible consumption and production), SDG 13 (Climate action), SDG 14 (Life below water), and SDG 15 (Life on land) in Robeco's SDG Framework. While the sum of sustainable investments with an environmental objective and socially sustainable investments always adds up to the Subfund's minimum proportion of 90% sustainable investments, we do not commit to a minimum share of sustainable investments with an environmental objective because the Sub-fund's investment strategy does not have a specific environmental investment objective. Therefore, the minimum share of sustainable investments with an environmental objective is 0%.



What is the minimum share of sustainable investments with a social objective?

The Sub-fund intends to make sustainable investments, measured as positive scores via Robeco's SDG Framework. Among those could be investments with social objectives. The social objectives of the Sub-fund are attained by investing in companies that score positively on SDG 1 (No poverty), SDG 2 (Zero hunger), SDG 3 (Good health and well-being), SDG 4 (Quality education), SDG 5 (Gender equality), SDG 6 (Clear water and sanitation), SDG 7 (Affordable and clean energy), SDG 8 (Decent work and economic growth), SDG 9 (Industry, innovation and infrastructure), SDG 10 (Reduced inequalities), SDG 11 (Sustainable cities and communities), SDG 16 (Peace, justice and strong institutions) and SDG 17 (Partnerships for the goals), in Robeco's SDG Framework. While the sum of socially sustainable investments and sustainable investments with an environmental objective always adds up to the Sub-fund's minimum proportion of 90% sustainable investments, we do not commit to a minimum share of socially sustainable investment objective. Therefore, the minimum share of socially sustainable investment objective. Therefore, the minimum share of socially sustainable investment objective. Therefore, the minimum share of socially sustainable investments is 0%.



What investments are included under "#2 Not sustainable", what is their purpose and are there any minimum environmental or social safeguards?

are environmentally sustainable investments that do not take into account the criteria for environmentally sustainable economic activities under the EU Taxonomy.

January 2023 845 / 1075

The type of instruments included under "#2 Not Sustainable" and their purpose are outlined in Annex I of this Prospectus under the header 'Financial instruments and investment restrictions'. Amongst others, the use of cash, cash equivalents and derivatives is included under "#2 Not Sustainable". The Sub-fund may make use of derivatives for hedging and liquidity management. This includes the usage of derivatives to manage currency and market exposures in a cost-effective manner (in line with the investment policy). Where relevant, minimum environmental or social safeguards apply to the underlying securities.



Reference

benchmarks are

indexes to measure

product attains the sustainable

whether the financial

investment objective.

Is a specific index designated as a reference benchmark to meet the sustainable investment objective?

The Sub-fund uses the Custom Bloomberg Climate Transition Benchmark to meet the carbon objective of the Sub-fund.

How does the reference benchmark take into account sustainability factors in a way that is continuously aligned with the sustainable investment objective?

The reference benchmark is designed in accordance with the requirements of point (d) of Article 13 (1) of the Benchmark Regulation and of the Commission Delegated Regulation (EU) 2020/1817.

The Sub-fund's exclusion criteria are similar to those of the reference index, and the Sub-fund's weighted carbon footprint score is equal to or better than the reference benchmark for the carbon objective of the Sub-fund.

How is the alignment of the investment strategy with the methodology of the index ensured on a continuous basis?

The methodology of the reference index follows rebalancing rules which ensure alignment with the investment strategy of the Sub-fund. Bloomberg applies Robeco defined criteria on a regular basis to exclude companies which do not comply with the thematic objective of the Sub-fund.

How does the designated index differ from a relevant broad market index?

The benchmark differs from a broad general market index in that the latter does not take into account in its methodology any criteria on the carbon reduction objective and carbon footprint of companies. In addition, the designated index is tailored towards the sector-specific focus of the Sub-fund.

Where can the methodology used for the calculation of the designated index be found?

The index methodology can be found at

https://www.bloomberg.com/professional/product/indices/bloomberg-esg-and-climate-indices/.



Where can I find more product specific information online?

- More product-specific information can be found on the website: https://www.robeco.com/en/funds/
- Robeco's PAI Statement can be accessed via the following link: https://www.robeco.com/docm/docu-robeco-principal-adverse-impact-statement.pdf
- Robeco's Good Governance test can be accessed via the following link: https://www.robeco.com/docm/docu-robeco-good-governance-policy.pdf

January 2023 846 / 1075

k) RobecoSAM Sustainable Healthy Living Equities

Sustainable
investment means
an investment in an
economic activity
that contributes to
an environmental or
social objective,
provided that the
investment does not
significantly harm
any environmental or
social objective and
that the investee
companies follow

The EU Taxonomy is a classification system laid down in Regulation (EU) 2020/852, establishing a list of environmentally sustainable economic activities.

good governance practices.

That Regulation does not include a list of socially sustainable economic activities. Sustainable investments with an environmental objective might be aligned with the Taxonomy or not.

Pre-contractual disclosure for the financial products referred to in Article 9, paragraphs 1 to 4a, of Regulation (EU) 2019/2088 and Article 5, first paragraph, of Regulation (EU) 2020/852

Product name: RobecoSAM Sustainable Healthy Living Equities

Legal entity identifier: 213800KMESITUG55WI14

Sustainable investment objective

Does this financial product have a sustainable investment objective?	
•• X Yes	• No
It will make a minimum of sustainable investments with an environmental objective: 0% in economic activities that qualify as environmentally sustainable under the EU Taxonomy in economic activities that do not qualify as environmentally sustainable under the EU Taxonomy	It promotes Environmental/Social (E/S) characteristics and while it does not have as its objective a sustainable investment, it will have a minimum proportion of% of sustainable investments with an environmental objective in economic activities that qualify as environmentally sustainable under the EU Taxonomy with an environmental objective in economic activities that do not qualify as environmentally sustainable under the EU Taxonomy with a social objective
It will make a minimum of sustainable investments with a social objective: 90%	It promotes E/S characteristics, but will not make any sustainable investments

Sustainability indicators measure how the sustainable objectives of this financial product are attained.

What is the sustainable investment objective of this financial product?

The sustainable investments aim to contribute to the Sustainable Development Goals, promoting good health and well-being and contribute to an efficient healthcare system.

Therefore the financial product does not take into account the EU criteria for environmentally sustainable economic activities. The Sub-fund does make sustainable investments with a social objective. There is no reference benchmark designated for the purpose of attaining the sustainable investment objective.

What sustainability indicators are used to measure the attainment of the sustainable investment objective of this financial product?

The Sub-fund has the following sustainability indicators:

1. The number of companies with a positive or allowed neutral SDG score.

January 2023 847 / 1075

- 2. The % of investments in securities that are on Robeco's Exclusion list as result of the application of Robeco's Exclusion policy.
- 3. The % of holdings that are in violation of the ILO standards, UNGPs, UNGC or OECD Guidelines for Multinational Enterprises.
- 4. The number of holdings and agenda items voted.

How do sustainable investments not cause significant harm to any environmental or social sustainable investment objective?

The sustainable investments do no significant harm to any environmental or social sustainable investment objective by considering a principal adverse impact and aligning with the OECD Guidelines for Multinational Enterprises and the UN Guiding Principles on Business and Human Rights. In addition, sustainable investments score positively on Robeco's SDG Framework, and therefore do not cause significant harm.

How have the indicators for adverse impacts on sustainability factors been taken into account?

A detailed description of the incorporation of principal adverse impacts is available via Robeco's Principal Adverse Impact Statement published on the Robeco website. In this statement, Robeco sets out its approach to identifying and prioritizing principal adverse impact, and how principal adverse impacts are considered as part of Robeco's investment due diligence process and procedures relating to research and analysis, exclusions and restrictions and/or voting and engagement. For sustainable investments, the PAI indicators have been taken into account by ensuring that the investments do no significant harm to any environmental or social objective. For this purpose, many PAI indicators are either directly or indirectly included in Robeco's SDG Framework to determine whether a company has significant impacts on the SDGs related to the PAI indicators.

How are the sustainable investments aligned with the OECD Guidelines for Multinational Enterprises and the UN Guiding Principles on Business and Human Rights?

The sustainable investments are aligned with the OECD Guidelines for Multinational Enterprises and the UN Guiding Principles on Business and Human Rights via both Robeco's Exclusion Policy and Robeco's SDG Framework.



Does this financial product consider principal adverse impacts on sustainability factors?



Yes

The Sub-fund considers principal adverse impacts on sustainability factors as referred to in Annex I of the SFDR Delegated Act.

Pre-investment, Robeco's SDG Framework assesses companies' positive and negative contributions to the Sustainable Development Goals (SDGs). Robeco's SDG Framework directly and/or indirectly screens companies on many of the topics considered by the PAI indicators.

Post-investment, the following principal adverse impacts on sustainability factors are taken into account:

- o Via the application of the voting policy, the following PAIs are considered:
- All indicators related to GHG emissions (PAI 1-6, Table 1)
- Indicators in related to social and employee matters (PAI 10-13, Table 1; PAI 5-8, Table 3)
- o Via Robeco's entity engagement program, the following PAIs are considered:
- All indicators related to Climate and other environment-related indicators (PAI 1-9, Table 1)
- Violations of the UN Global Compact Principles and Organisation for Economic Cooperation and Development (OECD) Guidelines for Multinational Enterprises (PAI 10, Table 1). On an ongoing basis, the investment universe is scanned for controversial behavior in relation to the aforementioned principles and guidelines.

Principal adverse impacts are the most significant negative impacts of investment decisions on sustainability factors relating to environmental, social and employee matters, respect for human rights, anticorruption and antibribery matters.

January 2023 848 / 1075

- In addition, based on a yearly review of Robeco's performance on all mandatory and selected voluntary indicators, holdings of the Sub-fund that cause adverse impact might be selected for engagement.

More information is available via Robeco's Principal Adverse Impact Statement, published on Robeco's website. The Sub-fund will periodically report how it has considered the principal adverse impacts of its investments in the Company's annual report, which will be made available each year on or before 30 April at the Sub-fund page highlighted in final section of this document.





The investment strategy guides investment decisions based on factors such as investment objectives and risk tolerance.

What investment strategy does this financial product follow?

RobecoSAM Sustainable Healthy Living Equities is an actively managed fund that invests globally in companies that promote good health and well-being and contribute to an efficient healthcare system. The selection of these stocks is based on fundamental analysis as described in the Investment policy strategy paragraph in Appendix I of this Prospectus. The strategy integrates sustainability indicators on a continuous basis as part of the stock selection process. Amongst others, the Sub-fund applies norms-based and activity-based exclusions, Robeco's good governance policy and considers Principal Adverse Impacts in the investment process. If the Sub-Fund is granted with the French SRI label, the Sub-Fund will target a reduction factor of its ESG universe relative to its initial investment universe of at least 20% as a result of the applied sustainability elements.

What are the binding elements of the investment strategy used to select the investments to attain the sustainable investment objective?

The Sub-fund has the following binding elements:

- 1. The Sub-fund is solely invested in companies that hold a positive or allowed neutral SDG score based on the internally developed SDG Framework.
- 2. The Sub-fund's portfolio complies with Robeco's Exclusion Policy (https://www.robeco.com/docm/docu-exclusion-policy.pdf) excluding investments in companies that are exposed to controversial behavior and controversial products. This means that the Subfund has 0% exposure to excluded securities, taking into account a grace period. Information with regards to the impact of the exclusions on the Sub-fund's universe can be found at https://www.robeco.com/docm/docu-exclusion-list.pdf.
- 3. The Sub-fund avoids investment in companies that are in breach of the ILO standards, UNGPs, UNGC or OECD Guidelines for Multinational Enterprises. Companies that breach the international norms will be excluded from the investment universe.
- All equity holdings have a granted right to vote and Robeco exerts that right by voting according to Robeco's Proxy Voting Policy, unless impediments occur (e.g. share blocking). Robeco's Proxy Voting Policy can be found at https://www.robeco.com/docm/docu-robeco-stewardship-policy.pdf.

What is the policy to assess good governance practices of the investee companies?

Robeco has a Good Governance policy to assess governance practices of companies. The policy describes how Robeco determines if and when a company does not follow good governance practices and is therefore excluded from the initial investment universe for Article 8 and 9 products. Robeco's Good Governance policy applies to the Sub-fund and tests on a set of governance criteria that reflect widely recognized industry- established norms and include topics as employee relations, management structure, tax compliance and remuneration. A link to the good governance test is made available in the final section of this document.

January 2023 849 / 1075



Asset allocation describes the share of investments in specific assets.

Taxonomy-aligned activities are expressed as a share of:

- turnover
 reflecting the
 share of revenue
 from green
 activities of
 investee
 companies
- capital
 expenditure
 (CapEx) showing
 the green
 investments made
 by investee
 companies, e.g. for
 a transition to a
 green economy.
- operational expenditure (OpEx) reflecting green operational activities of investee companies.

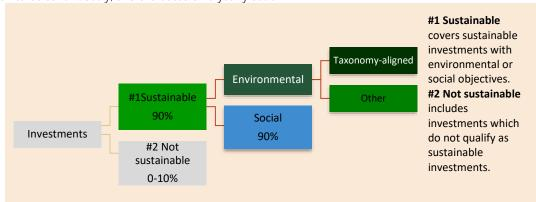
Enabling activities directly enable

other activities to make a substantial contribution to an environmental objective. **Transitional** activities are activities for which low-carbon alternatives are not yet available ad among others have greenhouse gas emission levels corresponding to the best

performance.

What is the asset allocation and the minimum share of sustainable investments?

The Sub-Fund plans to make a minimum of 90% sustainable investments, measured by positive scores or allowed neutrals, via Robeco's SDG Framework. The investments in the category non-sustainable, estimated between 0-10%, are mostly in cash and cash equivalents. The planned asset allocation is monitored continuously, and evaluated on a yearly basis.



How does the use of derivatives attain the sustainable investment objective?


The Sub-fund does not make use of derivatives to attain the sustainable objective promoted by the financial product. The Sub-fund may make use of derivatives for hedging and liquidity management. This includes the usage of derivatives to manage currency and market exposures in a cost-effective manner. To that purpose exchange traded and over-the-counter derivatives linked to equity indices and currencies are permitted. In case the Sub-fund uses derivatives, the underlying shall comply with the investment policy. Where relevant, minimum environmental or social safeguards are taken into account.




To what minimum extent are sustainable investments with an environmental objective aligned with the EU Taxonomy?

0%. The Sub-fund does not intend to make Taxonomy-aligned investments. It cannot be excluded that among the Sub-fund's holdings certain investments are Taxonomy aligned. The Sub-fund will report on Taxonomy-aligned investment in the periodic disclosures. In the future, once data-availability in relation to the EU Taxonomy will improve, Robeco might consider setting a target based on turnover or CAPEX. Robeco currently relies on third-party data, including data in relation to companies that do not disclose on the EU Taxonomy alignment of their activities. EU Taxonomy-alignment data is not yet subject to a review by third parties. The Sub-fund only makes investments in equity and therefore it does not have sovereign exposures. The expected level of alignment with and without sovereign bonds is the same.

The two graphs below show in green the minimum percentage of investments that are aligned with the EU Taxonomy. As there is no appropriate methodology to determine the Taxonomy-alignment of sovereign bonds*, the first graph shows the Taxonomy alignment in relation to all the investments of the financial product including sovereign bonds, while the second graph shows the Taxonomy alignment only in relation to the investments of the financial product other than sovereign bonds.





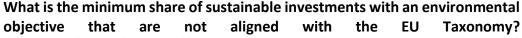
* For the purpose of these graphs, 'sovereign bonds' consist of all sovereign exposures

January 2023 850 / 1075

are environmentally sustainable investments that do not take into account the criteria for environmentally sustainable economic activities under the EU Taxonomy.

What is the minimum share of investments in transitional and enabling activities?

0%.



The Sub-fund intends to make sustainable investments, measured as positive scores via Robeco's SDG Framework. Among those could be investments with environmental objectives that do not qualify as Taxonomy-aligned. The environmental objectives of the Sub-fund are attained by investing in companies that score positively on SDG 12 (Responsible consumption and production), SDG 13 (Climate action), SDG 14 (Life below water), and SDG 15 (Life on land) in Robeco's SDG Framework. While the sum of sustainable investments with an environmental objective and socially sustainable investments always adds up to the Subfund's minimum proportion of 90% sustainable investments, we do not commit to a minimum share of sustainable investments with an environmental objective because the Sub-fund's investment strategy does not have a specific environmental investment objective. Therefore, the minimum share of sustainable investments with an environmental objective is 0%.



What is the minimum share of sustainable investments with a social objective?

The Sub-fund intends to make sustainable investments, measured as positive scores via Robeco's SDG Framework. Among those could be investments with social objectives. The social objectives of the Sub-fund are attained by investing in companies that score positively on SDG 1 (No poverty), SDG 2 (Zero hunger), SDG 3 (Good health and well-being), SDG 4 (Quality education), SDG 5 (Gender equality), SDG 6 (Clear water and sanitation), SDG 7 (Affordable and clean energy), SDG 8 (Decent work and economic growth), SDG 9 (Industry, innovation and infrastructure), SDG 10 (Reduced inequalities), SDG 11 (Sustainable cities and communities), SDG 16 (Peace, justice and strong institutions) and SDG 17 (Partnerships for the goals), in Robeco's SDG Framework. The minimum share of socially sustainable investments is 90%.



What investments are included under "#2 Not sustainable", what is their purpose and are there any minimum environmental or social safeguards?

The type of instruments included under "#2 Not Sustainable" and their purpose are outlined in Annex I of this Prospectus under the header 'Financial instruments and investment restrictions'. Amongst others, the use of cash, cash equivalents and derivatives is included under "#2 Not Sustainable". The Sub-fund may make use of derivatives for hedging and liquidity management. This includes the usage of derivatives to manage currency and market exposures in a cost-effective manner (in line with the investment policy). Where relevant, minimum environmental or social safeguards apply to the underlying securities.



Is a specific index designated as a reference benchmark to meet the sustainable investment objective?

Not applicable

How does the reference benchmark take into account sustainability factors in a way that is continuously aligned with the sustainable investment objective?

Not applicable

How is the alignment of the investment strategy with the methodology of the index ensured on a continuous basis?

Not applicable

How does the designated index differ from a relevant broad market index?

Not applicable

Reference benchmarks are indexes to measure whether the financial product attains the sustainable investment objective.

January 2023 851 / 1075

Where can the methodology used for the calculation of the designated index be found?

Not applicable



Where can I find more product specific information online?

- More product-specific information can be found on the website: https://www.robeco.com/en/funds/
- o Robeco's PAI Statement can be accessed via the following link: https://www.robeco.com/docm/docu-robeco-principal-adverse-impact-statement.pdf
- o Robeco's Good Governance test can be accessed via the following link: https://www.robeco.com/docm/docu-robeco-good-governance-policy.pdf

January 2023 852 / 1075

I) RobecoSAM Sustainable Water Equities

Sustainable
investment means
an investment in an
economic activity
that contributes to
an environmental or
social objective,
provided that the
investment does not
significantly harm
any environmental or
social objective and
that the investee
companies follow

The EU Taxonomy is a classification system laid down in Regulation (EU) 2020/852, establishing a list of environmentally sustainable economic activities.

good governance practices.

That Regulation does not include a list of socially sustainable economic activities. Sustainable investments with an environmental objective might be aligned with the Taxonomy or not.

Pre-contractual disclosure for the financial products referred to in Article 9, paragraphs 1 to 4a, of Regulation (EU) 2019/2088 and Article 5, first paragraph, of Regulation (EU) 2020/852

Product name: RobecoSAM Sustainable Water Equities

Legal entity identifier: 2138006TSIFH5ZD97319

Sustainable investment objective

Does this financial product have a sustainable investment objective?	
•• X Yes	• No
It will make a minimum of sustainable investments with an environmental objective: 0% in economic activities that qualify as environmentally sustainable under the EU Taxonomy in economic activities that do not qualify as environmentally sustainable under the EU Taxonomy	It promotes Environmental/Social (E/S) characteristics and while it does not have as its objective a sustainable investment, it will have a minimum proportion of% of sustainable investments with an environmental objective in economic activities that qualify as environmentally sustainable under the EU Taxonomy with an environmental objective in economic activities that do not qualify as environmentally sustainable under the EU Taxonomy with a social objective
It will make a minimum of sustainable investments with a social objective: 0%	It promotes E/S characteristics, but will not make any sustainable investments

Sustainability indicators measure how the sustainable objectives of this financial product are attained.

What is the sustainable investment objective of this financial product?

The sustainable investments of the Sub-fund aim to help mitigate the global challenges related to scarcity, quality, and allocation of water. The sustainable investment objective is attained by mainly investing in companies that advance the following United Nations Sustainable Development Goals (SDGs): Good health and well-being (SDG 3), Clean water and sanitation (SDG 6), Industry, innovation and infrastructure (SDG 9), Sustainable cities and communities (SDG 11), Responsible consumption and production (SDG 12), and Life below water (SDG 14).

A part of the investments made by the Sub-fund contribute to the following environmental objectives of the Taxonomy regulation:

- Sustainable use and protection of water and marine resources
- Pollution prevention and control

January 2023 853 / 1075

There is no reference benchmark designated for the purpose of attaining the sustainable objectives promoted by the Sub-fund.

What sustainability indicators are used to measure the attainment of the sustainable investment objective of this financial product?

The Sub-fund has the following sustainability indicators:

- 1. The number of companies with a positive or allowed neutral SDG score.
- 2. The % of investments in securities that are on Robeco's Exclusion list as result of the application of Robeco's Exclusion policy.
- 3. The % of holdings that are in violation of the ILO standards, UNGPs, UNGC or OECD Guidelines for Multinational Enterprises.
- 4. The number of holdings and agenda items voted.

How do sustainable investments not cause significant harm to any environmental or social sustainable investment objective?

The sustainable investments do no significant harm to any environmental or social sustainable investment objective by considering a principal adverse impact and aligning with the OECD Guidelines for Multinational Enterprises and the UN Guiding Principles on Business and Human Rights. In addition, sustainable investments score positively on Robeco's SDG Framework, and therefore do not cause significant harm.

— How have the indicators for adverse impacts on sustainability factors been taken into account?

A detailed description of the incorporation of principal adverse impacts is available via Robeco's Principal Adverse Impact Statement published on the Robeco website. In this statement, Robeco sets out its approach to identifying and prioritizing principal adverse impact, and how principal adverse impacts are considered as part of Robeco's investment due diligence process and procedures relating to research and analysis, exclusions and restrictions and/or voting and engagement. For sustainable investments, the PAI indicators have been taken into account by ensuring that the investments do no significant harm to any environmental or social objective. For this purpose, many PAI indicators are either directly or indirectly included in Robeco's SDG Framework to determine whether a company has significant impacts on the SDGs related to the PAI indicators.

How are the sustainable investments aligned with the OECD Guidelines for Multinational Enterprises and the UN Guiding Principles on Business and Human Rights?

The sustainable investments are aligned with the OECD Guidelines for Multinational Enterprises and the UN Guiding Principles on Business and Human Rights via both Robeco's Exclusion Policy and Robeco's SDG Framework.



Does this financial product consider principal adverse impacts on sustainability factors?



Yes

The Sub-fund considers principal adverse impacts on sustainability factors as referred to in Annex I of the SFDR Delegated Act.

Pre-investment, Robeco's SDG Framework assesses companies' positive and negative contributions to the Sustainable Development Goals (SDGs). Robeco's SDG Framework directly and/or indirectly screens companies on many of the topics considered by the PAI indicators.

Post-investment, the following principal adverse impacts on sustainability factors are taken into account:

- o Via the application of the voting policy, the following PAIs are considered:
- All indicators related to GHG emissions (PAI 1-6, Table 1)
- Indicators in related to social and employee matters (PAI 10-13, Table 1; PAI 5-8, Table 3)
- o Via Robeco's entity engagement program, the following PAIs are considered:
- All indicators related to Climate and other environment-related indicators (PAI 1-9, Table 1)

Principal adverse impacts are the most significant negative impacts of investment decisions on sustainability factors relating to environmental, social and employee matters, respect for human rights, anticorruption and antibribery matters.

January 2023 854 / 1075

- Violations of the UN Global Compact Principles and Organisation for Economic Cooperation and Development (OECD) Guidelines for Multinational Enterprises (PAI 10, Table 1). On an ongoing basis, the investment universe is scanned for controversial behavior in relation to the aforementioned principles and guidelines.
- In addition, based on a yearly review of Robeco's performance on all mandatory and selected voluntary indicators, holdings of the Sub-fund that cause adverse impact might be selected for engagement.

More information is available via Robeco's Principal Adverse Impact Statement, published on Robeco's website. The Sub-fund will periodically report how it has considered the principal adverse impacts of its investments in the Company's annual report, which will be made available each year on or before 30 April at the Sub-fund page highlighted in final section of this document.





What investment strategy does this financial product follow?

RobecoSAM Sustainable Water Equities is an actively managed fund that invests globally in companies offering products and services across the water value chain. The selection of these stocks is based on fundamental analysis as described in the Investment policy strategy paragraph in Appendix I of this Prospectus. The strategy integrates sustainability indicators on a continuous basis as part of the stock selection process. Amongst others, the Sub-fund applies norms-based and activity-based exclusions, Robeco's good governance policy and considers Principal Adverse Impacts in the investment process.

If the Sub-Fund is granted with the French SRI label, the Sub-Fund will target a reduction factor of its ESG universe relative to its initial investment universe of at least 20% as a result of the applied sustainability elements.

What are the binding elements of the investment strategy used to select the investments to attain the sustainable investment objective?

The Sub-fund has the following binding elements:

- 1. The Sub-fund is solely invested in companies that hold a positive or allowed neutral SDG score based on the internally developed SDG Framework.
- 2. The Sub-fund's portfolio complies with Robeco's Exclusion Policy (https://www.robeco.com/docm/docu-exclusion-policy.pdf) excluding investments in companies that are exposed to controversial behavior and controversial products. This means that the Subfund has 0% exposure to excluded securities, taking into account a grace period. Information with regards to the impact of the exclusions on the Sub-fund's universe can be found at https://www.robeco.com/docm/docu-exclusion-list.pdf.
- 3. The Sub-fund avoids investment in companies that are in breach of the ILO standards, UNGPs, UNGC or OECD Guidelines for Multinational Enterprises. Companies that breach the international norms will be excluded from the investment universe.
- All equity holdings have a granted right to vote and Robeco exerts that right by voting according to Robeco's Proxy Voting Policy, unless impediments occur (e.g. share blocking). Robeco's Proxy Voting Policy can be found at https://www.robeco.com/docm/docu-robeco-stewardship-policy.pdf.

What is the policy to assess good governance practices of the investee companies?

Robeco has a Good Governance policy to assess governance practices of companies. The policy describes how Robeco determines if and when a company does not follow good governance practices and is therefore excluded from the initial investment universe for Article 8 and 9 products. Robeco's Good Governance policy applies to the Sub-fund and tests on a set of governance criteria that reflect widely recognized industry- established norms and include topics as employee relations,

The investment strategy guides investment decisions based on factors such as investment objectives and risk tolerance.

January 2023 855 / 1075

management structure, tax compliance and remuneration. A link to the good governance test is made available in the final section of this document.



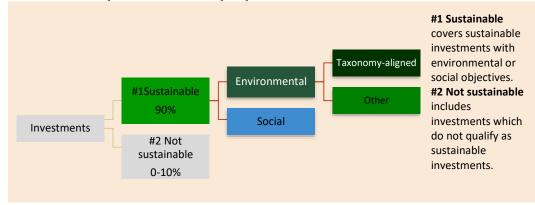
Asset allocation describes the share of investments in specific assets.

Taxonomy-aligned activities are expressed as a share of:

- reflecting the share of revenue from green activities of investee companies
- capital
 expenditure
 (CapEx) showing
 the green
 investments made
 by investee
 companies, e.g. for
 a transition to a
 green economy.
- operational expenditure (OpEx) reflecting green operational activities of investee companies.

What is the asset allocation and the minimum share of sustainable investments?

The Sub-Fund plans to make a minimum of 90% sustainable investments, measured by positive scores or allowed neutrals, via Robeco's SDG Framework. The investments in the category non-sustainable, estimated between 0-10%, are mostly in cash and cash equivalents. The planned asset allocation is monitored continuously, and evaluated on a yearly basis.



How does the use of derivatives attain the sustainable investment objective?

The Sub-fund does not make use of derivatives to attain the sustainable objective promoted by the financial product. The Sub-fund may make use of derivatives for hedging and liquidity management. This includes the usage of derivatives to manage currency and market exposures in a cost-effective manner. To that purpose exchange traded and over-the-counter derivatives linked to equity indices and currencies are permitted. In case the Sub-fund uses derivatives, the underlying shall comply with the investment policy. Where relevant, minimum environmental or social safeguards are taken into account.



To what minimum extent are sustainable investments with an environmental objective aligned with the EU Taxonomy?

The Sub-fund intends to contribute to the following environmental objectives of the EU Taxonomy Regulation:

- Sustainable use and protection of water and marine resources
- Pollution prevention and control

The Sub-fund commits to a minimum share of 0% of Taxonomy-aligned activities. The Sub-fund intends to increase the minimum share of Taxonomy aligned activities for the Sub-fund once data availability in relation to the EU Taxonomy improves and stabilises.

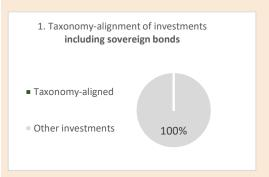
The Sub-fund will report on Taxonomy-aligned investment in the periodic disclosures. In the future, once data-availability in relation to the EU Taxonomy will improve, Robeco might consider setting a target based on turnover or CAPEX. Robeco currently relies on third-party data in relation to the EU Taxonomy, including data in relation to companies that do not disclose on the EU Taxonomy alignment of their activities. EU Taxonomy-alignment data is not yet subject to a review by third parties. The Sub-fund only makes investments in equity and therefore it does not have sovereign exposures. The expected level of alignment with and without sovereign bonds is the same.


January 2023 856 / 1075

Enabling activities directly enable other activities to make a substantial contribution to an environmental objective. **Transitional** activities are activities for which low-carbon alternatives are not yet available ad among others have greenhouse gas emission levels corresponding to the best performance.

are
environmentally
sustainable
investments that
do not take into
account the
criteria for
environmentally
sustainable
economic activities
under the EU
Taxonomy.

The two graphs below show in green the minimum percentage of investments that are aligned with the EU Taxonomy. As there is no appropriate methodology to determine the Taxonomy-alignment of sovereign bonds*, the first graph shows the Taxonomy alignment in relation to all the investments of the financial product including sovereign bonds, while the second graph shows the Taxonomy alignment only in relation to the investments of the financial product other than sovereign bonds.





- * For the purpose of these graphs, 'sovereign bonds' consist of all sovereign exposures
 - What is the minimum share of investments in transitional and enabling activities?

0%

What is the minimum share of sustainable investments with an environmental objective that are not aligned with the EU Taxonomy?

The Sub-fund intends to make sustainable investments, measured as positive scores via Robeco's SDG Framework. Among those could be investments with environmental objectives that do not qualify as Taxonomy-aligned. The environmental objectives of the Sub-fund are attained by investing in companies that score positively on SDG 12 (Responsible consumption and production), SDG 13 (Climate action), SDG 14 (Life below water), and SDG 15 (Life on land) in Robeco's SDG Framework. While the sum of sustainable investments with an environmental objective and socially sustainable investments always adds up to the Subfund's minimum proportion of 90% sustainable investments, we do not commit to a minimum share of sustainable investments with an environmental objective because the Sub-fund's investment strategy does not have a specific environmental investment objective. Therefore, the minimum share of sustainable investments with an environmental objective is 0%.

What is the minimum share of sustainable investments with a social objective?

The Sub-fund intends to make sustainable investments, measured as positive scores via Robeco's SDG Framework. Among those could be investments with social objectives. The social objectives of the Sub-fund are attained by investing in companies that score positively on SDG 1 (No poverty), SDG 2 (Zero hunger), SDG 3 (Good health and well-being), SDG 4 (Quality education), SDG 5 (Gender equality), SDG 6 (Clear water and sanitation), SDG 7 (Affordable and clean energy), SDG 8 (Decent work and economic growth), SDG 9 (Industry, innovation and infrastructure), SDG 10 (Reduced inequalities), SDG 11 (Sustainable cities and communities), SDG 16 (Peace, justice and strong institutions) and SDG 17 (Partnerships for the goals), in Robeco's SDG Framework. While the sum of socially sustainable investments and sustainable investments with an environmental objective always adds up to the Sub-fund's minimum proportion of 90% sustainable investments, we do not commit to a minimum share of socially sustainable investment objective. Therefore, the minimum share of socially sustainable investment objective. Therefore, the minimum share of socially sustainable investment objective. Therefore, the minimum share of socially sustainable investments is 0%.



What investments are included under "#2 Not sustainable", what is their purpose and are there any minimum environmental or social safeguards?

The type of instruments included under "#2 Not Sustainable" and their purpose are outlined in Annex I of this Prospectus under the header 'Financial instruments and investment restrictions'. Amongst others, the use of cash, cash equivalents and derivatives is included under "#2 Not Sustainable". The Sub-fund may make use of derivatives for hedging and liquidity management. This includes the usage of derivatives to manage currency and market exposures in a cost-effective manner (in line with the

January 2023 857 / 1075

investment policy). Where relevant, minimum environmental or social safeguards apply to the underlying securities.

Is a specific index designated as a reference benchmark to meet the sustainable investment objective?

Not applicable

How does the reference benchmark take into account sustainability factors in a way that is continuously aligned with the sustainable investment objective?

Not applicable

How is the alignment of the investment strategy with the methodology of the index ensured on a continuous basis?

Not applicable

- How does the designated index differ from a relevant broad market index?
 Not applicable
- Where can the methodology used for the calculation of the designated index be found?

Not applicable



Reference

sustainable

benchmarks are indexes to measure

whether the financial

investment objective.

product attains the

Where can I find more product specific information online?

- More product-specific information can be found on the website: https://www.robeco.com/en/funds/
- Robeco's PAI Statement can be accessed via the following link: https://www.robeco.com/docm/docu-robeco-principal-adverse-impact-statement.pdf
- o Robeco's Good Governance test can be accessed via the following link: https://www.robeco.com/docm/docu-robeco-good-governance-policy.pdf

January 2023 858 / 1075

Sustainable investment means an investment in an

economic activity

social objective, provided that the investment does not significantly harm any environmental or social objective and that the investee companies

follow good governance practices.

The **EU Taxonomy** is a classification system laid down in Regulation (EU) 2020/852,

establishing a list of environmentally sustainable

economic activities. That Regulation does not lay down a list of socially sustainable economic activities.

investments with an environmental objective might be aligned with the Taxonomy or not.

Sustainable

that contributes to an environmental or

m) RobecoSAM Global Gender Equality Equities

Pre-contractual disclosure for the financial products referred to in Article 8, paragraphs 1, 2 and 2a, of Regulation (EU) 2019/2088 and Article 6, first paragraph, of Regulation (EU) 2020/852

Product name: RobecoSAM Global Gender Equality Equities

Legal entity identifier: 213800FAEA843S2ACV24

Environmental and/or social characteristics

Does this financial product have a sustainable investment objective?		
Yes	• No	
It will make a minimum of sustainable investments with an environmental objective:% in economic activities that qualify as environmentally sustainable under the EU Taxonomy in economic activities that do not qualify as environmentally sustainable under the EU Taxonomy	the promotes Environmental/Social (E/S) characteristics and while it does not have as its objective a sustainable investment, it will have a minimum proportion of 80% of sustainable investments with an environmental objective in economic activities that qualify as environmentally sustainable under the EU Taxonomy with an environmental objective in economic activities that do not qualify as environmentally sustainable under the EU Taxonomy with a social objective	
It will make a minimum of sustainable investments with a social objective:%	It promotes E/S characteristics, but will not make any sustainable investments	



Sustainability indicators measure how the environmental or social characteristics promoted by the financial product are attained.

What environmental and/or social characteristics are promoted by this financial product?

The Sub-fund has the following E/S characteristics:

- 1. The Sub-fund promotes investment in a portfolio that advances social impact by investing in gender equality leaders combined with sustainable business practices.
- 2. The Sub-fund promotes investment in a portfolio that contributes to the Sustainable Development Goals (SDGs).
- 3. The Sub-fund applies negative screening.
- 4. The Sub-fund promotes certain minimum environmental and social safeguards through applying exclusion criteria with regards to products and business practices that Robeco believes are detrimental to society and incompatible with sustainable investment strategies.

January 2023 859 / 1075



- 5. The Sub-fund promotes adherence to and conducting business activities in accordance with the United Nations Universal Declaration of Human Rights, the International Labor Organization's (ILO) labor standards, the United Nations Guiding Principles for Business and Human Rights (UNGPs), the United Nations Global Compact (UNGC) and the OECD Guidelines for Multinational Enterprises.
- 6. The Sub-fund promotes good governance and sustainable corporate practices through proxy voting, which contributes to long-term shareholder value creation. This includes taking an active stance on social and environmental topics through Robeco's proxy voting policy.

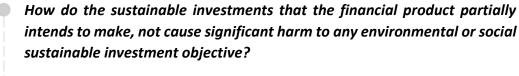
There is no reference benchmark designated for the purpose of attaining the environmental or social characteristics promoted by the Sub-fund.

What sustainability indicators are used to measure the attainment of each of the environmental or social characteristics promoted by this financial product?

The Sub-fund has the following sustainability indicators:

- 1. The % of companies with a Gender Equality score below 50 as determined through the thematic universe methodology.
- 2. The number of companies with a positive or neutral SDG score.
- 3. The % of worst ESG performers excluded from the investment universe.
- 4. The % of investments in securities that are on Robeco's Exclusion list as result of the application of Robeco's Exclusion policy.
- 5. The % of holdings that are in violation of the ILO standards, UNGPs, UNGC or OECD Guidelines for Multinational Enterprises.
- 6. The number of holdings and agenda items voted.
- What are the objectives of the sustainable investments that the financial product partially intends to make and how does the sustainable investment contribute to such objectives?

The sustainable investments aim to contribute to the Sustainable Development Goals, that have both social and environmental objectives. The main objective of the Sub-fund is to investment in companies that advance gender equality, and therefore the financial product does not take into account the EU criteria for environmentally sustainable economic activities.



The sustainable investments do no significant harm to any environmental or social sustainable investment objective by considering a principal adverse impact and aligning with the OECD Guidelines for Multinational Enterprises and the UN Guiding Principles on Business and Human Rights. In addition, sustainable investments score positively on Robeco's SDG Framework, and therefore do not cause significant harm.

How have the indicators for adverse impacts on sustainability factors been taken into account?

A detailed description of the incorporation of principal adverse impacts is available via Robeco's Principal Adverse Impact Statement published on the Robeco website. In this statement, Robeco sets out its approach to identifying and prioritizing principal adverse impact, and how principal adverse impacts are considered as part of Robeco's investment due diligence process and procedures relating to research and analysis, exclusions and restrictions and/or voting and engagement. For sustainable investments, the PAI indicators have been taken into account by ensuring that the investments do no significant harm to any environmental or social objective. For this purpose, many PAI indicators are either directly or indirectly included in Robeco's SDG Framework to determine whether a company has significant impacts on the SDGs related to the PAI indicators.

— How are the sustainable investments aligned with the OECD Guidelines for Multinational Enterprises and the UN Guiding Principles on Business and Human Rights? Details:

January 2023 860 / 1075

The sustainable investments are aligned with the OECD Guidelines for Multinational Enterprises and the UN Guiding Principles on Business and Human Rights via both Robeco's Exclusion Policy and Robeco's SDG Framework.

Robeco's Exclusion Policy includes an explanation of how Robeco acts in accordance with the International Labor Organization (ILO) standards, United Nations Guiding Principles (UNGPs), United Nations Global Compact (UNGC) Principles and the Organization for Economic Co-operation and Development (OECD) Guidelines for Multinational Enterprises and is guided by these international treaties to assess the behavior of companies. Robeco continuously screens its investments for breaches of these principles. In case of a breach, the company will be excluded or engaged with, and is not considered a sustainable investment. Robeco's SDG Framework screens for breaches on these principles in the final step of the framework. In this step, Robeco checks whether the company concerned has been involved in any controversies. Involvement in any controversy will result in a negative SDG score for the company, meaning it is not a sustainable investment.

The EU Taxonomy sets out a "do not significant harm" principle by which Taxonomy-aligned investments should not significantly harm EU Taxonomy objectives and is accompanied by specific EU criteria.

The "do no significant harm" principle applies only to those investments underlying the financial product that take into account the EU criteria for environmentally sustainable economic activities. The investments underlying the remaining portion of this financial product do not take into account the EU criteria for environmentally sustainable economic activities.

Any other sustainable investments must also not significantly harm any environmental or social objectives.



Does this financial product consider principal adverse impacts on sustainability factors?



Yes, _____

The Sub-fund considers principal adverse impacts on sustainability factors as referred to in Annex I of the SFDR Delegated Act.

Pre-investment, Robeco's SDG Framework assesses companies' positive and negative contributions to the Sustainable Development Goals (SDGs). Robeco's SDG Framework directly and/or indirectly screens companies on many of the topics considered by the PAI indicators.

Post-investment, the following principal adverse impacts on sustainability factors are taken into account:

- o Via the application of the voting policy, the following PAIs are considered:
- All indicators related to GHG emissions (PAI 1-6, Table 1)
- Indicators in related to social and employee matters (PAI 10-13, Table 1; PAI 5-8, Table 3)
- o Via Robeco's entity engagement program, the following PAIs are considered:
- All indicators related to Climate and other environment-related indicators (PAI 1-9, Table 1)
- Violations of the UN Global Compact Principles and Organisation for Economic Cooperation and Development (OECD) Guidelines for Multinational Enterprises (PAI 10, Table 1). On an ongoing basis, the investment universe is scanned for controversial behavior in relation to the aforementioned principles and guidelines.

Principal adverse impacts are the most significant negative impacts of investment decisions on sustainability factors relating to environmental, social and employee matters, respect for human rights, anticorruption and antibribery matters.

January 2023 861 / 1075

- In addition, based on a yearly review of Robeco's performance on all mandatory and selected voluntary indicators, holdings of the Sub-fund that cause adverse impact might be selected for engagement.

More information is available via Robeco's Principal Adverse Impact Statement, published on Robeco's website. The Sub-fund will periodically report how it has considered the principal adverse impacts of its investments in the Company's annual report, which will be made available each year on or before 30 April at the Sub-fund page highlighted in final section of this document.

No



The investment strategy guides investment

strategy guides investment decisions based on factors such as investment objectives and risk tolerance.

What investment strategy does this financial product follow?

RobecoSAM Global Gender Equality Equities is an actively managed fund that invests globally in companies that advance gender equality. The selection of these stocks is based on fundamental analysis as described in the Investment policy strategy paragraph in Appendix I of this Prospectus. The strategy integrates sustainability indicators on a continuous basis as part of the stock selection process. Amongst others, the Sub-fund applies norms-based and activity-based exclusions, Robeco's good governance policy and considers Principal Adverse Impacts in the investment process.

What are the binding elements of the investment strategy used to select the investments to attain each of the environmental or social characteristics promoted by this financial product?

The Sub-fund has the following binding elements:

- 1. The Sub-fund invests a minimum of 66.7% in companies with a Gender Equality score of 50 or higher.
- 2. The Sub-fund is solely invested in companies that hold a positive or neutral SDG score based on the internally developed SDG Framework.
- 3. The Sub-fund excludes the bottom 20% ranked companies on ESG from the investment universe.
- 4. The Sub-fund's portfolio complies with Robeco's Exclusion Policy (https://www.robeco.com/docu-exclusion-policy.pdf), excluding investments in companies that are exposed to controversial behavior and controversial. This means that the Sub-fund has 0% exposure to excluded securities, taking into account a grace period. Information with regards to the effects of the exclusions on the Sub-fund's universe can be found at https://www.robeco.com/docm/docu-exclusion-list.pdf.
- 5. The Sub-fund avoids investment in companies that are in breach of the ILO standards, UNGPs, UNGC or OECD Guidelines for Multinational Enterprises. Companies that breach the international norms will be excluded from the investment universe.
- 6. All equity holdings have a granted right to vote and Robeco exerts that right by voting according to Robeco's Proxy Voting Policy, unless impediments occur (e.g. share blocking). Robeco's Proxy Voting Policy can be found at https://www.robeco.com/docm/docu-robeco-stewardship-policy.pdf.
- What is the committed minimum rate to reduce the scope of the investments considered prior to the application of that investment strategy?

The Sub-Fund, as part of the negative screening process, the Sub-fund commits to a minimum rate of 20% reduction, resulting to excluding the lowest performing companies based on ESG metrics. More information in relation to methodology and data used, can be found at https://www.robeco.com/docm/docu-robeco-sfdr-data-disclosures.pdf.

What is the policy to assess good governance practices of the investee companies?

Robeco has a Good Governance policy to assess governance practices of companies. The policy describes how Robeco determines if and when a company does not follow good governance practices and is therefore excluded from the initial investment universe for Article 8 and 9 products. Robeco's Good Governance policy applies to the Sub-fund and tests on a set of governance criteria that reflect widely recognized industry-

Good governance practices include sound management structures, employee relations, remuneration of staff and tax compliance.

January 2023 862 / 1075

Asset allocation describes the share of investments in specific assets.

Taxonomy-aligned activities are expressed as a share of:

- turnover
 reflecting the share
 of revenue from
 green activities of
 investee
 companies
- expenditure
 (CapEx) showing
 the green
 investments made
 by investee
 companies, e.g. for
 a transition to a
 green economy.
- operational expenditure (OpEx) reflecting green operational activities of investee companies.

Enabling activities directly enable other activities to make a substantial contribution to an environmental objective. **Transitional** activities are activities for which low-carbon alternatives are not yet available and among others have greenhouse gas emission levels corresponding to the best performance.

established norms and include topics as employee relations, management structure, tax compliance and remuneration. A link to the good governance test is made available in the final section of this document.

What is the asset allocation planned for this financial product?

At least 90% of the investments are aligned with the E/S characteristics of the Sub-fund. The Sub-fund plans to make a minimum of 80% sustainable investments, measured by positive scores via Robeco's SDG Framework. The investments in the category Other, estimated between 0-10%, are mostly in cash and cash equivalents. The planned asset allocation is monitored continuously, and evaluated on a yearly basis.



#1 Aligned with E/S characteristics includes the investments of the financial product used to attain the environmental or social characteristics promoted by the financial product.

#20ther includes the remaining investments of the financial product which are neither aligned with the environmental or social characteristics, nor are qualified as sustainable investments.

The category **#1 Aligned with E/S characteristics** covers:

- The sub-category **#1A Sustainable** covers sustainable investments with environmental or social objectives.
- The sub-category **#1B Other E/S characteristics** covers investments aligned with the environmental or social characteristics that do not qualify as sustainable investments.

How does the use of derivatives attain the environmental or social characteristics promoted by the financial product?

The Sub-fund does not make use of derivatives to attain the environmental or social characteristics promoted by the financial product. The Sub-fund may make use of derivatives for both hedging, liquidity and efficient portfolio management as well as investment purposes. Exchange traded and over-the-counter derivatives are permitted, including but not limited to futures, swaps, options and currency forwards. Whilst the Subfund may use derivatives both for investment purposes as well as for hedging and efficient portfolio management, it does not utilize derivatives for such purposes outside the intended share of investments allocated to the 'Other' category.

In case the Sub-fund uses derivatives, the underlying shall comply with the investment policy. Where relevant, minimum environmental or social safeguards are taken into account.


To what minimum extent are sustainable investments with an environmental objective aligned with the EU Taxonomy?

0%. The Sub-fund does not intend to make Taxonomy-aligned investments. It cannot be excluded that among the Sub-fund's holdings certain investments are Taxonomy aligned. The Sub-fund will report on Taxonomy-aligned investment in the periodic disclosures. In the future, once data-availability in relation to the EU Taxonomy will improve, Robeco might consider setting a target based on turnover or CAPEX. Robeco currently relies on third-party data, including data in relation to companies that do not disclose on the EU Taxonomy alignment of their activities. EU Taxonomy-alignment data is not yet subject to a review by third parties. The Sub-fund only makes investments in equity and therefore it does not have sovereign exposures. The expected level of alignment with and without sovereign bonds is the same.

January 2023 863 / 1075

The two graphs below show in green the minimum percentage of investments that are aligned with the EU Taxonomy. As there is no appropriate methodology to determine the Taxonomy-alignment of sovereign bonds*, the first graph shows the Taxonomy alignment in relation to all the investments of the financial product including sovereign bonds, while the second graph shows the Taxonomy alignment only in relation to the investments of the financial product other than sovereign bonds.





- * For the purpose of these graphs, 'sovereign bonds' consist of all sovereign exposures
 - What is the minimum share of investments in transitional and enabling activities?

0%.

What is the minimum share of sustainable investments with an environmental objective that are not aligned with the EU Taxonomy?

The Sub-fund intends to make sustainable investments, measured as positive scores via Robeco's SDG Framework. Among those could be investments with environmental objectives that do not qualify as Taxonomy-aligned. The environmental objectives of the Sub-fund are attained by investing in companies that score positively on SDG 12 (Responsible consumption and production), SDG 13 (Climate action), SDG 14 (Life below water), and SDG 15 (Life on land) in Robeco's SDG Framework. While the sum of sustainable investments with an environmental objective and socially sustainable investments always adds up to the Subfund's minimum proportion of 80% sustainable investments, we do not commit to a minimum share of sustainable investments with an environmental objective because the Sub-fund's investment strategy does not have a specific environmental investment objective. Therefore, the minimum share of sustainable investments with an environmental objective is 0%.

What is the minimum share of socially sustainable investments?

Framework. Among those could be investments with social objectives. The social objectives of the Sub-fund are attained by investing in companies that score positively on SDG 1 (No poverty), SDG 2 (Zero hunger), SDG 3 (Good health and well-being), SDG 4 (Quality education), SDG 5 (Gender equality), SDG 6 (Clear water and sanitation), SDG 7 (Affordable and clean energy), SDG 8 (Decent work and economic growth), SDG 9 (Industry, innovation and infrastructure), SDG 10 (Reduced inequalities), SDG 11 (Sustainable cities and communities), SDG 16 (Peace, justice and strong institutions) and SDG 17 (Partnerships for the goals), in Robeco's SDG Framework. While the sum of socially sustainable investments and sustainable investments with an environmental objective always adds up to the Sub-fund's minimum proportion of 80% sustainable investments, we do not commit to a minimum share of socially sustainable investment objective. Therefore, the minimum share of socially sustainable investment objective. Therefore, the minimum share of socially sustainable investment objective. Therefore, the minimum share of socially sustainable investments is 0%.



What investments are included under "#2 Other", what is their purpose and are there any minimum environmental or social safeguards?

The type of instruments included under "#2 Other" and their purpose are outlined in Annex I of this Prospectus under the header 'Financial instruments and investment restrictions'. Amongst others, the use of cash, cash equivalents and derivatives is included under "#2 Other". The Sub-fund may make use of derivatives for hedging, liquidity and efficient portfolio management as well as investment purposes (in line

are sustainable investments with an environmental objective that do not take into account the criteria for environmentally sustainable economic activities under the EU Taxonomy.

January 2023 864 / 1075

with the investment policy). Where relevant, minimum environmental or social safeguards apply to the underlying securities.



Reference benchmarks are

indexes to

the financial

social

measure whether

product attains the environmental or

characteristics that

they promote.

Is a specific index designated as a reference benchmark to determine whether this financial product is aligned with the environmental and/or social characteristics that it promotes?

Not applicable

How is the reference benchmark continuously aligned with each of the environmental or social characteristics promoted by the financial product?

Not applicable

How is the alignment of the investment strategy with the methodology of the index ensured on a continuous basis?

Not applicable

How does the designated index differ from a relevant broad market index?

Not applicable

Where can the methodology used for the calculation of the designated index be found?

Not applicable



Where can I find more product specific information online?

- More product-specific information can be found on the website: https://www.robeco.com/en/funds/
- o Robeco's PAI Statement can be accessed via the following link: https://www.robeco.com/docm/docu-robeco-principal-adverse-impact-statement.pdf
- o Robeco's Good Governance test can be accessed via the following link: https://www.robeco.com/docm/docu-robeco-good-governance-policy.pdf

January 2023 865 / 1075

n) Robeco Next Digital Billion

Pre-contractual disclosure for the financial products referred to in Article 8, paragraphs 1, 2 and 2a, of Regulation (EU) 2019/2088 and Article 6, first paragraph, of Regulation (EU) 2020/852

Product name: Robeco Next Digital Billion Legal entity identifier: 213800MRQK7VNZMYS210

Environmental and/or social characteristics

Does this financial product have a sustainable investment objective?		
Yes	• No	
It will make a minimum of sustainable investments with an environmental objective:% in economic activities that qualify as environmentally sustainable under the EU Taxonomy in economic activities that do not qualify as environmentally sustainable under the EU Taxonomy	It promotes Environmental/Social (E/S) characteristics and while it does not have as its objective a sustainable investment, it will have a minimum proportion of 50% of sustainable investments with an environmental objective in economic activities that qualify as environmentally sustainable under the EU Taxonomy with an environmental objective in economic activities that do not qualify as environmentally sustainable under the EU Taxonomy with a social objective	
It will make a minimum of sustainable investments with a social objective:%	It promotes E/S characteristics, but will not make any sustainable investments	

2020/852, establishing a list of environmentally sustainable economic activities. That Regulation does not lay down a list of socially sustainable economic activities. Sustainable investments with an environmental

objective might be aligned with the Taxonomy or not.

The **EU Taxonomy** is a classification system laid down in Regulation (EU)

Sustainable investment means
an investment in an

economic activity

social objective, provided that the investment does not significantly harm any environmental or social objective and that the investee companies

follow good governance practices.

that contributes to an environmental or



What environmental and/or social characteristics are promoted by this financial product?

The Sub-fund has the following E/S characteristics:

- 1. The Sub-fund promotes certain minimum environmental and social safeguards through applying exclusion criteria with regards to products and business practices that Robeco believes are detrimental to society and incompatible with sustainable investment strategies.
- 2. The Sub-fund promotes adherence to and conducting business activities in accordance with the United Nations Universal Declaration of Human Rights, the International Labor Organization's (ILO) labor standards, the United Nations Guiding Principles for Business and Human Rights (UNGPs), the United Nations Global Compact (UNGC) and the OECD Guidelines for Multinational Enterprises, by scrutinizing companies that violate these principles.

Sustainability indicators measure how the environmental or social characteristics promoted by the financial product are attained.

January 2023 866 / 1075

- 3. The Sub-fund promotes good governance and sustainable corporate practices through proxy voting, which contributes to long-term shareholder value creation. This includes taking an active stance on social and environmental topics through Robeco's proxy voting policy.
- 4. The Sub-fund limits investing in companies with an elevated sustainability risk based on ESG risk scores whereas all such investments require separate approval of a dedicated committee that oversees that all investments are substantiated and eligible based on a fundamental review on the sustainability risk.

There is no reference benchmark designated for the purpose of attaining the environmental or social characteristics promoted by the Sub-fund.

What sustainability indicators are used to measure the attainment of each of the environmental or social characteristics promoted by this financial product?

The Sub-fund has the following sustainability indicators:

- 1. The % of investments in securities that are on Robeco's Exclusion list as result of the application of Robeco's Exclusion policy.
- 2. The number of companies that are in violation of the ILO standards, UNGPs, UNGC or OECD Guidelines for Multinational Enterprises and hence are a part of the Enhanced Engagement program.
- 3. The number of holdings and agenda items voted.
- 4. The % of holdings with an elevated sustainability risk profile.
 - What are the objectives of the sustainable investments that the financial product partially intends to make and how does the sustainable investment contribute to such objectives?

The sustainable investments do no significant harm to any environmental or social sustainable investment objective by considering a principal adverse impact and aligning with the OECD Guidelines for Multinational Enterprises and the UN Guiding Principles on Business and Human Rights. In addition, sustainable investments score positively on Robeco's SDG Framework, and therefore do not cause significant harm.

How do the sustainable investments that the financial product partially intends to make, not cause significant harm to any environmental or social sustainable investment objective?

The sustainable investments do no significant harm to any environmental or social sustainable investment objective by considering a principal adverse impact and aligning with the OECD Guidelines for Multinational Enterprises and the UN Guiding Principles on Business and Human Rights. In addition, sustainable investments score positively on Robeco's SDG Framework, and therefore do not cause significant harm.

— How have the indicators for adverse impacts on sustainability factors been taken into account?

A detailed description of the incorporation of principal adverse impacts is available via Robeco's Principal Adverse Impact Statement published on the Robeco website. In this statement, Robeco sets out its approach to identifying and prioritizing principal adverse impact, and how principal adverse impacts are considered as part of Robeco's investment due diligence process and procedures relating to research and analysis, exclusions and restrictions and/or voting and engagement. For sustainable investments, the PAI indicators have been taken into account by ensuring that the investments do no significant harm to any environmental or social objective. For this purpose, many PAI indicators are either directly or indirectly included in Robeco's SDG Framework to determine whether a company has significant impacts on the SDGs related to the PAI indicators.

How are the sustainable investments aligned with the OECD Guidelines for Multinational Enterprises and the UN Guiding Principles on Business and Human Rights? Details:

The sustainable investments are aligned with the OECD Guidelines for Multinational Enterprises and the UN Guiding Principles on Business and Human Rights via both Robeco's Exclusion Policy and Robeco's SDG

Robeco's Exclusion Policy includes an explanation of how Robeco acts in accordance with the International Labor Organization (ILO) standards, United Nations Guiding Principles (UNGPs), United Nations Global

January 2023 867 / 1075

Compact (UNGC) Principles and the Organization for Economic Co-operation and Development (OECD) Guidelines for Multinational Enterprises and is guided by these international treaties to assess the behavior of companies. Robeco continuously screens its investments for breaches of these principles. In case of a breach, the company will be excluded or engaged with, and is not considered a sustainable investment. Robeco's SDG Framework screens for breaches on these principles in the final step of the framework. In this step, Robeco checks whether the company concerned has been involved in any controversies. Involvement in any controversy will result in a negative SDG score for the company, meaning it is not a sustainable investment.

The EU Taxonomy sets out a "do not significant harm" principle by which Taxonomy-aligned investments should not significantly harm EU Taxonomy objectives and is accompanied by specific EU criteria.

The "do no significant harm" principle applies only to those investments underlying the financial product that take into account the EU criteria for environmentally sustainable economic activities. The investments underlying the remaining portion of this financial product do not take into account the EU criteria for environmentally sustainable economic activities.

Any other sustainable investments must also not significantly harm any environmental or social objectives.



Does this financial product consider principal adverse impacts on sustainability factors?



Yes, _____

The Sub-fund considers principal adverse impacts on sustainability factors as referred to in Annex I of the SFDR Delegated Act.

Pre-investment, the following principal adverse impacts on sustainability factors are considered:

- o Via the applied normative and activity-based exclusions, the following PAIs are considered:
- Exposure to companies active in the fossil fuel sector (PAI 4, Table 1)
- Violations of the UN Global Compact Principles and Organisation for Economic Cooperation and Development (OECD) Guidelines for Multinational Enterprises (PAI 10, Table 1)
- Activities negatively affecting biodiversity-sensitive areas (PAI 7, Table 1). The consideration of this
 PAI is currently restricted to applying exclusions to palm oil producing companies and for any
 breaches to the UNGC, UNGP and OECD Guidelines for Multinational Enterprises in relation to
 biodiversity.
- Exposure to controversial weapons (anti-personnel mines, cluster munitions, chemical weapons (PAI 14, Table 1)
- o Via the ESG integration process, as part of the investment due diligence policies and procedures, the following PAIs are considered:
- All indicators related to GHG emissions, as part of the required Climate Risk analysis (PAI 1-6, Table 1, PAI 4, Table 2)
- Biodiversity, water and waste indicators (PAI 7-9, Table 1)
- Board gender diversity (PAI 13, Table 1)

Post-investment, the following principal adverse impacts on sustainability factors are taken into account:

- Via the application of the voting policy, the following PAIs are considered:
- All indicators related to GHG emissions (PAI 1-6, Table 1)

Principal adverse impacts are the most significant negative impacts of investment decisions on sustainability factors relating to environmental, social and employee matters, respect for human rights, anticorruption and antibribery matters.

January 2023 868 / 1075

- Indicators related to social and employee matters (PAI 10-13, Table 1; PAI 5-8, Table 3)
- o Via Robeco's entity engagement program, the following PAIs are considered:
- All indicators related to Climate and other environment-related indicators (PAI 1-9, Table 1)
- Violations of the UN Global Compact Principles and Organisation for Economic Cooperation and Development (OECD) Guidelines for Multinational Enterprises (PAI 10, Table 1). On an ongoing basis, the investment universe is scanned for controversial behavior in relation to the aforementioned principles and guidelines.
- In addition, based on a yearly review of Robeco's performance on all mandatory and selected voluntary indicators, holdings of the Sub-fund that cause adverse impact might be selected for engagement.

More information is available via Robeco's Principal Adverse Impact Statement, published on Robeco's website. The Sub-fund will periodically report how it has considered the principal adverse impacts of its investments in the Company's annual report, which will be made available each year on or before 30 April at the Sub-fund page highlighted in final section of this document.





What investment strategy does this financial product follow?

Robeco Next Digital Billion is an actively managed fund that invests in companies in emerging markets. The selection of these stocks is based on fundamental analysis as described in the Investment policy strategy paragraph in Appendix I of this Prospectus. The strategy integrates sustainability indicators on a continuous basis as part of the stock selection process. Amongst others, the Sub-fund applies norms-based and activity-based exclusions, Robeco's good governance policy and considers Principal Adverse Impacts in the investment process.

What are the binding elements of the investment strategy used to select the investments to attain each of the environmental or social characteristics promoted by this financial product?

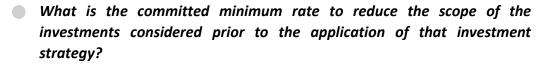
The Sub-fund has the following binding elements:

- 1. The Sub-fund's portfolio complies with Robeco's Exclusion Policy (https://www.robeco.com/docm/docu-exclusion-policy.pdf), that is based on exclusion criteria with regards to products and business practices that Robeco believes are detrimental to society and incompatible with sustainable investment strategies. This means that the Sub-fund has 0% exposure to excluded securities, taking into account a grace period. Information with regards to the effects of the exclusions on the Sub-fund's universe can be found at https://www.robeco.com/docm/docu-exclusion-list.pdf.
- 2. The Sub-fund scrutinizes investment in companies that are in breach of the ILO standards, UNGPs, UNGC or OECD Guidelines for Multinational Enterprises. If a company in the portfolio breaches one of the international guidelines during the investment period, the company will become part of the Enhanced Engagement program.
- 3. All equity holdings have a granted right to vote and Robeco exerts that right by voting according to Robeco's Proxy Voting Policy, unless impediments occur (e.g. share blocking). Robeco's Proxy Voting Policy can be found at https://www.robeco.com/docm/docu-robeco-stewardship-policy.pdf.
- 4. Investments with an elevated sustainability risk are defined by Robeco as companies with an ESG Risk Rating of 40 and higher. The Sub-fund is limited to a maximum exposure of 10% to investments with an elevated sustainability risk, based on the market weight in the portfolio taking into account regional differences and benchmark. Each investment with an ESG Risk rating of higher than 40 requires separate approval by a dedicated committee of SI specialists, compliance and risk management that oversees the bottom-up sustainability analysis.

The investment strategy guides investment decisions based on factors such as investment objectives and risk tolerance.

January 2023 869 / 1075

Good governance practices include sound management structures, employee relations, remuneration of staff and tax compliance.



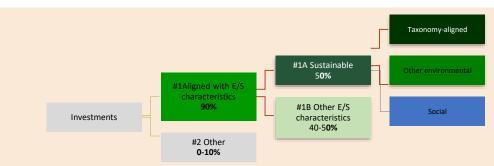
The Sub-Fund does not commit to a minimum rate to reduce the scope of investments prior to the application of the investment strategy.

What is the policy to assess good governance practices of the investee companies?

Robeco has a Good Governance policy to assess governance practices of companies. The policy describes how Robeco determines if and when a company does not follow good governance practices and is therefore excluded from the initial investment universe for Article 8 and 9 products. Robeco's Good Governance policy applies to the Sub-fund and tests on a set of governance criteria that reflect widely recognized industry-established norms and include topics as employee relations, management structure, tax compliance and remuneration. A link to the good governance test is made available in the final section of this document.

What is the asset allocation planned for this financial product?

At least 90% of the investments are aligned with the E/S characteristics of the Sub-fund. The Sub-fund plans to make a minimum of 60% sustainable investments, measured by positive scores via Robeco's SDG Framework. The investments in the category Other, estimated between 0-10%, are mostly in cash and cash equivalents. The planned asset allocation is monitored continuously, and evaluated on a yearly basis.



#1 Aligned with E/S characteristics includes the investments of the financial product used to attain the environmental or social characteristics promoted by the financial product.

#20ther includes the remaining investments of the financial product which are neither aligned with the environmental or social characteristics, nor are qualified as sustainable investments.

The category #1 Aligned with E/S characteristics covers:

- The sub-category **#1A Sustainable** covers sustainable investments with environmental or social objectives.
- The sub-category **#1B Other E/S characteristics** covers investments aligned with the environmental or social characteristics that do not qualify as sustainable investments.

How does the use of derivatives attain the environmental or social characteristics promoted by the financial product?

The Sub-fund does not make use of derivatives to attain the environmental or social characteristics promoted by the financial product. The Sub-fund may make use of derivatives for both hedging, liquidity and efficient portfolio management as well as investment purposes. Exchange traded and over-the-counter derivatives are permitted, including but not limited to futures, swaps, options and currency forwards. Whilst the Subfund may use derivatives both for investment purposes as well as for hedging and efficient portfolio management, it does not utilize derivatives for such purposes outside the intended share of investments allocated to the 'Other' category.

In case the Sub-fund uses derivatives, the underlying shall comply with the investment policy. Where relevant, minimum environmental or social safeguards are taken into account.



Asset allocation describes the share of investments in specific assets.

Taxonomy-aligned activities are expressed as a share of:

- turnover
 reflecting the
 share of revenue
 from green
 activities of
 investee
 companies
- capital
 expenditure
 (CapEx) showing
 the green
 investments made
 by investee
 companies, e.g. for
 a transition to a
 green economy.
- operational expenditure (OpEx) reflecting green operational activities of investee companies.

January 2023 870 / 1075

Enabling activities directly enable other activities to make a substantial contribution to an environmental objective. **Transitional** activities are activities for which low-carbon alternatives are not yet available and among others have greenhouse gas emission levels corresponding to the best performance.




To what minimum extent are sustainable investments with an environmental objective aligned with the EU Taxonomy?

0%. The Sub-fund does not intend to make Taxonomy-aligned investments. It cannot be excluded that among the Sub-fund's holdings certain investments are Taxonomy aligned. The Sub-fund will report on Taxonomy-aligned investment in the periodic disclosures. In the future, once data-availability in relation to the EU Taxonomy will improve, Robeco might consider setting a target based on turnover or CAPEX. Robeco currently relies on third-party data, including data in relation to companies that do not disclose on the EU Taxonomy alignment of their activities. EU Taxonomy-alignment data is not yet subject to a review by third parties. The Sub-fund only makes investments in equity and therefore it does not have sovereign exposures. The expected level of alignment with and without sovereign bonds is the same.

The two graphs below show in green the minimum percentage of investments that are aligned with the EU Taxonomy. As there is no appropriate methodology to determine the Taxonomy-alignment of sovereign bonds*, the first graph shows the Taxonomy alignment in relation to all the investments of the financial product including sovereign bonds, while the second graph shows the Taxonomy alignment only in relation to the investments of the financial product other than sovereign bonds.





- * For the purpose of these graphs, 'sovereign bonds' consist of all sovereign exposures
 - What is the minimum share of investments in transitional and enabling activities?

0%.

What is the minimum share of sustainable investments with an environmental objective that are not aligned with the EU Taxonomy?

The Sub-fund intends to make sustainable investments, measured as positive scores via Robeco's SDG Framework. Among those could be investments with environmental objectives that do not qualify as Taxonomy-aligned. The environmental objectives of the Sub-fund are attained by investing in companies that score positively on SDG 12 (Responsible consumption and production), SDG 13 (Climate action), SDG 14 (Life below water), and SDG 15 (Life on land) in Robeco's SDG Framework. While the sum of sustainable investments with an environmental objective and socially sustainable investments always adds up to the Subfund's minimum proportion of 50% sustainable investments, we do not commit to a minimum share of sustainable investments with an environmental objective because the Sub-fund's investment strategy does not have a specific environmental investment objective. Therefore, the minimum share of sustainable investments with an environmental objective is 0%.

What is the minimum share of socially sustainable investments?

Framework. Among those could be investments with social objectives. The social objectives of the Sub-fund are attained by investing in companies that score positively on SDG 1 (No poverty), SDG 2 (Zero hunger), SDG 3 (Good health and well-being), SDG 4 (Quality education), SDG 5 (Gender equality), SDG 6 (Clear water and sanitation), SDG 7 (Affordable and clean energy), SDG 8 (Decent work and economic growth), SDG 9 (Industry, innovation and infrastructure), SDG 10 (Reduced inequalities), SDG 11 (Sustainable cities and communities), SDG 16 (Peace, justice and strong institutions) and SDG 17 (Partnerships for the goals), in Robeco's SDG Framework. While the sum of socially sustainable investments and sustainable investments with an environmental objective always adds up to the Sub-fund's minimum proportion of 50% sustainable investments, we do not commit to a minimum share of socially sustainable investment objective. Therefore, the minimum share of socially sustainable investment objective. Therefore, the minimum share of socially sustainable investment objective. Therefore, the minimum share of socially sustainable investments is 0%.

January 2023

What investments are included under "#2 Other", what is their purpose and are there any minimum environmental or social safeguards?

The type of instruments included under "#2 Other" and their purpose are outlined in Annex I of this Prospectus under the header 'Financial instruments and investment restrictions'. Amongst others, the use of cash, cash equivalents and derivatives is included under "#2 Other". The Sub-fund may make use of derivatives for hedging, liquidity and efficient portfolio management as well as investment purposes (in line with the investment policy). Where relevant, minimum environmental or social safeguards apply to the underlying securities.



Reference

indexes to measure whether

the financial product attains the

social

benchmarks are

environmental or

characteristics that

they promote.

Is a specific index designated as a reference benchmark to determine whether this financial product is aligned with the environmental and/or social characteristics that it promotes?

Not applicable

How is the reference benchmark continuously aligned with each of the environmental or social characteristics promoted by the financial product?

Not applicable

How is the alignment of the investment strategy with the methodology of the index ensured on a continuous basis?

Not applicable

How does the designated index differ from a relevant broad market index?

Not applicable

Where can the methodology used for the calculation of the designated index be found?

Not applicable



Where can I find more product specific information online?

- More product-specific information can be found on the website: https://www.robeco.com/en/funds/
- Robeco's PAI Statement can be accessed via the following link: https://www.robeco.com/docm/docu-robeco-principal-adverse-impact-statement.pdf
- Robeco's Good Governance test can be accessed via the following link: https://www.robeco.com/docm/docu-robeco-good-governance-policy.pdf

January 2023 872 / 1075

o) RobecoSAM Biodiversity Equities

Sustainable
investment means
an investment in an
economic activity
that contributes to
an environmental or
social objective,
provided that the
investment does not
significantly harm
any environmental or
social objective and
that the investee
companies follow
good governance

The EU Taxonomy is a classification system laid down in Regulation (EU) 2020/852, establishing a list of environmentally sustainable economic activities.

practices.

That Regulation does not include a list of socially sustainable economic activities. Sustainable investments with an environmental objective might be aligned with the Taxonomy or not.

Pre-contractual disclosure for the financial products referred to in Article 9, paragraphs 1 to 4a, of Regulation (EU) 2019/2088 and Article 5, first paragraph, of Regulation (EU) 2020/852

Product name: RobecoSAM Biodiversity Equities Legal entity identifier: 213800YFIUFHGS8PLX94

Sustainable investment objective

Does this financial product have a sustainable investment objective?		
•• X Yes	• No	
It will make a minimum of sustainable investments with an environmental objective: 0% in economic activities that qualify as environmentally sustainable under the EU Taxonomy in economic activities that do not qualify as environmentally sustainable under the EU Taxonomy	It promotes Environmental/Social (E/S) characteristics and while it does not have as its objective a sustainable investment, it will have a minimum proportion of% of sustainable investments with an environmental objective in economic activities that qualify as environmentally sustainable under the EU Taxonomy with an environmental objective in economic activities that do not qualify as environmentally sustainable under the EU Taxonomy with a social objective	
It will make a minimum of sustainable investments with a social objective: 0%	It promotes E/S characteristics, but will not make any sustainable investments	

Sustainability indicators measure how the sustainable objectives of this financial product are attained.

What is the sustainable investment objective of this financial product?

The sustainable investments of the Sub-fund aim to support the sustainable use of natural resources and ecosystem services, as well as technologies, products and services that help to reduce Biodiversity threats or restore natural habitats. The foregoing is implemented by mainly invested in companies that advance the following United Nations Sustainable Development Goals (UN SDGs): Good health and well-being (SDG 3), Industry, Innovation and infrastructure (SDG 9), Responsible consumption and production (SDG 12), Life below water (SDG 14) and Life on Land (SDG 15).

A part of the investments made by the Sub-fund contribute to the following environmental objectives of the Taxonomy regulation:

- Protection and restoration of biodiversity and ecosystems
- Sustainable use and protection of water and marine resources
- Pollution prevention and control

January 2023 873 / 1075

There is no reference benchmark designated for the purpose of attaining the sustainable objectives promoted by the Sub-fund.

What sustainability indicators are used to measure the attainment of the sustainable investment objective of this financial product?

The Sub-fund has the following sustainability indicators:

- 1. The number of companies with a positive or neutral SDG score.
- 2. The number of companies which are selected for engagement
- 3. The % of investments in securities that are on Robeco's Exclusion list as result of the application of Robeco's Exclusion policy.
- 4. The % of holdings that are in violation of the ILO standards, UNGPs, UNGC or OECD Guidelines for Multinational Enterprises.
- 5. The number of holdings and agenda items voted.

How do sustainable investments not cause significant harm to any environmental or social sustainable investment objective?

The sustainable investments do no significant harm to any environmental or social sustainable investment objective by considering a principal adverse impact and aligning with the OECD Guidelines for Multinational Enterprises and the UN Guiding Principles on Business and Human Rights. In addition, sustainable investments score positively on Robeco's SDG Framework, and therefore do not cause significant harm.

—— How have the indicators for adverse impacts on sustainability factors been taken into account?

A detailed description of the incorporation of principal adverse impacts is available via Robeco's Principal Adverse Impact Statement published on the Robeco website. In this statement, Robeco sets out its approach to identifying and prioritizing principal adverse impact, and how principal adverse impacts are considered as part of Robeco's investment due diligence process and procedures relating to research and analysis, exclusions and restrictions and/or voting and engagement. For sustainable investments, the PAI indicators have been taken into account by ensuring that the investments do no significant harm to any environmental or social objective. For this purpose, many PAI indicators are either directly or indirectly included in Robeco's SDG Framework to determine whether a company has significant impacts on the SDGs related to the PAI indicators.

How are the sustainable investments aligned with the OECD Guidelines for Multinational Enterprises and the UN Guiding Principles on Business and Human Rights?

The sustainable investments are aligned with the OECD Guidelines for Multinational Enterprises and the UN Guiding Principles on Business and Human Rights via both Robeco's Exclusion Policy and Robeco's SDG Framework



Does this financial product consider principal adverse impacts on sustainability factors?



Yes

The Sub-fund considers principal adverse impacts on sustainability factors as referred to in Annex I of the SFDR Delegated Act.

Pre-investment, Robeco's SDG Framework assesses companies' positive and negative contributions to the Sustainable Development Goals (SDGs). Robeco's SDG Framework directly and/or indirectly screens companies on many of the topics considered by the PAI indicators.

Post-investment, the following principal adverse impacts on sustainability factors are taken into account:

- o Via the application of the voting policy, the following PAIs are considered:
- All indicators related to GHG emissions (PAI 1-6, Table 1)
- Indicators in related to social and employee matters (PAI 10-13, Table 1; PAI 5-8, Table 3)
- o Via Robeco's entity engagement program, the following PAIs are considered:
- All indicators related to Climate and other environment-related indicators (PAI 1-9, Table 1)

Principal adverse impacts are the most significant negative impacts of investment decisions on sustainability factors relating to environmental, social and employee matters, respect for human rights, anticorruption and antibribery matters.

January 2023 874 / 1075

- Violations of the UN Global Compact Principles and Organisation for Economic Cooperation and Development (OECD) Guidelines for Multinational Enterprises (PAI 10, Table 1). On an ongoing basis, the investment universe is scanned for controversial behavior in relation to the aforementioned principles and guidelines.
- In addition, based on a yearly review of Robeco's performance on all mandatory and selected voluntary indicators, holdings of the Sub-fund that cause adverse impact might be selected for engagement.

More information is available via Robeco's Principal Adverse Impact Statement, published on Robeco's website. The Sub-fund will periodically report how it has considered the principal adverse impacts of its investments in the Company's annual report, which will be made available each year on or before 30 April at the Sub-fund page highlighted in final section of this document.

No



What investment strategy does this financial product follow?

RobecoSAM Biodiversity Equities is an actively managed fund that invests globally in companies that provide innovative materials and process technologies. The selection of these stocks is based on fundamental analysis as described in the Investment policy strategy paragraph in Appendix I of this Prospectus. The strategy integrates sustainability indicators on a continuous basis as part of the stock selection process. Amongst others, the Sub-fund applies norms-based and activity-based exclusions, Robeco's good governance policy and considers Principal Adverse Impacts in the investment process.

What are the binding elements of the investment strategy used to select the investments to attain the sustainable investment objective?

The Sub-fund has the following binding elements:

- 1. The Sub-fund is solely invested in companies that hold a positive or allowed neutral SDG score based on the internally developed SDG Framework.
- 2. The Sub-fund will at least engage with a minimum of 20% of holdings on an annual basis which show potential for improvement on biodiversity footprint.
- 3. The Sub-fund's portfolio complies with Robeco's Exclusion Policy https://www.robeco.com/docm/docu-exclusion-policy.pdf excluding investments in companies that are exposed to controversial behavior and controversial products. This means that the Sub-fund has 0% exposure to excluded securities, taking into account a grace period. Information with regards to the impact of the exclusions on the Sub-fund's universe can be found at https://www.robeco.com/docu-exclusion-list.pdf.
- 4. The Sub-fund avoids investment in companies that are in breach of the ILO standards, UNGPs, UNGC or OECD Guidelines for Multinational Enterprises. Companies that breach the international norms will be excluded from the investment universe.
- 5. All equity holdings have a granted right to vote and Robeco exerts that right by voting according to Robeco's Proxy Voting Policy, unless impediments occur (e.g. share blocking). Robeco's Proxy Voting Policy can be found at https://www.robeco.com/docm/docu-robeco-stewardship-policy.pdf.
 - What is the policy to assess good governance practices of the investee companies?

Robeco has a Good Governance policy to assess governance practices of companies. The policy describes how Robeco determines if and when a company does not follow good governance practices and is therefore excluded from the initial investment universe for Article 8 and 9 products. Robeco's Good Governance policy applies to the Sub-fund and tests on a set of governance criteria that reflect widely recognized industry-established norms and include topics as employee relations, management structure, tax compliance and remuneration. A link to the good governance test is made available in the final section of this document.

The investment strategy guides investment decisions based on factors such as investment objectives and risk tolerance.

January 2023 875 / 1075



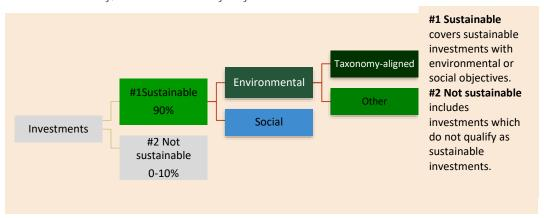
Asset allocation describes the share of investments in specific assets.

Taxonomy-aligned activities are expressed as a share of:

- reflecting the share of revenue from green activities of investee companies
- capital
 expenditure
 (CapEx) showing
 the green
 investments made
 by investee
 companies, e.g. for
 a transition to a
 green economy.
- operational expenditure (OpEx) reflecting green operational activities of investee companies.

What is the asset allocation and the minimum share of sustainable investments?

The Sub-Fund plans to make a minimum of 90% sustainable investments, measured by positive scores or allowed neutrals, via Robeco's SDG Framework. The investments in the category non-sustainable, estimated between 0-10%, are mostly in cash and cash equivalents. The planned asset allocation is monitored continuously, and evaluated on a yearly basis.



How does the use of derivatives attain the sustainable investment objective?

The Sub-fund does not make use of derivatives to attain the sustainable objective promoted by the financial product. The Sub-fund may make use of derivatives for hedging and liquidity management. This includes the usage of derivatives to manage currency and market exposures in a cost-effective manner. To that purpose exchange traded and over-the-counter derivatives linked to equity indices and currencies are permitted. In case the Sub-fund uses derivatives, the underlying shall comply with the investment policy. Where relevant, minimum environmental or social safeguards are taken into account.



To what minimum extent are sustainable investments with an environmental objective aligned with the EU Taxonomy?

The Sub-fund intends to contribute to the following environmental objectives under the EU Taxonomy:

- Protection and restoration of biodiversity and ecosystems
- Sustainable use and protection of water and marine resources
- Substantial contribution to the transition to a circular economy

The Sub-fund commits to a minimum share of 0% of Taxonomy-aligned activities. The Sub-fund intends to increase the minimum share of Taxonomy aligned activities for the Sub-fund once data availability in relation to the EU Taxonomy improves and stabilises.


The Sub-fund will report on Taxonomy-aligned investment in the periodic disclosures. In the future, once data-availability in relation to the EU Taxonomy will improve, Robeco might consider setting a target based on turnover or CAPEX. Robeco currently relies on third-party data in relation to the EU Taxonomy, including data in relation to companies that do not disclose on the EU Taxonomy alignment of their activities. EU Taxonomy-alignment data is not yet subject to a review by third parties. The Sub-fund only makes investments in equity and therefore it does not have sovereign exposures. The expected level of alignment with and without sovereign bonds is the same.


January 2023 876 / 1075

Enabling activities directly enable other activities to make a substantial contribution to an environmental objective. **Transitional** activities are activities for which low-carbon alternatives are not yet available ad among others have greenhouse gas emission levels corresponding to the best performance.

are environmentally sustainable investments that do not take into account the criteria for environmentally sustainable economic activities under the EU Taxonomy.

The two graphs below show in green the minimum percentage of investments that are aligned with the EU Taxonomy. As there is no appropriate methodology to determine the Taxonomy-alignment of sovereign bonds*, the first graph shows the Taxonomy alignment in relation to all the investments of the financial product including sovereign bonds, while the second graph shows the Taxonomy alignment only in relation to the investments of the financial product other than sovereign bonds.





- * For the purpose of these graphs, 'sovereign bonds' consist of all sovereign exposures
 - What is the minimum share of investments in transitional and enabling activities?

0%

What is the minimum share of sustainable investments with an environmental objective that are not aligned with the EU Taxonomy?

The Sub-fund intends to make sustainable investments, measured as positive scores via Robeco's SDG Framework. Among those could be investments with environmental objectives that do not qualify as Taxonomy-aligned. The environmental objectives of the Sub-fund are attained by investing in companies that score positively on SDG 12 (Responsible consumption and production), SDG 13 (Climate action), SDG 14 (Life below water), and SDG 15 (Life on land) in Robeco's SDG Framework. While the sum of sustainable investments with an environmental objective and socially sustainable investments always adds up to the Subfund's minimum proportion of 90% sustainable investments, we do not commit to a minimum share of sustainable investments with an environmental objective because the Sub-fund's investment strategy does not have a specific environmental investment objective. Therefore, the minimum share of sustainable investments with an environmental objective is 0%.

What is the minimum share of sustainable investments with a social objective?

The Sub-fund intends to make sustainable investments, measured as positive scores via Robeco's SDG Framework. Among those could be investments with social objectives. The social objectives of the Sub-fund are attained by investing in companies that score positively on SDG 1 (No poverty), SDG 2 (Zero hunger), SDG 3 (Good health and well-being), SDG 4 (Quality education), SDG 5 (Gender equality), SDG 6 (Clear water and sanitation), SDG 7 (Affordable and clean energy), SDG 8 (Decent work and economic growth), SDG 9 (Industry, innovation and infrastructure), SDG 10 (Reduced inequalities), SDG 11 (Sustainable cities and communities), SDG 16 (Peace, justice and strong institutions) and SDG 17 (Partnerships for the goals), in Robeco's SDG Framework. While the sum of socially sustainable investments and sustainable investments with an environmental objective always adds up to the Sub-fund's minimum proportion of 90% sustainable investments, we do not commit to a minimum share of socially sustainable investment objective. Therefore, the minimum share of socially sustainable investment objective. Therefore, the minimum share of socially sustainable investment objective. Therefore, the minimum share of socially sustainable investments is 0%.



What investments are included under "#2 Not sustainable", what is their purpose and are there any minimum environmental or social safeguards?

The type of instruments included under "#2 Not Sustainable" and their purpose are outlined in Annex I of this Prospectus under the header 'Financial instruments and investment restrictions'. Amongst others, the use of cash, cash equivalents and derivatives is included under "#2 Not Sustainable". The Sub-fund may make use of derivatives for hedging and liquidity management. This includes the usage of derivatives to manage currency and market exposures in a cost-effective manner (in line with the investment policy). Where relevant, minimum environmental or social safeguards apply to the underlying securities.

January 2023 877 / 1075



Not applicable

How does the reference benchmark take into account sustainability factors in a way that is continuously aligned with the sustainable investment objective?

Not applicable

How is the alignment of the investment strategy with the methodology of the index ensured on a continuous basis?

Not applicable

- How does the designated index differ from a relevant broad market index?
 Not applicable
- Where can the methodology used for the calculation of the designated index be found?

Not applicable



Reference

sustainable

benchmarks are

indexes to measure

whether the financial product attains the

investment objective.

Where can I find more product specific information online?

- More product-specific information can be found on the website: https://www.robeco.com/en/funds/
- o Robeco's PAI Statement can be accessed via the following link: https://www.robeco.com/docm/docu-robeco-principal-adverse-impact-statement.pdf
- o Robeco's Good Governance test can be accessed via the following link: https://www.robeco.com/docm/docu-robeco-good-governance-policy.pdf

January 2023 878 / 1075

p) RobecoSAM Net Zero 2050 Climate Equities

Sustainable
investment means
an investment in an
economic activity
that contributes to
an environmental or
social objective,
provided that the
investment does not
significantly harm
any environmental or
social objective and
that the investee
companies follow

The EU Taxonomy is a classification system laid down in Regulation (EU) 2020/852, establishing a list of environmentally sustainable economic activities.

good governance practices.

That Regulation does not include a list of socially sustainable economic activities. Sustainable investments with an environmental objective might be aligned with the Taxonomy or not.

Pre-contractual disclosure for the financial products referred to in Article 9, paragraphs 1 to 4a, of Regulation (EU) 2019/2088 and Article 5, first paragraph, of Regulation (EU) 2020/852

Product name: RobecoSAM Net Zero 2050 Climate Equities

Legal entity identifier: 213800T59KJ3I92BUA65

Sustainable investment objective

Does this financial product have a sustainable investment objective?		
•• X Yes	• No	
It will make a minimum of sustainable investments with an environmental objective: 0% in economic activities that qualify as environmentally sustainable under the EU Taxonomy in economic activities that do not qualify as environmentally sustainable under the EU Taxonomy	It promotes Environmental/Social (E/S) characteristics and while it does not have as its objective a sustainable investment, it will have a minimum proportion of% of sustainable investments with an environmental objective in economic activities that qualify as environmentally sustainable under the EU Taxonomy with an environmental objective in economic activities that do not qualify as environmentally sustainable under the EU Taxonomy with a social objective	
It will make a minimum of sustainable investments with a social objective: 0%	It promotes E/S characteristics, but will not make any sustainable investments	

Sustainability indicators measure how the sustainable objectives of this financial product are attained.

What is the sustainable investment objective of this financial product?

The Sub-fund contributes to keeping the maximum global temperature rise well-below 2°C by reducing the carbon footprint of its global equity portfolio. The Sub-fund has a carbon-reduction objective and uses a Climate Transition Benchmark to monitor the carbon profile of the Sub-fund. The foregoing is implemented by essentially actively investing in companies that contribute to achieve Net Zero by 2050. A part of the investments made by the Sub-fund contribute to the environmental objective of Climate Mitigation under the EU Taxonomy regulation.

What sustainability indicators are used to measure the attainment of the sustainable investment objective of this financial product?

The Sub-fund has the following sustainability indicators:

1. The Sub-fund's weighted carbon footprint score compared to the Climate Transition Benchmark.

January 2023 879 / 1075

- 2. The % of companies with a Net Zero target 2050 or earlier.
- 3. The % of investments in securities that are on Robeco's Exclusion list as result of the application of Robeco's Exclusion policy.
- 4. The number of companies that are in violation of the UNGPs or OECD Guidelines for Multinational Enterprises.
- 5. The number of holdings and agenda items voted.

How do sustainable investments not cause significant harm to any environmental or social sustainable investment objective?

The sustainable investments do no significant harm to any environmental or social sustainable investment objective by considering a principal adverse impact and aligning with the OECD Guidelines for Multinational Enterprises and the UN Guiding Principles on Business and Human Rights. In addition, sustainable investments made through the Paris Aligned Benchmark follow eligibility requirements as per Article 12 of the EU regulation Paris-aligned Benchmarks and sustainability-related disclosures for benchmarks and follows Robeco's Exclusion policy. In accordance with Robeco's SDG framework, any off benchmark investments are only considered by the Sub-fund when they have a positive contribution to the UN SDGs and therefore not cause significant harm to any environmental or social sustainable investment objective.

— How have the indicators for adverse impacts on sustainability factors been taken into account?

All sustainable investments are constituents of Climate Transition Benchmark, or follow the benchmark methodology. The benchmark methodology directly assesses the following PAI indicators:

- Table 1, PAI 2 (Carbon Footprint)
- Table 1, PAI 4 (Exposure to companies in the fossil fuel sector)
- Table 1, PAI 10 (Violations of the UN Global Compact principles and Organisation for Economic Cooperation and Development (OECD) Guidelines for Multinational Enterprises)
- Table 1, PAI 14 (Exposure to controversial weapons)

Post-investment, the Sub-fund assesses the performance on all mandatory PAI indicators on a regular basis.

How are the sustainable investments aligned with the OECD Guidelines for Multinational Enterprises and the UN Guiding Principles on Business and Human Rights?

The sustainable investments are aligned with the OECD Guidelines for Multinational Enterprises and the UN Guiding Principles on Business and Human Rights via both Robeco's Exclusion Policy as well as the methodology of the benchmark provider.

Does this financial product consider principal adverse impacts on sustainability factors?



Yes

The Sub-fund considers principal adverse impacts on sustainability factors as referred to in Annex 1 of the SFDR Delegated Act.

Pre-investment, the following principal adverse impacts on sustainability factors are considered:

- o Via the applied normative and activity-based exclusions, the following PAIs are considered:
- Exposure to companies active in the fossil fuel sector (PAI 4, Table 1)
- Violations of the UN Global Compact Principles and Organisation for Economic Cooperation and Development (OECD) Guidelines for Multinational Enterprises (PAI 10, Table 1)
- Activities negatively affecting biodiversity-sensitive areas (PAI 7, Table 1). The consideration of this PAI is currently restricted to applying exclusions to palm oil producing companies and for any breaches to the UNGC, UNGP and OECD Guidelines for Multinational Enterprises in relation to biodiversity.
- Exposure to controversial weapons (anti-personnel mines, cluster munitions, chemical weapons (PAI 14, Table 1)
- o Via the environmental footprint performance targets of the Sub-Fund, the following PAIs are considered:
- Carbon footprint (PAI 2, Table 1), via the Climate Transition Benchmark

Post-investment, the following principal adverse impacts on sustainability factors are taken into account:

Principal adverse impacts are the most significant negative impacts of investment decisions on sustainability factors relating to environmental, social and employee matters, respect for human rights, anticorruption and anti-

bribery matters.

January 2023 880 / 1075

- Via the application of the voting policy, the following PAIs are considered:
- All indicators related to GHG emissions (PAI 1-6, Table 1)
- Indicators in related to social and employee matters (PAI 10-13, Table 1; PAI 5-8, Table 3)
- Via Robeco's entity engagement program, the following PAIs are considered:
- All indicators related to Climate and other environment-related indicators (PAI 1-9, Table 1)
- Violations of the UN Global Compact Principles and Organisation for Economic Cooperation and Development (OECD) Guidelines for Multinational Enterprises (PAI 10, Table 1)
- Activities negatively affecting biodiversity sensitive areas (PAI 7, Table 1). The consideration of this PAI is currently restricted to applying exclusions to palm oil producing companies and for any breaches to the UNGC, UNGP and OECD Guidelines for Multinational Enterprises in relation to
- In addition, based on a yearly review of Robeco's performance on all mandatory and selected voluntary indicators, holdings of the Sub-fund that cause adverse impact might be selected for engagement.

More information is available via Robeco's Principal Adverse Impact Statement, published on Robeco's website. The Sub-fund will periodically report how it has considered the principal adverse impacts of its investments in the Company's annual report, which will be made available each year on or before 30 April at the Sub-fund page highlighted in final section of this document.



No



What investment strategy does this financial product follow?

RobecoSAM Net Zero 2050 Climate Equities is an actively managed fund that invests in companies in developed markets who have the objective to contribute to keeping the maximum global temperature rise well-below 2°C and those that have set Net Zero commitments. The selection of these stocks is based on fundamental analysis as described in the Investment policy strategy paragraph in Appendix I of this Prospectus. The strategy integrates sustainability indicators on a continuous basis as part of the stock selection process. Amongst others, the Sub-fund applies norms-based and activity-based exclusions, Robeco's good governance policy and considers Principal Adverse Impacts in the investment process.

What are the binding elements of the investment strategy used to select the investments to attain the sustainable investment objective?

The Sub-fund has the following binding elements:

- The Sub-fund's weighted carbon footprint score is equal or better than that of the Climate Transition Benchmark.
- The Sub-fund's portfolio consists of at least 75% of companies with an established Net Zero target by 2050 or earlier.
- The Sub-fund does not invest in activities that are excluded on the basis of Article 12 of the EU regulation Climate Transition Benchmarks, EU Paris-aligned Benchmarks and sustainability-related disclosures for benchmarks as applicable. In addition, the Sub-fund's portfolio complies with Robeco's Exclusion Policy (https://www.robeco.com/docm/docu-exclusion-policy.pdf), that is based on exclusion criteria with regards to products and business practices that Robeco believes are detrimental to society and incompatible with sustainable investment strategies. This means that the Sub-fund has 0% exposure to excluded securities, taking into account a grace period. Information with regards to the effects of the exclusions on the Sub-fund's universe can be found at https://www.robeco.com/docm/docu-exclusion-
- The Sub-fund avoids investment in companies that are in breach of the ILO standards, UNGPs, UNGC or OECD Guidelines for Multinational Enterprises. Companies that breach these international norms will be excluded from the investment universe.
- All equity holdings have a granted right to vote and Robeco exerts that right by voting according to Robeco's Proxy Voting Policy, unless impediments occur (e.g. share blocking). Robeco's Proxy Voting Policy can be found at https://www.robeco.com/docm/docu-robeco-stewardship-policy.pdf.
 - What is the policy to assess good governance practices of the investee companies?

The investment **strategy** guides investment decisions based on factors such as investment objectives and risk tolerance.

> January 2023 881 / 1075

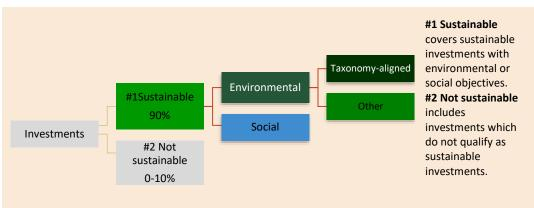
Robeco has a Good Governance policy to assess governance practices of companies. The policy describes how Robeco determines if and when a company does not follow good governance practices and is therefore excluded from the initial investment universe for Article 8 and 9 products. Robeco's Good Governance policy applies to the Sub-fund and tests on a set of governance criteria that reflect widely recognized industry-established norms and include topics as employee relations, management structure, tax compliance and remuneration. A link to the good governance test is made available in the final section of this document.



What is the asset allocation and the minimum share of sustainable investments?

The Sub-Fund plans to make a minimum of 90% sustainable investments, measured by the by holdings that are part of the Climate Transition Benchmark. The investments in the category non-sustainable, estimated between 0-10%, are mostly in cash and cash equivalents. The planned asset allocation is monitored continuously, and evaluated on a yearly basis.

The Sub-Fund plans to make a minimum of 90% sustainable investments, measured either by by holdings that are part of the Climate Transition Benchmark or holdings that have a positive score via Robeco's SDG Framework. The Sub-fund plans to make a minimum of 90% of sustainable investments with an environmental objective by investing in constituents of the Climate Transition Benchmark. The investments in the category non-sustainable, estimated between 0-10%, are mostly in cash and cash equivalents. The planned asset allocation is monitored continuously, and evaluated on a yearly basis.



penditure apEx) showing a green How does the use of derivatives attain the sustainable investment

objective?

The Sub-fund does not make use of derivatives to attain the sustainable objective promoted by the financial product. The Sub-fund may make use of derivatives for hedging and liquidity management. This includes the usage of derivatives to manage currency and market exposures in a cost-effective manner. To that purpose exchange traded and over-the-counter derivatives linked to equity indices and currencies are permitted. In case the Sub-fund uses derivatives, the underlying shall comply with the investment policy. Where relevant, minimum environmental or social safeguards are taken into account.



To what minimum extent are sustainable investments with an environmental objective aligned with the EU Taxonomy?

The Sub-fund intends to contribute to the climate change mitigation objective under the EU Taxonomy. The Sub-fund commits to a minimum share of 0% of Taxonomy-aligned activities. The Sub-fund intends to increase the minimum share of Taxonomy aligned activities for the Sub-fund once data availability in relation to the EU Taxonomy improves and stabilises.

The Sub-fund will report on Taxonomy-aligned investment in the periodic disclosures. In the future, once data-availability in relation to the EU Taxonomy will improve, Robeco might consider setting a target based on turnover or CAPEX. Robeco currently relies on third-party data in relation to the EU Taxonomy, including data in relation to companies that do not disclose on the EU Taxonomy alignment of their activities. EU Taxonomy-alignment data is not yet subject to a review by third parties. Given the current commitment, the expected level of alignment with and without sovereign bonds is the same.

Asset allocation describes the share of investments in specific assets.

Taxonomy-aligned activities are expressed as a share of:


- turnover
 reflecting the
 share of revenue
 from green
 activities of
 investee
 companies
- capital
 expenditure
 (CapEx) showing
 the green
 investments made
 by investee
 companies, e.g. for
 a transition to a
 green economy.
- operational expenditure (OpEx) reflecting green operational activities of investee companies.


January 2023 882 / 1075

Enabling activities directly enable other activities to make a substantial contribution to an environmental objective. **Transitional** activities are activities for which low-carbon alternatives are not yet available ad among others have greenhouse gas emission levels corresponding to the best performance.

are environmentally sustainable investments that do not take into account the criteria for environmentally sustainable economic activities under the EU Taxonomy.

The two graphs below show in green the minimum percentage of investments that are aligned with the EU Taxonomy. As there is no appropriate methodology to determine the Taxonomy-alignment of sovereign bonds*, the first graph shows the Taxonomy alignment in relation to all the investments of the financial product including sovereign bonds, while the second graph shows the Taxonomy alignment only in relation to the investments of the financial product other than sovereign bonds.





- * For the purpose of these graphs, 'sovereign bonds' consist of all sovereign exposures
 - What is the minimum share of investments in transitional and enabling activities?

0%



What is the minimum share of sustainable investments with an environmental objective that are not aligned with the EU Taxonomy?

The Sub-fund makes sustainable investments with environmental objectives that do qualify as Taxonomy-aligned. The environmental objectives of the Sub-fund are attained by investing in companies with a low carbon footprint, in line with a low carbon scenario. However, some of these companies with a low carbon footprint may not be exposed to activities that are eligible under the EU Taxonomy.



What is the minimum share of sustainable investments with a social objective?

0%. The Sub-fund does not intend to make investments to sustainable investments with a social objective. However, it cannot be disregarded that some companies contribute to social objectives either by being a part of the Climate Transition Benchmark or holdings that have a positive score via Robeco's SDG Framework.



What investments are included under "#2 Not sustainable", what is their purpose and are there any minimum environmental or social safeguards?

The type of instruments included under "#2 Not Sustainable" and their purpose are outlined in Annex I of this Prospectus under the header 'Financial instruments and investment restrictions'. Amongst others, the use of cash, cash equivalents and derivatives is included under "#2 Not Sustainable". The Sub-fund may make use of derivatives for hedging and liquidity management. This includes the usage of derivatives to manage currency and market exposures in a cost-effective manner (in line with the investment policy). Where relevant, minimum environmental or social safeguards apply to the underlying securities.



Is a specific index designated as a reference benchmark to meet the sustainable investment objective?

Yes, the Sub-fund uses the MSCI World Climate Change Index as a reference index to meet the carbon footprint reduction objective of the Sub-fund and thereby keeping the maximum global temperature rise well-below 2°C.

January 2023 883 / 1075

Reference benchmarks are indexes to measure whether the financial product attains the sustainable investment objective.

How does the reference benchmark take into account sustainability factors in a way that is continuously aligned with the sustainable investment objective?

Given that sustainable investment objective of the Sub-fund of reducing the carbon footprint of its portfolio, the reference index is aligned with such objective of the Sub-fund by applying in its methodology clearly defined rules for evaluating securities on their carbon footprint.

The reference index is designed to exceed the minimum standards of the EU Climate Transition Benchmark (CTB). The index is constructed by following baseline exclusions (controversial weapons, tobacco, thermal coal mining, environmental controversies) and applies constraints to ensure 30% reduction in weighted average carbon emissions intensity and a 7% reduction year-on-year. Further, equivalent ratio of weighted average "Green Revenues" to weighted average "Brown Revenues" is maintained by the index to factor in opportunities and risks of transition to a lower carbon economy.

The above aspects followed by the index align with the sustainable investment objective of the financial product.

How is the alignment of the investment strategy with the methodology of the index ensured on a continuous basis?

The methodology of the reference index follows rebalancing rules which ensures alignment with the investment strategy and objective of the Sub-fund.

MSCI uses MSCI ESG Research data (including MSCI Climate Change Metrics and MSCI Business Involvement Screening Research) as of the end of the month preceding the index reviews for the rebalancing of MSCI Climate Change index.

How does the designated index differ from a relevant broad market index?

The benchmark differs from a broad general market index in that the latter does not take into account in its methodology any criteria on the carbon reduction objective and carbon footprint of companies.

Where can the methodology used for the calculation of the designated index be found?

The index methodology can be found on the relevant webpages by the index provider: https://www.msci.com



Where can I find more product specific information online?

- More product-specific information can be found on the website: https://www.robeco.com/en/funds/
- Robeco's PAI Statement can be accessed via the following link: https://www.robeco.com/docm/docu-robeco-principal-adverse-impact-statement.pdf
- o Robeco's Good Governance test can be accessed via the following link: https://www.robeco.com/docm/docu-robeco-good-governance-policy.pdf

January 2023 884 / 1075

Sustainable

investment means

economic activity that contributes to an environmental or

social objective,

provided that the investment does not

significantly harm any environmental or social objective and that the investee companies

The **EU Taxonomy** is

system laid down in

establishing a list of

economic activities.

That Regulation does

not lay down a list of

socially sustainable

economic activities.

investments with an

environmentally

a classification

Regulation (EU)

2020/852,

sustainable

Sustainable

environmental objective might be

aligned with the

Taxonomy or not.

follow good governance

practices.

an investment in an

4. GLOBAL BOND SUB-FUNDS

a) Robeco High Yield Bonds

Pre-contractual disclosure for the financial products referred to in Article 8, paragraphs 1, 2 and 2a, of Regulation (EU) 2019/2088 and Article 6, first paragraph, of Regulation (EU) 2020/852

Product name: Robeco High Yield Bonds **Legal entity identifier:** 21380044N3COGER5OK12

Environmental and/or social characteristics

Does this financial product have a sustainable investment objective? Yes No It will make a minimum of It promotes Environmental/Social (E/S) characteristics and while it does not have as sustainable investments with an its objective a sustainable investment, it will environmental objective: % have a minimum proportion of 50% of in economic activities that sustainable investments qualify as environmentally with an environmental objective in economic sustainable under the EU × activities that qualify as environmentally Taxonomy sustainable under the EU Taxonomy in economic activities that do with an environmental objective in not qualify as environmentally economic activities that do not qualify as sustainable under the EU environmentally sustainable under the EU Taxonomy Taxonomy with a social objective It will make a minimum of It promotes E/S characteristics, but will not make any sustainable investments sustainable investments with a social objective: %

Sustainability indicators measure how the environmental or social characteristics promoted by the financial product are attained.

What environmental and/or social characteristics are promoted by this financial product?

The Sub-fund has the following E/S characteristics:

- 1. The Sub-fund promotes certain minimum environmental and social safeguards through applying exclusion criteria with regards to products and business practices that Robeco believes are detrimental to society and incompatible with sustainable investment strategies.
- 2. The Sub-fund promotes adherence to and conducting business activities in accordance with the United Nations Universal Declaration of Human Rights, the International Labor Organization's (ILO)

January 2023 885 / 1075

labor standards, the United Nations Guiding Principles for Business and Human Rights (UNGPs), the United Nations Global Compact (UNGC) and the OECD Guidelines for Multinational Enterprises, by scrutinizing companies that violate these principles.

- 3. The Sub-fund limits investing in companies with an elevated sustainability risk based on ESG risk scores whereas all such investments require separate approval of a dedicated committee that oversees that all investments are substantiated and eligible based on a fundamental review on the sustainability risk.
- 4. The Sub-fund promotes investment in green, social, sustainable and/or sustainability-linked bonds used to finance environmental and social projects.

There is no reference benchmark designated for the purpose of attaining the environmental or social characteristics promoted by the Sub-fund.

What sustainability indicators are used to measure the attainment of each of the environmental or social characteristics promoted by this financial product?

The Sub-fund has the following sustainability indicators:

- 1. The % of investments in securities that are on Robeco's Exclusion list as result of the application of Robeco's Exclusion policy.
- 2. The number of companies that are in violation of the ILO standards, UNGPs, UNGC or OECD Guidelines for Multinational Enterprises and hence are a part of the Enhanced Engagement program.
- 3. The % of holdings with an elevated sustainability risk profile.
- 4. The % of the Sub-fund invested in green, social, sustainable and/or sustainability-linked bonds.
 - What are the objectives of the sustainable investments that the financial product partially intends to make and how does the sustainable investment contribute to such objectives?

The sustainable investments aim to contribute to the UN Sustainable Development Goals, that have both social and environmental objectives. Robeco uses its proprietary SDG Framework and related SDG scores to determine which issuers constitute a sustainable investment as referred to in art 2(17) SFDR. Positive SDG scores (+1, +2, +3) are regarded as sustainable investments. Some of the sustainable investments are green bonds, and therefore contribute to the environmental objectives under EU Taxonomy. The sustainable investments aim to contribute to the UN Sustainable Development Goals, that have both social and environmental objectives. Robeco uses its proprietary SDG Framework and related SDG scores to determine which issuers constitute a sustainable investment as referred to in art 2(17) SFDR. Positive SDG scores (+1, +2, +3) are regarded as sustainable investments.

How do the sustainable investments that the financial product partially intends to make, not cause significant harm to any environmental or social sustainable investment objective?

The sustainable investments do no significant harm to any environmental or social sustainable investment objective by considering a principal adverse impact and aligning with the OECD Guidelines for Multinational Enterprises and the UN Guiding Principles on Business and Human Rights. In addition, sustainable investments score positively on Robeco's SDG Framework, and therefore do not cause significant harm.

How have the indicators for adverse impacts on sustainability factors been taken into account?

For sustainable investments that are either green, social, sustainable or sustainability-linked bonds, significant harm is avoided by the application of the Robeco's green, social, sustainable or sustainability-linked bond eligibility frameworks.

Robeco's SDG Framework is considered for the analysis of sustainable investments determined by positive scores on this framework. Robeco's SDG Framework assesses the contribution of companies to the Sustainable Development Goals (SDGs). Many PAI indicators are either directly or indirectly included in the SDG Framework to determine whether a company has significant impacts on the SDGs related to the PAI indicators. A

January 2023 886 / 1075

detailed description of the incorporation of principal adverse impacts is available via Robeco's Principal Adverse Impact Statement published on the Robeco website.

How are the sustainable investments aligned with the OECD Guidelines for Multinational Enterprises and the UN Guiding Principles on Business and Human Rights? Details:

The sustainable investments are aligned with the OECD Guidelines for Multinational Enterprises and the UN Guiding Principles on Business and Human Rights via both Robeco's Exclusion Policy and Robeco's SDG Framework.

Robeco's Exclusion Policy includes an explanation of how Robeco acts in accordance with the International Labor Organization (ILO) standards, United Nations Guiding Principles (UNGPs), United Nations Global Compact (UNGC) Principles and the Organization for Economic Co-operation and Development (OECD) Guidelines for Multinational Enterprises and is guided by these international treaties to assess the behavior of companies. Robeco continuously screens its investments for breaches of these principles. In case of a breach, the company will be excluded or engaged with, and is not considered a sustainable investment. Robeco's SDG Framework screens for breaches on these principles in the final step of the framework. In this step, Robeco checks whether the company concerned has been involved in any controversies. Involvement in any controversy will result in a negative SDG score for the company, meaning it is not a sustainable investment.

The EU Taxonomy sets out a "do not significant harm" principle by which Taxonomy-aligned investments should not significantly harm EU Taxonomy objectives and is accompanied by specific EU criteria.

The "do no significant harm" principle applies only to those investments underlying the financial product that take into account the EU criteria for environmentally sustainable economic activities. The investments underlying the remaining portion of this financial product do not take into account the EU criteria for environmentally sustainable economic activities.

Any other sustainable investments must also not significantly harm any environmental or social objectives.



Does this financial product consider principal adverse impacts on sustainability factors?

SFDR Delegated Act.

Yes, _____

The Sub-fund considers principal adverse impacts on sustainability factors as referred to in Annex I of the

Pre-investment, the following principal adverse impacts on sustainability factors are considered:

- Via the applied normative and activity-based exclusions, the following PAIs are considered:
- Exposure to companies active in the fossil fuel sector (PAI 4, Table 1)
- Violations of the UN Global Compact Principles and Organisation for Economic Cooperation and Development (OECD) Guidelines for Multinational Enterprises (PAI 10, Table 1)
- Activities negatively affecting biodiversity-sensitive areas (PAI 7, Table 1). The consideration of this PAI is currently restricted to applying exclusions to palm oil producing companies and for any breaches to the UNGC, UNGP and OECD Guidelines for Multinational Enterprises in relation to biodiversity.

Principal adverse impacts are the most significant negative impacts of investment decisions on sustainability factors relating to environmental, social and employee matters, respect for human rights, anticorruption and antibribery matters.

> January 2023 887 / 1075

- Exposure to controversial weapons (anti-personnel mines, cluster munitions, chemical weapons (PAI 14, Table 1)
- o Via the ESG integration process, as part of the investment due diligence policies and procedures, the following PAIs are considered:
- All indicators related to GHG emissions, as part of the required Climate Risk analysis (PAI 1-6, Table 1, PAI 4, Table 2)
- Water and waste indicators (PAI 7-9, Table 1)

Post-investment, the following principal adverse impacts on sustainability factors are taken into account via Robeco's entity engagement program:

- All indicators related to Climate and other environment-related indicators (PAI 1-9, Table 1)
- Violations of the UN Global Compact Principles and Organisation for Economic Cooperation and Development (OECD) Guidelines for Multinational Enterprises (PAI 10, Table 1). On an ongoing basis, the investment universe is scanned for controversial behavior in relation to the aforementioned principles and guidelines.
- In addition, based on a yearly review of Robeco's performance on all mandatory and selected voluntary indicators, holdings of the Sub-fund that cause adverse impact might be selected for engagement.

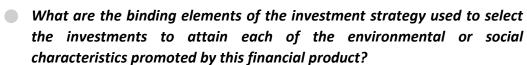
More information is available via Robeco's Principal Adverse Impact Statement, published on Robeco's website. The Sub-fund will periodically report how it has considered the principal adverse impacts of its investments in the Company's annual report, which will be made available each year on or before 30 April at the Sub-fund page highlighted in final section of this document. The Sub-fund considers principal adverse impacts on sustainability factors as referred to in Annex I of the SFDR Delegated Act.



No

What investment strategy does this financial product follow?

Robeco High Yield Bonds is an actively managed fund that invests in high yield corporate bonds. The selection of these bonds is based on fundamental analysis as described in the Investment policy strategy paragraph in Appendix I of this Prospectus. The strategy integrates sustainability indicators on a continuous basis as part of the bond selection process. Amongst others, the Sub-fund applies norms-based, activity-based and regional exclusions, Robeco's good governance policy and considers Principal Adverse Impacts in the investment process.



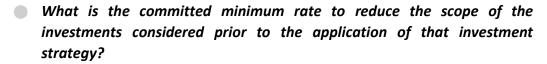
The Sub-fund has the following binding elements:

- The Sub-fund's portfolio complies with Robeco's Exclusion Policy (https://www.robeco.com/docm/docu-exclusion-policy.pdf), that is based on exclusion criteria with regards to products and business practices that Robeco believes are detrimental to society and incompatible with sustainable investment strategies. This means that the Sub-fund has 0% exposure to excluded securities, taking into account a grace period. Information with regards to the effects of the exclusions on the Sub-fund's universe can be found at https://www.robeco.com/docm/docu-exclusion-list.pdf
- 2. The Sub-fund scrutinizes investment in companies that are in breach of the ILO standards, UNGPs, UNGC or OECD Guidelines for Multinational Enterprises. If a company in the portfolio breaches one of the international guidelines during the investment period, the company will become part of the Enhanced Engagement program.
- 3. Investments with an elevated sustainability risk are defined by Robeco as companies with an ESG Risk Rating of 40 and higher. The Sub-fund is limited to a maximum exposure of 10% to investments with an elevated sustainability risk, based on the market weight in the portfolio taking into account regional differences and benchmark. Each investment with an ESG Risk rating of higher than 40 requires separate approval by a dedicated committee of SI specialists, compliance and risk management that oversees the bottom-up sustainability analysis.
- 4. The Sub-fund invests a minimum of 2% in green, social, sustainable, and/or sustainability-linked bonds.

The investment strategy guides investment decisions based on factors such as investment objectives and risk tolerance.

January 2023 888 / 1075

Good governance practices include sound management structures, employee relations, remuneration of staff and tax compliance.



The Sub-Fund does not commit to a minimum rate to reduce the scope of investments prior to the application of the investment strategy.

What is the policy to assess good governance practices of the investee companies?

Robeco has a Good Governance policy to assess governance practices of companies. The policy describes how Robeco determines if and when a company does not follow good governance practices and is therefore excluded from the initial investment universe for Article 8 and 9 products. Robeco's Good Governance policy applies to the Sub-fund and tests on a set of governance criteria that reflect widely recognized industry-established norms and include topics as employee relations, management structure, tax compliance and remuneration. A link to the good governance test is made available in the final section of this document.



What is the asset allocation planned for this financial product?

At least 90% of the investments are aligned with the E/S characteristics of the Sub-fund. The Sub-fund plans to make a minimum of 50% sustainable investments, measured by either being positive scores via Robeco's SDG Framework or investments in green, social, sustainable or sustainability-linked bonds. The investments in the category Other, estimated between 0-10%, are mostly in cash and cash equivalents. The planned asset allocation is monitored continuously, and evaluated on a yearly basis.

#1A Sustainable 50% #1B Other E/S characteristics 90% #2 Other 0-10%

#1 Aligned with E/S characteristics includes the investments of the financial product used to attain the environmental or social characteristics promoted by the financial product.

#20ther includes the remaining investments of the financial product which are neither aligned with the environmental or social characteristics, nor are qualified as sustainable investments.

The category **#1 Aligned with E/S characteristics** covers:

- The sub-category **#1A Sustainable** covers sustainable investments with environmental or social objectives.
- The sub-category **#1B Other E/S characteristics** covers investments aligned with the environmental or social characteristics that do not qualify as sustainable investments.

Asset allocation describes the share of investments in

specific assets.

Taxonomy-aligned activities are expressed as a share of:

- turnover
 reflecting the
 share of revenue
 from green
 activities of
 investee
 companies
- capital
 expenditure
 (CapEx) showing
 the green
 investments made
 by investee
 companies, e.g. for
 a transition to a
 green economy.
- operational expenditure (OpEx) reflecting green operational activities of investee companies.

How does the use of derivatives attain the environmental or social characteristics promoted by the financial product?

The Sub-fund does not make use of derivatives to attain the environmental or social characteristics promoted by the financial product. The Sub-fund may make use of derivatives for both hedging, liquidity and efficient portfolio management as well as investment purposes in the global fixed income, money market, interest rates and currency markets. In case the Sub-fund uses derivatives, the underlying shall comply with the investment policy of the Sub-fund. Where relevant, minimum environmental or social safeguards are taken into account.

January 2023 889 / 1075

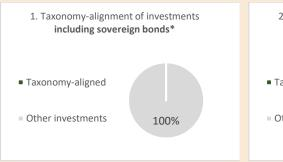
Enabling activities directly enable other activities to make a substantial contribution to an environmental objective. **Transitional** activities are activities for which low-carbon alternatives are not yet available ad among others have greenhouse gas emission levels corresponding to the best performance.




To what minimum extent are sustainable investments with an environmental objective aligned with the EU Taxonomy?

0%. The Sub-fund intends to contribute to all 6 environmental objectives under the EU Taxonomy via the investments in green bonds. The Sub-fund commits to a minimum share of 0% of Taxonomy-aligned activities. The Sub-fund intends to increase the minimum share of Taxonomy aligned activities for the Sub-fund, based on use of proceeds, once data availability in relation to the EU Taxonomy for Green bonds improves and stabilises. The Sub-fund will report on Taxonomy-aligned investment in the periodic disclosures. For investments in corporate bonds, the Sub-fund will report on turnover. Given the lack of data on the EU Taxonomy for green bonds in the market, Robeco relies on internal analysis for the time being. EU Taxonomy-alignment data is not yet subject to a review by third parties. The expected level of alignment with and without sovereign bonds is the same.

The two graphs below show in green the minimum percentage of investments that are aligned with the EU Taxonomy. As there is no appropriate methodology to determine the Taxonomy-alignment of sovereign bonds*, the first graph shows the Taxonomy alignment in relation to all the investments of the financial product including sovereign bonds, while the second graph shows the Taxonomy alignment only in relation to the investments of the financial product other than sovereign bonds.





- For the purpose of these graphs, 'sovereign bonds' consist of all sovereign exposures
- What is the minimum share of investments in transitional and enabling activities?

What is the minimum share of sustainable investments with an environmental objective that are not aligned with the EU Taxonomy?

Green bonds may invest (part of) their use of proceeds in economic activities that do not qualify as environmentally sustainable under the EU Taxonomy. In addition, the Sub-fund intends to make sustainable investments measured as positive scores via Robeco's SDG Framework. Among those could be investments with environmental objectives that do not qualify as Taxonomy-aligned. The environmental objectives of the Sub-fund are attained by investing in companies that score positively on SDG 12 (Responsible consumption and production), SDG 13 (Climate action), SDG 14 (Life below water), and SDG 15 (Life on land) in Robeco's SDG Framework.

While the sum of sustainable investments with an environmental objective and socially sustainable investments always adds up to the Sub-fund's minimum proportion of 50% sustainable investments, we do not commit to a minimum share of sustainable investments with an environmental objective because the Sub-fund's investment strategy does not have a specific environmental investment objective. Therefore, the minimum share of sustainable investments with an environmental objective is 0%.

January 2023 890 / 1075



What is the minimum share of socially sustainable investments?

Social, sustainable or sustainability-linked bonds may invest (part of) their use of proceeds in economic activities that contribute to a social objective.

In addition, the Sub-fund intends to make sustainable investments, measured as positive scores via Robeco's SDG Framework. Among those could be investments with social objectives. The social objectives of the Sub-fund are attained by investing in companies that score positively on SDG 1 (No poverty), SDG 2 (Zero hunger), SDG 3 (Good health and well-being), SDG 4 (Quality education), SDG 5 (Gender equality), SDG 6 (Clear water and sanitation), SDG 7 (Affordable and clean energy), SDG 8 (Decent work and economic growth), SDG 9 (Industry, innovation and infrastructure), SDG 10 (Reduced inequalities), SDG 11 (Sustainable cities and communities), SDG 16 (Peace, justice and strong institutions) and SDG 17 (Partnerships for the goals), in Robeco's SDG Framework.

While the sum of socially sustainable investments and sustainable investments with an environmental objective always adds up to the Sub-fund's minimum proportion of 50% sustainable investments, we do not commit to a minimum share of socially sustainable investments because the Sub-fund's investment strategy does not have a specific socially sustainable investment objective. Therefore, the minimum share of socially sustainable investments is 0%.



What investments are included under "#2 Other", what is their purpose and are there any minimum environmental or social safeguards?

The type of instruments included under "#2 Other" and their purpose are outlined in Annex I of this Prospectus under the header 'Financial instruments and investment restrictions'. Amongst others, the use of cash, cash equivalents and derivatives is included under "#2 Other". The Sub-fund may make use of derivatives for hedging, liquidity and efficient portfolio management as well as investment purposes (in line with the investment policy). Where relevant, minimum environmental or social safeguards apply to the underlying securities.



Is a specific index designated as a reference benchmark to determine whether this financial product is aligned with the environmental and/or social characteristics that it promotes?

Not applicable.

How is the reference benchmark continuously aligned with each of the environmental or social characteristics promoted by the financial product?

Not applicable.

How is the alignment of the investment strategy with the methodology of the index ensured on a continuous basis?

Not applicable.

How does the designated index differ from a relevant broad market index?

Not applicable.

Where can the methodology used for the calculation of the designated index be found?

Not applicable.

Reference benchmarks are indexes to measure whether the financial product attains the environmental or social characteristics that they promote.

January 2023 891 / 1075





Where can I find more product specific information online?

- More product-specific information can be found on the website: : https://www.robeco.com/en/funds/
- o Robeco's PAI Statement can be accessed via the following link: https://www.robeco.com/docm/docu-robeco-principal-adverse-impact-statement.pdf
- o Robeco's Good Governance test can be accessed via the following link: https://www.robeco.com/docm/docu-robeco-good-governance-policy.pdf

January 2023 892 / 1075

b) Robeco Global Credits

Pre-contractual disclosure for the financial products referred to in Article 8, paragraphs 1, 2 and 2a, of Regulation (EU) 2019/2088 and Article 6, first paragraph, of Regulation (EU) 2020/852

Product name: Robeco Global Credits

Legal entity identifier: 5493003I7YFQHV1J8E29

Environmental and/or social characteristics

Does this financial product have a sustainable investment objective?		
Yes	• No	
It will make a minimum of sustainable investments with an environmental objective:% in economic activities that qualify as environmentally sustainable under the EU Taxonomy in economic activities that do not qualify as environmentally sustainable under the EU Taxonomy	It promotes Environmental/Social (E/S) characteristics and while it does not have as its objective a sustainable investment, it will have a minimum proportion of 50% of sustainable investments with an environmental objective in economic activities that qualify as environmentally sustainable under the EU Taxonomy with an environmental objective in economic activities that do not qualify as environmentally sustainable under the EU Taxonomy with a social objective	
It will make a minimum of sustainable investments with a social objective:%	It promotes E/S characteristics, but will not make any sustainable investments	

environmentally sustainable economic activities. That Regulation does not lay down a list of socially sustainable economic activities. Sustainable investments with an environmental objective might be aligned with the

Taxonomy or not.

Sustainable investment means an investment in an

economic activity

social objective, provided that the investment does not significantly harm any environmental or social objective and that the investee companies

follow good governance practices.

The **EU Taxonomy** is a classification system laid down in Regulation (EU) 2020/852,

establishing a list of

that contributes to an environmental or



Sustainability indicators measure how the environmental or social characteristics promoted by the financial product are

attained.

What environmental and/or social characteristics are promoted by this financial product?

The Sub-fund has the following E/S characteristics:

- 1. The Sub-fund promotes certain minimum environmental and social safeguards through applying exclusion criteria with regards to products and business practices that Robeco believes are detrimental to society and incompatible with sustainable investment strategies.
- 2. The Sub-fund promotes adherence to and conducting business activities in accordance with the United Nations Universal Declaration of Human Rights, the International Labor Organization's (ILO) labor standards, the United Nations Guiding Principles for Business and Human Rights (UNGPs), the United Nations Global Compact (UNGC) and the OECD Guidelines for Multinational Enterprises, by scrutinizing companies that violate these principles.

January 2023 893 / 1075

- 3. The Sub-fund limits investing in companies with an elevated sustainability risk based on ESG risk scores whereas all such investments require separate approval of a dedicated committee that oversees that all investments are substantiated and eligible based on a fundamental review on the sustainability risk.
- 4. The Sub-fund promotes investment in green, social, sustainable and/or sustainability-linked bonds used to finance environmental and social projects. The Sub-fund promotes certain minimum environmental and social safeguards through applying exclusion criteria with regards to products and business practices that Robeco believes are detrimental to society and incompatible with sustainable investment strategies.

There is no reference benchmark designated for the purpose of attaining the environmental or social characteristics promoted by the Sub-fund.

What sustainability indicators are used to measure the attainment of each of the environmental or social characteristics promoted by this financial product?

The Sub-fund has the following sustainability indicators:

- 1. The % of investments in securities that are on Robeco's Exclusion list as result of the application of Robeco's Exclusion policy.
- 2. The number of companies that are in violation of the ILO standards, UNGPs, UNGC or OECD Guidelines for Multinational Enterprises and hence are a part of the Enhanced Engagement program.
- 3. The % of holdings with an elevated sustainability risk profile.
- 4. The % of the Sub-fund invested in green, social, sustainable and/or sustainability-linked bonds. The % of investments in securities that are on Robeco's Exclusion list as result of the application of Robeco's Exclusion policy.
 - What are the objectives of the sustainable investments that the financial product partially intends to make and how does the sustainable investment contribute to such objectives?

The sustainable investments aim to contribute to the UN Sustainable Development Goals, that have both social and environmental objectives. Robeco uses its proprietary SDG Framework and related SDG scores to determine which issuers constitute a sustainable investment as referred to in art 2(17) SFDR. Positive SDG scores (+1, +2, +3) are regarded as sustainable investments. Some of the sustainable investments are green bonds, and therefore contribute to the environmental objectives under EU Taxonomy.

How do the sustainable investments that the financial product partially intends to make, not cause significant harm to any environmental or social sustainable investment objective?

The sustainable investments do no significant harm to any environmental or social sustainable investment objective by considering a principal adverse impact and aligning with the OECD Guidelines for Multinational Enterprises and the UN Guiding Principles on Business and Human Rights. In addition, sustainable investments score positively on Robeco's SDG Framework or are assessed by either Robeco's Green Bond Framework or Social Bond Framework, and therefore do not cause significant harm.

How have the indicators for adverse impacts on sustainability factors been taken into account?

For sustainable investments that are either green, social, sustainable or sustainability-linked bonds, significant harm is avoided by the application of the Robeco's green, social, sustainable or sustainability-linked bond eligibility frameworks.

Robeco's SDG Framework is considered for the analysis of sustainable investments determined by positive scores on this framework. Robeco's SDG Framework assesses the contribution of companies to the Sustainable Development Goals (SDGs). Many PAI indicators are either directly or indirectly included in the SDG Framework to determine whether a company has significant impacts on the SDGs related to the PAI indicators. A detailed description of the incorporation of principal adverse impacts is available via Robeco's Principal Adverse Impact Statement published on the Robeco website.

January 2023 894 / 1075

— How are the sustainable investments aligned with the OECD Guidelines for Multinational Enterprises and the UN Guiding Principles on Business and Human Rights? Details:

The sustainable investments are aligned with the OECD Guidelines for Multinational Enterprises and the UN Guiding Principles on Business and Human Rights via both Robeco's Exclusion Policy and Robeco's SDG Framework.

Robeco's Exclusion Policy includes an explanation of how Robeco acts in accordance with the International Labor Organization (ILO) standards, United Nations Guiding Principles (UNGPs), United Nations Global Compact (UNGC) Principles and the Organization for Economic Co-operation and Development (OECD) Guidelines for Multinational Enterprises and is guided by these international treaties to assess the behavior of companies. Robeco continuously screens its investments for breaches of these principles. In case of a breach, the company will be excluded or engaged with, and is not considered a sustainable investment. Robeco's SDG Framework screens for breaches on these principles in the final step of the framework. In this step, Robeco checks whether the company concerned has been involved in any controversies. Involvement in any controversy will result in a negative SDG score for the company, meaning it is not a sustainable investment.

The EU Taxonomy sets out a "do not significant harm" principle by which Taxonomy-aligned investments should not significantly harm EU Taxonomy objectives and is accompanied by specific EU criteria.

The "do no significant harm" principle applies only to those investments underlying the financial product that take into account the EU criteria for environmentally sustainable economic activities. The investments underlying the remaining portion of this financial product do not take into account the EU criteria for environmentally sustainable economic activities.

Any other sustainable investments must also not significantly harm any environmental or social objectives.



Does this financial product consider principal adverse impacts on sustainability factors?



Yes, _____

The Sub-fund considers principal adverse impacts on sustainability factors as referred to in Annex I of the SFDR Delegated Act.

Pre-investment, the following principal adverse impacts on sustainability factors are considered:

- o Via the applied normative and activity-based exclusions, the following PAIs are considered:
- Exposure to companies active in the fossil fuel sector (PAI 4, Table 1)
- Violations of the UN Global Compact Principles and Organisation for Economic Cooperation and Development (OECD) Guidelines for Multinational Enterprises (PAI 10, Table 1)
- Activities negatively affecting biodiversity-sensitive areas (PAI 7, Table 1). The consideration of this
 PAI is currently restricted to applying exclusions to palm oil producing companies and for any
 breaches to the UNGC, UNGP and OECD Guidelines for Multinational Enterprises in relation to
 biodiversity.
- Exposure to controversial weapons (anti-personnel mines, cluster munitions, chemical weapons (PAI 14, Table 1)
- o Via the ESG integration process, as part of the investment due diligence policies and procedures, the following PAIs are considered:
- All indicators related to GHG emissions, as part of the required Climate Risk analysis (PAI 1-6, Table 1, PAI 4, Table 2)
- Water and waste indicators (PAI 7-9, Table 1)

Principal adverse impacts are the most significant negative impacts of investment decisions on sustainability factors relating to environmental, social and employee matters, respect for human rights, anticorruption and antibribery matters.

January 2023 895 / 1075

Post-investment, the following principal adverse impacts on sustainability factors are taken into account via Robeco's entity engagement program:

- All indicators related to Climate and other environment-related indicators (PAI 1-9, Table 1)
- Violations of the UN Global Compact Principles and Organisation for Economic Cooperation and Development (OECD) Guidelines for Multinational Enterprises (PAI 10, Table 1). On an ongoing basis, the investment universe is scanned for controversial behavior in relation to the aforementioned principles and guidelines.
- In addition, based on a yearly review of Robeco's performance on all mandatory and selected voluntary indicators, holdings of the Sub-fund that cause adverse impact might be selected for engagement.

More information is available via Robeco's Principal Adverse Impact Statement, published on Robeco's website. The Sub-fund will periodically report how it has considered the principal adverse impacts of its investments in the Company's annual report, which will be made available each year on or before 30 April at the Sub-fund page highlighted in final section of this document.





What investment strategy does this financial product follow?

Robeco Global Credits is an actively managed fund that invests primarily in a diversified portfolio of global investment grade corporate bonds. The selection of these bonds is based on fundamental analysis as described in the Investment policy strategy paragraph in Appendix I of this Prospectus. The strategy integrates sustainability indicators on a continuous basis as part of the bond selection process. Amongst others, the Sub-fund applies norms-based, activity-based and regional exclusions, Robeco's good governance policy and considers Principal Adverse Impacts in the investment process.

What are the binding elements of the investment strategy used to select the investments to attain each of the environmental or social characteristics promoted by this financial product?

The Sub-fund has the following binding elements:

- 1. The Sub-fund's portfolio complies with Robeco's Exclusion Policy (https://www.robeco.com/docm/docu-exclusion-policy.pdf), that is based on exclusion criteria with regards to products and business practices that Robeco believes are detrimental to society and incompatible with sustainable investment strategies. This means that the Sub-fund has 0% exposure to excluded securities, taking into account a grace period. Information with regards to the effects of the exclusions on the Sub-fund's universe can be found at https://www.robeco.com/docm/docu-exclusion-list.pdf.
- 2. The Sub-fund scrutinizes investment in companies that are in breach of the ILO standards, UNGPs, UNGC or OECD Guidelines for Multinational Enterprises. If a company in the portfolio breaches one of the international guidelines during the investment period, the company will become part of the Enhanced Engagement program.
- 3. Investments with an elevated sustainability risk are defined by Robeco as companies with an ESG Risk Rating of 40 and higher. The Sub-fund is limited to a maximum exposure of 3% to investments with an elevated sustainability risk, based on the market weight in the portfolio taking into account regional differences and benchmark. Each investment with an ESG Risk rating of higher than 40 requires separate approval by a dedicated committee of SI specialists, compliance and risk management that oversees the bottom-up sustainability analysis.
- **4.** The Sub-fund invests a minimum of 5% in green, social, sustainable, and/or sustainability-linked bonds.
 - What is the committed minimum rate to reduce the scope of the investments considered prior to the application of that investment strategy?

The Sub-Fund does not commit to a minimum rate to reduce the scope of investments prior to the application of the investment strategy.

The investment strategy guides investment decisions based on factors such as investment objectives and risk tolerance.

January 2023 896 / 1075

Good governance practices include sound management structures, employee relations, remuneration of staff and tax compliance.

What is the policy to assess good governance practices of the investee companies?

Robeco has a Good Governance policy to assess governance practices of companies. The policy describes how Robeco determines if and when a company does not follow good governance practices and is therefore excluded from the initial investment universe for Article 8 and 9 products. Robeco's Good Governance policy applies to the Sub-fund and tests on a set of governance criteria that reflect widely recognized industry-established norms and include topics as employee relations, management structure, tax compliance and remuneration. A link to the good governance test is made available in the final section of this document.

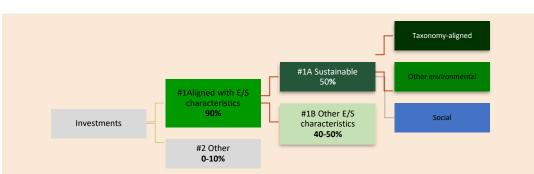
What is the asset allocation planned for this financial product?

At least 90% of the investments are aligned with the E/S characteristics of the Sub-fund. The Sub-fund plans to make a minimum of 60% sustainable investments, measured by positive scores via Robeco's SDG Framework. The investments in the category Other, estimated between 0-10%, are mostly in cash and cash equivalents. The planned asset allocation is monitored continuously, and evaluated on a yearly basis.

Asset allocation describes the share of investments in specific assets.

Taxonomy-aligned activities are expressed as a share of:

- turnover
 reflecting the
 share of revenue
 from green
 activities of
 investee
 companies
- expenditure
 (CapEx) showing
 the green
 investments made
 by investee
 companies, e.g. for
 a transition to a
 green economy.
- operational expenditure (OpEx) reflecting green operational activities of investee companies.



#1 Aligned with E/S characteristics includes the investments of the financial product used to attain the environmental or social characteristics promoted by the financial product.

#20ther includes the remaining investments of the financial product which are neither aligned with the environmental or social characteristics, nor are qualified as sustainable investments.

The category **#1 Aligned with E/S characteristics** covers:

- The sub-category **#1A Sustainable** covers sustainable investments with environmental or social objectives.
- The sub-category **#1B Other E/S characteristics** covers investments aligned with the environmental or social characteristics that do not qualify as sustainable investments.

How does the use of derivatives attain the environmental or social characteristics promoted by the financial product?

The Sub-fund does not make use of derivatives to attain the environmental or social characteristics promoted by the financial product. The Sub-fund may make use of derivatives for both hedging, liquidity and efficient portfolio management as well as investment purposes in the global fixed income, money market, interest rates and currency markets. In case the Sub-fund uses derivatives, the underlying shall comply with the investment policy of the Sub-fund. Where relevant, minimum environmental or social safeguards are taken into account

To what minimum extent are sustainable investments with an environmental objective aligned with the EU Taxonomy?

0%. The Sub-fund intends to contribute to all 6 environmental objectives under the EU Taxonomy via the investments in green bonds. The Sub-fund commits to a minimum share of 0% of Taxonomy-aligned activities. The Sub-fund intends to increase the minimum share of Taxonomy aligned activities for the Sub-fund, based on use of proceeds, once data availability in relation to the EU Taxonomy for green bonds improves and stabilises.

January 2023 897 / 1075


100%

Enabling activities directly enable other activities to make a substantial contribution to an environmental objective. Transitional activities are activities for which low-carbon alternatives are not yet available and among others have greenhouse gas emission levels corresponding to the best performance.

sustainable investments with an environmental objective that **do** not take into account the criteria for environmentally sustainable economic activities under the EU Taxonomy.

The Sub-fund will report on Taxonomy-aligned investment in the periodic disclosures. For investments in corporate bonds, the Sub-fund will report on turnover. Given the lack of data on the EU Taxonomy for green bonds in the market, Robeco relies on internal analysis for the time being. EU Taxonomy-alignment data is not yet subject to a review by third parties. The expected level of alignment with and without sovereign bonds is the same.

The two graphs below show in green the minimum percentage of investments that are aligned with the EU Taxonomy. As there is no appropriate methodology to determine the Taxonomy-alignment of sovereign bonds*, the first graph shows the Taxonomy alignment in relation to all the investments of the financial product including sovereign bonds, while the second graph shows the Taxonomy alignment only in relation to the investments of the financial product other than sovereign bonds.



What is the minimum share of investments in transitional and enabling activities?

0%

What is the minimum share of sustainable investments with an environmental objective that are not aligned with the EU Taxonomy?

Green bonds may invest (part of) their use of proceeds in economic activities that do not qualify as environmentally sustainable under the EU Taxonomy. In addition, the Sub-fund intends to make sustainable investments measured as positive scores via Robeco's SDG Framework. Among those could be investments with environmental objectives that do not qualify as Taxonomy-aligned. The environmental objectives of the Sub-fund are attained by investing in companies that score positively on SDG 12 (Responsible consumption and production), SDG 13 (Climate action), SDG 14 (Life below water), and SDG 15 (Life on land) in Robeco's SDG Framework.

While the sum of sustainable investments with an environmental objective and socially sustainable investments always adds up to the Sub-fund's minimum proportion of 50% sustainable investments, we do not commit to a minimum share of sustainable investments with an environmental objective because the Sub-fund's investment strategy does not have a specific environmental investment objective. Therefore, the minimum share of sustainable investments with an environmental objective is 0%.

What is the minimum share of socially sustainable investments?

Social, sustainable or sustainability-linked bonds may invest (part of) their use of proceeds in economic activities that contribute to a social objective.

In addition, the Sub-fund intends to make sustainable investments, measured as positive scores via Robeco's SDG Framework. Among those could be investments with social objectives. The social objectives of the Subfund are attained by investing in companies that score positively on SDG1 (No poverty), SDG2 (Zero hunger), SDG 3 (Good health and well-being), SDG 4 (Quality education), SDG 5 (Gender equality), SDG 6 (Clear water and sanitation), SDG 7 (Affordable and clean energy), SDG 8 (Decent work and economic growth), SDG 9 (Industry, innovation and infrastructure), SDG 10 (Reduced inequalities), SDG 11 (Sustainable cities and communities), SDG 16 (Peace, justice and strong institutions) and SDG 17 (Partnerships for the goals), in Robeco's SDG Framework.

While the sum of socially sustainable investments and sustainable investments with an environmental objective always adds up to the Sub-fund's minimum proportion of 50% sustainable investments, we do not commit to a minimum share of socially sustainable investments because the Sub-fund's investment strategy

January 2023 898 / 1075 does not have a specific socially sustainable investment objective. Therefore, the minimum share of socially sustainable investments is 0%.



What investments are included under "#2 Other", what is their purpose and are there any minimum environmental or social safeguards?

The type of instruments included under "#2 Other" and their purpose are outlined in Annex I of this Prospectus under the header 'Financial instruments and investment restrictions'. Amongst others, the use of cash, cash equivalents and derivatives is included under "#2 Other". The Sub-fund may make use of derivatives for hedging, liquidity and efficient portfolio management as well as investment purposes (in line with the investment policy). Where relevant, minimum environmental or social safeguards apply to the underlying securities.



Reference

indexes to

the financial product attains the

social

benchmarks are

measure whether

environmental or

characteristics that

they promote.

Is a specific index designated as a reference benchmark to determine whether this financial product is aligned with the environmental and/or social characteristics that it promotes?

Not applicable.

How is the reference benchmark continuously aligned with each of the environmental or social characteristics promoted by the financial product?

Not applicable.

How is the alignment of the investment strategy with the methodology of the index ensured on a continuous basis?

Not applicable.

How does the designated index differ from a relevant broad market index?

Not applicable.

Where can the methodology used for the calculation of the designated index be found?

Not applicable.



Where can I find more product specific information online?

- More product-specific information can be found on the website: https://www.robeco.com/en/funds/
- Robeco's PAI Statement can be accessed via the following link: https://www.robeco.com/docm/docu-robeco-principal-adverse-impact-statement.pdf
- Robeco's Good Governance test can be accessed via the following link: https://www.robeco.com/docm/docu-robeco-good-governance-policy.pdf

January 2023 899 / 1075

Sustainable investment means an investment in an

economic activity

social objective, provided that the investment does not significantly harm any environmental or social objective and that the investee companies

follow good governance practices.

The **EU Taxonomy** is a classification system laid down in Regulation (EU) 2020/852,

establishing a list of environmentally sustainable

economic activities. That Regulation does not lay down a list of socially sustainable economic activities.

investments with an environmental objective might be

Sustainable

that contributes to an environmental or

c) Robeco QI Global Multi-Factor Credits

Pre-contractual disclosure for the financial products referred to in Article 8, paragraphs 1, 2 and 2a, of Regulation (EU) 2019/2088 and Article 6, first paragraph, of Regulation (EU) 2020/852

Product name: Robeco QI Global Multi-Factor Credits Legal entity identifier: 2138004NM2KLQ7YMDZ55

Environmental and/or social characteristics

Does this financial product have a sustainable investment objective?		
Yes	• No	
It will make a minimum of sustainable investments with an environmental objective:% in economic activities that qualify as environmentally sustainable under the EU Taxonomy in economic activities that do not qualify as environmentally sustainable under the EU Taxonomy	It promotes Environmental/Social (E/S) characteristics and while it does not have as its objective a sustainable investment, it will have a minimum proportion of 50% of sustainable investments with an environmental objective in economic activities that qualify as environmentally sustainable under the EU Taxonomy with an environmental objective in economic activities that do not qualify as environmentally sustainable under the EU Taxonomy with a social objective	
It will make a minimum of sustainable investments with a social objective:%	It promotes E/S characteristics, but will not make any sustainable investments	

aligned with the Taxonomy or not.

Sustainability indicators measure how the environmental or social characteristics promoted by the financial product are attained.

What environmental and/or social characteristics are promoted by this financial product?

The Sub-fund has the following E/S characteristics:

- 1. The Sub-fund promotes certain minimum environmental and social safeguards through applying exclusion criteria with regards to products and business practices that Robeco believes are detrimental to society and incompatible with sustainable investment strategies.
 - 2. The Sub-fund promotes having a lower environmental footprint than that of the general market index.
 - 3. The Sub-fund promotes adherence to and conducting business activities in accordance with the United Nations Universal Declaration of Human Rights, the International Labor Organization's (ILO)

January 2023 900 / 1075

labor standards, the United Nations Guiding Principles for Business and Human Rights (UNGPs), the United Nations Global Compact (UNGC) and the OECD Guidelines for Multinational Enterprises, by scrutinizing companies that violate these principles.

4. The Sub-fund promotes having a weighted average ESG score that is better than that of the general market index.

There is no reference benchmark designated for the purpose of attaining the environmental or social characteristics promoted by the Sub-fund.

What sustainability indicators are used to measure the attainment of each of the environmental or social characteristics promoted by this financial product?

The Sub-fund has the following sustainability indicators:

- The % of investments in securities that are on Robeco's Exclusion list as result of the application of Robeco's Exclusion policy.
- 2. The environmental footprint of the Sub-fund compared to the general market index.
- 3. The number of companies that are in violation of the ILO standards, UNGPs, UNGC or OECD Guidelines for Multinational Enterprises and hence are a part of the Enhanced Engagement program.
- 4. The Sub-fund's weighted average ESG score as compared to the general market index.
 - What are the objectives of the sustainable investments that the financial product partially intends to make and how does the sustainable investment contribute to such objectives?

The sustainable investments aim to contribute to the UN Sustainable Development Goals, that have both social and environmental objectives. Robeco uses its proprietary SDG Framework and related SDG scores to determine which issuers constitute a sustainable investment as referred to in art 2(17) SFDR. Positive SDG scores (+1, +2, +3) are regarded as sustainable investments.

How do the sustainable investments that the financial product partially intends to make, not cause significant harm to any environmental or social sustainable investment objective?

The sustainable investments do no significant harm to any environmental or social sustainable investment objective by considering a principal adverse impact and aligning with the OECD Guidelines for Multinational Enterprises and the UN Guiding Principles on Business and Human Rights. In addition, sustainable investments score positively on Robeco's SDG Framework, and therefore do not cause significant harm.

How have the indicators for adverse impacts on sustainability factors been taken into account?

A detailed description of the incorporation of principal adverse impacts is available via Robeco's Principal Adverse Impact Statement published on the Robeco website. In this statement, Robeco sets out its approach to identifying and prioritizing principal adverse impact, and how principal adverse impacts are considered as part of Robeco's investment due diligence process and procedures relating to research and analysis, exclusions and restrictions and/or voting and engagement. For sustainable investments, the PAI indicators have been taken into account by ensuring that the investments do no significant harm to any environmental or social objective. For this purpose, many PAI indicators are either directly or indirectly included in Robeco's SDG Framework to determine whether a company has significant impacts on the SDGs related to the PAI indicators.

 How are the sustainable investments aligned with the OECD Guidelines for Multinational Enterprises and the UN Guiding Principles on Business and Human Rights? Details:

The sustainable investments are aligned with the OECD Guidelines for Multinational Enterprises and the UN Guiding Principles on Business and Human Rights via both Robeco's Exclusion Policy and Robeco's SDG Framework.

January 2023 901 / 1075

Robeco's Exclusion Policy includes an explanation of how Robeco acts in accordance with the International Labor Organization (ILO) standards, United Nations Guiding Principles (UNGPs), United Nations Global Compact (UNGC) Principles and the Organization for Economic Co-operation and Development (OECD) Guidelines for Multinational Enterprises and is guided by these international treaties to assess the behavior of companies. Robeco continuously screens its investments for breaches of these principles. In case of a breach, the company will be excluded or engaged with, and is not considered a sustainable investment.

Robeco's SDG Framework screens for breaches on these principles in the final step of the framework. In this step, Robeco checks whether the company concerned has been involved in any controversies. Involvement in any controversy will result in a negative SDG score for the company, meaning it is not a sustainable investment.

The EU Taxonomy sets out a "do not significant harm" principle by which Taxonomy-aligned investments should not significantly harm EU Taxonomy objectives and is accompanied by specific EU criteria.

The "do no significant harm" principle applies only to those investments underlying the financial product that take into account the EU criteria for environmentally sustainable economic activities. The investments underlying the remaining portion of this financial product do not take into account the EU criteria for environmentally sustainable economic activities.

Any other sustainable investments must also not significantly harm any environmental or social objectives.



Does this financial product consider principal adverse impacts on sustainability factors?



Yes,

The Sub-fund considers principal adverse impacts on sustainability factors as referred to in Annex I of the SFDR Delegated Act.

Pre-investment, the following principal adverse impacts on sustainability factors are considered:

- o Via the applied normative and activity-based exclusions, the following PAIs are considered:
- Exposure to companies active in the fossil fuel sector (PAI 4, Table 1)
- Violations of the UN Global Compact Principles and Organisation for Economic Cooperation and Development (OECD) Guidelines for Multinational Enterprises (PAI 10, Table 1)
- Activities negatively affecting biodiversity-sensitive areas (PAI 7, Table 1). The consideration of this
 PAI is currently restricted to applying exclusions to palm oil producing companies and for any
 breaches to the UNGC, UNGP and OECD Guidelines for Multinational Enterprises in relation to
 biodiversity.
- Exposure to controversial weapons (anti-personnel mines, cluster munitions, chemical weapons (PAI 14, Table 1)
- o Via the environmental footprint performance targets of the Sub-Fund, the following PAIs are considered:
- Carbon footprint (PAI 2, Table 1)
- Water and waste indicators (PAI 7-9, Table 1). Robeco will use on water and waste footprint until data quality and coverage of the PAIs will improve.

Principal adverse impacts are the most significant negative impacts of investment decisions on sustainability factors relating to environmental, social and employee matters, respect for human rights, anticorruption and antibribery matters.

January 2023 902 / 1075

Post-investment, the following principal adverse impacts on sustainability factors are taken into account via Robeco's entity engagement program:

- All indicators related to Climate and other environment-related indicators (PAI 1-9, Table 1)
- Violations of the UN Global Compact Principles and Organisation for Economic Cooperation and Development (OECD) Guidelines for Multinational Enterprises (PAI 10, Table 1)
- In addition, based on a yearly review of Robeco's performance on all mandatory and selected voluntary indicators, holdings of the Sub-fund that cause adverse impact might be selected for engagement.

More information is available via Robeco's Principal Adverse Impact Statement, published on Robeco's website. The Sub-fund will periodically report how it has considered the principal adverse impacts of its investments in the Company's annual report, which will be made available each year on or before 30 April at the Sub-fund page highlighted in final section of this document.





What investment strategy does this financial product follow?

Robeco QI Global Multi-Factor Credits is an actively managed fund that invests systematically in predominantly investment grade credits. The selection of these stocks is based on a quantitative model as described in the Investment policy strategy paragraph in Appendix I of this Prospectus. The Sub-fund focuses on offering exposure to a number of quantitative strategies in a diversified way, such as, but not limited to, a strategy focusing on bonds with (Low volatility); on bonds with an attractive valuation (Value) and a strategy focusing on bonds of companies with a medium term attractive performance trend (Momentum). The strategy integrates sustainability indicators on a continuous basis as part of the stock selection process. Amongst others, the Sub-fund applies norms-based and activity-based exclusions, Robeco's good governance policy and considers Principal Adverse Impacts in the investment process. In case of a rebalancing of the portfolio, the portfolio may temporarily, but no longer than 72 hours, deviate from its binding elements, with the exception of adherence to the exclusion policy that applies at all times.

What are the binding elements of the investment strategy used to select the investments to attain each of the environmental or social characteristics promoted by this financial product?

The Sub-fund has the following binding elements:

- 1. The Sub-fund's portfolio complies with Robeco's Exclusion Policy (https://www.robeco.com/docu/docu-exclusion-policy.pdf), that is based on exclusion criteria with regards to products and business practices that Robeco believes are detrimental to society and incompatible with sustainable investment strategies. This means that the Sub-fund has 0% exposure to excluded securities, taking into account a grace period. Information with regards to the effects of the exclusions on the Sub-fund's universe can be found at https://www.robeco.com/docm/docu-exclusion-list.pdf
- 2. The Sub-fund's carbon, water and waste footprint score is better than that of the general market index.
- 3. The Sub-fund scrutinizes investment in companies that are in breach of the ILO standards, UNGPs, UNGC or OECD Guidelines for Multinational Enterprises. If a company in the portfolio breaches one of the international guidelines during the investment period, the company will become part of the Enhanced Engagement program. When engagement is deemed highly unlikely to succeed, the company might be excluded directly.
- 4. The Sub-fund's weighted average ESG score is better than that of the general market index.
 - What is the committed minimum rate to reduce the scope of the investments considered prior to the application of that investment strategy?

The investment strategy guides investment decisions based on factors such as investment objectives and risk tolerance.

January 2023 903 / 1075

Good governance practices include sound management structures, employee relations, remuneration of staff and tax compliance.

Asset allocation describes the share of investments in specific assets.

Taxonomy-aligned activities are expressed as a share of:

- turnover
 reflecting the
 share of revenue
 from green
 activities of
 investee
 companies
- expenditure
 (CapEx) showing
 the green
 investments made
 by investee
 companies, e.g. for
 a transition to a
 green economy.
- operational expenditure (OpEx) reflecting green operational activities of investee companies.

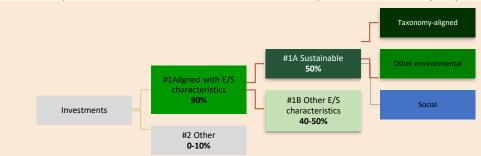
The Sub-Fund does not commit to a minimum rate to reduce the scope of investments prior to the application of the investment strategy.

What is the policy to assess good governance practices of the investee companies?

Robeco has a Good Governance policy to assess governance practices of companies. The policy describes how Robeco determines if and when a company does not follow good governance practices and is therefore excluded from the initial investment universe for Article 8 and 9 products. Robeco's Good Governance policy applies to the Sub-fund and tests on a set of governance criteria that reflect widely recognized industry-established norms and include topics as employee relations, management structure, tax compliance and remuneration. A link to the good governance test is made available in the final section of this document.

What is the asset allocation planned for this financial product?

At least 90% of the investments are aligned with the E/S characteristics of the Sub-fund. The Sub-fund plans to make a minimum of 50% sustainable investments, measured by positive scores via Robeco's SDG Framework. The investments in the category Other, estimated between 0-10%, are mostly in cash and cash equivalents. The planned asset allocation is monitored continuously, and evaluated on a yearly basis.



#1 Aligned with E/S characteristics includes the investments of the financial product used to attain the environmental or social characteristics promoted by the financial product.

#20ther includes the remaining investments of the financial product which are neither aligned with the environmental or social characteristics, nor are qualified as sustainable investments.

The category #1 Aligned with E/S characteristics covers:

- The sub-category **#1A Sustainable** covers sustainable investments with environmental or social objectives.
- The sub-category **#1B Other E/S characteristics** covers investments aligned with the environmental or social characteristics that do not qualify as sustainable investments.

How does the use of derivatives attain the environmental or social characteristics promoted by the financial product?

The Sub-fund does not make use of derivatives to attain the environmental or social characteristics promoted by the financial product. The Sub-fund may make use of derivatives for both hedging, liquidity and efficient portfolio management as well as investment purposes in the global fixed income, money market, interest rates and currency markets. In case the Sub-fund uses derivatives, the underlying shall comply with the investment policy of the Sub-fund. Where relevant, minimum environmental or social safeguards are taken into account.



To what minimum extent are sustainable investments with an environmental objective aligned with the EU Taxonomy?

0%. The Sub-fund does not intend to make Taxonomy-aligned investments. It cannot be excluded that among the Sub-fund's holdings certain investments are Taxonomy aligned. The Sub-fund will report on Taxonomy-aligned investment in the periodic disclosures. In the future, once data-availability in relation to the EU Taxonomy will improve, Robeco might consider setting a target


January 2023 904 / 1075

Enabling activities directly enable other activities to make a substantial contribution to an environmental objective. **Transitional** activities are activities for which low-carbon alternatives are not yet available and among others have greenhouse gas emission levels corresponding to the best performance.

are sustainable investments with an environmental objective that do not take into account the criteria for environmentally sustainable economic activities under the EU Taxonomy.

based on turnover or CAPEX. Robeco currently relies on third-party data in relation to the EU Taxonomy, including data in relation to companies that do not disclose on the EU Taxonomy alignment of their activities. EU Taxonomy-alignment data is not yet subject to a review by third parties. The Sub-fund makes investments in equities and bonds and therefore it does not have sovereign exposures. At this moment, the expected level of alignment with and without sovereign bonds is the same.

The two graphs below show in green the minimum percentage of investments that are aligned with the EU Taxonomy. As there is no appropriate methodology to determine the Taxonomy-alignment of sovereign bonds*, the first graph shows the Taxonomy alignment in relation to all the investments of the financial product including sovereign bonds, while the second graph shows the Taxonomy alignment only in relation to the investments of the financial product other than sovereign bonds.





- * For the purpose of these graphs, 'sovereign bonds' consist of all sovereign exposures
- What is the minimum share of investments in transitional and enabling activities?

0%.



What is the minimum share of sustainable investments with an environmental objective that are not aligned with the EU Taxonomy?



The Sub-fund intends to make sustainable investments, measured as positive scores via Robeco's SDG Framework. Among those could be investments with environmental objectives that do not qualify as Taxonomy-aligned. The environmental objectives of the Sub-fund are attained by investing in companies that score positively on SDG 12 (Responsible consumption and production), SDG 13 (Climate action), SDG 14 (Life below water), and SDG 15 (Life on land) in Robeco's SDG Framework. While the sum of sustainable investments with an environmental objective and socially sustainable investments always adds up to the Sub-fund's minimum proportion of 10% sustainable investments, we do not commit to a minimum share of sustainable investments with an environmental objective because the Sub-fund's investment strategy does not have a specific environmental investment objective. Therefore, the minimum share of sustainable investments with an environmental objective is 0%.

What is the minimum share of socially sustainable investments?

The Sub-fund intends to make sustainable investments, measured as positive scores via Robeco's SDG Framework. Among those could be investments with social objectives. The social objectives of the Sub-fund are attained by investing in companies that score positively on SDG 1 (No poverty), SDG 2 (Zero hunger), SDG 3 (Good health and well-being), SDG 4 (Quality education), SDG 5 (Gender equality), SDG 6 (Clear water and sanitation), SDG 7 (Affordable and clean energy), SDG 8 (Decent work and economic growth), SDG 9 (Industry, innovation and infrastructure), SDG 10 (Reduced inequalities), SDG 11 (Sustainable cities and communities), SDG 16 (Peace, justice and strong institutions) and SDG 17 (Partnerships for the goals), in Robeco's SDG Framework. While the sum of socially sustainable investments and sustainable investments with an environmental objective always adds up to the Sub-fund's minimum proportion of 10% sustainable investments, we do not commit to a minimum share of socially sustainable investment because the Sub-fund's investment strategy does not have a specific socially sustainable investment objective. Therefore, the minimum share of socially sustainable investments is 0%.

January 2023 905 / 1075



What investments are included under "#2 Other", what is their purpose and are there any minimum environmental or social safeguards?

The type of instruments included under "#2 Other" and their purpose are outlined in Annex I of this Prospectus under the header 'Financial instruments and investment restrictions'. Amongst others, the use of cash, cash equivalents and derivatives is included under "#2 Other". The Sub-fund may make use of derivatives for hedging, liquidity and efficient portfolio management as well as investment purposes (in line with the investment policy). Where relevant, minimum environmental or social safeguards apply to the underlying securities.



Is a specific index designated as a reference benchmark to determine whether this financial product is aligned with the environmental and/or social characteristics that it promotes?

Not applicable

How is the reference benchmark continuously aligned with each of the environmental or social characteristics promoted by the financial product?

Not applicable

How is the alignment of the investment strategy with the methodology of the index ensured on a continuous basis?

Not applicable

How does the designated index differ from a relevant broad market index?

Not applicable

Where can the methodology used for the calculation of the designated index be found?

Not applicable



Where can I find more product specific information online?

More product-specific information can be found on the website:

- More product-specific information can be found on the website: https://www.robeco.com/en/funds/
- Robeco's PAI Statement can be accessed via the following link: https://www.robeco.com/docm/docu-robeco-principal-adverse-impact-statement.pdf
- Robeco's Good Governance test can be accessed via the following link: https://www.robeco.com/docm/docu-robeco-good-governance-policy.pdf

Reference benchmarks are indexes to measure whether the financial product attains the environmental or social characteristics that they promote.

January 2023 906 / 1075

d) Robeco QI Global Multi-Factor Bonds

Pre-contractual disclosure for the financial products referred to in Article 8, paragraphs 1, 2 and 2a, of Regulation (EU) 2019/2088 and Article 6, first paragraph, of Regulation (EU) 2020/852

Product name: Robeco QI Global Multi-Factor Bonds Legal entity identifier: 2138009INGIOSX2F6B58

Environmental and/or social characteristics

Does this financial product have a sustainable investment objective?		
• • Yes	• No	
It will make a minimum of sustainable investments with an environmental objective:% in economic activities that qualify as environmentally sustainable under the EU Taxonomy in economic activities that do not qualify as environmentally sustainable under the EU Taxonomy	It promotes Environmental/Social (E/S) characteristics and while it does not have as its objective a sustainable investment, it will have a minimum proportion of 10% of sustainable investments with an environmental objective in economic activities that qualify as environmentally sustainable under the EU Taxonomy with an environmental objective in economic activities that do not qualify as environmentally sustainable under the EU Taxonomy with a social objective	
It will make a minimum of sustainable investments with a social objective:%	It promotes E/S characteristics, but will not make any sustainable investments	

Sustainable investment means an investment in an economic activity that contributes to an environmental or social objective, provided that the investment does not significantly harm any environmental or social objective and that the investee companies follow good governance practices.

The EU Taxonomy is a classification system laid down in Regulation (EU) 2020/852, establishing a list of environmentally sustainable economic activities. That Regulation does not lay down a list of socially sustainable economic activities. Sustainable

investments with an environmental objective might be aligned with the Taxonomy or not.

ustainability

Sustainability indicators measure how the environmental or social characteristics promoted by the financial product are attained.

What environmental and/or social characteristics are promoted by this financial product?

The Sub-fund promotes the following E/S characteristics for investments in corporate bonds (including government owned but not guaranteed):

- 1. The Sub-fund promotes certain minimum environmental and social safeguards through applying exclusion criteria with regards to products and business practices that Robeco believes are detrimental to society and incompatible with sustainable investment strategies.
- 2. The Sub-fund promotes having a lower environmental footprint than the corporate bonds in the general market index.

January 2023 907 / 1075

- 3. The Sub-fund promotes adherence to and conducting business activities in accordance with the United Nations Universal Declaration of Human Rights, the International Labor Organization's (ILO) labor standards, the United Nations Guiding Principles for Business and Human Rights (UNGPs), the United Nations Global Compact (UNGC) and the OECD Guidelines for Multinational Enterprises, by scrutinizing companies that violate these principles.
- 4. The Sub-fund's promotes having a weighted average ESG score that is better than that of the corporate bonds in the general market index.

The Sub-fund has the following E/S characteristics for investments in government bonds and government related bonds (excluding government owned but not guaranteed):

- 5. The Sub-fund promotes certain minimum environmental and social safeguards through applying exclusion criteria with regards to products and business practices that Robeco believes are detrimental to society and incompatible with sustainable investment strategies. Robeco deems investing in government bonds (federal or local) of countries where serious violations of human rights or a collapse of the governance structure take place as unsustainable. In addition, Robeco will follow applicable sanctions of the UN, EU or US to which it is subject and follows any mandatory (investment) restrictions deriving therefrom.
- 6. The Sub-fund promotes investment in countries that perform well on the RobecoSAM Country Sustainability Ranking. The RobecoSAM Country Sustainability Ranking incorporates a wide range of ESG factors such as aging, corruption, social unrest, political risks and environmental risks.
- 7. The Sub-fund promotes having a lower carbon footprint than the government bonds in the general market index.

There is no reference benchmark designated for the purpose of attaining the environmental or social characteristics promoted by the Sub-fund.

What sustainability indicators are used to measure the attainment of each of the environmental or social characteristics promoted by this financial product?

The Sub-fund has the following sustainability indicators for investments in corporate bonds (including government owned but not guaranteed):

- 1. The % of investments in securities that are on Robeco's Exclusion list as result of the application of Robeco's Exclusion policy.
- 2. The Sub-fund's weighted carbon, water and waste footprint compared to corporate bonds in the general market index.
- 3. The number of companies that are in violation of the ILO standards, UNGPs, UNGC or OECD Guidelines for Multinational Enterprises and hence are a part of the Enhanced Engagement program.
- 4. The Sub-fund's weighted average ESG score compared to the corporate bonds in the general market index.

The Sub-fund has the following E/S characteristics for investments in government bonds and government related bonds (excluding government owned but not guaranteed):

- 5. The % of investments in securities that are on Robeco's Exclusion list as result of the application of Robeco's Exclusion policy.
- 6. The weighted average score based on Robeco's Country Sustainability Ranking compared to the general market index.
- 7. The Sub-fund's weighted carbon emissions per capita compared to the government bonds in the general market index.

What are the objectives of the sustainable investments that the financial product partially intends to make and how does the sustainable investment contribute to such objectives?

The sustainable investments aim to contribute to the UN Sustainable Development Goals, that have both social and environmental objectives. Robeco uses its proprietary SDG Framework and related SDG scores to determine which issuers constitute a sustainable investment as referred to in art 2(17) SFDR. Positive SDG scores (+1, +2, +3) are regarded as sustainable investments.

January 2023 908 / 1075

How do the sustainable investments that the financial product partially intends to make, not cause significant harm to any environmental or social sustainable investment objective?

The sustainable investments do no significant harm to any environmental or social sustainable investment objective by considering a principal adverse impact and aligning with the OECD Guidelines for Multinational Enterprises and the UN Guiding Principles on Business and Human Rights. In addition, sustainable investments score positively on Robeco's SDG Framework, and therefore do not cause significant harm.

How have the indicators for adverse impacts on sustainability factors been taken into account?

A detailed description of the incorporation of principal adverse impacts is available via Robeco's Principal Adverse Impact Statement published on the Robeco website. In this statement, Robeco sets out its approach to identifying and prioritizing principal adverse impact, and how principal adverse impacts are considered as part of Robeco's investment due diligence process and procedures relating to research and analysis, exclusions and restrictions and/or voting and engagement. For sustainable investments, the PAI indicators have been taken into account by ensuring that the investments do no significant harm to any environmental or social objective. For this purpose, many PAI indicators are either directly or indirectly included in Robeco's SDG Framework to determine whether a company has significant impacts on the SDGs related to the PAI indicators.

How are the sustainable investments aligned with the OECD Guidelines for Multinational Enterprises and the UN Guiding Principles on Business and Human Rights? Details:

The sustainable investments are aligned with the OECD Guidelines for Multinational Enterprises and the UN Guiding Principles on Business and Human Rights via both Robeco's Exclusion Policy and Robeco's SDG Framework.

Robeco's Exclusion Policy includes an explanation of how Robeco acts in accordance with the International Labor Organization (ILO) standards, United Nations Guiding Principles (UNGPs), United Nations Global Compact (UNGC) Principles and the Organization for Economic Co-operation and Development (OECD) Guidelines for Multinational Enterprises and is guided by these international treaties to assess the behavior of companies. Robeco continuously screens its investments for breaches of these principles. In case of a breach, the company will be excluded or engaged with, and is not considered a sustainable investment.

Robeco's SDG Framework screens for breaches on these principles in the final step of the framework. In this step, Robeco checks whether the company concerned has been involved in any controversies. Involvement in any controversy will result in a negative SDG score for the company, meaning it is not a sustainable investment.

The EU Taxonomy sets out a "do not significant harm" principle by which Taxonomy-aligned investments should not significantly harm EU Taxonomy objectives and is accompanied by specific EU criteria.

The "do no significant harm" principle applies only to those investments underlying the financial product that take into account the EU criteria for environmentally sustainable economic activities. The investments underlying the remaining portion of this financial product do not take into account the EU criteria for environmentally sustainable economic activities.

Any other sustainable investments must also not significantly harm any environmental or social objectives.

January 2023 909 / 1075



Does this financial product consider principal adverse impacts on sustainability factors?

≭ Yes, ____

The Sub-fund considers principal adverse impacts on sustainability factors as referred to in Annex I of the SFDR Delegated Act.

Pre-investment, the following principal adverse impacts on sustainability factors are considered via the applied normative and activity-based exclusions:

- Exposure to companies active in the fossil fuel sector (PAI 4, Table 1)
- Violations of the UN Global Compact Principles and Organisation for Economic Cooperation and Development (OECD) Guidelines for Multinational Enterprises (PAI 10, Table 1)
- Activities negatively affecting biodiversity-sensitive areas (PAI 7, Table 1). The consideration of this
 PAI is currently restricted to applying exclusions to palm oil producing companies and for any
 breaches to the UNGC, UNGP and OECD Guidelines for Multinational Enterprises in relation to
 biodiversity.
- Exposure to controversial weapons (anti-personnel mines, cluster munitions, chemical weapons (PAI 14, Table 1)

Post-investment, the following principal adverse impacts on sustainability factors are taken into account via Robeco's entity engagement program:

- All indicators related to Climate and other environment-related indicators (PAI 1-9, Table 1)
- Violations of the UN Global Compact Principles and Organisation for Economic Cooperation and Development (OECD) Guidelines for Multinational Enterprises (PAI 10, Table 1). On an ongoing basis, the investment universe is scanned for controversial behavior in relation to the aforementioned principles and guidelines.
- In addition, based on a yearly review of Robeco's performance on all mandatory and selected voluntary indicators, holdings of the Sub-fund that cause adverse impact might be selected for engagement.

More information is available via Robeco's Principal Adverse Impact Statement, published on Robeco's website. The Sub-fund will periodically report how it has considered the principal adverse impacts of its investments in the Company's annual report, which will be made available each year on or before 30 April at the Sub-fund page highlighted in final section of this document.

No



What investment strategy does this financial product follow?

Robeco QI Global Multi-Factor Bonds is an actively managed fund that invests globally in bonds issued by governments, agencies and corporates. The selection of these bonds is based on a quantitative model as described in the Investment policy strategy paragraph in Appendix I of this Prospectus. The Sub-fund uses low-risk, quality, value, momentum and size factors to select the most attractive bonds.

The strategy integrates sustainability indicators on a continuous basis as part of the stock selection process. Amongst others, the Sub-fund applies norms-based and activity-based exclusions, Robeco's good governance policy and considers Principal Adverse Impacts in the investment process. In case of a rebalancing of the portfolio, the portfolio may temporarily, but no longer than 72 hours, deviate from its binding elements, with the exception of adherence to the exclusion policy that applies at all times.

What are the binding elements of the investment strategy used to select the investments to attain each of the environmental or social characteristics promoted by this financial product?

The Sub-fund has the following binding elements for investments in corporate bonds (including government owned but not guaranteed):

The Sub-fund's portfolio complies with Robeco's Exclusion Policy (https://www.robeco.com/docm/docu-exclusion-policy.pdf), that is based on exclusion criteria with regards to products and business practices that Robeco believes are detrimental to society and incompatible with sustainable investment strategies. This means that the Sub-fund has 0% exposure to

Principal adverse impacts are the most significant negative impacts of investment decisions on sustainability factors relating to environmental, social and employee matters, respect for human rights, anticorruption and antibribery matters.

The investment strategy guides investment decisions based on factors such as investment objectives and risk tolerance.

January 2023 910 / 1075

excluded securities, taking into account a grace period. Information with regards to the effects of the exclusions on the Sub-fund's universe can be found at https://www.robeco.com/docm/docu-exclusion-list.pdf

- 2. The Sub-fund's weighted carbon, water and waste footprint score of corporate bonds in portfolio are better than those of the corporate bonds in the general market index.
- 3. The Sub-fund scrutinizes investment in companies that are in breach of the ILO standards, UNGPs, UNGC or OECD Guidelines for Multinational Enterprises. If a company in the portfolio breaches one of the international guidelines during the investment period, the company will become part of the Enhanced Engagement program. When engagement is deemed highly unlikely to succeed, the company might be excluded directly.
- 4. The Sub-fund's weighted average ESG score of the corporate bonds in portfolio is better than that of the corporate bonds in the general market index.

The Sub-fund has the following E/S characteristics for investments in government and government-related bonds (excluding government owned but not guaranteed):

- 5. The % of investments in securities that are on Robeco's Exclusion list as result of the application of Robeco's Exclusion policy.
- 6. The Sub-fund's weighted average ESG score of the government bonds in portfolio is better than that of the government bonds in the general market index.
- 7. The Sub-fund's weighted carbon emissions per capita of the government bonds in portfolio is better than that of the government bonds in the general market index.
 - What is the committed minimum rate to reduce the scope of the investments considered prior to the application of that investment strategy?

The Sub-Fund does not commit to a minimum rate to reduce the scope of investments prior to the application of the investment strategy.

What is the policy to assess good governance practices of the investee companies?

Robeco has a Good Governance policy to assess governance practices of companies. The policy describes how Robeco determines if and when a company does not follow good governance practices and is therefore excluded from the initial investment universe for Article 8 and 9 products. Robeco's Good Governance policy applies to the Sub-fund and tests on a set of governance criteria that reflect widely recognized industry-established norms and include topics as employee relations, management structure, tax compliance and remuneration. A link to the good governance test is made available in the final section of this document.

What is the asset allocation planned for this financial product?

At least 90% of the investments are aligned with the E/S characteristics of the Sub-fund. The Sub-fund plans to make a minimum of 10% sustainable investments, measured by positive scores via Robeco's SDG Framework. The investments in the category Other, estimated between 0-10%, are mostly in cash and cash equivalents. The planned asset allocation is monitored continuously, and evaluated on a yearly basis.

Good governance practices include sound management structures, employee relations, remuneration of staff and tax compliance.



Asset allocation describes the share of investments in specific assets.

January 2023 911 / 1075

Taxonomy-aligned activities are expressed as a share of:

- turnover
 reflecting the
 share of revenue
 from green
 activities of
 investee
 companies
- expenditure
 (CapEx) showing
 the green
 investments made
 by investee
 companies, e.g. for
 a transition to a
 green economy.
- operational
 expenditure
 (OpEx) reflecting
 green operational
 activities of
 investee
 companies.

Enabling activities directly enable other activities to make a substantial contribution to an environmental objective. **Transitional** activities are activities for which low-carbon alternatives are not yet available and among others have greenhouse gas emission levels corresponding to the best

performance.



#1 Aligned with E/S characteristics includes the investments of the financial product used to attain the environmental or social characteristics promoted by the financial product.

#20ther includes the remaining investments of the financial product which are neither aligned with the environmental or social characteristics, nor are qualified as sustainable investments.

The category #1 Aligned with E/S characteristics covers:

- The sub-category **#1A Sustainable** covers sustainable investments with environmental or social objectives.
- The sub-category **#1B Other E/S characteristics** covers investments aligned with the environmental or social characteristics that do not qualify as sustainable investments.

How does the use of derivatives attain the environmental or social characteristics promoted by the financial product?

The Sub-fund does not make use of derivatives to attain the environmental or social characteristics promoted by the financial product. The Sub-fund may make use of derivatives for both hedging, liquidity and efficient portfolio management as well as investment purposes in the global fixed income, money market, interest rates and currency markets. In case the Sub-fund uses derivatives, the underlying shall comply with the investment policy of the Sub-fund. Where relevant, minimum environmental or social safeguards are taken into account.





To what minimum extent are sustainable investments with an environmental objective aligned with the EU Taxonomy?

0%. The Sub-fund does not intend to make Taxonomy-aligned investments. It cannot be excluded that among the Sub-fund's holdings certain investments are Taxonomy aligned. The Sub-fund will report on Taxonomy-aligned investment in the periodic disclosures. In the future, once data-availability in relation to the EU Taxonomy will improve, Robeco might consider setting a target based on turnover or CAPEX. Robeco currently relies on third-party data, including data in relation to companies that do not disclose on the EU Taxonomy alignment of their activities. EU Taxonomy-alignment data is not yet subject to a review by third parties. The Sub-fund only makes investments in equity and therefore it does not have sovereign exposures. The expected level of alignment with and without sovereign bonds is the same.

January 2023 912 / 1075

The two graphs below show in green the minimum percentage of investments that are aligned with the EU Taxonomy. As there is no appropriate methodology to determine the Taxonomy-alignment of sovereign bonds*, the first graph shows the Taxonomy alignment in relation to all the investments of the financial product including sovereign bonds, while the second graph shows the Taxonomy alignment only in relation to the investments of the financial product other than sovereign bonds.





- * For the purpose of these graphs, 'sovereign bonds' consist of all sovereign exposures
- What is the minimum share of investments in transitional and enabling activities?

0%.



What is the minimum share of sustainable investments with an environmental objective that are not aligned with the EU Taxonomy?

The Sub-fund intends to make sustainable investments, measured as positive scores via Robeco's SDG Framework. Among those could be investments with environmental objectives that do not qualify as Taxonomy-aligned. The environmental objectives of the Sub-fund are attained by investing in companies that score positively on SDG 12 (Responsible consumption and production), SDG 13 (Climate action), SDG 14 (Life below water), and SDG 15 (Life on land) in Robeco's SDG Framework. While the sum of sustainable investments with an environmental objective and socially sustainable investments always adds up to the Subfund's minimum proportion of 10% sustainable investments, we do not commit to a minimum share of sustainable investments with an environmental objective because the Sub-fund's investment strategy does not have a specific environmental investment objective. Therefore, the minimum share of sustainable investments with an environmental objective is 0%.



What is the minimum share of socially sustainable investments?

The Sub-fund intends to make sustainable investments, measured as positive scores via Robeco's SDG Framework. Among those could be investments with social objectives. The social objectives of the Sub-fund are attained by investing in companies that score positively on SDG 1 (No poverty), SDG 2 (Zero hunger), SDG 3 (Good health and well-being), SDG 4 (Quality education), SDG 5 (Gender equality), SDG 6 (Clear water and sanitation), SDG 7 (Affordable and clean energy), SDG 8 (Decent work and economic growth), SDG 9 (Industry, innovation and infrastructure), SDG 10 (Reduced inequalities), SDG 11 (Sustainable cities and communities), SDG 16 (Peace, justice and strong institutions) and SDG 17 (Partnerships for the goals), in Robeco's SDG Framework. While the sum of socially sustainable investments and sustainable investments with an environmental objective always adds up to the Sub-fund's minimum proportion of 10% sustainable investments, we do not commit to a minimum share of socially sustainable investment objective. Therefore, the minimum share of socially sustainable investment objective. Therefore, the minimum share of socially sustainable investments is 0%.



What investments are included under "#2 Other", what is their purpose and are there any minimum environmental or social safeguards?

The type of instruments included under "#2 Other" and their purpose are outlined in Annex I of this Prospectus under the header 'Financial instruments and investment restrictions'. Amongst others, the use of

are
sustainable
investments with an
environmental
objective that do
not take into
account the criteria
for environmentally
sustainable
economic activities
under the EU
Taxonomy.

January 2023 913 / 1075

cash, cash equivalents and derivatives is included under "#2 Other". The Sub-fund may make use of derivatives for hedging, liquidity and efficient portfolio management as well as investment purposes (in line with the investment policy). Where relevant, minimum environmental or social safeguards apply to the underlying securities.



Reference

benchmarks are indexes to

measure whether

environmental or

characteristics that they promote.

the financial product attains the

social

Is a specific index designated as a reference benchmark to determine whether this financial product is aligned with the environmental and/or social characteristics that it promotes?

Not applicable.

- How is the reference benchmark continuously aligned with each of the environmental or social characteristics promoted by the financial product? Not applicable.
- How is the alignment of the investment strategy with the methodology of the index ensured on a continuous basis?

Not applicable.

- How does the designated index differ from a relevant broad market index?
 Not applicable.
- Where can the methodology used for the calculation of the designated index be found?

Not applicable.



Where can I find more product specific information online?

- More product-specific information can be found on the website: https://www.robeco.com/en/funds/
- o Robeco's PAI Statement can be accessed via the following link: https://www.robeco.com/docm/docu-robeco-principal-adverse-impact-statement.pdf
- Robeco's Good Governance test can be accessed via the following link: https://www.robeco.com/docm/docu-robeco-good-governance-policy.pdf

January 2023 914 / 1075

e) Robeco Global Credits – Short Maturity

Pre-contractual disclosure for the financial products referred to in Article 8, paragraphs 1, 2 and 2a, of Regulation (EU) 2019/2088 and Article 6, first paragraph, of Regulation (EU) 2020/852

Product name: Robeco Global Credits – Short Maturity Legal entity identifier: 2138001CC7H5L9AYFW22

Environmental and/or social characteristics

Does this financial product have a sustainable investment objective? Yes No It will make a minimum of It promotes Environmental/Social (E/S) characteristics and while it does not have as sustainable investments with an its objective a sustainable investment, it will environmental objective: % have a minimum proportion of 50% of in economic activities that sustainable investments qualify as environmentally with an environmental objective in economic sustainable under the EU activities that qualify as environmentally Taxonomy sustainable under the EU Taxonomy in economic activities that do with an environmental objective in not qualify as environmentally economic activities that do not qualify as sustainable under the EU environmentally sustainable under the EU Taxonomy Taxonomy with a social objective It will make a minimum of It promotes E/S characteristics, but will not make any sustainable investments sustainable investments with a social objective: ___%

environmentally sustainable economic activities. That Regulation does not lay down a list of socially sustainable economic activities. Sustainable investments with an environmental objective might be

aligned with the Taxonomy or not.

Sustainable investment means
an investment in an

economic activity

social objective, provided that the investment does not significantly harm

that contributes to an environmental or

any environmental or social objective

The EU Taxonomy is

system laid down in

establishing a list of

a classification

Regulation (EU)

2020/852,

and that the investee companies

follow good

governance

practices.



What environmental and/or social characteristics are promoted by this financial product?

The Sub-fund has the following E/S characteristics:

- 1. The Sub-fund promotes certain minimum environmental and social safeguards through applying exclusion criteria with regards to products and business practices that Robeco believes are detrimental to society and incompatible with sustainable investment strategies.
- 2. The Sub-fund promotes adherence to and conducting business activities in accordance with the United Nations Universal Declaration of Human Rights, the International Labor Organization's (ILO) labor standards, the United Nations Guiding Principles for Business and Human Rights (UNGPs), the United Nations Global Compact (UNGC) and the OECD Guidelines for Multinational Enterprises, by scrutinizing companies that violate these principles.

Sustainability indicators measure how the environmental or social characteristics promoted by the financial product are attained.

January 2023 915 / 1075



- 3. The Sub-fund limits investing in companies with an elevated sustainability risk based on ESG risk scores whereas all such investments require separate approval of a dedicated committee that oversees that all investments are substantiated and eligible based on a fundamental review on the sustainability risk.
- 4. The Sub-fund promotes investment in green, social, sustainable and/or sustainability-linked bonds used to finance environmental and social projects.
 - What sustainability indicators are used to measure the attainment of each of the environmental or social characteristics promoted by this financial product?

The Sub-fund has the following sustainability indicators:

- 1. The % of investments in securities that are on Robeco's Exclusion list as result of the application of Robeco's Exclusion policy.
- 2. The number of companies that are in violation of the ILO standards, UNGPs, UNGC or OECD Guidelines for Multinational Enterprises and hence are a part of the Enhanced Engagement program.
- 3. The % of holdings with an elevated sustainability risk profile.
- 4. The % of the Sub-fund invested in green, social, sustainable and/or sustainability-linked bonds.
 - What are the objectives of the sustainable investments that the financial product partially intends to make and how does the sustainable investment contribute to such objectives?

The sustainable investments aim to contribute to the UN Sustainable Development Goals, that have both social and environmental objectives. Robeco uses its proprietary SDG Framework and related SDG scores to determine which issuers constitute a sustainable investment as referred to in art 2(17) SFDR. Positive SDG scores (+1, +2, +3) are regarded as sustainable investments. Some of the sustainable investments are green bonds, and therefore contribute to the environmental objectives under EU Taxonomy.

How do the sustainable investments that the financial product partially intends to make, not cause significant harm to any environmental or social sustainable investment objective?

The sustainable investments do no significant harm to any environmental or social sustainable investment objective by considering a principal adverse impact and aligning with the OECD Guidelines for Multinational Enterprises and the UN Guiding Principles on Business and Human Rights. In addition, sustainable investments score positively on Robeco's SDG Framework, and therefore do not cause significant harm.

How have the indicators for adverse impacts on sustainability factors been taken into account?

For sustainable investments that are either green, social, sustainable or sustainability-linked bonds, significant harm is avoided by the application of the Robeco's green, social, sustainable or sustainability-linked bond eligibility frameworks.

Robeco's SDG Framework is considered for the analysis of sustainable investments determined by positive scores on this framework. Robeco's SDG Framework assesses the contribution of companies to the Sustainable Development Goals (SDGs). Many PAI indicators are either directly or indirectly included in the SDG Framework to determine whether a company has significant impacts on the SDGs related to the PAI indicators. A detailed description of the incorporation of principal adverse impacts is available via Robeco's Principal Adverse Impact Statement published on the Robeco website.

— How are the sustainable investments aligned with the OECD Guidelines for Multinational Enterprises and the UN Guiding Principles on Business and Human Rights? Details:

The sustainable investments are aligned with the OECD Guidelines for Multinational Enterprises and the UN Guiding Principles on Business and Human Rights via both Robeco's Exclusion Policy and Robeco's SDG Framework.

January 2023 916 / 1075

Robeco's Exclusion Policy includes an explanation of how Robeco acts in accordance with the International Labor Organization (ILO) standards, United Nations Guiding Principles (UNGPs), United Nations Global Compact (UNGC) Principles and the Organization for Economic Co-operation and Development (OECD) Guidelines for Multinational Enterprises and is guided by these international treaties to assess the behavior of companies. Robeco continuously screens its investments for breaches of these principles. In case of a breach, the company will be excluded or engaged with, and is not considered a sustainable investment. Robeco's SDG Framework screens for breaches on these principles in the final step of the framework. In this step, Robeco checks whether the company concerned has been involved in any controversies. Involvement in any controversy will result in a negative SDG score for the company, meaning it is not a sustainable investment.

The EU Taxonomy sets out a "do not significant harm" principle by which Taxonomy-aligned investments should not significantly harm EU Taxonomy objectives and is accompanied by specific EU criteria.

The "do no significant harm" principle applies only to those investments underlying the financial product that take into account the EU criteria for environmentally sustainable economic activities. The investments underlying the remaining portion of this financial product do not take into account the EU criteria for environmentally sustainable economic activities.

Any other sustainable investments must also not significantly harm any environmental or social objectives.



Does this financial product consider principal adverse impacts on sustainability factors?

≭ Yes, _____

The Sub-fund considers principal adverse impacts on sustainability factors as referred to in Annex I of the SFDR Delegated Act.

Pre-investment, the following principal adverse impacts on sustainability factors are considered:

- o Via the applied normative and activity-based exclusions, the following PAIs are considered:
- Exposure to companies active in the fossil fuel sector (PAI 4, Table 1)
- Violations of the UN Global Compact Principles and Organisation for Economic Cooperation and Development (OECD) Guidelines for Multinational Enterprises (PAI 10, Table 1)
- Activities negatively affecting biodiversity-sensitive areas (PAI 7, Table 1). The consideration of this
 PAI is currently restricted to applying exclusions to palm oil producing companies and for any
 breaches to the UNGC, UNGP and OECD Guidelines for Multinational Enterprises in relation to
 biodiversity.
- Exposure to controversial weapons (anti-personnel mines, cluster munitions, chemical weapons (PAI 14, Table 1)
- Via the ESG integration process, as part of the investment due diligence policies and procedures, the following PAIs are considered:
- All indicators related to GHG emissions, as part of the required Climate Risk analysis (PAI 1-6, Table 1, PAI 4, Table 2)
- Water and waste indicators (PAI 7-9, Table 1)

Post-investment, the following principal adverse impacts on sustainability factors are taken into account via Robeco's entity engagement program:

- All indicators related to Climate and other environment-related indicators (PAI 1-9, Table 1)
- Violations of the UN Global Compact Principles and Organisation for Economic Cooperation and Development (OECD) Guidelines for Multinational Enterprises (PAI 10, Table 1). On an ongoing

Principal adverse impacts are the most significant negative impacts of investment decisions on sustainability factors relating to environmental, social and employee matters, respect for human rights, anticorruption and antibribery matters.

January 2023 917 / 1075

basis, the investment universe is scanned for controversial behavior in relation to the aforementioned principles and guidelines.

- In addition, based on a yearly review of Robeco's performance on all mandatory and selected voluntary indicators, holdings of the Sub-fund that cause adverse impact might be selected for engagement.

More information is available via Robeco's Principal Adverse Impact Statement, published on Robeco's website. The Sub-fund will periodically report how it has considered the principal adverse impacts of its investments in the Company's annual report, which will be made available each year on or before 30 April at the Sub-fund page highlighted in final section of this document.



No

What investment strategy does this financial product follow?

Robeco Global Credits – Short Maturity is an actively managed fund that invests primarily in a diversified portfolio of global investment grade corporate bonds with a short maturity. The selection of these bonds is based on fundamental analysis as described in the Investment policy strategy paragraph in Appendix I of this Prospectus. The strategy integrates sustainability indicators on a continuous basis as part of the bond selection process. Amongst others, the Sub-fund applies norms-based, activity-based and regional exclusions, Robeco's good governance policy and considers Principal Adverse Impacts in the investment process.

What are the binding elements of the investment strategy used to select the investments to attain each of the environmental or social characteristics promoted by this financial product?

The Sub-fund has the following binding elements:

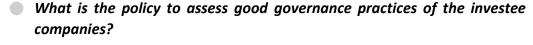
- 1. The Sub-fund's portfolio complies with Robeco's Exclusion Policy (https://www.robeco.com/docm/docu-exclusion-policy.pdf), that is based on exclusion criteria with regards to products and business practices that Robeco believes are detrimental to society and incompatible with sustainable investment strategies. This means that the Sub-fund has 0% exposure to excluded securities, taking into account a grace period. Information with regards to the effects of the exclusions on the Sub-fund's universe can be found at https://www.robeco.com/docm/docu-exclusion-list.pdf.
- 2. The Sub-fund scrutinizes investment in companies that are in breach of the ILO standards, UNGPs, UNGC or OECD Guidelines for Multinational Enterprises. If a company in the portfolio breaches one of the international guidelines during the investment period, the company will become part of the Enhanced Engagement program.
- 3. Investments with an elevated sustainability risk are defined by Robeco as companies with an ESG Risk Rating of 40 and higher. The Sub-fund is limited to a maximum exposure of 3% to investments with an elevated sustainability risk, based on the market weight in the portfolio taking into account regional differences and benchmark. Each investment with an ESG Risk rating of higher than 40 requires separate approval by a dedicated committee of SI specialists, compliance and risk management that oversees the bottom-up sustainability analysis.
- 4. The Sub-fund invests a minimum of 5% in green, social, sustainable, and/or sustainability-linked bonds.
 - What is the committed minimum rate to reduce the scope of the investments considered prior to the application of that investment strategy?

The Sub-Fund does not commit to a minimum rate to reduce the scope of investments prior to the application of the investment strategy.

The investment strategy guides investment decisions based on factors such as investment objectives and risk tolerance.

January 2023 918 / 1075

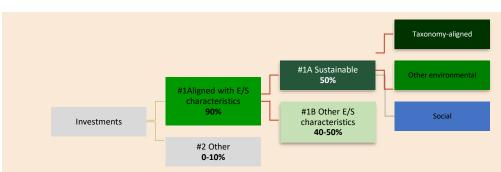
Good governance practices include sound management structures, employee relations, remuneration of staff and tax compliance.



Robeco has a Good Governance policy to assess governance practices of companies. The policy describes how Robeco determines if and when a company does not follow good governance practices and is therefore excluded from the initial investment universe for Article 8 and 9 products. Robeco's Good Governance policy applies to the Sub-fund and tests on a set of governance criteria that reflect widely recognized industry- established norms and include topics as employee relations, management structure, tax compliance and remuneration. A link to the good governance test is made available in the final section of this document.



What is the asset allocation planned for this financial product?



#1 Aligned with E/S characteristics includes the investments of the financial product used to attain the environmental or social characteristics promoted by the financial product.

#20ther includes the remaining investments of the financial product which are neither aligned with the environmental or social characteristics, nor are qualified as sustainable investments.

The category **#1 Aligned with E/S characteristics** covers:

- The sub-category **#1A Sustainable** covers sustainable investments with environmental or social objectives.
- The sub-category **#1B Other E/S characteristics** covers investments aligned with the environmental or social characteristics that do not qualify as sustainable investments.

At least 90% of the investments are aligned with the E/S characteristics of the Sub-fund. The Sub-fund plans to make a minimum of 50% sustainable investments, measured by either being positive scores via Robeco's SDG Framework or investments in green, social, sustainable or sustainability-linked bonds. The investments in the category Other, estimated between 0-10%, are mostly in cash and cash equivalents. The planned asset allocation is monitored continuously, and evaluated on a yearly basis.

Asset allocation describes the share of investments in

specific assets.

Taxonomy-aligned activities are expressed as a share of:

- turnover
 reflecting the
 share of revenue
 from green
 activities of
 investee
 companies
- capital
 expenditure
 (CapEx) showing
 the green
 investments made
 by investee
 companies, e.g. for
 a transition to a
 green economy.
- operational expenditure (OpEx) reflecting green operational activities of investee companies.

How does the use of derivatives attain the environmental or social characteristics promoted by the financial product?

The Sub-fund does not make use of derivatives to attain the environmental or social characteristics promoted by the financial product. The Sub-fund may make use of derivatives for both hedging, liquidity and efficient portfolio management as well as investment purposes in the global fixed income, money market, interest rates and currency markets. In case the Sub-fund uses derivatives, the underlying shall comply with the investment policy of the Sub-fund. Where relevant, minimum environmental or social safeguards are taken into account.



To what minimum extent are sustainable investments with an environmental objective aligned with the EU Taxonomy?

0%. The Sub-fund intends to contribute to all 6 environmental objectives under the EU Taxonomy via the investments in green bonds. The Sub-fund commits to a minimum share of 0% of


January 2023 919 / 1075


Enabling activities directly enable other activities to make a substantial contribution to an environmental objective. **Transitional** activities are activities for which low-carbon alternatives are not vet available and among others have greenhouse gas emission levels corresponding to the best performance.

Taxonomy-aligned activities. The Sub-fund intends to increase the minimum share of Taxonomy aligned activities for the Sub-fund, based on use of proceeds, once data availability in relation to the EU Taxonomy for green bonds improves and stabilises.

The Sub-fund will report on Taxonomy-aligned investment in the periodic disclosures. For investments in corporate bonds, the Sub-fund will report on turnover. Given the lack of data on the EU Taxonomy for green bonds in the market, Robeco relies on internal analysis for the time being. EU Taxonomy-alignment data is not yet subject to a review by third parties. The expected level of alignment with and without sovereign bonds is the same.

The two graphs below show in green the minimum percentage of investments that are aligned with the EU Taxonomy. As there is no appropriate methodology to determine the Taxonomy-alignment of sovereign bonds*, the first graph shows the Taxonomy alignment in relation to all the investments of the financial product including sovereign bonds, while the second graph shows the Taxonomy alignment only in relation to the investments of the financial product other than sovereign bonds.





- * For the purpose of these graphs, 'sovereign bonds' consist of all sovereign exposures
- What is the minimum share of investments in transitional and enabling activities?

0%.



What is the minimum share of sustainable investments with an environmental objective that are not aligned with the EU Taxonomy?

Green bonds may invest (part of) their use of proceeds in economic activities that do not qualify as environmentally sustainable under the EU Taxonomy. In addition, the Sub-fund intends to make sustainable investments measured as positive scores via Robeco's SDG Framework. Among those could be investments with environmental objectives that do not qualify as Taxonomy-aligned. The environmental objectives of the Sub-fund are attained by investing in companies that score positively on SDG 12 (Responsible consumption and production), SDG 13 (Climate action), SDG 14 (Life below water), and SDG 15 (Life on land) in Robeco's SDG Framework.

While the sum of sustainable investments with an environmental objective and socially sustainable investments always adds up to the Sub-fund's minimum proportion of 50% sustainable investments, we do not commit to a minimum share of sustainable investments with an environmental objective because the Sub-fund's investment strategy does not have a specific environmental investment objective. Therefore, the minimum share of sustainable investments with an environmental objective is 0%.



What is the minimum share of socially sustainable investments?

Social, sustainable or sustainability-linked bonds may invest (part of) their use of proceeds in economic activities that contribute to a social objective.

In addition, the Sub-fund intends to make sustainable investments, measured as positive scores via Robeco's SDG Framework. Among those could be investments with social objectives. The social objectives of the Sub-fund are attained by investing in companies that score positively on SDG 1 (No poverty), SDG 2 (Zero hunger), SDG 3 (Good health and well-being), SDG 4 (Quality education), SDG 5 (Gender equality), SDG 6 (Clear water and sanitation), SDG 7 (Affordable and clean energy), SDG 8 (Decent work and economic growth), SDG 9 (Industry, innovation and infrastructure), SDG 10 (Reduced inequalities), SDG 11 (Sustainable cities and communities), SDG 16 (Peace, justice and strong institutions) and SDG 17 (Partnerships for the goals), in Robeco's SDG Framework.

are sustainable investments with an environmental objective that do not take into account the criteria for environmentally sustainable economic activities under the EU Taxonomy.

January 2023 920 / 1075

While the sum of socially sustainable investments and sustainable investments with an environmental objective always adds up to the Sub-fund's minimum proportion of 50% sustainable investments, we do not commit to a minimum share of socially sustainable investments because the Sub-fund's investment strategy does not have a specific socially sustainable investment objective. Therefore, the minimum share of socially sustainable investments is 0%.



What investments are included under "#2 Other", what is their purpose and are there any minimum environmental or social safeguards?

The type of instruments included under "#2 Other" and their purpose are outlined in Annex I of this Prospectus under the header 'Financial instruments and investment restrictions'. Amongst others, the use of cash, cash equivalents and derivatives is included under "#2 Other". The Sub-fund may make use of derivatives for hedging, liquidity and efficient portfolio management as well as investment purposes (in line with the investment policy). Where relevant, minimum environmental or social safeguards apply to the underlying securities.



Reference

indexes to

the financial product attains the environmental or

social

benchmarks are

measure whether

characteristics that

they promote.

Is a specific index designated as a reference benchmark to determine whether this financial product is aligned with the environmental and/or social characteristics that it promotes?

Not applicable.

How is the reference benchmark continuously aligned with each of the environmental or social characteristics promoted by the financial product?

Not applicable.

How is the alignment of the investment strategy with the methodology of the index ensured on a continuous basis?

Not applicable.

- How does the designated index differ from a relevant broad market index?
 Not applicable.
- Where can the methodology used for the calculation of the designated index be found?

Not applicable.



Where can I find more product specific information online?

- More product-specific information can be found on the website: https://www.robeco.com/en/funds/
- o Robeco's PAI Statement can be accessed via the following link:https://www.robeco.com/docm/docu-robeco-principal-adverse-impact-statement.pdf
- o Robeco's Good Governance test can be accessed via the following link: https://www.robeco.com/docm/docu-robeco-good-governance-policy.pdf

January 2023 921 / 1075

f) Robeco Corporate Hybrid Bonds

Pre-contractual disclosure for the financial products referred to in Article 8, paragraphs 1, 2 and 2a, of Regulation (EU) 2019/2088 and Article 6, first paragraph, of Regulation (EU) 2020/852

Product name: Robeco Corporate Hybrid Bonds Legal entity identifier: 213800KXAXX8MJC82S52

Environmental and/or social characteristics

Does this financial product have a sustainable investment objective?		
• • Yes	• • X No	
It will make a minimum of sustainable investments with an environmental objective:% in economic activities that qualify as environmentally sustainable under the EU Taxonomy in economic activities that do not qualify as environmentally sustainable under the EU Taxonomy	 It promotes Environmental/Social (E/S) characteristics and while it does not have as its objective a sustainable investment, it will have a minimum proportion of 50% of sustainable investments with an environmental objective in economic activities that qualify as environmentally sustainable under the EU Taxonomy with an environmental objective in economic activities that do not qualify as environmentally sustainable under the EU Taxonomy with a social objective 	
It will make a minimum of sustainable investments with a social objective:%	It promotes E/S characteristics, but will not make any sustainable investments	

establishing a list of environmentally sustainable economic activities. That Regulation does not lay down a list of socially sustainable economic activities. Sustainable investments with an environmental objective might be

aligned with the Taxonomy or not.

The **EU Taxonomy** is a classification system laid down in Regulation (EU) 2020/852,

Sustainable investment means
an investment in an

economic activity

social objective, provided that the investment does not significantly harm any environmental or social objective and that the investee companies

follow good governance practices.

that contributes to an environmental or



What environmental and/or social characteristics are promoted by this financial product?

The Sub-fund has the following E/S characteristics:

- 1. The Sub-fund promotes certain minimum environmental and social safeguards through applying exclusion criteria with regards to products and business practices that Robeco believes are detrimental to society and incompatible with sustainable investment strategies.
- 2. The Sub-fund promotes adherence to and conducting business activities in accordance with the United Nations Universal Declaration of Human Rights, the International Labor Organization's (ILO) labor standards, the United Nations Guiding Principles for Business and Human Rights (UNGPs), the United Nations Global Compact (UNGC) and the OECD Guidelines for Multinational Enterprises, by scrutinizing companies that violate these principles.

Sustainability indicators measure how the environmental or social characteristics promoted by the financial product are attained.

January 2023 922 / 1075



- 3. The Sub-fund limits investing in companies with an elevated sustainability risk based on ESG risk scores whereas all such investments require separate approval of a dedicated committee that oversees that all investments are substantiated and eligible based on a fundamental review on the sustainability risk.
- 4. The Sub-fund promotes investment in green, social, sustainable and/or sustainability-linked bonds used to finance environmental and social projects.
 - What sustainability indicators are used to measure the attainment of each of the environmental or social characteristics promoted by this financial product?

The Sub-fund has the following sustainability indicators:

- 1. The % of investments in securities that are on Robeco's Exclusion list as result of the application of Robeco's Exclusion policy.
- 2. The number of companies that are in violation of the ILO standards, UNGPs, UNGC or OECD Guidelines for Multinational Enterprises and hence are a part of the Enhanced Engagement program.
- 3. The % of holdings with an elevated sustainability risk profile.
- 4. The % of the Sub-fund invested in green, social, sustainable and/or sustainability-linked bonds.
 - What are the objectives of the sustainable investments that the financial product partially intends to make and how does the sustainable investment contribute to such objectives?

The sustainable investments aim to contribute to the UN Sustainable Development Goals, that have both social and environmental objectives. Robeco uses its proprietary SDG Framework and related SDG scores to determine which issuers constitute a sustainable investment as referred to in art 2(17) SFDR. Positive SDG scores (+1, +2, +3) are regarded as sustainable investments. Some of the sustainable investments are Green bonds, and therefore contribute to the environmental objectives under EU Taxonomy.

How do the sustainable investments that the financial product partially intends to make, not cause significant harm to any environmental or social sustainable investment objective?

The sustainable investments do no significant harm to any environmental or social sustainable investment objective by considering a principal adverse impact and aligning with the OECD Guidelines for Multinational Enterprises and the UN Guiding Principles on Business and Human Rights. In addition, sustainable investments score positively on Robeco's SDG Framework or are assessed by either Robeco's Green Bond Framework or Social Bond Framework, and therefore do not cause significant harm.

How have the indicators for adverse impacts on sustainability factors been taken into account?

A detailed description of the incorporation of principal adverse impacts is available via Robeco's Principal Adverse Impact Statement published on the Robeco website. In this statement, Robeco sets out its approach to identifying and prioritizing principal adverse impact, and how principal adverse impacts are considered as part of Robeco's investment due diligence process and procedures relating to research and analysis, exclusions and restrictions and/or voting and engagement. For sustainable investments, the PAI indicators have been taken into account by ensuring that the investments do no significant harm to any environmental or social objective. For this purpose, many PAI indicators are either directly or indirectly included in Robeco's SDG Framework to determine whether a company has significant impacts on the SDGs related to the PAI indicators.

— How are the sustainable investments aligned with the OECD Guidelines for Multinational Enterprises and the UN Guiding Principles on Business and Human Rights? Details:

January 2023 923 / 1075

The sustainable investments are aligned with the OECD Guidelines for Multinational Enterprises and the UN Guiding Principles on Business and Human Rights via both Robeco's Exclusion Policy and Robeco's SDG Framework.

Robeco's Exclusion Policy includes an explanation of how Robeco acts in accordance with the International Labor Organization (ILO) standards, United Nations Guiding Principles (UNGPs), United Nations Global Compact (UNGC) Principles and the Organization for Economic Co-operation and Development (OECD) Guidelines for Multinational Enterprises and is guided by these international treaties to assess the behavior of companies. Robeco continuously screens its investments for breaches of these principles. In case of a breach, the company will be excluded or engaged with, and is not considered a sustainable investment. Robeco's SDG Framework screens for breaches on these principles in the final step of the framework. In this step, Robeco checks whether the company concerned has been involved in any controversies. Involvement in any controversy will result in a negative SDG score for the company, meaning it is not a sustainable investment.

The EU Taxonomy sets out a "do not significant harm" principle by which Taxonomy-aligned investments should not significantly harm EU Taxonomy objectives and is accompanied by specific EU criteria.

The "do no significant harm" principle applies only to those investments underlying the financial product that take into account the EU criteria for environmentally sustainable economic activities. The investments underlying the remaining portion of this financial product do not take into account the EU criteria for environmentally sustainable economic activities.

Any other sustainable investments must also not significantly harm any environmental or social objectives.



Does this financial product consider principal adverse impacts on sustainability factors?

×

Yes, ____

The Sub-fund considers principal adverse impacts on sustainability factors as referred to in Annex I of the SFDR Delegated Act.

Pre-investment, the following principal adverse impacts on sustainability factors are considered:

- o Via the applied normative and activity-based exclusions, the following PAIs are considered:
 - Exposure to companies active in the fossil fuel sector (PAI 4, Table 1)
- Violations of the UN Global Compact Principles and Organisation for Economic Cooperation and Development (OECD) Guidelines for Multinational Enterprises (PAI 10, Table 1)
- Activities negatively affecting biodiversity-sensitive areas (PAI 7, Table 1). The consideration of this
 PAI is currently restricted to applying exclusions to palm oil producing companies and for any
 breaches to the UNGC, UNGP and OECD Guidelines for Multinational Enterprises in relation to
 biodiversity.
- Exposure to controversial weapons (anti-personnel mines, cluster munitions, chemical weapons (PAI 14, Table 1)

Principal adverse impacts are the most significant negative impacts of investment decisions on sustainability factors relating to environmental, social and employee matters, respect for human rights, anticorruption and antibribery matters.

January 2023 924 / 1075

- o Via the ESG integration process, as part of the investment due diligence policies and procedures, the following PAIs are considered:
- All indicators related to GHG emissions, as part of the required Climate Risk analysis (PAI 1-6, Table 1, PAI 4, Table 2)
- Water and waste indicators (PAI 7-9, Table 1)

Post-investment, the following principal adverse impacts on sustainability factors are taken into account via Robeco's entity engagement program:

- All indicators related to Climate and other environment-related indicators (PAI 1-9, Table 1)
- Violations of the UN Global Compact Principles and Organisation for Economic Cooperation and Development (OECD) Guidelines for Multinational Enterprises (PAI 10, Table 1). On an ongoing basis, the investment universe is scanned for controversial behavior in relation to the aforementioned principles and guidelines.
- In addition, based on a yearly review of Robeco's performance on all mandatory and selected voluntary indicators, holdings of the Sub-fund that cause adverse impact might be selected for engagement.

More information is available via Robeco's Principal Adverse Impact Statement, published on Robeco's website. The Sub-fund will periodically report how it has considered the principal adverse impacts of its investments in the Company's annual report, which will be made available each year on or before 30 April at the Sub-fund page highlighted in final section of this document.





What investment strategy does this financial product follow?

Robeco Corporate Hybrid Bonds is an actively managed fund that invests in global corporate hybrids bonds issued by non financials. The selection of these bonds is based on fundamental analysis as described in the Investment policy strategy paragraph in Appendix I of this Prospectus. The strategy integrates sustainability indicators on a continuous basis as part of the bond selection process. Amongst others, the Sub-fund applies norms-based, activity-based and regional exclusions, Robeco's good governance policy and considers Principal Adverse Impacts in the investment process.

What are the binding elements of the investment strategy used to select the investments to attain each of the environmental or social characteristics promoted by this financial product?

The Sub-fund has the following binding elements:

- Sub-fund's portfolio complies Robeco's Exclusion 1. The with Policy (https://www.robeco.com/docm/docu-exclusion-policy.pdf), that is based on exclusion criteria with regards to products and business practices that Robeco believes are detrimental to society and incompatible with sustainable investment strategies. This means that the Sub-fund has 0% exposure to excluded securities, taking into account a grace period. Information with regards to the effects of the exclusions on the Sub-fund's universe can be https://www.robeco.com/docm/docu-exclusion-list.pdf.
- 2. The Sub-fund scrutinizes investment in companies that are in breach of the ILO standards, UNGPs, UNGC or OECD Guidelines for Multinational Enterprises. If a company in the portfolio breaches one of the international guidelines during the investment period, the company will become part of the Enhanced Engagement program.
- 3. Investments with an elevated sustainability risk are defined by Robeco as companies with an ESG Risk Rating of 40 and higher. The Sub-fund is limited to a maximum exposure of 10% to investments with an elevated sustainability risk, based on the market weight in the portfolio taking into account regional differences and benchmark. Each investment with an ESG Risk rating of higher than 40 requires separate approval by a dedicated committee of SI specialists, compliance and risk management that oversees the bottom-up sustainability analysis.
- 4. The Sub-fund invests a minimum of 5% in green, social, sustainable, and/or sustainability-linked bonds.

The investment strategy guides investment decisions based on factors such as investment objectives and risk tolerance.

January 2023 925 / 1075

What is the committed minimum rate to reduce the scope of the investments considered prior to the application of that investment strategy?

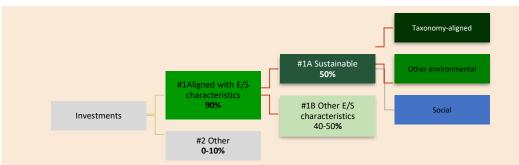
The Sub-Fund does not commit to a minimum rate to reduce the scope of investments prior to the application of the investment strategy.

What is the policy to assess good governance practices of the investee companies?

Robeco has a Good Governance policy to assess governance practices of companies. The policy describes how Robeco determines if and when a company does not follow good governance practices and is therefore excluded from the initial investment universe for Article 8 and 9 products. Robeco's Good Governance policy applies to the Sub-fund and tests on a set of governance criteria that reflect widely recognized industry-established norms and include topics as employee relations, management structure, tax compliance and remuneration. A link to the good governance test is made available in the final section of this document.

What is the asset allocation planned for this financial product?

At least 90% of the investments are aligned with the E/S characteristics of the Sub-fund. The Sub-fund plans to make a minimum of 50% sustainable investments, measured by either being positive scores via Robeco's SDG Framework or investments in green, social, sustainable or sustainability-linked bonds. The investments in the category Other, estimated between 0-10%, are mostly in cash and cash equivalents. The planned asset allocation is monitored continuously, and evaluated on a yearly basis.



#1 Aligned with E/S characteristics includes the investments of the financial product used to attain the environmental or social characteristics promoted by the financial product.

#20ther includes the remaining investments of the financial product which are neither aligned with the environmental or social characteristics, nor are qualified as sustainable investments.

The category **#1 Aligned with E/S characteristics** covers:

- The sub-category **#1A Sustainable** covers sustainable investments with environmental or social objectives.
- The sub-category **#1B Other E/S characteristics** covers investments aligned with the environmental or social characteristics that do not qualify as sustainable investments.

How does the use of derivatives attain the environmental or social characteristics promoted by the financial product?

The Sub-fund does not make use of derivatives to attain the environmental or social characteristics promoted by the financial product. The Sub-fund may make use of derivatives for both hedging, liquidity and efficient portfolio management as well as investment purposes in the global fixed income, money market, interest rates and currency markets. In case the Sub-fund uses derivatives, the underlying shall comply with the investment policy of the Sub-fund. Where relevant, minimum environmental or social safeguards are taken into account.

Good governance practices include sound management structures, employee relations, remuneration of staff and tax compliance.



Asset allocation describes the share of investments in specific assets.

Taxonomy-aligned activities are expressed as a share of:

- turnover
 reflecting the
 share of revenue
 from green
 activities of
 investee
 companies
- capital
 expenditure
 (CapEx) showing
 the green
 investments made
 by investee
 companies, e.g. for
 a transition to a
 green economy.
- operational expenditure (OpEx) reflecting green operational activities of investee companies.

January 2023 926 / 1075

Enabling activities directly enable other activities to make a substantial contribution to an environmental objective. **Transitional** activities are activities for which low-carbon alternatives are not yet available and among others have greenhouse gas emission levels corresponding to the best performance.



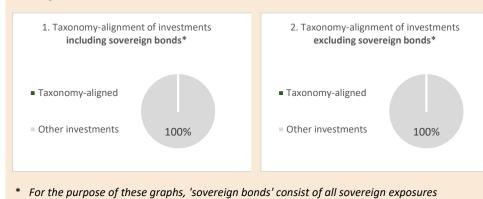


To what minimum extent are sustainable investments with an environmental objective aligned with the EU Taxonomy?

O%. The Sub-fund intends to contribute to all 6 environmental objectives under the EU Taxonomy via the investments in green bonds. The Sub-fund commits to a minimum share of O% of Taxonomy-aligned activities. The Sub-fund intends to increase the minimum share of Taxonomy aligned activities for the Sub-fund, based on use of proceeds, once data availability in relation to the EU Taxonomy for green bonds improves and stabilises.

The Sub-fund will report on Taxonomy-aligned investment in the periodic disclosures. For investments in corporate bonds, the Sub-fund will report on turnover. Given the lack of data on the EU Taxonomy for green bonds in the market, Robeco relies on internal analysis for the time being. EU Taxonomy-alignment data is not yet subject to a review by third parties. The expected level of alignment with and without sovereign bonds is the same.

The two graphs below show in green the minimum percentage of investments that are aligned with the EU Taxonomy. As there is no appropriate methodology to determine the Taxonomy-alignment of sovereign bonds*, the first graph shows the Taxonomy alignment in relation to all the investments of the financial product including sovereign bonds, while the second graph shows the Taxonomy alignment only in relation to the investments of the financial product other than sovereign bonds.



What is the minimum share of investments in transitional and enabling activities?

0%.



What is the minimum share of sustainable investments with an environmental objective that are not aligned with the EU Taxonomy?

Green bonds may invest (part of) their use of proceeds in economic activities that do not qualify as environmentally sustainable under the EU Taxonomy. In addition, the Sub-fund intends to make sustainable investments measured as positive scores via Robeco's SDG Framework. Among those could be investments with environmental objectives that do not qualify as Taxonomy-aligned. The environmental objectives of the Sub-fund are attained by investing in companies that score positively on SDG 12 (Responsible consumption and production), SDG 13 (Climate action), SDG 14 (Life below water), and SDG 15 (Life on land) in Robeco's SDG Framework.

While the sum of sustainable investments with an environmental objective and socially sustainable investments always adds up to the Sub-fund's minimum proportion of 50% sustainable investments, we do not commit to a minimum share of sustainable investments with an environmental objective because the Sub-fund's investment strategy does not have a specific environmental investment objective. Therefore, the minimum share of sustainable investments with an environmental objective is 0%.



What is the minimum share of socially sustainable investments?

Social, sustainable or sustainability-linked bonds may invest (part of) their use of proceeds in economic activities that contribute to a social objective.

January 2023 927 / 1075

In addition, the Sub-fund intends to make sustainable investments, measured as positive scores via Robeco's SDG Framework. Among those could be investments with social objectives. The social objectives of the Sub-fund are attained by investing in companies that score positively on SDG 1 (No poverty), SDG 2 (Zero hunger), SDG 3 (Good health and well-being), SDG 4 (Quality education), SDG 5 (Gender equality), SDG 6 (Clear water and sanitation), SDG 7 (Affordable and clean energy), SDG 8 (Decent work and economic growth), SDG 9 (Industry, innovation and infrastructure), SDG 10 (Reduced inequalities), SDG 11 (Sustainable cities and communities), SDG 16 (Peace, justice and strong institutions) and SDG 17 (Partnerships for the goals), in Robeco's SDG Framework.

While the sum of socially sustainable investments and sustainable investments with an environmental objective always adds up to the Sub-fund's minimum proportion of 50% sustainable investments, we do not commit to a minimum share of socially sustainable investments because the Sub-fund's investment strategy does not have a specific socially sustainable investment objective. Therefore, the minimum share of socially sustainable investments is 0%.



What investments are included under "#2 Other", what is their purpose and are there any minimum environmental or social safeguards?

The type of instruments included under "#2 Other" and their purpose are outlined in Annex I of this Prospectus under the header 'Financial instruments and investment restrictions'. Amongst others, the use of cash, cash equivalents and derivatives is included under "#2 Other". The Sub-fund may make use of derivatives for hedging, liquidity and efficient portfolio management as well as investment purposes (in line with the investment policy). Where relevant, minimum environmental or social safeguards apply to the underlying securities.



Reference

the financial product attains the

social

benchmarks are indexes to

measure whether

environmental or

characteristics that they promote.

Is a specific index designated as a reference benchmark to determine whether this financial product is aligned with the environmental and/or social characteristics that it promotes?

Not applicable.

How is the reference benchmark continuously aligned with each of the environmental or social characteristics promoted by the financial product?

Not applicable.

How is the alignment of the investment strategy with the methodology of the index ensured on a continuous basis?

Not applicable.

How does the designated index differ from a relevant broad market index?

Not applicable.

Where can the methodology used for the calculation of the designated index be found?

Not applicable.



Where can I find more product specific information online?

- More product-specific information can be found on the website: https://www.robeco.com/en/funds/
- Robeco's PAI Statement can be accessed via the following link: https://www.robeco.com/docm/docu-robeco-principal-adverse-impact-statement.pdf
- Robeco's Good Governance test can be accessed via the following link: https://www.robeco.com/docm/docu-robeco-good-governance-policy.pdf

January 2023 928 / 1075

g) Robeco QI Global Multi-Factor High Yield

Pre-contractual disclosure for the financial products referred to in Article 8, paragraphs 1, 2 and 2a, of Regulation (EU) 2019/2088 and Article 6, first paragraph, of Regulation (EU) 2020/852

Product name: Robeco QI Global Multi-Factor High Yield Legal entity identifier: 213800AQVRERU8HLMD03

Environmental and/or social characteristics

Does this financial product have a sustainable investment objective?		
Yes	• No	
It will make a minimum of sustainable investments with an environmental objective:% in economic activities that qualify as environmentally sustainable under the EU Taxonomy in economic activities that do not qualify as environmentally sustainable under the EU Taxonomy	It promotes Environmental/Social (E/S) characteristics and while it does not have as its objective a sustainable investment, it will have a minimum proportion of 30% of sustainable investments with an environmental objective in economic activities that qualify as environmentally sustainable under the EU Taxonomy with an environmental objective in economic activities that do not qualify as environmentally sustainable under the EU Taxonomy with a social objective	
It will make a minimum of sustainable investments with a social objective:%	It promotes E/S characteristics, but will not make any sustainable investments	

establishing a list of environmentally sustainable economic activities. That Regulation does not lay down a list of socially sustainable economic activities. Sustainable investments with an environmental objective might be aligned with the

Taxonomy or not.

Sustainable investment means an investment in an

economic activity

social objective, provided that the investment does not significantly harm any environmental or social objective and that the investee companies

follow good governance practices.

The **EU Taxonomy** is a classification system laid down in Regulation (EU) 2020/852,

that contributes to an environmental or



What environmental and/or social characteristics are promoted by this financial product?

The Sub-fund has the following E/S characteristics:

- 1. The Sub-fund promotes certain minimum environmental and social safeguards through applying exclusion criteria with regards to products and business practices that Robeco believes are detrimental to society and incompatible with sustainable investment strategies.
- The Sub-fund promotes having a lower environmental footprint than that of the general market index.
- 3. The Sub-fund promotes adherence to and conducting business activities in accordance with the United Nations Universal Declaration of Human Rights, the International Labor Organization's (ILO) labor standards, the United Nations Guiding Principles for Business and Human Rights (UNGPs), the United

Sustainability indicators measure how the environmental or social characteristics promoted by the financial product are attained.

January 2023 929 / 1075

Nations Global Compact (UNGC) and the OECD Guidelines for Multinational Enterprises, by scrutinizing companies that violate these principles.

4. The Sub-fund promotes having a weighted average ESG score that is better than that of the general market index.

There is no reference benchmark designated for the purpose of attaining the environmental or social characteristics promoted by the Sub-fund.

What sustainability indicators are used to measure the attainment of each of the environmental or social characteristics promoted by this financial product?

The Sub-fund has the following sustainability indicators:

- 1. The % of investments in securities that are on Robeco's Exclusion list as result of the application of Robeco's Exclusion policy.
- 2. The environmental footprint score of the Sub-fund compared to the general market index.
- 3. The number of companies that are in violation of the ILO standards, UNGPs, UNGC or OECD Guidelines for Multinational Enterprises and hence are a part of the Enhanced Engagement program.
- 4. The Sub-fund's weighted average ESG score as compared to the general market index.
 - What are the objectives of the sustainable investments that the financial product partially intends to make and how does the sustainable investment contribute to such objectives?

The sustainable investments aim to contribute to the UN Sustainable Development Goals, that have both social and environmental objectives. Robeco uses its proprietary SDG Framework and related SDG scores to determine which issuers constitute a sustainable investment as referred to in art 2(17) SFDR. Positive SDG scores (+1, +2, +3) are regarded as sustainable investments.

How do the sustainable investments that the financial product partially intends to make, not cause significant harm to any environmental or social sustainable investment objective?

The sustainable investments do no significant harm to any environmental or social sustainable investment objective by considering a principal adverse impact and aligning with the OECD Guidelines for Multinational Enterprises and the UN Guiding Principles on Business and Human Rights. In addition, sustainable investments score positively on Robeco's SDG Framework, and therefore do not cause significant harm.

How have the indicators for adverse impacts on sustainability factors been taken into account?

A detailed description of the incorporation of principal adverse impacts is available via Robeco's Principal Adverse Impact Statement published on the Robeco website. In this statement, Robeco sets out its approach to identifying and prioritizing principal adverse impact, and how principal adverse impacts are considered as part of Robeco's investment due diligence process and procedures relating to research and analysis, exclusions and restrictions and/or voting and engagement. For sustainable investments, the PAI indicators have been taken into account by ensuring that the investments do no significant harm to any environmental or social objective. For this purpose, many PAI indicators are either directly or indirectly included in Robeco's SDG Framework to determine whether a company has significant impacts on the SDGs related to the PAI indicators.

How are the sustainable investments aligned with the OECD Guidelines for Multinational Enterprises and the UN Guiding Principles on Business and Human Rights? Details:

The sustainable investments are aligned with the OECD Guidelines for Multinational Enterprises and the UN Guiding Principles on Business and Human Rights via both Robeco's Exclusion Policy and Robeco's SDG Framework.

Robeco's Exclusion Policy includes an explanation of how Robeco acts in accordance with the International Labor Organization (ILO) standards, United Nations Guiding Principles

January 2023 930 / 1075

(UNGPs), United Nations Global Compact (UNGC) Principles and the Organization for Economic Co-operation and Development (OECD) Guidelines for Multinational Enterprises and is guided by these international treaties to assess the behavior of companies. Robeco continuously screens its investments for breaches of these principles. In case of a breach, the company will be excluded or engaged with, and is not considered a sustainable investment. Robeco's SDG Framework screens for breaches on these principles in the final step of the framework. In this step, Robeco checks whether the company concerned has been involved in any controversies. Involvement in any controversy will result in a negative SDG score for the company, meaning it is not a sustainable investment.

The EU Taxonomy sets out a "do not significant harm" principle by which Taxonomy-aligned investments should not significantly harm EU Taxonomy objectives and is accompanied by specific EU criteria.

The "do no significant harm" principle applies only to those investments underlying the financial product that take into account the EU criteria for environmentally sustainable economic activities. The investments underlying the remaining portion of this financial product do not take into account the EU criteria for environmentally sustainable economic activities.

Any other sustainable investments must also not significantly harm any environmental or social objectives.



Does this financial product consider principal adverse impacts on sustainability factors?

×

Yes, _____

The Sub-fund considers principal adverse impacts on sustainability factors as referred to in Annex I of the SFDR Delegated Act.

Pre-investment, the following principal adverse impacts on sustainability factors are considered:

- o Via the applied normative and activity-based exclusions, the following PAIs are considered:
- Exposure to companies active in the fossil fuel sector (PAI 4, Table 1)
- Violations of the UN Global Compact Principles and Organisation for Economic Cooperation and Development (OECD) Guidelines for Multinational Enterprises (PAI 10, Table 1)
- Activities negatively affecting biodiversity-sensitive areas (PAI 7, Table 1). The consideration of this
 PAI is currently restricted to applying exclusions to palm oil producing companies and for any
 breaches to the UNGC, UNGP and OECD Guidelines for Multinational Enterprises in relation to
 biodiversity.
- Exposure to controversial weapons (anti-personnel mines, cluster munitions, chemical weapons (PAI 14, Table 1)
- o Via the environmental footprint performance targets of the Sub-Fund, the following PAIs are considered:
- Carbon footprint (PAI 2, Table 1)
- Water and waste indicators (PAI 7-9, Table 1). Robeco will use on water and waste footprint until data quality and coverage of the PAIs will improve.

Post-investment, the following principal adverse impacts on sustainability factors are taken into account via Robeco's entity engagement program:

- All indicators related to Climate and other environment-related indicators (PAI 1-9, Table 1)
- Violations of the UN Global Compact Principles and Organisation for Economic Cooperation and Development (OECD) Guidelines for Multinational Enterprises (PAI 10, Table 1)

Principal adverse impacts are the most significant negative impacts of investment decisions on sustainability factors relating to environmental, social and employee matters, respect for human rights, anticorruption and antibribery matters.

January 2023 931 / 1075

 In addition, based on a yearly review of Robeco's performance on all mandatory and selected voluntary indicators, holdings of the Sub-fund that cause adverse impact might be selected for engagement.

More information is available via Robeco's Principal Adverse Impact Statement, published on Robeco's website. The Sub-fund will periodically report how it has considered the principal adverse impacts of its investments in the Company's annual report, which will be made available each year on or before 30 April at the Sub-fund page highlighted in final section of this document.

No



What investment strategy does this financial product follow?

Robeco QI Global Multi-Factor High Yield is an actively managed fund that invests systematically in high-yield bonds. The selection of these bonds is based on a quantitative model as described in the Investment policy strategy paragraph in Appendix I of this Prospectus. The Sub-fund focuses on offering exposure to a number of quantitative strategies in a diversified way, such as, but not limited to, a strategy focusing on bonds with (Low volatility); on bonds with an attractive valuation (Value) and a strategy focusing on bonds of companies with a medium term attractive performance trend (Momentum). The strategy integrates sustainability indicators on a continuous basis as part of the bond selection process. Amongst others, the Sub-fund applies norms-based and activity-based exclusions, Robeco's good governance policy and considers Principal Adverse Impacts in the investment process. In case of a rebalancing of the portfolio, the portfolio may temporarily, but no longer than 72 hours, deviate from its binding elements, with the exception of adherence to the exclusion policy that applies at all times.

What are the binding elements of the investment strategy used to select the investments to attain each of the environmental or social characteristics promoted by this financial product?

The Sub-fund has the following binding elements:

- The Sub-fund's portfolio complies with Robeco's Exclusion Policy (https://www.robeco.com/docm/docu-exclusion-policy.pdf), that is based on exclusion criteria with regards to products and business practices that Robeco believes are detrimental to society and incompatible with sustainable investment strategies. This means that the Sub-fund has 0% exposure to excluded securities, taking into account a grace period. Information with regards to the effects of the exclusions on the Sub-fund's universe can be found at https://www.robeco.com/docm/docu-exclusion-list.pdf
- 2. The Sub-fund's carbon, water and waste footprint is better than the general market index.
- 3. The Sub-fund scrutinizes investment in companies that are in breach of the ILO standards, UNGPs, UNGC or OECD Guidelines for Multinational Enterprises. If a company in the portfolio breaches one of the international guidelines during the investment period, the company will become part of the Enhanced Engagement program. When engagement is deemed highly unlikely to succeed, the company might be excluded directly.
- 4. The Sub-fund's weighted average ESG score is better than that of the general market index.

What is the committed minimum rate to reduce the scope of the investments considered prior to the application of that investment strategy?

The Sub-Fund does not commit to a minimum rate to reduce the scope of investments prior to the application of the investment strategy.

What is the policy to assess good governance practices of the investee companies?

The investment strategy guides investment decisions based on factors such as investment objectives and risk tolerance.

Good governance practices include sound management structures, employee relations, remuneration of staff and tax compliance.

January 2023 932 / 1075

Robeco has a Good Governance policy to assess governance practices of companies. The policy describes how Robeco determines if and when a company does not follow good governance practices and is therefore excluded from the initial investment universe for Article 8 and 9 products. Robeco's Good Governance policy applies to the Sub-fund and tests on a set of governance criteria that reflect widely recognized industry-established norms and include topics as employee relations, management structure, tax compliance and remuneration. A link to the good governance test is made available in the final section of this document.

Asset allocation describes the share of investments in specific assets.

Taxonomy-aligned activities are expressed as a share of:

- turnover
 reflecting the
 share of revenue
 from green
 activities of
 investee
 companies
- expenditure
 (CapEx) showing
 the green
 investments made
 by investee
 companies, e.g. for
 a transition to a
 green economy.
- operational expenditure (OpEx) reflecting green operational activities of investee companies.

What is the asset allocation planned for this financial product?

At least 90% of the investments are aligned with the E/S characteristics of the Sub-fund. The Sub-fund plans to make a minimum of 30% sustainable investments, measured by positive scores via Robeco's SDG Framework. The investments in the category Other, estimated between 50-60%, are mostly in cash and cash equivalents. The planned asset allocation is monitored continuously, and evaluated on a yearly basis.



#1 Aligned with E/S characteristics includes the investments of the financial product used to attain the environmental or social characteristics promoted by the financial product.

#20ther includes the remaining investments of the financial product which are neither aligned with the environmental or social characteristics, nor are qualified as sustainable investments.

The category **#1 Aligned with E/S characteristics** covers:

- The sub-category **#1A Sustainable** covers sustainable investments with environmental or social objectives.
- The sub-category **#1B Other E/S characteristics** covers investments aligned with the environmental or social characteristics that do not qualify as sustainable investments.

How does the use of derivatives attain the environmental or social characteristics promoted by the financial product?

The Sub-fund does not make use of derivatives to attain the environmental or social characteristics promoted by the financial product. The Sub-fund may make use of derivatives for both hedging, liquidity and efficient portfolio management as well as investment purposes in the global fixed income, money market, interest rates and currency markets. In case the Sub-fund uses derivatives, the underlying shall comply with the investment policy of the Sub-fund. Where relevant, minimum environmental or social safeguards are taken into account.



To what minimum extent are sustainable investments with an environmental objective aligned with the EU Taxonomy?


O%. The Sub-fund does not intend to make Taxonomy-aligned investments. It cannot be excluded that among the Sub-fund's holdings certain investments are Taxonomy aligned. The Sub-fund will report on Taxonomy-aligned investment in the periodic disclosures. In the future, once data-availability in relation to the EU Taxonomy will improve, Robeco might consider setting a target based on turnover or CAPEX. Robeco currently relies on third-party data in relation to the EU Taxonomy, including data in relation to companies that do not disclose on the EU Taxonomy alignment of their activities. EU Taxonomy-alignment data is not yet subject to a review by third parties. The Sub-fund makes investments in equities and bonds and therefore it does not have sovereign exposures. At this moment, the expected level of alignment with and without sovereign bonds is the same.

January 2023 933 / 1075

Enabling activities directly enable other activities to make a substantial contribution to an environmental objective. Transitional activities are activities for which low-carbon alternatives are not yet available and among others have greenhouse gas emission levels corresponding to the best performance.

are sustainable investments with an environmental objective that do not take into account the criteria for environmentally sustainable economic activities under the EU Taxonomy.

The two graphs below show in green the minimum percentage of investments that are aligned with the EU Taxonomy. As there is no appropriate methodology to determine the Taxonomy-alignment of sovereign bonds*, the first graph shows the Taxonomy alignment in relation to all the investments of the financial product including sovereign bonds, while the second graph shows the Taxonomy alignment only in relation to the investments of the financial product other than sovereign bonds.



What is the minimum share of investments in transitional and enabling activities?

0%.

What is the minimum share of sustainable investments with an environmental objective that are not aligned with the EU Taxonomy?

The Sub-fund intends to make sustainable investments, measured as positive scores via Robeco's SDG Framework. Among those could be investments with environmental objectives that do not qualify as Taxonomy-aligned. The environmental objectives of the Sub-fund are attained by investing in companies that score positively on SDG 12 (Responsible consumption and production), SDG 13 (Climate action), SDG 14 (Life below water), and SDG 15 (Life on land) in Robeco's SDG Framework. While the sum of sustainable investments with an environmental objective and socially sustainable investments always adds up to the Subfund's minimum proportion of 30% sustainable investments, we do not commit to a minimum share of sustainable investments with an environmental objective because the Sub-fund's investment strategy does not have a specific environmental investment objective. Therefore, the minimum share of sustainable investments with an environmental objective is 0%.



What is the minimum share of socially sustainable investments?

The Sub-fund intends to make sustainable investments, measured as positive scores via Robeco's SDG Framework. Among those could be investments with social objectives. The social objectives of the Sub-fund are attained by investing in companies that score positively on SDG 1 (No poverty), SDG 2 (Zero hunger), SDG 3 (Good health and well-being), SDG 4 (Quality education), SDG 5 (Gender equality), SDG 6 (Clear water and sanitation), SDG 7 (Affordable and clean energy), SDG 8 (Decent work and economic growth), SDG 9 (Industry, innovation and infrastructure), SDG 10 (Reduced inequalities), SDG 11 (Sustainable cities and communities), SDG 16 (Peace, justice and strong institutions) and SDG 17 (Partnerships for the goals), in Robeco's SDG Framework. While the sum of socially sustainable investments and sustainable investments with an environmental objective always adds up to the Sub-fund's minimum proportion of 30% sustainable investments, we do not commit to a minimum share of socially sustainable investment objective. Therefore, the minimum share of socially sustainable investment objective. Therefore, the minimum share of socially sustainable investments is 0%.



What investments are included under "#2 Other", what is their purpose and are there any minimum environmental or social safeguards?

The type of instruments included under "#2 Other" and their purpose are outlined in Annex I of this Prospectus under the header 'Financial instruments and investment restrictions'. Amongst others, the use of cash, cash equivalents and derivatives is included under "#2 Other". The Sub-fund may make use of

January 2023 934 / 1075

derivatives for hedging, liquidity and efficient portfolio management as well as investment purposes (in line with the investment policy). Where relevant, minimum environmental or social safeguards apply to the underlying securities.



Reference benchmarks are

indexes to

social

measure whether the financial

product attains the

characteristics that

they promote.

environmental or

Is a specific index designated as a reference benchmark to determine whether this financial product is aligned with the environmental and/or social characteristics that it promotes?

Not applicable.

How is the reference benchmark continuously aligned with each of the environmental or social characteristics promoted by the financial product?

Not applicable.

How is the alignment of the investment strategy with the methodology of the index ensured on a continuous basis?

Not applicable.

How does the designated index differ from a relevant broad market index?

Not applicable.

Where can the methodology used for the calculation of the designated index be found?

Not applicable.



Where can I find more product specific information online?

- More product-specific information can be found on the website: https://www.robeco.com/en/funds/
- Robeco's PAI Statement can be accessed via the following link: https://www.robeco.com/docm/docu-robeco-principal-adverse-impact-statement.pdf
- Robeco's Good Governance test can be accessed via the following link: https://www.robeco.com/docm/docu-robeco-good-governance-policy.pdf

January 2023 935 / 1075

h) RobecoSAM SDG Credit Income

Pre-contractual disclosure for the financial products referred to in Article 8, paragraphs 1, 2 and 2a, of Regulation (EU) 2019/2088 and Article 6, first paragraph, of Regulation (EU) 2020/852

Product name: RobecoSAM SDG Credit Income Legal entity identifier: 213800T791CO7EB3NL58

Environmental and/or social characteristics

Does this financial product have a sustainable investment objective?		
Yes	• No	
It will make a minimum of sustainable investments with an environmental objective:% in economic activities that qualify as environmentally sustainable under the EU Taxonomy in economic activities that do not qualify as environmentally sustainable under the EU Taxonomy	 It promotes Environmental/Social (E/S) characteristics and while it does not have as its objective a sustainable investment, it will have a minimum proportion of 70% of sustainable investments with an environmental objective in economic activities that qualify as environmentally sustainable under the EU Taxonomy with an environmental objective in economic activities that do not qualify as environmentally sustainable under the EU Taxonomy with a social objective 	
It will make a minimum of sustainable investments with a social objective:%	It promotes E/S characteristics, but will not make any sustainable investments	

investment does not significantly harm any environmental or social objective and that the investee companies follow good governance practices.

The **EU Taxonomy** is a classification system laid down in Regulation (EU) 2020/852, establishing a list of

Sustainable investment means an investment in an

economic activity

social objective, provided that the

that contributes to an environmental or

sustainable
economic activities.
That Regulation does
not lay down a list of
socially sustainable
economic activities.
Sustainable
investments with an
environmental
objective might be
aligned with the
Taxonomy or not.

environmentally



Sustainability indicators measure how the environmental or social characteristics promoted by the financial product are attained.

What environmental and/or social characteristics are promoted by this financial product?

The Sub-fund has the following E/S characteristics:

- 1. The Sub-fund promotes investment in a portfolio that contributes to the Sustainable Development Goals (SDGs)
- 2. The Sub-fund promotes certain minimum environmental and social safeguards through applying exclusion criteria with regards to products and business practices that Robeco believes are detrimental to society and incompatible with sustainable investment strategies.
- 3. The Sub-fund promotes adherence to and conducting business activities in accordance with the United Nations Universal Declaration of Human Rights, the International Labor Organization's (ILO)

January 2023 936 / 1075

- labor standards, the United Nations Guiding Principles for Business and Human Rights (UNGPs), the United Nations Global Compact (UNGC) and the OECD Guidelines for Multinational Enterprises.
- 4. The Sub-fund promotes investment in green, social, sustainable and/or sustainability-linked bonds used to finance environmental and social projects.

There is no reference benchmark designated for the purpose of attaining the environmental or social characteristics promoted by the Sub-fund.

What sustainability indicators are used to measure the attainment of each of the environmental or social characteristics promoted by this financial product?

The Sub-fund has the following sustainability indicators:

- Investments in companies with a positive or neutral SDG score based on the internally developed SDG Framework.
- 2. The % of investments in securities that are on Robeco's Exclusion list as result of the application of Robeco's Exclusion policy.
- 3. The number of holdings that are in violation of the ILO standards, UNGPs, UNGC or OECD Guidelines for Multinational Enterprises.
- 4. The % of the Sub-fund invested in green, social, sustainable and/or sustainability-linked bonds.
 - What are the objectives of the sustainable investments that the financial product partially intends to make and how does the sustainable investment contribute to such objectives?

The sustainable investments aim to contribute to the UN Sustainable Development Goals, that have both social and environmental objectives. Robeco uses its proprietary SDG Framework and related SDG scores to determine which issuers constitute a sustainable investment as referred to in art 2(17) SFDR. Positive SDG scores (+1, +2, +3) are regarded as sustainable investments.

How do the sustainable investments that the financial product partially intends to make, not cause significant harm to any environmental or social sustainable investment objective?

The sustainable investments do no significant harm to any environmental or social sustainable investment objective by considering a principal adverse impact and aligning with the OECD Guidelines for Multinational Enterprises and the UN Guiding Principles on Business and Human Rights. In addition, sustainable investments score positively on Robeco's SDG Framework, and therefore do not cause significant harm.

How have the indicators for adverse impacts on sustainability factors been taken into account?

Robeco's SDG Framework assesses the contribution of companies to the Sustainable Development Goals (SDGs). Many PAI indicators are either directly or indirectly included in the SDG Framework to determine whether a company has significant impacts on the SDGs related to the PAI indicators. A detailed description of the incorporation of Principal Adverse Impact is available via Robeco's Principal Adverse Impact Statement published on the Robeco website.

— How are the sustainable investments aligned with the OECD Guidelines for Multinational Enterprises and the UN Guiding Principles on Business and Human Rights? Details:

The sustainable investments are aligned with the OECD Guidelines for Multinational Enterprises and the UN Guiding Principles on Business and Human Rights via both Robeco's Exclusion Policy as well as Robeco's SDG Framework.

Robeco's Exclusion Policy includes an explanation of how Robeco acts in accordance with the International Labor Organization (ILO) standards, United Nations Guiding Principles (UNGPs), United Nations Global Compact (UNGC) Principles and the Organization for Economic Co-operation and Development (OECD) Guidelines for Multinational Enterprises and is guided by these international treaties to assess the behavior of companies. Robeco

January 2023 937 / 1075

continuously screens its investments for breaches of these principles. In case of a breach, the company will be excluded or engaged with, and is not considered a sustainable investment.

Robeco's SDG Framework screens for breaches on these principles in the final step of the framework. In this step, Robeco checks whether the company concerned has been involved in any controversies. Involvement in any controversy will result in a negative SDG score for the company, meaning it is not a sustainable investment.

The EU Taxonomy sets out a "do not significant harm" principle by which Taxonomy-aligned investments should not significantly harm EU Taxonomy objectives and is accompanied by specific EU criteria.

The "do no significant harm" principle applies only to those investments underlying the financial product that take into account the EU criteria for environmentally sustainable economic activities. The investments underlying the remaining portion of this financial product do not take into account the EU criteria for environmentally sustainable economic activities.

Any other sustainable investments must also not significantly harm any environmental or social objectives.



Does this financial product consider principal adverse impacts on sustainability factors?

Yes, ____

The Sub-fund considers principal adverse impacts on sustainability factors as referred to in Annex I of the SFDR Delegated Act.

Pre-investment, Robeco's SDG Framework assesses companies' positive and negative contributions to the Sustainable Development Goals (SDGs). Robeco's SDG Framework directly and/or indirectly screens companies on many of the topics considered by the PAI indicators.

Post-investment, the following principal adverse impacts on sustainability factors are taken into account via Robeco's entity engagement program:

- All indicators related to Climate and other environment-related indicators (PAI 1-9, Table 1)
- Violations of the UN Global Compact Principles and Organisation for Economic Cooperation and Development (OECD) Guidelines for Multinational Enterprises (PAI 10, Table 1). On an ongoing basis, the investment universe is scanned for controversial behavior in relation to the aforementioned principles and guidelines.
- In addition, based on a yearly review of Robeco's performance on all mandatory and selected voluntary indicators, holdings of the Sub-fund that cause adverse impact might be selected for engagement.

More information is available via Robeco's Principal Adverse Impact Statement, published on Robeco's website. The Sub-fund will periodically report how it has considered the principal adverse impacts of its investments in the Company's annual report, which will be made available each year on or before 30 April at the Sub-fund page highlighted in final section of this document.

No

and employee matters, respect for human rights, anticorruption and antibribery matters.

Principal adverse

impacts are the most

investment decisions

environmental, social

on sustainability

factors relating to

significant negative

impacts of

January 2023 938 / 1075



The investment strategy guides investment decisions based on factors such as investment objectives and risk tolerance.

Good governance practices include sound management structures, employee relations, remuneration of staff and tax compliance.

Asset allocation describes the share of investments in specific assets.

What investment strategy does this financial product follow?

RobecoSAM SDG Credit Income is an actively managed fund that invests in companies that contribute to realizing the UN Sustainable Development Goals (SDGs). The selection of these bonds is based on fundamental analysis as described in the Investment policy strategy paragraph in Appendix I of this Prospectus. The strategy integrates sustainability indicators on a continuous basis as part of the bond selection process. Amongst others, the Sub-fund applies norms-based, activity-based and regional exclusions, Robeco's good governance policy and considers Principal Adverse Impacts in the investment process.

What are the binding elements of the investment strategy used to select the investments to attain each of the environmental or social characteristics promoted by this financial product?

The Sub-fund has the following binding elements:

- 1. The Sub-fund is solely invested in companies that hold a positive or neutral SDG score.
- 2. The Sub-fund's portfolio complies with Robeco's Exclusion Policy (https://www.robeco.com/docm/docu-exclusion-policy.pdf), that is based on exclusion criteria with regards to products and business practices that Robeco believes are detrimental to society and incompatible with sustainable investment strategies. This means that the Sub-fund has 0% exposure to excluded securities, taking into account a grace period. Information with regards to the effects of the exclusions on the Sub-fund's universe can be found at https://www.robeco.com/docm/docu-exclusion-list.pdf.
- 3. The Sub-fund avoids investment in companies that are in breach of the ILO standards, UNGPs, UNGC or OECD Guidelines for Multinational Enterprises. Companies that breach the international norms will be excluded from the investment universe.
- 4. The Sub-fund invests a minimum of 5% in green, social, sustainable, and/or sustainability-linked bonds.
 - What is the committed minimum rate to reduce the scope of the investments considered prior to the application of that investment strategy?

The Sub-Fund does not commit to a minimum rate to reduce the scope of investments prior to the application of the investment strategy.

What is the policy to assess good governance practices of the investee companies?

Robeco has a Good Governance policy to assess governance practices of companies. The policy describes how Robeco determines if and when a company does not follow good governance practices and is therefore excluded from the initial investment universe for Article 8 and 9 products. Robeco's Good Governance policy applies to the Sub-fund and tests on a set of governance criteria that reflect widely recognized industry-established norms and include topics as employee relations, management structure, tax compliance and remuneration. A link to the good governance test is made available in the final section of this document.

What is the asset allocation planned for this financial product?

At least 90% of the investments are aligned with the E/S characteristics of the Sub-fund. The Sub-fund plans to make a minimum of 70% sustainable investments, measured by positive scores via Robeco's SDG Framework. The investments in the category Other, estimated between 0-10%, are mostly in cash and cash equivalents. The planned asset allocation is monitored continuously, and evaluated on a yearly basis.

January 2023 939 / 1075

Taxonomy-aligned activities are expressed as a share of:

- turnover
 reflecting the
 share of revenue
 from green
 activities of
 investee
 companies
- capital
 expenditure
 (CapEx) showing
 the green
 investments made
 by investee
 companies, e.g. for
 a transition to a
 green economy.
- operational
 expenditure
 (OpEx) reflecting
 green operational
 activities of
 investee
 companies.

Enabling activities directly enable other activities to make a substantial contribution to an environmental objective. **Transitional** activities are activities for which low-carbon alternatives are not yet available and among others have greenhouse gas emission levels corresponding to the hest performance.



#1 Aligned with E/S characteristics includes the investments of the financial product used to attain the environmental or social characteristics promoted by the financial product.

#20ther includes the remaining investments of the financial product which are neither aligned with the environmental or social characteristics, nor are qualified as sustainable investments.

The category **#1 Aligned with E/S characteristics** covers:

- The sub-category **#1A Sustainable** covers sustainable investments with environmental or social objectives.
- The sub-category **#1B Other E/S characteristics** covers investments aligned with the environmental or social characteristics that do not qualify as sustainable investments.

How does the use of derivatives attain the environmental or social characteristics promoted by the financial product?

The Sub-fund does not make use of derivatives to attain the environmental or social characteristics promoted by the financial product. The Sub-fund may make use of derivatives for both hedging, liquidity and efficient portfolio management as well as investment purposes in the global fixed income, money market, interest rates and currency markets. In case the Sub-fund uses derivatives, the underlying shall comply with the investment policy of the Sub-fund. Where relevant, minimum environmental or social safeguards are taken into account. In case the Sub-fund uses derivatives, the underlying shall comply with the investment policy. Where relevant, minimum environmental or social safeguards are taken into account.




To what minimum extent are sustainable investments with an environmental objective aligned with the EU Taxonomy?


O%. The Sub-fund intends to contribute to all 6 environmental objectives under the EU Taxonomy via the investments in green bonds. The Sub-fund commits to a minimum share of O% of Taxonomy-aligned activities. The Sub-fund intends to increase the minimum share of Taxonomy aligned activities for the Sub-fund, based on use of proceeds, once data availability in relation to the EU Taxonomy for green bonds improves and stabilises.

The Sub-fund will report on Taxonomy-aligned investment in the periodic disclosures. For investments in corporate bonds, the Sub-fund will report on turnover. Given the lack of data on the EU Taxonomy for green bonds in the market, Robeco relies on internal analysis for the time being. EU Taxonomy-alignment data is not yet subject to a review by third parties. The expected level of alignment with and without sovereign bonds is the same.

January 2023 940 / 1075

The two graphs below show in green the minimum percentage of investments that are aligned with the EU Taxonomy. As there is no appropriate methodology to determine the Taxonomy-alignment of sovereign bonds*, the first graph shows the Taxonomy alignment in relation to all the investments of the financial product including sovereign bonds, while the second graph shows the Taxonomy alignment only in relation to the investments of the financial product other than sovereign bonds.





- * For the purpose of these graphs, 'sovereign bonds' consist of all sovereign exposures
- What is the minimum share of investments in transitional and enabling activities?

0%.

What is the minimum share of sustainable investments with an environmental objective that are not aligned with the EU Taxonomy?

Green bonds may invest (part of) their use of proceeds in economic activities that do not qualify as environmentally sustainable under the EU Taxonomy. In addition, the Sub-fund intends to make sustainable investments measured as positive scores via Robeco's SDG Framework. Among those could be investments with environmental objectives that do not qualify as Taxonomy-aligned. The environmental objectives of the Sub-fund are attained by investing in companies that score positively on SDG 12 (Responsible consumption and production), SDG 13 (Climate action), SDG 14 (Life below water), and SDG 15 (Life on land) in Robeco's SDG Framework.

While the sum of sustainable investments with an environmental objective and socially sustainable investments always adds up to the Sub-fund's minimum proportion of 70% sustainable investments, we do not commit to a minimum share of sustainable investments with an environmental objective because the Sub-fund's investment strategy does not have a specific environmental investment objective. Therefore, the minimum share of sustainable investments with an environmental objective is 0%.

What is the minimum share of socially sustainable investments?

Social, sustainable or sustainability-linked bonds may invest (part of) their use of proceeds in economic activities that contribute to a social objective. In addition, the Sub-fund intends to make sustainable investments, measured as positive scores via Robeco's SDG Framework. Among those could be investments with social objectives. The social objectives of the Sub-fund are attained by investing in companies that score positively on SDG 1 (No poverty), SDG 2 (Zero hunger), SDG 3 (Good health and well-being), SDG 4 (Quality education), SDG 5 (Gender equality), SDG 6 (Clear water and sanitation), SDG 7 (Affordable and clean energy), SDG 8 (Decent work and economic growth), SDG 9 (Industry, innovation and infrastructure), SDG 10 (Reduced inequalities), SDG 11 (Sustainable cities and communities), SDG 16 (Peace, justice and strong institutions) and SDG 17 (Partnerships for the goals), in Robeco's SDG Framework.

While the sum of socially sustainable investments and sustainable investments with an environmental objective always adds up to the Sub-fund's minimum proportion of 70% sustainable investments, we do not commit to a minimum share of socially sustainable investments because the Sub-fund's investment strategy does not have a specific socially sustainable investment objective. Therefore, the minimum share of socially sustainable investments is 0%.



are sustainable investments with an environmental objective that do not take into account the criteria for environmentally sustainable economic activities under the EU Taxonomy.

January 2023 941 / 1075

What investments are included under "#2 Other", what is their purpose and are there any minimum environmental or social safeguards?

The type of instruments included under "#2 Other" and their purpose are outlined in Annex I of this Prospectus under the header 'Financial instruments and investment restrictions'. Amongst others, the use of cash, cash equivalents and derivatives is included under "#2 Other". The Sub-fund may make use of derivatives for hedging, liquidity and efficient portfolio management as well as investment purposes (in line with the investment policy). Where relevant, minimum environmental or social safeguards apply to the underlying securities.



Reference

the financial product attains the

social

benchmarks are indexes to

measure whether

environmental or

characteristics that

they promote.

Is a specific index designated as a reference benchmark to determine whether this financial product is aligned with the environmental and/or social characteristics that it promotes?

Not applicable.

How is the reference benchmark continuously aligned with each of the environmental or social characteristics promoted by the financial product?

Not applicable.

How is the alignment of the investment strategy with the methodology of the index ensured on a continuous basis?

Not applicable.

How does the designated index differ from a relevant broad market index?

Not applicable.

Where can the methodology used for the calculation of the designated index be found?

Not applicable.



Where can I find more product specific information online?

- More product-specific information can be found on the website: https://www.robeco.com/en/funds/
- Robeco's PAI Statement can be accessed via the following link: https://www.robeco.com/docm/docu-robeco-principal-adverse-impact-statement.pdf
- o Robeco's Good Governance test can be accessed via the following link: https://www.robeco.com/docm/docu-robeco-good-governance-policy.pdf

January 2023 942 / 1075

i) RobecoSAM Global SDG Credits

Pre-contractual disclosure for the financial products referred to in Article 8, paragraphs 1, 2 and 2a, of Regulation (EU) 2019/2088 and Article 6, first paragraph, of Regulation (EU) 2020/852

Product name: RobecoSAM Global SDG Credits Legal entity identifier: 213800CKSU373L6J3U62

Environmental and/or social characteristics

Does this financial product have a sustainable investment objective?				
• • Yes	• No			
It will make a minimum of sustainable investments with an environmental objective:% in economic activities that qualify as environmentally sustainable under the EU Taxonomy in economic activities that do not qualify as environmentally sustainable under the EU Taxonomy	 It promotes Environmental/Social (E/S) characteristics and while it does not have as its objective a sustainable investment, it will have a minimum proportion of 70% of sustainable investments with an environmental objective in economic activities that qualify as environmentally sustainable under the EU Taxonomy with an environmental objective in economic activities that do not qualify as environmentally sustainable under the EU Taxonomy with a social objective 			
It will make a minimum of sustainable investments with a social objective:%	It promotes E/S characteristics, but will not make any sustainable investments			

that contributes to an environmental or social objective, provided that the investment does not significantly harm any environmental or social objective and that the investee companies follow good governance practices.

The EU Taxonomy is

Sustainable investment means an investment in an

economic activity

a classification system laid down in Regulation (EU) 2020/852, establishing a list of environmentally sustainable economic activities. That Regulation does not lay down a list of socially sustainable economic activities activities.

socially sustainable economic activities. Sustainable investments with an environmental objective might be aligned with the Taxonomy or not.



Sustainability indicators measure how the environmental or social characteristics promoted by the financial product are attained.

What environmental and/or social characteristics are promoted by this financial product?

The Sub-fund has the following E/S characteristics:

- 1. The Sub-fund promotes investment in a portfolio that contributes to the Sustainable Development
- 2. The Sub-fund promotes certain minimum environmental and social safeguards through applying exclusion criteria with regards to products and business practices that Robeco believes are detrimental to society and incompatible with sustainable investment strategies.
- 3. The Sub-fund promotes adherence to and conducting business activities in accordance with the United Nations Universal Declaration of Human Rights, the International Labor Organization's (ILO)

January 2023 943 / 1075

labor standards, the United Nations Guiding Principles for Business and Human Rights (UNGPs), the United Nations Global Compact (UNGC) and the OECD Guidelines for Multinational Enterprises.

4. The Sub-fund promotes investment in green, social, sustainable and/or sustainability-linked bonds used to finance environmental and social projects.

There is no reference benchmark designated for the purpose of attaining the environmental or social characteristics promoted by the Sub-fund.

What sustainability indicators are used to measure the attainment of each of the environmental or social characteristics promoted by this financial product?

The Sub-fund has the following sustainability indicators:

- 1. The number of companies that hold a positive or neutral SDG score based on the internally developed SDG Framework.
- 2. The % of investments in securities that are on Robeco's Exclusion list as result of the application of Robeco's Exclusion policy.
- 3. The number of holdings that are in violation of the ILO standards, UNGPs, UNGC or OECD Guidelines for Multinational Enterprises.
- 4. The % of the Sub-fund invested in green, social, sustainable and/or sustainability-linked bonds.
 - What are the objectives of the sustainable investments that the financial product partially intends to make and how does the sustainable investment contribute to such objectives?

The sustainable investments aim to contribute to the UN Sustainable Development Goals, that have both social and environmental objectives. Robeco uses its proprietary SDG Framework and related SDG scores to determine which issuers constitute a sustainable investment as referred to in art 2(17) SFDR. Positive SDG scores (+1, +2, +3) are regarded as sustainable investments.

How do the sustainable investments that the financial product partially intends to make, not cause significant harm to any environmental or social sustainable investment objective?

The sustainable investments do no significant harm to any environmental or social sustainable investment objective by considering a principal adverse impact and aligning with the OECD Guidelines for Multinational Enterprises and the UN Guiding Principles on Business and Human Rights. In addition, sustainable investments score positively on Robeco's SDG Framework, and therefore do not cause significant harm.

How have the indicators for adverse impacts on sustainability factors been taken into account?

A detailed description of the incorporation of principal adverse impacts is available via Robeco's Principal Adverse Impact Statement published on the Robeco website. In this statement, Robeco sets out its approach to identifying and prioritizing principal adverse impact, and how principal adverse impacts are considered as part of Robeco's investment due diligence process and procedures relating to research and analysis, exclusions and restrictions and/or voting and engagement. For sustainable investments, the PAI indicators have been taken into account by ensuring that the investments do no significant harm to any environmental or social objective. For this purpose, many PAI indicators are either directly or indirectly included in Robeco's SDG Framework to determine whether a company has significant impacts on the SDGs related to the PAI indicators.

How are the sustainable investments aligned with the OECD Guidelines for Multinational Enterprises and the UN Guiding Principles on Business and Human Rights? Details:

The sustainable investments are aligned with the OECD Guidelines for Multinational Enterprises and the UN Guiding Principles on Business and Human Rights via both Robeco's Exclusion Policy as well as Robeco's SDG Framework.

Robeco's Exclusion Policy includes an explanation of how Robeco acts in accordance with the International Labor Organization (ILO) standards, United Nations Guiding Principles

January 2023 944 / 1075

(UNGPs), United Nations Global Compact (UNGC) Principles and the Organization for Economic Co-operation and Development (OECD) Guidelines for Multinational Enterprises and is guided by these international treaties to assess the behavior of companies. Robeco continuously screens its investments for breaches of these principles. In case of a breach, the company will be excluded or engaged with, and is not considered a sustainable investment. Robeco's SDG Framework screens for breaches on these principles in the final step of the framework. In this step, Robeco checks whether the company concerned has been involved in any controversies. Involvement in any controversy will result in a negative SDG score for the company, meaning it is not a sustainable investment.

The EU Taxonomy sets out a "do not significant harm" principle by which Taxonomy-aligned investments should not significantly harm EU Taxonomy objectives and is accompanied by specific EU criteria.

The "do no significant harm" principle applies only to those investments underlying the financial product that take into account the EU criteria for environmentally sustainable economic activities. The investments underlying the remaining portion of this financial product do not take into account the EU criteria for environmentally sustainable economic activities.

Any other sustainable investments must also not significantly harm any environmental or social objectives.



Does this financial product consider principal adverse impacts on sustainability factors?

×

Yes, _____

The Sub-fund considers principal adverse impacts on sustainability factors as referred to in Annex I of the SFDR Delegated Act.

Pre-investment, Robeco's SDG Framework assesses companies' positive and negative contributions to the Sustainable Development Goals (SDGs). Robeco's SDG Framework directly and/or indirectly screens companies on many of the topics considered by the PAI indicators.

Post-investment, the following principal adverse impacts on sustainability factors are taken into account:

- o Via Robeco's entity engagement program, the following PAIs are considered:
- All indicators related to Climate and other environment-related indicators (PAI 1-9, Table 1)
- Violations of the UN Global Compact Principles and Organisation for Economic Cooperation and Development (OECD) Guidelines for Multinational Enterprises (PAI 10, Table 1). On an ongoing basis, the investment universe is scanned for controversial behavior in relation to the aforementioned principles and guidelines.
- In addition, based on a yearly review of Robeco's performance on all mandatory and selected voluntary indicators, holdings of the Sub-fund that cause adverse impact might be selected for engagement.

More information is available via Robeco's Principal Adverse Impact Statement, published on Robeco's website. The Sub-fund will periodically report how it has considered the principal adverse impacts of its investments in the Company's annual report, which will be made available each year on or before 30 April at the Sub-fund page highlighted in final section of this document.

No

Principal adverse impacts are the most significant negative impacts of investment decisions on sustainability factors relating to environmental, social and employee matters, respect for human rights, anticorruption and antibribery matters.

January 2023 945 / 1075



The investment strategy guides investment decisions based on factors such as investment objectives and risk tolerance.

Good governance practices include sound management structures, employee relations, remuneration of staff and tax compliance.

Asset allocation describes the share of investments in specific assets.

What investment strategy does this financial product follow?

RobecoSAM Global SDG Credits is an actively managed fund that invests in corporate bonds in the global developed and emerging markets. The selection of these bonds is based on fundamental analysis as described in the Investment policy strategy paragraph in Appendix I of this Prospectus. The strategy integrates sustainability indicators on a continuous basis as part of the bond selection process. Amongst others, the Sub-fund applies norms-based, activity-based and regional exclusions, Robeco's good governance policy and considers Principal Adverse Impacts in the investment process.

What are the binding elements of the investment strategy used to select the investments to attain each of the environmental or social characteristics promoted by this financial product?

The Sub-fund has the following binding elements:

- 1. The Sub-fund is solely invested in companies that hold a positive or neutral SDG score.
- 2. The Sub-fund's portfolio complies with Robeco's Exclusion Policy (https://www.robeco.com/docm/docu-exclusion-policy.pdf), that is based on exclusion criteria with regards to products and business practices that Robeco believes are detrimental to society and incompatible with sustainable investment strategies. This means that the Sub-fund has 0% exposure to excluded securities, taking into account a grace period. Information with regards to the effects of the exclusions on the Sub-fund's universe can be found at https://www.robeco.com/docm/docu-exclusion-list.pdf.
- The Sub-fund avoids investment in companies that are in breach of the ILO standards, UNGPs, UNGC or OECD Guidelines for Multinational Enterprises. Companies that breach the international norms will be excluded from the investment universe.
- 4. The Sub-fund invests a minimum of 10% in green, social, sustainable, and/or sustainability-linked bonds.
 - What is the committed minimum rate to reduce the scope of the investments considered prior to the application of that investment strategy?

The Sub-Fund does not commit to a minimum rate to reduce the scope of investments prior to the application of the investment strategy.

What is the policy to assess good governance practices of the investee companies?

Robeco has a Good Governance policy to assess governance practices of companies. The policy describes how Robeco determines if and when a company does not follow good governance practices and is therefore excluded from the initial investment universe for Article 8 and 9 products. Robeco's Good Governance policy applies to the Sub-fund and tests on a set of governance criteria that reflect widely recognized industry-established norms and include topics as employee relations, management structure, tax compliance and remuneration. A link to the good governance test is made available in the final section of this document.

What is the asset allocation planned for this financial product?

At least 90% of the investments are aligned with the E/S characteristics of the Sub-fund. The Sub-fund plans to make a minimum of 70% sustainable investments, measured by positive scores via Robeco's SDG Framework. The investments in the category Other, estimated between 0-10%, are mostly in cash and cash equivalents. The planned asset allocation is monitored continuously, and evaluated on a yearly basis.

January 2023 946 / 1075

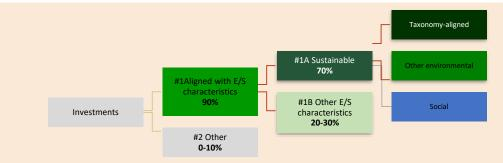
Taxonomy-aligned activities are expressed as a share of:

- turnover
 reflecting the
 share of revenue
 from green
 activities of
 investee
 companies
- capital expenditure (CapEx) showing the green investments made by investee companies, e.g. for a transition to a green economy.
- operational expenditure (OpEx) reflecting green operational activities of investee companies.

Enabling activities directly enable other activities to

other activities to make a substantial contribution to an environmental objective.

Transitional activities are activities for which low-carbon alternatives are not yet available and among others have greenhouse gas emission levels corresponding to the best performance.



#1 Aligned with E/S characteristics includes the investments of the financial product used to attain the environmental or social characteristics promoted by the financial product.

#20ther includes the remaining investments of the financial product which are neither aligned with the environmental or social characteristics, nor are qualified as sustainable investments.

The category **#1 Aligned with E/S characteristics** covers:

- The sub-category **#1A Sustainable** covers sustainable investments with environmental or social objectives.
- The sub-category **#1B Other E/S characteristics** covers investments aligned with the environmental or social characteristics that do not qualify as sustainable investments.

How does the use of derivatives attain the environmental or social characteristics promoted by the financial product?

The Sub-fund does not make use of derivatives to attain the environmental or social characteristics promoted by the financial product. The Sub-fund may make use of derivatives for both hedging, liquidity and efficient portfolio management as well as investment purposes. Exchange traded and over-the-counter derivatives are permitted, including but not limited to futures, swaps, options and currency forwards. Whilst the Subfund may use derivatives both for investment purposes as well as for hedging and efficient portfolio management, it does not utilize derivatives for such purposes outside the intended share of investments allocated to the 'Other' category.

In case the Sub-fund uses derivatives, the underlying shall comply with the investment policy. Where relevant, minimum environmental or social safeguards are taken into account.




To what minimum extent are sustainable investments with an environmental objective aligned with the EU Taxonomy?

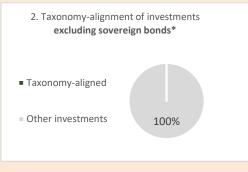
O%. The Sub-fund intends to contribute to all 6 environmental objectives under the EU Taxonomy via the investments in green bonds. The Sub-fund commits to a minimum share of O% of Taxonomy-aligned activities. The Sub-fund intends to increase the minimum share of Taxonomy aligned activities for the Sub-fund, based on use of proceeds, once data availability in relation to the EU Taxonomy for green bonds improves and stabilises.

The Sub-fund will report on Taxonomy-aligned investment in the periodic disclosures. For investments in corporate bonds, the Sub-fund will report on turnover. Given the lack of data on the EU Taxonomy for green bonds in the market, Robeco relies on internal analysis for the time being. EU Taxonomy-alignment data is not yet subject to a review by third parties. The expected level of alignment with and without sovereign bonds is the same.

January 2023 947 / 1075

The two graphs below show in green the minimum percentage of investments that are aligned with the EU Taxonomy. As there is no appropriate methodology to determine the Taxonomy-alignment of sovereign bonds*, the first graph shows the Taxonomy alignment in relation to all the investments of the financial product including sovereign bonds, while the second graph shows the Taxonomy alignment only in relation to the investments of the financial product other than sovereign bonds.





- * For the purpose of these graphs, 'sovereign bonds' consist of all sovereign exposures
 - What is the minimum share of investments in transitional and enabling activities?

0%.

What is the minimum share of sustainable investments with an environmental objective that are not aligned with the EU Taxonomy?

Green bonds may invest (part of) their use of proceeds in economic activities that do not qualify as environmentally sustainable under the EU Taxonomy. In addition, the Sub-fund intends to make sustainable investments measured as positive scores via Robeco's SDG Framework. Among those could be investments with environmental objectives that do not qualify as Taxonomy-aligned. The environmental objectives of the Sub-fund are attained by investing in companies that score positively on SDG 12 (Responsible consumption and production), SDG 13 (Climate action), SDG 14 (Life below water), and SDG 15 (Life on land) in Robeco's SDG Framework.

While the sum of sustainable investments with an environmental objective and socially sustainable investments always adds up to the Sub-fund's minimum proportion of 70% sustainable investments, we do not commit to a minimum share of sustainable investments with an environmental objective because the Sub-fund's investment strategy does not have a specific environmental investment objective. Therefore, the minimum share of sustainable investments with an environmental objective is 0%.



What is the minimum share of socially sustainable investments?

Social, sustainable or sustainability-linked bonds may invest (part of) their use of proceeds in economic activities that contribute to a social objective. In addition, the Sub-fund intends to make sustainable investments, measured as positive scores via Robeco's SDG Framework. Among those could be investments with social objectives. The social objectives of the Sub-fund are attained by investing in companies that score positively on SDG 1 (No poverty), SDG 2 (Zero hunger), SDG 3 (Good health and well-being), SDG 4 (Quality education), SDG 5 (Gender equality), SDG 6 (Clear water and sanitation), SDG 7 (Affordable and clean energy), SDG 8 (Decent work and economic growth), SDG 9 (Industry, innovation and infrastructure), SDG 10 (Reduced inequalities), SDG 11 (Sustainable cities and communities), SDG 16 (Peace, justice and strong institutions) and SDG 17 (Partnerships for the goals), in Robeco's SDG Framework.

While the sum of socially sustainable investments and sustainable investments with an environmental objective always adds up to the Sub-fund's minimum proportion of 70% sustainable investments, we do not commit to a minimum share of socially sustainable investments because the Sub-fund's investment strategy does not have a specific socially sustainable investment objective. Therefore, the minimum share of socially sustainable investments is 0%.

are
sustainable
investments with an
environmental
objective that do
not take into
account the criteria
for environmentally
sustainable
economic activities
under the EU
Taxonomy.

January 2023 948 / 1075



What investments are included under "#2 Other", what is their purpose and are there any minimum environmental or social safeguards?

The type of instruments included under "#2 Other" and their purpose are outlined in Annex I of this Prospectus under the header 'Financial instruments and investment restrictions'. Amongst others, the use of cash, cash equivalents and derivatives is included under "#2 Other". The Sub-fund may make use of derivatives for hedging, liquidity and efficient portfolio management as well as investment purposes (in line with the investment policy). Where relevant, minimum environmental or social safeguards apply to the underlying securities.



Is a specific index designated as a reference benchmark to determine whether this financial product is aligned with the environmental and/or social characteristics that it promotes?

Not applicable.

- How is the reference benchmark continuously aligned with each of the environmental or social characteristics promoted by the financial product? Not applicable.
- How is the alignment of the investment strategy with the methodology of the index ensured on a continuous basis?

Not applicable.

- How does the designated index differ from a relevant broad market index?
 Not applicable.
- Where can the methodology used for the calculation of the designated index be found?

Not applicable.



Where can I find more product specific information online?

- More product-specific information can be found on the website: https://www.robeco.com/en/funds/
- Robeco's PAI Statement can be accessed via the following link: https://www.robeco.com/docm/docu-robeco-principal-adverse-impact-statement.pdf
- Robeco's Good Governance test can be accessed via the following link: https://www.robeco.com/docm/docu-robeco-good-governance-policy.pdf

the financial product attains the environmental or social characteristics that they promote.

measure whether

Reference benchmarks are

indexes to

January 2023 949 / 1075

Sustainable investment means an investment in an

economic activity

social objective, provided that the investment does not significantly harm any environmental or social objective and that the investee companies

follow good governance practices.

The **EU Taxonomy** is a classification system laid down in Regulation (EU) 2020/852,

establishing a list of environmentally sustainable

economic activities. That Regulation does not lay down a list of socially sustainable economic activities.

investments with an environmental objective might be aligned with the Taxonomy or not.

Sustainable

that contributes to an environmental or

j) RobecoSAM SDG High Yield Bonds

Pre-contractual disclosure for the financial products referred to in Article 8, paragraphs 1, 2 and 2a, of Regulation (EU) 2019/2088 and Article 6, first paragraph, of Regulation (EU) 2020/852

Product name: RobecoSAM SDG High Yield Bonds Legal entity identifier: 2138004EB4XIM39VFW48

Environmental and/or social characteristics

Does this financial product have a sustainable investment objective?				
Yes	• No			
It will make a minimum of sustainable investments with an environmental objective:% in economic activities that qualify as environmentally sustainable under the EU Taxonomy in economic activities that do not qualify as environmentally sustainable under the EU Taxonomy	It promotes Environmental/Social (E/S) characteristics and while it does not have as its objective a sustainable investment, it will have a minimum proportion of 70% of sustainable investments with an environmental objective in economic activities that qualify as environmentally sustainable under the EU Taxonomy with an environmental objective in economic activities that do not qualify as environmentally sustainable under the EU Taxonomy with a social objective			
It will make a minimum of sustainable investments with a social objective:%	It promotes E/S characteristics, but will not make any sustainable investments			

Gustainability

Sustainability indicators measure how the environmental or social characteristics promoted by the financial product are attained.

What environmental and/or social characteristics are promoted by this financial product?

The Sub-fund has the following E/S characteristics:

- 1. The Sub-fund promotes investment in a portfolio that contributes to the Sustainable Development Goals.
- 2. The Sub-fund promotes certain minimum environmental and social safeguards through applying exclusion criteria with regards to products and business practices that Robeco believes are detrimental to society and incompatible with sustainable investment strategies.
- 3. The Sub-fund promotes adherence to and conducting business activities in accordance with the United Nations Universal Declaration of Human Rights, the International Labor Organization's (ILO) labor standards, the United Nations Guiding Principles for Business and Human Rights (UNGPs), the United Nations Global Compact (UNGC) and the OECD Guidelines for Multinational Enterprises.

January 2023 950 / 1075

4. The Sub-fund promotes investment in green, social, sustainable and/or sustainability-linked bonds used to finance environmental and social projects.

There is no reference benchmark designated for the purpose of attaining the environmental or social characteristics promoted by the Sub-fund.

What sustainability indicators are used to measure the attainment of each of the environmental or social characteristics promoted by this financial product?

The Sub-fund has the following sustainability indicators:

- The number of companies that hold a positive or neutral SDG score based on the internally developed SDG Framework.
- 2. The % of investments in securities that are on Robeco's Exclusion list as result of the application of Robeco's Exclusion policy.
- 3. The number of holdings that are in violation of the ILO standards, UNGPs, UNGC or OECD Guidelines for Multinational Enterprises.
- 4. The % of the Sub-fund invested in green, social, sustainable and/or sustainability-linked bonds.
 - What are the objectives of the sustainable investments that the financial product partially intends to make and how does the sustainable investment contribute to such objectives?

The sustainable investments aim to contribute to the UN Sustainable Development Goals, that have both social and environmental objectives. Robeco uses its proprietary SDG Framework and related SDG scores to determine which issuers constitute a sustainable investment as referred to in art 2(17) SFDR. Positive SDG scores (+1, +2, +3) are regarded as sustainable investments.

How do the sustainable investments that the financial product partially intends to make, not cause significant harm to any environmental or social sustainable investment objective?

The sustainable investments do no significant harm to any environmental or social sustainable investment objective by considering a principal adverse impact and aligning with the OECD Guidelines for Multinational Enterprises and the UN Guiding Principles on Business and Human Rights. In addition, sustainable investments score positively on Robeco's SDG Framework, and therefore do not cause significant harm.

How have the indicators for adverse impacts on sustainability factors been taken into account?

A detailed description of the incorporation of principal adverse impacts is available via Robeco's Principal Adverse Impact Statement published on the Robeco website. In this statement, Robeco sets out its approach to identifying and prioritizing principal adverse impact, and how principal adverse impacts are considered as part of Robeco's investment due diligence process and procedures relating to research and analysis, exclusions and restrictions and/or voting and engagement. For sustainable investments, the PAI indicators have been taken into account by ensuring that the investments do no significant harm to any environmental or social objective. For this purpose, many PAI indicators are either directly or indirectly included in Robeco's SDG Framework to determine whether a company has significant impacts on the SDGs related to the PAI indicators.

How are the sustainable investments aligned with the OECD Guidelines for Multinational Enterprises and the UN Guiding Principles on Business and Human Rights? Details:

The sustainable investments are aligned with the OECD Guidelines for Multinational Enterprises and the UN Guiding Principles on Business and Human Rights via both Robeco's Exclusion Policy as well as Robeco's SDG Framework.

Robeco's Exclusion Policy includes an explanation of how Robeco acts in accordance with the International Labor Organization (ILO) standards, United Nations Guiding Principles (UNGPs), United Nations Global Compact (UNGC) Principles and the Organization for Economic Co-operation and Development (OECD) Guidelines for Multinational Enterprises

January 2023 951 / 1075

and is guided by these international treaties to assess the behavior of companies. Robeco continuously screens its investments for breaches of these principles. In case of a breach, the company will be excluded or engaged with, and is not considered a sustainable investment. Robeco's SDG Framework screens for breaches on these principles in the final step of the framework. In this step, Robeco checks whether the company concerned has been involved in any controversies. Involvement in any controversy will result in a negative SDG score for the company, meaning it is not a sustainable investment.

The EU Taxonomy sets out a "do not significant harm" principle by which Taxonomy-aligned investments should not significantly harm EU Taxonomy objectives and is accompanied by specific EU criteria.

The "do no significant harm" principle applies only to those investments underlying the financial product that take into account the EU criteria for environmentally sustainable economic activities. The investments underlying the remaining portion of this financial product do not take into account the EU criteria for environmentally sustainable economic activities.

Any other sustainable investments must also not significantly harm any environmental or social objectives.



Does this financial product consider principal adverse impacts on sustainability factors?



Yes, ____

The Sub-fund considers principal adverse impacts on sustainability factors as referred to in Annex I of the SFDR Delegated Act.

Pre-investment, Robeco's SDG Framework assesses companies' positive and negative contributions to the Sustainable Development Goals (SDGs). Robeco's SDG Framework directly and/or indirectly screens companies on many of the topics considered by the PAI indicators.

Post-investment, the following principal adverse impacts on sustainability factors are taken into account:

- o Via Robeco's entity engagement program, the following PAIs are considered:
- All indicators related to Climate and other environment-related indicators (PAI 1-9, Table 1)
- Violations of the UN Global Compact Principles and Organisation for Economic Cooperation and Development (OECD) Guidelines for Multinational Enterprises (PAI 10, Table 1). On an ongoing basis, the investment universe is scanned for controversial behavior in relation to the aforementioned principles and guidelines.
- In addition, based on a yearly review of Robeco's performance on all mandatory and selected voluntary indicators, holdings of the Sub-fund that cause adverse impact might be selected for engagement.

More information is available via Robeco's Principal Adverse Impact Statement, published on Robeco's website. The Sub-fund will periodically report how it has considered the principal adverse impacts of its investments in the Company's annual report, which will be made available each year on or before 30 April at the Sub-fund page highlighted in final section of this document.

No

Principal adverse impacts are the most significant negative impacts of investment decisions on sustainability factors relating to environmental, social and employee matters, respect for human rights, anticorruption and antibribery matters.

January 2023 952 / 1075



The investment strategy guides investment decisions based on factors such as investment objectives and risk tolerance.

What investment strategy does this financial product follow?

RobecoSAM SDG High Yield Bonds is an actively managed fond that invests in global corporate bonds. The selection of these bonds is based on fundamental analysis as described in the Investment policy strategy paragraph in Appendix I of this Prospectus. The strategy integrates sustainability indicators on a continuous basis as part of the bond selection process. Amongst others, the Sub-fund applies norms-based, activity-based and regional exclusions, Robeco's good governance policy and considers Principal Adverse Impacts in the investment process.

What are the binding elements of the investment strategy used to select the investments to attain each of the environmental or social characteristics promoted by this financial product?

The Sub-fund has the following binding elements:

- The Sub-fund is solely invested in companies that hold a positive or neutral SDG score.
- 2. The Sub-fund's portfolio complies with Robeco's Exclusion Policy (https://www.robeco.com/docu-exclusion-policy.pdf), that is based on exclusion criteria with regards to products and business practices that Robeco believes are detrimental to society and incompatible with sustainable investment strategies. This means that the Sub-fund has 0% exposure to excluded securities, taking into account a grace period. Information with regards to the effects of the exclusions on the Sub-fund's universe can be found at https://www.robeco.com/docm/docu-exclusion-list.pdf.
- 3. The Sub-fund avoids investment in companies that are in breach of the ILO standards, UNGPs, UNGC or OECD Guidelines for Multinational Enterprises. Companies that breach the international norms will be excluded from the investment universe.
- 4. The Sub-fund invests a minimum of 2% in green, social, sustainable, and/or sustainability-linked bonds.
 - What is the committed minimum rate to reduce the scope of the investments considered prior to the application of that investment strategy?

The Sub-Fund does not commit to a minimum rate to reduce the scope of investments prior to the application of the investment strategy.

What is the policy to assess good governance practices of the investee companies?

Robeco has a Good Governance policy to assess governance practices of companies. The policy describes how Robeco determines if and when a company does not follow good governance practices and is therefore excluded from the initial investment universe for Article 8 and 9 products. Robeco's Good Governance policy applies to the Sub-fund and tests on a set of governance criteria that reflect widely recognized industry-established norms and include topics as employee relations, management structure, tax compliance and remuneration. A link to the good governance test is made available in the final section of this document.

Good governance practices include sound management structures, employee relations, remuneration of staff and tax compliance.

January 2023 953 / 1075



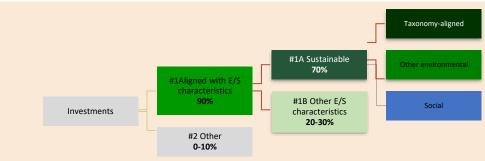
Asset allocation describes the share of investments in specific assets.

Taxonomy-aligned activities are expressed as a share of:

- turnover
 reflecting the
 share of revenue
 from green
 activities of
 investee
 companies
- capital
 expenditure
 (CapEx) showing
 the green
 investments made
 by investee
 companies, e.g. for
 a transition to a
 green economy.
- operational expenditure (OpEx) reflecting green operational activities of investee companies.

What is the asset allocation planned for this financial product?

At least 90% of the investments are aligned with the E/S characteristics of the Sub-fund. The Sub-fund plans to make a minimum of 70% sustainable investments, measured by positive scores via Robeco's SDG Framework. The investments in the category Other, estimated between 0-10%, are mostly in cash and cash equivalents. The planned asset allocation is monitored continuously, and evaluated on a yearly basis.



#1 Aligned with E/S characteristics includes the investments of the financial product used to attain the environmental or social characteristics promoted by the financial product.

#20ther includes the remaining investments of the financial product which are neither aligned with the environmental or social characteristics, nor are qualified as sustainable investments.

The category #1 Aligned with E/S characteristics covers:

- The sub-category **#1A Sustainable** covers sustainable investments with environmental or social objectives.
- The sub-category **#1B Other E/S characteristics** covers investments aligned with the environmental or social characteristics that do not qualify as sustainable investments.

How does the use of derivatives attain the environmental or social characteristics promoted by the financial product?

The Sub-fund does not make use of derivatives to attain the environmental or social characteristics promoted by the financial product. The Sub-fund may make use of derivatives for both hedging, liquidity and efficient portfolio management as well as investment purposes. Exchange traded and over-the-counter derivatives are permitted, including but not limited to futures, swaps, options and currency forwards. Whilst the Subfund may use derivatives both for investment purposes as well as for hedging and efficient portfolio management, it does not utilize derivatives for such purposes outside the intended share of investments allocated to the 'Other' category.

In case the Sub-fund uses derivatives, the underlying shall comply with the investment policy. Where relevant, minimum environmental or social safeguards are taken into account.



To what minimum extent are sustainable investments with an environmental objective aligned with the EU Taxonomy?


O%. The Sub-fund intends to contribute to all 6 environmental objectives under the EU Taxonomy via the investments in green bonds. The Sub-fund commits to a minimum share of O% of Taxonomy-aligned activities. The Sub-fund intends to increase the minimum share of Taxonomy aligned activities for the Sub-fund, based on use of proceeds, once data availability in relation to the EU Taxonomy for green bonds improves and stabilises.

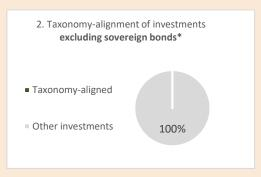
The Sub-fund will report on Taxonomy-aligned investment in the periodic disclosures. For investments in corporate bonds, the Sub-fund will report on turnover. Given the lack of data on the EU Taxonomy for green bonds in the market, Robeco relies on internal analysis for the time being. EU Taxonomy-alignment data is not yet subject to a review by third parties. The expected level of alignment with and without sovereign bonds is the same.

January 2023 954 / 1075

Enabling activities directly enable other activities to make a substantial contribution to an environmental objective. **Transitional** activities are activities for which low-carbon alternatives are not vet available and among others have greenhouse gas emission levels corresponding to the best performance.

The two graphs below show in green the minimum percentage of investments that are aligned with the EU Taxonomy. As there is no appropriate methodology to determine the Taxonomy-alignment of sovereign bonds*, the first graph shows the Taxonomy alignment in relation to all the investments of the financial product including sovereign bonds, while the second graph shows the Taxonomy alignment only in relation to the investments of the financial product other than sovereign bonds.





- * For the purpose of these graphs, 'sovereign bonds' consist of all sovereign exposures
- What is the minimum share of investments in transitional and enabling activities?

0%.

What is the minimum share of sustainable investments with an environmental objective that are not aligned with the EU Taxonomy?

Green bonds may invest (part of) their use of proceeds in economic activities that do not qualify as environmentally sustainable under the EU Taxonomy. In addition, the Sub-fund intends to make sustainable investments measured as positive scores via Robeco's SDG Framework. Among those could be investments with environmental objectives that do not qualify as Taxonomy-aligned. The environmental objectives of the Sub-fund are attained by investing in companies that score positively on SDG 12 (Responsible consumption and production), SDG 13 (Climate action), SDG 14 (Life below water), and SDG 15 (Life on land) in Robeco's SDG Framework.

While the sum of sustainable investments with an environmental objective and socially sustainable investments always adds up to the Sub-fund's minimum proportion of 70% sustainable investments, we do not commit to a minimum share of sustainable investments with an environmental objective because the Sub-fund's investment strategy does not have a specific environmental investment objective. Therefore, the minimum share of sustainable investments with an environmental objective is 0%.



What is the minimum share of socially sustainable investments?

Social, sustainable or sustainability-linked bonds may invest (part of) their use of proceeds in economic activities that contribute to a social objective. In addition, the Sub-fund intends to make sustainable investments, measured as positive scores via Robeco's SDG Framework. Among those could be investments with social objectives. The social objectives of the Sub-fund are attained by investing in companies that score positively on SDG 1 (No poverty), SDG 2 (Zero hunger), SDG 3 (Good health and well-being), SDG 4 (Quality education), SDG 5 (Gender equality), SDG 6 (Clear water and sanitation), SDG 7 (Affordable and clean energy), SDG 8 (Decent work and economic growth), SDG 9 (Industry, innovation and infrastructure), SDG 10 (Reduced inequalities), SDG 11 (Sustainable cities and communities), SDG 16 (Peace, justice and strong institutions) and SDG 17 (Partnerships for the goals), in Robeco's SDG Framework.

While the sum of socially sustainable investments and sustainable investments with an environmental objective always adds up to the Sub-fund's minimum proportion of 70% sustainable investments, we do not commit to a minimum share of socially sustainable investments because the Sub-fund's investment strategy does not have a specific socially sustainable investment objective. Therefore, the minimum share of socially sustainable investments is 0%.

are sustainable investments with an environmental objective that do not take into account the criteria for environmentally sustainable economic activities under the EU Taxonomy.

January 2023 955 / 1075



What investments are included under "#2 Other", what is their purpose and are there any minimum environmental or social safeguards?

The type of instruments included under "#2 Other" and their purpose are outlined in Annex I of this Prospectus under the header 'Financial instruments and investment restrictions'. Amongst others, the use of cash, cash equivalents and derivatives is included under "#2 Other". The Sub-fund may make use of derivatives for hedging, liquidity and efficient portfolio management as well as investment purposes (in line with the investment policy). Where relevant, minimum environmental or social safeguards apply to the underlying securities.



Reference

social

benchmarks are indexes to measure whether the financial

product attains the

characteristics that they promote.

environmental or

Is a specific index designated as a reference benchmark to determine whether this financial product is aligned with the environmental and/or social characteristics that it promotes?

Not applicable.

How is the reference benchmark continuously aligned with each of the environmental or social characteristics promoted by the financial product?

Not applicable.

How is the alignment of the investment strategy with the methodology of the index ensured on a continuous basis?

Not applicable.

How does the designated index differ from a relevant broad market index?

Not applicable.

Where can the methodology used for the calculation of the designated index be found?

Not applicable.



Where can I find more product specific information online?

- More product-specific information can be found on the website: https://www.robeco.com/en/funds/
- o Robeco's PAI Statement can be accessed via the following link: https://www.robeco.com/docm/docu-robeco-principal-adverse-impact-statement.pdf
- Robeco's Good Governance test can be accessed via the following link: https://www.robeco.com/docm/docu-robeco-good-governance-policy.pdf

January 2023 956 / 1075

k) RobecoSAM Global Green Bonds

Pre-contractual disclosure for the financial products referred to in Article 9, paragraphs 1 to 4a, of Regulation (EU) 2019/2088 and Article 5, first paragraph, of Regulation (EU) 2020/852

Product name: RobecoSAM Global Green Bonds **Legal entity identifier:** 213800TZF6IC5ZUI3146

Sustainable investment objective

Describing financial and dust have a sustainable investment abilities.					
Does this financial product have a sustainable investment objective?					
• • X Yes	• No				
in economic activities that qualify as environmentally sustainable under the EU Taxonomy in economic activities that qualify as environmentally sustainable under the EU Taxonomy in economic activities that do not qualify as environmentally sustainable under the EU Taxonomy	It promotes Environmental/Social (E/S) characteristics and while it does not have as its objective a sustainable investment, it will have a minimum proportion of% of sustainable investments with an environmental objective in economic activities that qualify as environmentally sustainable under the EU Taxonomy with an environmental objective in economic activities that do not qualify as environmentally sustainable under the EU Taxonomy with a social objective				
It will make a minimum of sustainable investments with a social objective: 0%	It promotes E/S characteristics, but will not make any sustainable investments				

investment means an investment in an economic activity that contributes to an environmental or social objective, provided that the investment does not significantly harm any environmental or social objective and that the investee companies follow good governance practices.

Sustainable

The EU Taxonomy is a classification system laid down in Regulation (EU) 2020/852, establishing a list of environmentally sustainable economic activities.

That Regulation does not include a list of socially sustainable economic activities. Sustainable investments with an environmental objective might be aligned with the Taxonomy or not.

Sustainability indicators measure how the sustainable objectives of this financial product are attained.

What is the sustainable investment objective of this financial product?

The Sub-fund invests predominantly in green bonds, as well as in social and sustainable bonds. With these investments, The Sub-fund finances investments that contribute to environmental goals like:

- Climate change mitigation and adaptation
- Sustainable use and protection of water and marine resources
- Transition to a circular economy
- Waste prevention and recycling
- Pollution prevention
- Protection of healthy ecosystems.

There is a reference benchmark designated for the purpose of attaining the sustainable objectives promoted by the Sub-fund.

What sustainability indicators are used to measure the attainment of the sustainable investment objective of this financial product?

January 2023 957 / 1075

The Sub-fund has the following sustainability indicators:

- 1. The % of the Sub-fund invested in green bonds.
- 2. The % of investments in securities that are on the Exclusion list as result of the application of Robeco's Exclusion policy.

The % of holdings that are in violation of the ILO standards, UNGPs, UNGC or OECD Guidelines for Multinational Enterprises.

How do sustainable investments not cause significant harm to any environmental or social sustainable investment objective?

The sustainable investments do no significant harm to any environmental or social sustainable investment objective by considering a principal adverse impact and aligning with the OECD Guidelines for Multinational Enterprises and the UN Guiding Principles on Business and Human Rights.

How have the indicators for adverse impacts on sustainability factors been taken into account?

For sustainable investments that are either Green, Social or Sustainable Bonds, significant harm is avoided by the application of Green Bonds Principles.

For a large share of Green, Social and Sustainable bonds, Robeco adds an extra assessment on sustainability factors by applying Robeco's Green Bonds Framework or Social Bond Framework

Via these frameworks, the following adverse impacts are directly considered:

- Table 1, PAI 10 (Violations of the UN Global Compact principles and Organisation for Economic Cooperation and Development (OECD) Guidelines for Multinational Enterprises)
- Table 1, PAI 14 (Exposure to controversial weapons)

For Green bonds, there is no disclosures on GHG emissions. Yet, avoided emissions (scope 4 emissions) are considered. For Social bonds, Robeco considers board gender diversity (Table 1, PAI 13) depending on whether the use of proceeds of the social bond will tackle gender diversity issues.

Lastly, Robeco's SDG Framework is considered for the analysis of green, social or sustainable bonds. Robeco's SDG Framework assesses the contribution of companies to the Sustainable Development Goals (SDGs). Many PAI indicators are either directly or indirectly included in the SDG Framework to determine whether a company has significant impacts on the SDGs related to the PAI indicators. A detailed description of the incorporation of Principal Adverse Impact is available via Robeco's Principal Adverse Impact Statement published on the Robeco website.

How are the sustainable investments aligned with the OECD Guidelines for Multinational Enterprises and the UN Guiding Principles on Business and Human Rights?

The sustainable investments are aligned with the OECD Guidelines for Multinational Enterprises and the UN Guiding Principles on Business and Human Rights via Robeco's Exclusion Policy.



Does this financial product consider principal adverse impacts on sustainability factors?



Yes

The Sub-fund considers principal adverse impacts on sustainability factors as referred to in Annex I of the SFDR Delegated Act.

Pre-investment, green, social and sustainable bonds are assessed via Robeco's Green Bond Framework and Social Framework, as well as via Robeco's SDG Framework. These framework directly and indirectly assess PAI indicators

Robeco's SDG Framework assesses companies' positive and negative contributions to the Sustainable Development Goals (SDGs). Robeco's SDG Framework directly and/or indirectly screens companies on many of the topics considered by the PAI indicators.

Post-investment, the following principal adverse impacts on sustainability factors are taken into account via Robeco's entity engagement program:

- All indicators related to Climate and other environment-related indicators (PAI 1-13, Table 1)

Principal adverse impacts are the most significant negative impacts of investment decisions on sustainability factors relating to environmental, social and employee matters, respect for human rights, anticorruption and anti-

bribery matters.

January 2023 958 / 1075

- Violations of the UN Global Compact Principles and Organisation for Economic Cooperation and Development (OECD) Guidelines for Multinational Enterprises (PAI 10, Table 1). On an ongoing basis, the investment universe is scanned for controversial behavior in relation to the aforementioned principles and guidelines.
- In addition, based on a yearly review of Robeco's performance on all mandatory and selected voluntary indicators, holdings of the Sub-fund that cause adverse impact might be selected for engagement.

A detailed description of the incorporation of Principal Adverse Impact is available via Robeco's Principal Adverse Impact Statement published on the Robeco website.





The investment strategy guides investment decisions based on factors such as investment objectives and risk tolerance.

What investment strategy does this financial product follow?

RobecoSAM Global Green Bonds is an actively managed fund that invests in green bonds globally issued by governments, government-related agencies and corporates. The selection of these bonds is based on fundamental analysis as described in the Investment policy strategy paragraph in Appendix I of this Prospectus. Other bonds invested in are either social bonds, sustainable bonds, or sustainability-linked bonds. The strategy integrates sustainability indicators on a continuous basis as part of the stock selection process. Amongst others, the Sub-fund applies norms-based and activity-based exclusions, Robeco's good governance policy and considers Principal Adverse Impacts in the investment process.

What are the binding elements of the investment strategy used to select the investments to attain the sustainable investment objective?

The Sub-fund has the following binding elements:

- The Sub-fund allocates a minimum 80% of the bond exposure ex government bonds in the green bonds based on external vendor data or the internally developed framework by Robeco.
- 2. The Sub-fund's portfolio complies with Robeco's Exclusion Policy (https://www.robeco.com/docm/docu-exclusion-policy.pdf), that is based on exclusion criteria with regards to products and business practices that Robeco believes are detrimental to society and incompatible with sustainable investment strategies. This means that the Sub-fund has 0% exposure to excluded securities, taking into account a grace period. Information with regards to the effects of the exclusions on the Sub-fund's universe can be found at https://www.robeco.com/docm/docu-exclusion-list.pdf

The Sub-fund avoids investment in companies that are in breach of the ILO standards, UNGPs, UNGC or OECD Guidelines for Multinational Enterprises. Companies that breach these international norms will be excluded from the investment universe.

What is the policy to assess good governance practices of the investee companies?

Robeco has a Good Governance policy to assess governance practices of companies. Robeco's Good Governance policy applies to the Sub-fund. For more information, refer to https://www.robeco.com/docu-robeco-good-governancepolicy.pdf.

Good governance practices include sound management structures, employee relations, remuneration of staff ad tax compliance.

January 2023 959 / 1075



Asset allocation describes the share of investments in specific assets.

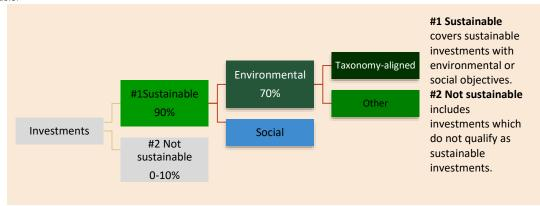
Taxonomy-aligned activities are expressed as a share of:

- reflecting the share of revenue from green activities of investee companies
- capital
 expenditure
 (CapEx) showing
 the green
 investments made
 by investee
 companies, e.g. for
 a transition to a
 green economy.
- operational expenditure (OpEx) reflecting green operational activities of investee companies.

Enabling activities directly enable other activities to make a substantial contribution to an environmental objective. **Transitional** activities are activities for which low-carbon alternatives are not yet available ad among others have greenhouse gas emission levels corresponding to the best performance.

What is the asset allocation and the minimum share of sustainable investments?

The Sub-Fund plans to make a minimum of 90% sustainable investments, defined as investments in green, social or sustainable bonds. The investments in the category non-sustainable, estimated between 0-10%, are mostly in cash and cash equivalents. The planned asset allocation is monitored and evaluated on a yearly basis.



How does the use of derivatives attain the sustainable investment objective?

The Sub-fund does not make use of derivatives to attain the sustainable objective promoted by the financial product. The Sub-fund may make use of derivatives for hedging as well as liquidity management. This includes the usage of derivatives to manage currency and duration exposures in a cost-effective manner. To that purpose exchange traded and over-the-counter derivatives linked to sovereign bonds (treasuries), interest rates, swap rates and currencies are permitted. Derivatives linked to corporate exposure are not allowed.

In case the Sub-fund uses derivatives, the underlying shall comply with the investment policy. Where relevant, minimum environmental or social safeguards are taken into account.




To what minimum extent are sustainable investments with an environmental objective aligned with the EU Taxonomy?


The Sub-fund intends to contribute to all environmental objectives under the EU Taxonomy. The Sub-fund commits to a minimum share of 0% of Taxonomy-aligned activities. The Sub-fund intends to increase the minimum share of Taxonomy aligned activities for the Sub-fund, based on use of proceeds, once data availability in relation to the EU Taxonomy for Green bonds improves and stabilizes.

The Sub-fund will report on Taxonomy-aligned investment in the periodic disclosures. Given the lack of data on the EU Taxonomy for green bonds in the market, Robeco relies on internal analysis for the time being. EU Taxonomy-alignment data is not yet subject to a review by third parties. The Sub-fund only makes investments in Green, Social and Sustainable bonds and therefore it does not have sovereign exposures. The expected level of alignment with and without sovereign bonds is the same.

January 2023 960 / 1075

The two graphs below show in green the minimum percentage of investments that are aligned with the EU Taxonomy. As there is no appropriate methodology to determine the Taxonomy-alignment of sovereign bonds*, the first graph shows the Taxonomy alignment in relation to all the investments of the financial product including sovereign bonds, while the second graph shows the Taxonomy alignment only in relation to the investments of the financial product other than sovereign bonds.





- * For the purpose of these graphs, 'sovereign bonds' consist of all sovereign exposures
- What is the minimum share of investments in transitional and enabling activities?

0%



What is the minimum share of sustainable investments with an environmental objective that are not aligned with the EU Taxonomy? 0%

Green bonds may invest (part of) their use of proceeds in economic activities that do not qualify as environmentally sustainable under the EU Taxonomy, however the Sub-fund does not intend to set a minimum target.



What is the minimum share of sustainable investments with a social objective?

0%

Social, sustainable or sustainability-linked bonds may invest (part of) their use of proceeds in economic activities that contribute to a social objective, however the Sub-fund does not intend to set a minimum target.



What investments are included under "#2 Not sustainable", what is their purpose and are there any minimum environmental or social safeguards?

The type of instruments included under "#2 Not Sustainable" and their purpose are outlined in Annex I of this Prospectus under the header 'Financial instruments and investment restrictions'. Amongst others, the use of cash, cash equivalents, treasuries for hedging purpose and derivatives is included under "#2 Not Sustainable". The Sub-fund may make use of derivatives for hedging and liquidity management. This includes the usage of derivatives to manage currency and duration exposures in a cost-effective manner (in line with the investment policy). Where relevant, minimum environmental or social safeguards apply to the underlying securities.

are environmentally sustainable investments that do not take into account the criteria for environmentally sustainable economic activities under the EU Taxonomy.

January 2023 961 / 1075



Is a specific index designated as a reference benchmark to meet the sustainable investment objective?

Yes, the Sub-fund uses the Bloomberg MSCI US Green Bond Index as a reference index to meet the sustainable investment objective of The Sub-fund.

How does the reference benchmark take into account sustainability factors in a way that is continuously aligned with the sustainable investment objective?

Given that sustainable investment objective of The Sub-fund is to finance investment in green bonds, the reference index is aligned with such objective of The Sub-fund by applying clearly defined rules for evaluating green bonds composition in the index.

Bloomberg MSCI evaluates green bonds to ensure adherence to established Green Bond Principles (GBP) and to examine bonds by their environmental use of proceeds. The index provider follows an eligibility criteria along four dimensions as per the GBP for assessing eligibility to index. In this way The Sub-fund's investment objective is aligned with the reference index.

How is the alignment of the investment strategy with the methodology of the index ensured on a continuous basis?

The methodology of the reference index follows rebalancing rules which ensures alignment with the investment strategy of The Sub-fund.

The Bloomberg MSCI US Green Bond Index is rebalanced on the last business day of each month. New bond issues are not added to the Projected Universe until after the Green Bond Evaluation. On the 25th calendar day of each month, the list of green bonds that are evaluated is updated by MSCI ESG Research which are taken into consideration before rebalancing.

How does the designated index differ from a relevant broad market index?

The benchmark differs from a broad general market index in that the latter does not take into account in its methodology any criteria for eligibility and inclusion of green bonds.

Where can the methodology used for the calculation of the designated index be found?

The index methodology can be found on the relevant webpages by the index provider: https://www.msci.com



- More product-specific information can be found on the website: https://www.robeco.com/en/funds/
- Robeco's PAI Statement can be accessed via the following link: https://www.robeco.com/docm/docu-robeco-principal-adverse-impact-statement.pdf
- Robeco's Good Governance test can be accessed via the following link: https://www.robeco.com/docm/docu-robeco-good-governance-policy.pdf

Reference benchmarks are indexes to measure whether the financial product attains the sustainable investment objective.



January 2023 962 / 1075

RobecoSAM Climate Global Credits

Pre-contractual disclosure for the financial products referred to in Article 9, paragraphs 1 to 4a, of Regulation (EU) 2019/2088 and Article 5, first paragraph, of Regulation (EU) 2020/852

Product name: RobecoSAM Climate Global Credits **Legal entity identifier:** 213800LB657HDJBI4637

Sustainable investment objective

Does this financial product have a sustainable investment objective?				
• • X Yes	• No			
in economic activities that qualify as environmental bunder the EU Taxonomy in economic activities that qualify as environmentally sustainable under the EU Taxonomy in economic activities that do not qualify as environmentally sustainable under the EU Taxonomy	It promotes Environmental/Social (E/S) characteristics and while it does not have as its objective a sustainable investment, it will have a minimum proportion of% of sustainable investments with an environmental objective in economic activities that qualify as environmentally sustainable under the EU Taxonomy with an environmental objective in economic activities that do not qualify as environmentally sustainable under the EU Taxonomy with a social objective			
It will make a minimum of sustainable investments with a social objective: 0%	It promotes E/S characteristics, but will not make any sustainable investments			

What is the sustainable investment objective of this financial product?

The sustainable investments of the Sub-fund contribute to the sustainable investment objective of keeping the maximum global temperature rise well-below 2°C by reducing the carbon footprint of its portfolio. The Sub-fund also promotes investment in green, social, sustainable and/or sustainability-linked bonds used to finance environmental and social projects.

The sustainable investments contribute partly to the environmental objective of Climate Mitigation under the Taxonomy regulation.

What sustainability indicators are used to measure the attainment of the sustainable investment objective of this financial product?

The Sub-fund has the following sustainability indicators:

- 1. The Sub-fund's weighted carbon footprint compared to the Paris aligned benchmark.
- 2. The % of the Sub-fund invested in green, social, sustainable and/or sustainability-linked bonds.

Sustainable investment means an investment in an economic activity that contributes to an environmental or social objective, provided that the investment does not significantly harm any environmental or social objective and that the investee companies follow good governance practices.

The EU Taxonomy is a classification system laid down in Regulation (EU) 2020/852, establishing a list of environmentally sustainable economic activities.

That Regulation does not include a list of socially sustainable economic activities. Sustainable investments with an environmental objective might be aligned with the Taxonomy or not.

Sustainability indicators measure how the sustainable objectives of this financial product are attained.

January 2023 963 / 1075

- 3. The % of investments in securities that are on Robeco's Exclusion list as result of the application of Robeco's Exclusion policy.
- 4. The number of companies that are in violation of the UNGPs or OECD Guidelines for Multinational Enterprises.

How do sustainable investments not cause significant harm to any environmental or social sustainable investment objective?

The sustainable investments do no significant harm to any environmental or social sustainable investment objective by considering a principal adverse impact and aligning with the OECD Guidelines for Multinational Enterprises and the UN Guiding Principles on Business and Human Rights. In addition, sustainable investments made through the Paris Aligned Benchmark follow eligibility requirements as per Article 12 of the EU regulation EU Paris-aligned Benchmarks and sustainability-related disclosures for benchmarks and follows Robeco's Exclusion policy. In accordance with Robeco's SDG framework, any off benchmark investments are only considered by the Sub-fund when they have a positive contribution to the UN SDGs and therefore not cause significant harm to any environmental or social sustainable investment objective.

— How have the indicators for adverse impacts on sustainability factors been taken into account?

All sustainable investments are constituents of Solactive Paris Aligned Global Corporate Index or follow the benchmark methodology. The benchmark methodology directly assesses the following PAI indicators:

- Table 1, PAI 2 (Carbon Footprint)
- Table 1, PAI 4 (Exposure to companies in the fossil fuel sector)
- Table 1, PAI 10 (Violations of the UN Global Compact principles and Organisation for Economic Cooperation and Development (OECD) Guidelines for Multinational Enterprises)
- Table 1, PAI 14 (Exposure to controversial weapons)

Post-investment, the Sub-fund assesses the performance on all mandatory PAI indicators on a regular basis.

More information is available via Robeco's Principal Adverse Impact Statement published on the Robeco website.

—How are the sustainable investments aligned with the OECD Guidelines for Multinational Enterprises and the UN Guiding Principles on Business and Human Rights?

The sustainable investments are aligned with the OECD Guidelines for Multinational Enterprises and the UN Guiding Principles on Business and Human Rights via both Robeco's Exclusion Policy as well as the methodology of the benchmark provider.



Does this financial product consider principal adverse impacts on sustainability factors?



Yes

Yes, the Sub-fund considers principal adverse impacts on sustainability factors as referred to in Annex 1 of the SFDR Delegated Act.

Pre-investment, the following principal adverse impacts on sustainability factors are considered via the applied normative and activity-based exclusions:

- Exposure to companies active in the fossil fuel sector (PAI 4, Table 1)
- Violations of the UN Global Compact Principles and Organisation for Economic Cooperation and Development (OECD) Guidelines for Multinational Enterprises (PAI 10, Table 1)
- Activities negatively affecting biodiversity-sensitive areas (PAI 7, Table 1). The consideration of this
 PAI is currently restricted to applying exclusions to palm oil producing companies and for any
 breaches to the UNGC, UNGP and OECD Guidelines for Multinational Enterprises in relation to
 biodiversity.
- Exposure to controversial weapons (anti-personnel mines, cluster munitions, chemical weapons (PAI 14, Table 1)

Via the carbon footprint performance target of the Sub-Fund, the PAI on Carbon footprint (PAI 2, Table 1) is considerd via the Paris-Aligned Benchmark.

Principal adverse impacts are the most significant negative impacts of investment decisions on sustainability factors relating to environmental, social and employee matters, respect for human rights, anticorruption and antibribery matters.

January 2023 964 / 1075

Post-investment, the following principal adverse impacts on sustainability factors are taken into account via Robeco's entity engagement program:

- All indicators related to Climate and other environment-related indicators (PAI 1-9, Table 1)
- Violations of the UN Global Compact Principles and Organisation for Economic Cooperation and Development (OECD) Guidelines for Multinational Enterprises (PAI 10, Table 1)
- Activities negatively affecting biodiversity sensitive areas (PAI 7, Table 1). The consideration of this
 PAI is currently restricted to applying exclusions to palm oil producing companies and for any
 breaches to the UNGC, UNGP and OECD Guidelines for Multinational Enterprises in relation to
 biodiversity.
- In addition, based on a yearly review of Robeco's performance on all mandatory and selected voluntary indicators, holdings of the Sub-fund that cause adverse impact might be selected for engagement.

More information is available via Robeco's Principal Adverse Impact Statement, published on Robeco's website. The Sub-fund will periodically report how it has considered the principal adverse impacts of its investments in the Company's annual report, which will be made available each year on or before 30 April at the Sub-fund page highlighted in final section of this document.





What investment strategy does this financial product follow?

RobecoSAM Climate Global Credits is an actively managed fund that invests mainly in nongovernment bonds all around the world. The selection of these bonds is based on fundamental analysis as described in the Investment policy strategy paragraph in Appendix I of this Prospectus. The strategy integrates sustainability indicators on a continuous basis as part of the bond selection process. Amongst others, the Sub-fund applies norms-based and activity-based exclusions, Robeco's good governance policy and considers Principal Adverse Impacts in the investment process.

What are the binding elements of the investment strategy used to select the investments to attain the sustainable investment objective?

The Sub-fund has the following binding elements:

- 1. The Sub-fund's weighted carbon footprint is better than the Paris aligned benchmark.
- 2. The Sub-fund invests a minimum of 5% in green, social, sustainable, and/or sustainability-linked bonds
- 3. The Sub-fund does not invest in activities that are excluded on the basis of Article 12 of the EU regulation Climate Transition Benchmarks, EU Paris-aligned Benchmarks and sustainability-related disclosures for benchmarks as applicable. In addition, the Sub-fund's portfolio complies with Robeco's Exclusion Policy (https://www.robeco.com/docm/docu-exclusion-policy.pdf), that is based on exclusion criteria with regards to products and business practices that Robeco believes are detrimental to society and incompatible with sustainable investment strategies. This means that the Sub-fund has 0% exposure to excluded securities, taking into account a grace period. Information with regards to the effects of the exclusions on the Sub-fund's universe can be found at https://www.robeco.com/docm/docu-exclusion-list.pdf.
- 4. The Sub-fund avoids investment in companies that are in breach of the ILO standards, UNGPs, UNGC or OECD Guidelines for Multinational Enterprises. Companies that breach the international norms will be excluded from the investment universe.

What is the policy to assess good governance practices of the investee companies?

Robeco has a Good Governance policy to assess governance practices of companies. The policy describes how Robeco determines if and when a company does not follow good governance practices and is therefore excluded from the initial investment universe for Article 8 and 9 products. Robeco's Good Governance policy applies to the Sub-fund and tests on a set of governance criteria that reflect widely recognized industry-established norms and include topics as employee relations, management structure, tax compliance and remuneration. A link to the good governance test is made available in the final section of this document.

The investment strategy guides investment decisions based on factors such as investment objectives and risk tolerance.

Good governance practices include sound management structures, employee relations, remuneration of staff ad tax compliance.

January 2023 965 / 1075



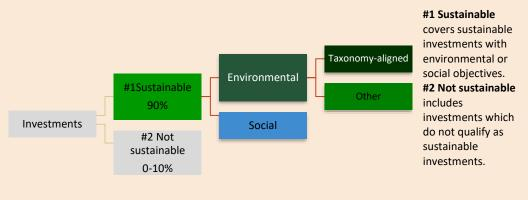
Asset allocation describes the share of investments in specific assets.

Taxonomy-aligned activities are expressed as a share of:

- turnover
 reflecting the
 share of revenue
 from green
 activities of
 investee
 companies
- capital
 expenditure
 (CapEx) showing
 the green
 investments made
 by investee
 companies, e.g. for
 a transition to a
 green economy.
- operational expenditure (OpEx) reflecting green operational activities of investee companies.

What is the asset allocation and the minimum share of sustainable investments?

The Sub-Fund plans to make a minimum of 90% sustainable investments, measured by the by holdings that are part of the Paris Aligned Benchmark. The investments in the category non-sustainable, estimated between 0-10%, are mostly in cash and cash equivalents. The planned asset allocation is monitored continuously, and evaluated on a yearly basis.



How does the use of derivatives attain the sustainable investment objective?

The Sub-fund does not make use of derivatives to attain the sustainable objective promoted by the financial product. The Sub-fund may make use of derivatives for hedging as well as liquidity management. This includes the usage of derivatives to manage currency and duration exposures in a cost-effective manner. To that purpose exchange traded and over-the-counter derivatives linked to sovereign bonds (treasuries), interest rates, swap rates and currencies are permitted. Derivatives linked to corporate exposure are not allowed.

In case the Sub-fund uses derivatives, the underlying shall comply with the investment policy. Where relevant, minimum environmental or social safeguards are taken into account.



To what minimum extent are sustainable investments with an environmental objective aligned with the EU Taxonomy?

The Sub-fund intends to contribute to the climate change mitigation objective under the EU Taxonomy. The Sub-fund commits to a minimum share of 0% of Taxonomy-aligned activities. The Sub-fund intends to increase the minimum share of Taxonomy aligned activities for the Sub-fund once data availability in relation to the EU Taxonomy improves and stabilises.


The Sub-fund will report on Taxonomy-aligned investment in the periodic disclosures. In the future, once data-availability in relation to the EU Taxonomy will improve, Robeco might consider setting a target based on turnover or CAPEX. Robeco currently relies on third-party data in relation to the EU Taxonomy, including data in relation to companies that do not disclose on the EU Taxonomy alignment of their activities. EU Taxonomy-alignment data is not yet subject to a review by third parties. Given the current commitment, the expected level of alignment with and without sovereign bonds is the same.


January 2023 966 / 1075

Enabling activities directly enable other activities to make a substantial contribution to an environmental objective. **Transitional** activities are activities for which low-carbon alternatives are not yet available ad among others have greenhouse gas emission levels corresponding to the best performance.

are environmentally sustainable investments that do not take into account the criteria for environmentally sustainable economic activities under the EU Taxonomy.

The two graphs below show in green the minimum percentage of investments that are aligned with the EU Taxonomy. As there is no appropriate methodology to determine the Taxonomy-alignment of sovereign bonds*, the first graph shows the Taxonomy alignment in relation to all the investments of the financial product including sovereign bonds, while the second graph shows the Taxonomy alignment only in relation to the investments of the financial product other than sovereign bonds.





- * For the purpose of these graphs, 'sovereign bonds' consist of all sovereign exposures
- What is the minimum share of investments in transitional and enabling activities?

0%



What is the minimum share of sustainable investments with an environmental objective that are not aligned with the EU Taxonomy?

The Sub-fund makes sustainable investments with environmental objectives that do not qualify as Taxonomy-aligned. The environmental objectives of the Sub-fund are attained by investing in companies with a low carbon footprint, in line with a low carbon scenario. However, some of these companies with a low carbon footprint may not be exposed to activities that are eligible under the EU Taxonomy.



What is the minimum share of sustainable investments with a social objective?

Social, sustainable or sustainability-linked bonds may invest (part of) their use of proceeds in economic activities that contribute to a social objective. In addition, it could be possible that some companies contribute to social objectives either by being a part of the Paris Aligned Benchmark or having a positive score via Robeco's SDG Framework.

While the sum of socially sustainable investments and sustainable investments with an environmental objective always adds up to the Sub-fund's minimum proportion of 90% sustainable investments, we do not commit to a minimum share of socially sustainable investments because the Sub-fund's investment strategy does not have a specific socially sustainable investment objective. Therefore, the minimum share of socially sustainable investments is 0%.



What investments are included under "#2 Not sustainable", what is their purpose and are there any minimum environmental or social safeguards?

The type of instruments included under "#2 Not Sustainable" and their purpose are outlined in Annex I of this Prospectus under the header 'Financial instruments and investment restrictions'. Amongst others, the use of cash, cash equivalents and derivatives is included under "#2 Not Sustainable". The Sub-fund may make use of derivatives for hedging and liquidity management. This includes the usage of derivatives to manage currency and duration exposures in a cost-effective manner (in line with the investment policy). Where relevant, minimum environmental or social safeguards apply to the underlying securities.

January 2023 967 / 1075



Is a specific index designated as a reference benchmark to meet the sustainable investment objective?

Yes, the Sub-fund follows the Solactive Paris Aligned Global Corporate Index as a reference index to meet the carbon footprint reduction objective of the Sub-fund and thereby keeping the maximum global temperature rise well-below 2°C.

How does the reference benchmark take into account sustainability factors in a way that is continuously aligned with the sustainable investment objective?

The reference index is aligned with the carbon reduction objective of the Sub-fund by applying a methodology with clearly defined rules for evaluating securities on their carbon footprint.

The methodology of the reference index is designed in accordance with the requirements of point (d) of Article 13 (1) of the Benchmark Regulation and of the Commission Delegated Regulation (EU) 2020/1817. This means that amongst others, the reference index complies with those criteria set out in Article 12 of the EU Climate Transition Benchmarks, EU Paris-aligned Benchmarks and sustainability-related disclosures for benchmarks.

The Sub-fund also applies the aforementioned exclusion criteria, and the Sub-fund's weighted carbon footprint score is always equal to or better than the Solactive Paris Aligned Global Corporate Index.

How is the alignment of the investment strategy with the methodology of the index ensured on a continuous basis?

The methodology of the reference index follows rebalancing rules on a monthly basis which ensures alignment with the investment strategy and objective of the Sub-fund. The data used is sourced externally from Institutional Shareholder Services Inc.

How does the designated index differ from a relevant broad market index?

The benchmark differs from a broad general market index in that the latter does not take into account in its methodology any criteria for alignment with the Paris Agreement on greenhouse gas emission reduction and related exclusions.

Where can the methodology used for the calculation of the designated index be found?

The index methodology can be found on the relevant webpages by the index provider: https://www.solactive.com/indices/

Where can I find more product specific information online?

- More product-specific information can be found on the website: https://www.robeco.com/en/funds/
- Robeco's PAI Statement can be accessed via the following link: https://www.robeco.com/docm/docu-robeco-principal-adverse-impact-statement.pdf
- o Robeco's Good Governance test can be accessed via the following link: https://www.robeco.com/docm/docu-robeco-good-governance-policy.pdf

Reference benchmarks are indexes to measure whether the financial product attains the sustainable investment objective.



January 2023 968 / 1075

m) RobecoSAM Climate Global Bonds

Product name: RobecoSAM Climate Global Bonds

Legal entity identifier: 213800QNYW5DK72HBQ97

Pre-contractual disclosure for the financial products referred to in Article 8, paragraphs 1, 2 and 2a, of Regulation (EU) 2019/2088 and Article 6, first paragraph, of Regulation (EU) 2020/852

Sustainable
investment means
an investment in an
economic activity
that contributes to
an environmental or
social objective,
provided that the
investment does not
significantly harm
any environmental
or social objective
and that the
investee companies
follow good

The **EU Taxonomy** is a classification system laid down in Regulation (EU) 2020/852, establishing a list of environmentally sustainable economic activities. That Regulation does not lay down a list of socially sustainable economic activities. Sustainable investments with an environmental

objective might be aligned with the Taxonomy or not.

governance

practices.

Environmental and/or social characteristics





What environmental and/or social characteristics are promoted by this financial product?

The Sub-fund has the following E/S characteristics:

1. The Sub-fund promotes investment in green, social, sustainable and/or sustainability-linked bonds used to finance environmental and social projects.

The Sub-fund has the following E/S characteristics as promoted by the Sub-fund for the corporate bonds (including government owned but not guaranteed):

2. The Sub-fund pursues an objective of keeping the maximum global temperature rise below 2°C by reducing the carbon footprint of its portfolio.

Sustainability indicators measure how the sustainable objectives of this financial product are attained.

January 2023 969 / 1075

- 3. The Sub-fund promotes certain minimum environmental and social safeguards through applying exclusion criteria with regards to products and business practices that Robeco believes are detrimental to society and incompatible with sustainable investment strategies.
- 4. The Sub-fund promotes adherence to and conducting business activities in accordance with the United Nations Universal Declaration of Human Rights, the International Labor Organization's (ILO) labor standards, the United Nations Guiding Principles for Business and Human Rights (UNGPs), the United Nations Global Compact (UNGC) and the OECD Guidelines for Multinational Enterprises.

The Sub-fund has the following E/S characteristics as promoted by the Sub-fund for the government and government-related bonds (excluding government owned but not guaranteed):

- 5. The Sub-fund pursues an objective of keeping the maximum global temperature rise below 2°C by reducing the carbon footprint of its portfolio.
- 6. The Sub-fund promotes certain minimum environmental and social safeguards through applying exclusion criteria with regards to products and business practices that Robeco believes are detrimental to society and incompatible with sustainable investment strategies.

The sustainable investments made by the Sub-fund will contribute partly to the environmental objective of Climate Mitigation under the Taxonomy regulation. The Sub-fund follows the Solactive Paris Aware Global Aggregate Index as a reference index to meet the carbon footprint reduction objective of the Sub-fund.

- What sustainability indicators are used to measure the attainment of each of the environmental or social characteristics promoted by this financial product?
- 1. The % of the Sub-fund invested in green, social, sustainable and/or sustainability-linked bonds.

The Sub-fund has the following sustainability indicators to measure the attainment of environmental or social characteristics promoted by the Sub-fund for the corporate bonds (including government owned but not guaranteed):

- 2. The Sub-fund's weighted carbon footprint compared to the Paris Aware Benchmark.
- 3. The % of investments in securities that are on Robeco's Exclusion list as result of the application of Robeco's Exclusion policy.
- 4. The number of companies that are in violation of the UNGPs or OECD Guidelines for Multinational Enterprises.

The Sub-fund has the following sustainability indicators to measure the attainment of environmental or social characteristics promoted by the Sub-fund for the government and government-related bonds (excluding government owned but not guaranteed):

- 5. The Sub-fund's weighted carbon emissions per capita compared to the Paris Aware benchmark.
- 6. The % of investments in securities that are on Robeco's Exclusion list as result of the application of Robeco's Exclusion policy.
 - What are the objectives of the sustainable investments that the financial product partially intends to make and how does the sustainable investment contribute to such objectives?

The sustainable investments of the Sub-fund contribute to the sustainable investment objective of keeping the maximum global temperature rise below 2°C by reducing the carbon footprint of its portfolio.

The sustainable investments contribute partly to the environmental objective of Climate Mitigation under the EU Taxonomy regulation.

How do the sustainable investments that the financial product partially intends to make, not cause significant harm to any environmental or social sustainable investment objective?

The sustainable investments do no significant harm to any environmental or social sustainable investment objective by considering a principal adverse impact and aligning with the OECD Guidelines for Multinational Enterprises and the UN Guiding Principles on Business and Human Rights. In addition, sustainable investments made through the Paris Aligned Benchmark follow eligibility requirements as per Article 12 of the EU regulation EU Paris-aligned Benchmarks and

January 2023 970 / 1075

sustainability-related disclosures for benchmarks and follows Robeco's Exclusion policy. For corporate investments, in accordance with Robeco's SDG framework, any off benchmark investments are only considered by the Sub-fund when they have a positive contribution to the UN SDGs and therefore not cause significant harm to any environmental or social sustainable investment objective.

— How have the indicators for adverse impacts on sustainability factors been taken into account?

All sustainable investments in corporates are constituents of the Paris-Aware Benchmark, or follow the benchmark methodology. The benchmark methodology directly assesses the following PAI indicators:

- Table 1, PAI 2 (Carbon Footprint)
- Table 1, PAI 4 (Exposure to companies in the fossil fuel sector)
- Table 1, PAI 10 (Violations of the UN Global Compact principles and Organisation for Economic Cooperation and Development (OECD) Guidelines for Multinational Enterprises)
- Table 1, PAI 14 (Exposure to controversial weapons)

Post-investment, the Sub-fund assesses the performance on all mandatory PAI indicators on a regular basis. More information on how this is done is explained in question B.1.

How are the sustainable investments aligned with the OECD Guidelines for Multinational Enterprises and the UN Guiding Principles on Business and Human Rights? Details:

The sustainable investments in corporates are aligned with the OECD Guidelines for Multinational Enterprises and the UN Guiding Principles on Business and Human Rights via Robeco's Exclusion Policy.

Robeco's Exclusion Policy includes an explanation of how Robeco acts in accordance with the International Labor Organization (ILO) standards, United Nations Guiding Principles (UNGPs), United Nations Global Compact (UNGC) Principles and the Organization for Economic Co-operation and Development (OECD) Guidelines for Multinational Enterprises and is guided by these international treaties to assess the behavior of companies. Robeco continuously screens its investments for breaches of these principles. In case of a breach, the company will be excluded or engaged with, and is not considered a sustainable investment.

The EU Taxonomy sets out a "do not significant harm" principle by which Taxonomy-aligned investments should not significantly harm EU Taxonomy objectives and is accompanied by specific EU criteria.

The "do no significant harm" principle applies only to those investments underlying the financial product that take into account the EU criteria for environmentally sustainable economic activities. The investments underlying the remaining portion of this financial product do not take into account the EU criteria for environmentally sustainable economic activities.

Any other sustainable investments must also not significantly harm any environmental or social objectives.



Does this financial product consider principal adverse impacts on sustainability factors?

×	Yes,	
••	103,	

The Sub-fund considers principal adverse impacts on sustainability factors as referred to in Annex 1 of the SFDR Delegated Act.

Pre-investment, for corporates the following principal adverse impacts on sustainability factors are considered.

- o Via the applied normative and activity-based exclusions, the following PAIs are considered:
- Exposure to companies active in the fossil fuel sector (PAI 4, Table 1)

January 2023 971 / 1075

Principal adverse impacts are the most significant negative impacts of investment decisions on sustainability factors relating to environmental, social and employee matters, respect for human rights, anti-

corruption and anti-

bribery matters.

- Violations of the UN Global Compact Principles and Organisation for Economic Cooperation and Development (OECD) Guidelines for Multinational Enterprises (PAI 10, Table 1)
- Activities negatively affecting biodiversity-sensitive areas (PAI 7, Table 1). The consideration of this
 PAI is currently restricted to applying exclusions to palm oil producing companies and for any
 breaches to the UNGC, UNGP and OECD Guidelines for Multinational Enterprises in relation to
 biodiversity.
- Exposure to controversial weapons (anti-personnel mines, cluster munitions, chemical weapons (PAI 14, Table 1)

Via the carbon footprint performance target of the Sub-Fund, the PAI on Carbon footprint (PAI 2, Table 1) is considered via the Paris-Aligned Benchmark.

Post-investment, the following principal adverse impacts on sustainability factors are taken into account via Robeco's entity engagement program:

- All indicators related to Climate and other environment-related indicators (PAI 1-9, Table 1)
- Violations of the UN Global Compact Principles and Organisation for Economic Cooperation and Development (OECD) Guidelines for Multinational Enterprises (PAI 10, Table 1)
- Activities negatively affecting biodiversity sensitive areas (PAI 7, Table 1). The consideration of this
 PAI is currently restricted to applying exclusions to palm oil producing companies and for any
 breaches to the UNGC, UNGP and OECD Guidelines for Multinational Enterprises in relation to
 biodiversity.
- In addition, based on a yearly review of Robeco's performance on all mandatory and selected voluntary indicators, holdings of the Sub-fund that cause adverse impact might be selected for engagement.

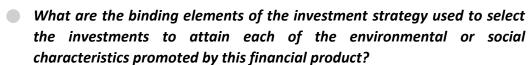
More information is available via Robeco's Principal Adverse Impact Statement, published on Robeco's website. The Sub-fund will periodically report how it has considered the principal adverse impacts of its investments in the Company's annual report, which will be made available each year on or before 30 April at the Sub-fund page highlighted in final section of this document.





What investment strategy does this financial product follow?

RobecoSAM Climate Global bonds is an actively managed fund that invests in bonds globally. The selection of these bonds is based on fundamental analysis as described in the Investment policy strategy paragraph in Appendix I of this Prospectus. The strategy integrates sustainability indicators on a continuous basis as part of the bond selection process. Amongst others, the Sub-fund applies norms-based and activity-based exclusions, Robeco's good governance policy and considers Principal Adverse Impacts in the investment process.



 The Sub-fund invests a minimum of 2.5% in green, social, sustainable, and/or sustainability-linked bonds

The Sub-fund has the following binding elements to attain the environmental or social characteristics promoted by the corporate bonds (including government owned but not guaranteed):

- 2. The Sub-fund's weighted carbon footprint score is equal to or better than the Paris Aware Benchmark.
- 3. The Sub-fund does not invest in activities that are excluded on the basis of Article 12 of the EU regulation Climate Transition Benchmarks, EU Paris-aligned Benchmarks and sustainability-related disclosures for benchmarks as applicable. In addition, the Sub-fund's portfolio complies with Robeco's Exclusion Policy (https://www.robeco.com/docu-exclusion-policy.pdf), that is based on exclusion criteria with regards to products and business practices that Robeco believes are detrimental to society and incompatible with sustainable investment strategies. This means that the Sub-fund has 0% exposure to excluded securities, taking into account a grace period.

The investment strategy guides investment decisions based on factors such as investment objectives and risk

tolerance.

January 2023 972 / 1075

- Information with regards to the effects of the exclusions on the Sub-fund's universe can be found at https://www.robeco.com/docm/docu-exclusion-list.pdf.
- 4. The Sub-fund avoids investment in companies that are in breach of the ILO standards, UNGPs, UNGC or OECD Guidelines for Multinational Enterprises. Companies that breach these international norms will be excluded from the investment universe.

The Sub-fund has the following binding elements to attain the sustainable investment objective for the government and government-related bonds (excluding government owned but not guaranteed):

- 5. The Sub-fund's weighted carbon emissions per capita is equal to or better than that of the Paris Aware Benchmark
- 6. The Sub-fund does not invest in activities that are excluded on the basis of Article 12 of the EU regulation Climate Transition Benchmarks, EU Paris-aligned Benchmarks and sustainability-related disclosures for benchmarks as applicable. In addition, the Sub-fund's portfolio complies with Robeco's Exclusion Policy (https://www.robeco.com/docm/docu-exclusion-policy.pdf), that is based on exclusion criteria with regards to products and business practices that Robeco believes are detrimental to society and incompatible with sustainable investment strategies. This means that the Sub-fund has 0% exposure to excluded securities, taking into account a grace period. Information with regards to the effects of the exclusions on the Sub-fund's universe can be found at https://www.robeco.com/docm/docu-exclusion-list.pdf.
 - What is the committed minimum rate to reduce the scope of the investments considered prior to the application of that investment strategy?

The Sub-Fund does not commit to a minimum rate to reduce the scope of investments prior to the application of the investment strategy.

What is the policy to assess good governance practices of the investee companies?

Robeco has a Good Governance policy to assess governance practices of companies. The policy describes how Robeco determines if and when a company does not follow good governance practices and is therefore excluded from the initial investment universe for Article 8 and 9 products. Robeco's Good Governance policy applies to the Sub-fund and tests on a set of governance criteria that reflect widely recognized industry-established norms and include topics as employee relations, management structure, tax compliance and remuneration. A link to the good governance test is made available in the final section of this document.

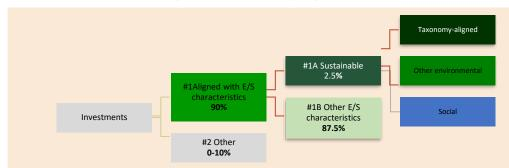
Good governance practices include sound management structures, employee relations, remuneration of staff and tax compliance.

January 2023 973 / 1075



What is the asset allocation planned for this financial product?

The Sub-Fund plans to make a minimum of 2.5% sustainable investments, measured by the proportion of the green, social, sustainable, and/or sustainability-linked bonds. The investments in the category non-sustainable, estimated between 0-10%, are mostly in cash and cash equivalents. The planned asset allocation is monitored continuously, and evaluated on a yearly basis.



#1 Aligned with E/S characteristics includes the investments of the financial product used to attain the environmental or social characteristics promoted by the financial product.

#20ther includes the remaining investments of the financial product which are neither aligned with the environmental or social characteristics, nor are qualified as sustainable investments.

The category #1 Aligned with E/S characteristics covers:

- The sub-category **#1A Sustainable** covers sustainable investments with environmental or social objectives.
- The sub-category **#1B Other E/S characteristics** covers investments aligned with the environmental or social characteristics that do not qualify as sustainable investments.

How does the use of derivatives attain the environmental or social characteristics promoted by the financial product?

The Sub-fund does not make use of derivatives to attain the environmental or social characteristics promoted by the financial product. The Sub-fund may make use of derivatives for both hedging, liquidity and efficient portfolio management as well as investment purposes in the global fixed income, money market, interest rates and currency markets. As and when the Sub-fund uses derivatives, the underlying shall comply with the investment policy of the Sub-fund. Where relevant, minimum environmental or social safeguards are taken into account.



To what minimum extent are sustainable investments with an environmental objective aligned with the EU Taxonomy?

The Sub-fund intends to contribute to the climate change mitigation objective under the EU Taxonomy. The Sub-fund commits to a minimum share of 0% of Taxonomy-aligned activities. The Sub-fund intends to increase the minimum share of Taxonomy aligned activities for the Sub-fund once data availability in relation to the EU Taxonomy improves and stabilises.

The Sub-fund will report on Taxonomy-aligned investment in the periodic disclosures. In the future, once data-availability in relation to the EU Taxonomy will improve, Robeco might consider setting a target based on turnover or CAPEX. Robeco currently relies on third-party data in relation to the EU Taxonomy, including data in relation to companies that do not disclose on the EU Taxonomy alignment of their activities. EU Taxonomy-alignment data is not yet subject to a review by third parties. Given the current commitment, the expected level of alignment with and without sovereign bonds is the same.


Taxonomy-aligned activities are expressed as a share of:

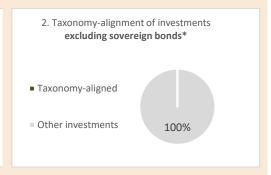
- turnover
 reflecting the
 share of revenue
 from green
 activities of
 investee
 companies
- capital
 expenditure
 (CapEx) showing
 the green
 investments made
 by investee
 companies, e.g. for
 a transition to a
 green economy.
- operational expenditure (OpEx) reflecting green operational activities of investee companies.

January 2023 974 / 1075

Enabling activities directly enable other activities to make a substantial contribution to an environmental objective. **Transitional** activities are activities for which low-carbon alternatives are not yet available and among others have greenhouse gas emission levels corresponding to the best performance.

The two graphs below show in green the minimum percentage of investments that are aligned with the EU Taxonomy. As there is no appropriate methodology to determine the Taxonomy-alignment of sovereign bonds*, the first graph shows the Taxonomy alignment in relation to all the investments of the financial product including sovereign bonds, while the second graph shows the Taxonomy alignment only in relation to the investments of the financial product other than sovereign bonds.





- * For the purpose of these graphs, 'sovereign bonds' consist of all sovereign exposures
- What is the minimum share of investments in transitional and enabling activities?

0%.

What is the minimum share of sustainable investments with an environmental objective that are not aligned with the EU Taxonomy?

Green bonds may invest (part of) their use of proceeds in economic activities that do not qualify as environmentally sustainable under the EU Taxonomy, however the Sub-fund does not intend to set a minimum target.

While the sum of sustainable investments with an environmental objective and socially sustainable investments always adds up to the Sub-fund's minimum proportion of 2.5% sustainable investments, we do not commit to a minimum share of sustainable investments with an environmental objective because the Sub-fund's investment strategy does not have a specific environmental investment objective. Therefore, the minimum share of sustainable investments with an environmental objective is 0%.



What is the minimum share of socially sustainable investments?

Social, sustainable or sustainability-linked bonds may invest (part of) their use of proceeds in economic activities that contribute to a social objective, however the Sub-fund does not intend to set a minimum target. While the sum of socially sustainable investments and sustainable investments with an environmental objective always adds up to the Sub-fund's minimum proportion of 2.5% sustainable investments, we do not commit to a minimum share of socially sustainable investments because the Sub-fund's investment strategy does not have a specific socially sustainable investment objective. Therefore, the minimum share of socially sustainable investments is 0%.



What investments are included under "#2 Other", what is their purpose and are there any minimum environmental or social safeguards?

The type of instruments included under "#2 Other" and their purpose are outlined in Annex I of this Prospectus under the header 'Financial instruments and investment restrictions'. Amongst others, the use of cash, cash equivalents and derivatives is included under "#2 Other". The Sub-fund may make use of derivatives for hedging, liquidity and efficient portfolio management as well as investment purposes (in line with the investment policy). Where relevant, minimum environmental or social safeguards apply to the underlying securities.

are sustainable investments with an environmental objective that do not take into account the criteria for environmentally sustainable economic activities under the EU Taxonomy.

January 2023 975 / 1075



Reference benchmarks are indexes to measure whether the financial product attains the environmental or social characteristics that they promote.

Is a specific index designated as a reference benchmark to determine whether this financial product is aligned with the environmental and/or social characteristics that it promotes?

The Sub-fund follows the Solactive Paris Aware Global Aggregate Index as a reference index to meet the carbon footprint reduction objective of the Sub-fund and thereby keeping the maximum global temperature rise below 2°C.

How is the reference benchmark continuously aligned with each of the environmental or social characteristics promoted by the financial product?

The reference index is aligned with the carbon reduction objective of the Sub-fund by applying a methodology with clearly defined rules for evaluating securities on their carbon footprint. The methodology of the reference index is designed in accordance with the requirements of point (d) of Article 13 (1) of the Benchmark Regulation and of the Commission Delegated Regulation (EU) 2020/1817. This means that amongst others for the corporate bond part, the reference index is aligned with those criteria set out in Article 12 of the EU Climate Transition Benchmarks, EU Parisaligned Benchmarks and sustainability-related disclosures for benchmarks. The Sub-fund also applies the aforementioned exclusion criteria, and the Sub-fund's overall weighted carbon footprint score in each of the government part and the corporate part is always equal to or better than the respective part of the Solactive Paris Aware Global Aggregate Index.

How is the alignment of the investment strategy with the methodology of the index ensured on a continuous basis?

The methodology of the reference index follows rebalancing rules on a monthly basis for index eligibility and rebalances on a six month basis for decarbonization, which ensures alignment with the investment strategy and objective of the Sub-fund. The index uses data sourced from Institutional Shareholder Services Inc for corporate issuers and from the Emissions Database for Global Atmospheric Research (EDGAR) for sovereign issuers.

How does the designated index differ from a relevant broad market index?

The benchmark differs from a broad general market index in that the latter does not take into account in its methodology any criteria for alignment with the Paris Agreement on decarbonization and on greenhouse gas emission reduction and related exclusions.

Where can the methodology used for the calculation of the designated index be found?

The index methodology can be found on the relevant webpages by the index provider: https://www.solactive.com/indices/



Where can I find more product specific information online?

- More product-specific information can be found on the website: https://www.robeco.com/en/funds/
- o Robeco's PAI Statement can be accessed via the following link: https://www.robeco.com/docm/docu-robeco-principal-adverse-impact-statement.pdf
- Robeco's Good Governance test can be accessed via the following link: https://www.robeco.com/docm/docu-robeco-good-governance-policy.pdf

January 2023 976 / 1075

Sustainable investment means
an investment in an

economic activity

social objective, provided that the investment does not significantly harm any environmental or social objective and that the investee companies

follow good governance practices.

The **EU Taxonomy** is a classification system laid down in Regulation (EU) 2020/852,

establishing a list of environmentally sustainable

economic activities. That Regulation does not lay down a list of socially sustainable economic activities.

investments with an environmental objective might be aligned with the Taxonomy or not.

Sustainable

that contributes to an environmental or

n) Robeco Emerging Markets Debt

Pre-contractual disclosure for the financial products referred to in Article 8, paragraphs 1, 2 and 2a, of Regulation (EU) 2019/2088 and Article 6, first paragraph, of Regulation (EU) 2020/852

Product name: Robeco Emerging Markets Debt

Legal entity identifier: leidecode 213800PHW8A9HX9LZ354

Environmental and/or social characteristics

Does this financial product have a sustainable investment objective?						
Yes	• No					
It will make a minimum of sustainable investments with an environmental objective:% in economic activities that qualify as environmentally sustainable under the EU Taxonomy in economic activities that do not qualify as environmentally sustainable under the EU Taxonomy	It promotes Environmental/Social (E/S) characteristics and while it does not have as its objective a sustainable investment, it will have a minimum proportion of sustainable investments with an environmental objective in economic activities that qualify as environmentally sustainable under the EU Taxonomy with an environmental objective in economic activities that do not qualify as environmentally sustainable under the EU Taxonomy with a social objective					
It will make a minimum of sustainable investments with a social objective:%	It promotes E/S characteristics, but will not make any sustainable investments					



What environmental and/or social characteristics are promoted by this financial product?

The Sub-fund promotes the following E/S characteristics

1. The Sub-fund promotes certain minimum environmental and social safeguards through applying exclusion criteria with regards to products and business practices that Robeco believes are detrimental to society and incompatible with sustainable investment strategies. Robeco deems investing in government bonds (federal or local) of countries where serious violations of human rights or a collapse of the governance structure take place as unsustainable. In addition, Robeco will follow applicable sanctions of the UN, EU or US to which it is subject and follows any mandatory (investment) restrictions deriving therefrom.

Sustainability indicators measure how the sustainable objectives of this financial product are attained.

January 2023 977 / 1075

- 2. The Sub-fund promotes investment in countries that perform well on the RobecoSAM Country Sustainability Ranking. The RobecoSAM Country Sustainability Ranking incorporates a wide range of ESG factors such as aging, corruption, social unrest, political risks and environmental risks.
- 3. The Sub-fund promotes investment in countries with policies and institutional frameworks to prevent and combat corruption.
- What sustainability indicators are used to measure the attainment of each of the environmental or social characteristics promoted by this financial product?

The Sub-fund has the following sustainability indicators to measure the attainment of the E/S characteristics of the government and government-related bonds:

- 1. The % of investments in securities that are on Robeco's Exclusion list as result of the application of the Exclusion policy.
- 2. The weighted average score on Robeco's Country Sustainability Ranking.
 - 3. The % of investments excluded from the Worldwide Governance Indicators (WGI) Control of Corruption ranking.
 - What are the objectives of the sustainable investments that the financial product partially intends to make and how does the sustainable investment contribute to such objectives?

The Sub-fund does not intend to make investments considered as sustainable investments as defined under the SFDR Regulation (EU) 2019/2088.

How do the sustainable investments that the financial product partially intends to make, not cause significant harm to any environmental or social sustainable investment objective?

The Sub-fund does not intend to make investments considered as sustainable investments as defined under the SFDR Regulation (EU) 2019/2088.

— How have the indicators for adverse impacts on sustainability factors been taken into account?

The Sub-fund does not intend to make investments considered as sustainable investments as defined under the SFDR Regulation (EU) 2019/2088.

— How are the sustainable investments aligned with the OECD Guidelines for Multinational Enterprises and the UN Guiding Principles on Business and Human Rights? Details:

As the Sub-fund invest in sovereigns and supranationals, the OECD Guidelines for Multinational Enterprises and the UN Guiding Principles on Business and Human Rights are not applicable.

The EU Taxonomy sets out a "do not significant harm" principle by which Taxonomy-aligned investments should not significantly harm EU Taxonomy objectives and is accompanied by specific EU criteria.

The "do no significant harm" principle applies only to those investments underlying the financial product that take into account the EU criteria for environmentally sustainable economic activities. The investments underlying the remaining portion of this financial product do not take into account the EU criteria for environmentally sustainable economic activities.

Any other sustainable investments must also not significantly harm any environmental or social objectives.

January 2023 978 / 1075



Principal adverse impacts are the most significant negative impacts of investment decisions on sustainability factors relating to environmental, social and employee matters, respect for human rights, anticorruption and antibribery matters.



tolerance.

Does this financial product consider principal adverse impacts on sustainability factors?



Yes, _____

The Sub-fund considers principal adverse impacts on sustainability factors as referred to in Annex 1 of the SFDR Delegated Act.

Pre-investment, the following principal adverse impacts on sustainability factors are considered: As part of Country Sustainability ranking, used for The Sub-fundamental analysis of bonds, the following PAIs are considered:

- Table 1, PAI 15 (GHG intensity)
- Table 1, PAI 16 (Investee countries subject to social violations)

In addition, the Sub-fund has a E/S promoting characteristic in relation to:

- Table 3, PAI 21 (Control of Corruption)

Post-investment, the following principal adverse impacts on sustainability factors are taken into account:

- Table 1, PAI 15 (GHG intensity), via Robeco's engagement program

More information is available via Robeco's Principal Adverse Impact Statement, published on Robeco's website. The Sub-fund will periodically report how it has considered the principal adverse impacts of its investments in the Company's annual report, which will be made available each year on or before 30 April at the Sub-fund page highlighted in final section of this document.



No



Robeco Emerging Market Debt is an actively managed fund that invests in bonds issued by governments of emerging countries or by entities having their registered office or exercising a preponderant part of their economic activities in emerging countries. The selection of these bonds is based on fundamental analysis as described in the Investment policy strategy paragraph in Appendix I of this Prospectus. The strategy integrates sustainability indicators on a continuous basis as part of the bond selection process. Amongst others, the Sub-fund applies norms-based, activity-based and regional exclusions, and considers Robeco's good governance policy and considers Principal Adverse Impacts in the investment process as applicable to sovereigns.

What are the binding elements of the investment strategy used to select the investments to attain each of the environmental or social characteristics promoted by this financial product?

The Sub-fund has the following binding elements:

- 1. The Sub-fund's portfolio complies with Robeco's Exclusion Policy (https://www.robeco.com/docm/docu-exclusion-policy.pdf) that is based on exclusion criteria that Robeco believes are detrimental to society and incompatible with sustainable investment strategies. This means that the Sub-fund has 0% exposure to excluded securities, taking into account a grace period. Information with regards to the effects of the exclusions on the Sub-fund's universe can be found at https://www.robeco.com/docm/docu-exclusion-list.pdf
- 2. The Sub-fund's weighted average Country Sustainability Ranking is better than the average ranking of the index.
- 3. The Sub-fund excludes sovereign bonds issued by the bottom 15% of the Worldwide Governance Indicators (WGI) Control of Corruption ranking.
 - What is the committed minimum rate to reduce the scope of the investments considered prior to the application of that investment strategy?

The Sub-Fund does not commit to a minimum rate to reduce the scope of investments prior to the application of the investment strategy.

January 2023 979 / 1075

Good governance practices include sound management structures, employee relations, remuneration of staff and tax compliance.



Asset allocation describes the share of investments in specific assets.

Taxonomy-aligned activities are expressed as a share of:

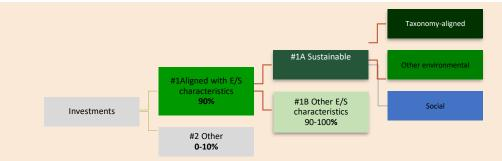
- turnover
 reflecting the
 share of revenue
 from green
 activities of
 investee
 companies
- capital
 expenditure
 (CapEx) showing
 the green
 investments made
 by investee
 companies, e.g. for
 a transition to a
 green economy.
- operational expenditure (OpEx) reflecting green operational activities of investee companies.

What is the policy to assess good governance practices of the investee companies?

Robeco has a Good Governance policy to assess governance practices of companies. The policy describes how Robeco determines if and when a company does not follow good governance practices and is therefore excluded from the initial investment universe for Article 8 and 9 products. Robeco's Good Governance policy applies to the Sub-fund and tests on a set of governance criteria that reflect widely recognized industry-established norms and include topics as employee relations, management structure, tax compliance and remuneration. A link to the good governance test is made available in the final section of this document.

What is the asset allocation planned for this financial product?

At least 90% of the investments are aligned with the E/S characteristics of the Sub-fund. The Sub-fund plans to make a no sustainable investments. The investments in the category Other, estimated between 0-10%, are mostly in cash and cash equivalents. The planned asset allocation is monitored continuously, and evaluated on a yearly basis.



#1 Aligned with E/S characteristics includes the investments of the financial product used to attain the environmental or social characteristics promoted by the financial product.

#20ther includes the remaining investments of the financial product which are neither aligned with the environmental or social characteristics, nor are qualified as sustainable investments.

The category **#1 Aligned with E/S characteristics** covers:

- The sub-category **#1A Sustainable** covers sustainable investments with environmental or social objectives.
- The sub-category **#1B Other E/S characteristics** covers investments aligned with the environmental or social characteristics that do not qualify as sustainable investments.

How does the use of derivatives attain the environmental or social characteristics promoted by the financial product?

The Sub-fund does not make use of derivatives to attain the environmental or social characteristics promoted by the financial product. The Sub-fund may make use of derivatives for both hedging, liquidity and efficient portfolio management as well as investment purposes in the global fixed income, money market, interest rates and currency markets. In case the Sub-fund uses derivatives, the underlying shall comply with the investment policy of the Sub-fund. Where relevant, minimum environmental or social safeguards are taken into account.



To what minimum extent are sustainable investments with an environmental objective aligned with the EU Taxonomy?

0%. The Sub-fund does not intend to make Taxonomy-aligned investments. It cannot be excluded that among the Sub-fund's holdings certain investments are Taxonomy aligned. The Sub-fund will report on Taxonomy-aligned investment in the periodic disclosures. In the future, once data-availability in relation to the EU Taxonomy will improve, Robeco might consider setting a target


January 2023 980 / 1075


Enabling activities directly enable other activities to make a substantial contribution to an environmental objective. **Transitional** activities are activities for which low-carbon alternatives are not yet available and among others have greenhouse gas emission levels corresponding to the best performance.

are sustainable investments with an environmental objective that do not take into account the criteria for environmentally sustainable economic activities under the EU Taxonomy.

based on turnover or CAPEX. Robeco currently relies on third-party data in relation to the EU Taxonomy, including data in relation to companies that do not disclose on the EU Taxonomy alignment of their activities. EU Taxonomy-alignment data is not yet subject to a review by third parties. At this moment, the expected level of alignment with and without sovereign bonds is the same.

The two graphs below show in green the minimum percentage of investments that are aligned with the EU Taxonomy. As there is no appropriate methodology to determine the Taxonomy-alignment of sovereign bonds*, the first graph shows the Taxonomy alignment in relation to all the investments of the financial product including sovereign bonds, while the second graph shows the Taxonomy alignment only in relation to the investments of the financial product other than sovereign bonds.





- * For the purpose of these graphs, 'sovereign bonds' consist of all sovereign exposures
- What is the minimum share of investments in transitional and enabling activities?
 0%



What is the minimum share of sustainable investments with an environmental objective that are not aligned with the EU Taxonomy?

0%



What is the minimum share of socially sustainable investments? 0%



What investments are included under "#2 Other", what is their purpose and are there any minimum environmental or social safeguards?

The type of instruments included under "#2 Other" and their purpose are outlined in Annex I of this Prospectus under the header 'Financial instruments and investment restrictions'. Amongst others, the use of cash, cash equivalents and derivatives is included under "#2 Other". The Sub-fund may make use of derivatives for hedging, liquidity and efficient portfolio management as well as investment purposes (in line with the investment policy). Where relevant, minimum environmental or social safeguards apply to the underlying securities.



Is a specific index designated as a reference benchmark to determine whether this financial product is aligned with the environmental and/or social characteristics that it promotes?

Not applicable.

January 2023 981 / 1075

Reference benchmarks are indexes to measure whether the financial product attains the environmental or social characteristics that they promote. How is the reference benchmark continuously aligned with each of the environmental or social characteristics promoted by the financial product?

Not applicable.

How is the alignment of the investment strategy with the methodology of the index ensured on a continuous basis?

Not applicable.

How does the designated index differ from a relevant broad market index?

Not applicable.

Where can the methodology used for the calculation of the designated index be found?

Not applicable.



Where can I find more product specific information online?

- More product-specific information can be found on the website: https://www.robeco.com/en/funds/
- o Robeco's PAI Statement can be accessed via the following link:

 https://www.robeco.com/docm/docu-robeco-principal-adverse-impact-statement.pdf
- o Robeco's Good Governance test can be accessed via the following link: https://www.robeco.com/docm/docu-robeco-good-governance-policy.pdf

January 2023 982 / 1075

o) RobecoSAM QI Global SDG & Climate Multi-Factor Credits

Pre-contractual disclosure for the financial products referred to in Article 9, paragraphs 1 to 4a, of Regulation (EU) 2019/2088 and Article 5, first paragraph, of Regulation (EU) 2020/852

Product name: RobecoSAM QI Global SDG & Climate Multi-Factor Credits

Legal entity identifier: #N/A

Sustainable investment objective

Does this financial product have a sustainable investment objective?							
•• X Yes	• No						
It will make a minimum of sustainable investments with an environmental objective: 0% in economic activities that qualify as environmentally sustainable under the EU Taxonomy in economic activities that do not qualify as environmentally sustainable under the EU Taxonomy	It promotes Environmental/Social (E/S) characteristics and while it does not have as its objective a sustainable investment, it will have a minimum proportion of% of sustainable investments with an environmental objective in economic activities that qualify as environmentally sustainable under the EU Taxonomy with an environmental objective in economic activities that do not qualify as environmentally sustainable under the EU Taxonomy with a social objective						
It will make a minimum of sustainable investments with a social objective: 0%	It promotes E/S characteristics, but will not make any sustainable investments						

What is the sustainable investment objective of this financial product?

The Sub-fund advances the United Nation's Sustainable Development Goals (SDGs) and The Sub-fund contributes to keeping the maximum global temperature rise well-below 2°C by reducing the carbon footprint of its global credits portfolio. The Sub-fund has a carbon-reduction objective and uses the Solactive Paris Aligned Global Corporate Index to monitor the carbon profile of the Sub-fund. A part of the investments made by the Sub-fund contribute to the environmental objective of Climate

Mitigation under the EU Taxonomy regulation.

What sustainability indicators are used to measure the attainment of the sustainability indicators are used to measure the attainment of the sustainability indicators are used to measure the attainment of the sustainability indicators are used to measure the attainment of the sustainability indicators are used to measure the attainment of the sustainability indicators are used to measure the attainment of the sustainability indicators are used to measure the attainment of the sustainability indicators are used to measure the attainment of the sustainability indicators are used to measure the attainment of the sustainability indicators are used to measure the attainment of the sustainability indicators are used to measure the attainment of the sustainability indicators are used to measure the attainment of the sustainability indicators are used to measure the attainment of the sustainability indicators are used to measure the attainment of the sustainability indicators are used to measure the attainment of the sustainability indicators are used to measure the attainment of the sustainability indicators are used to measure the attainment of the sustainability indicators are used to measure the attainment of the sustainability indicators are used to measure the attainment of the sustainability indicators are used to measure the attainment of the sustainability indicators are used to measure the attainment of the sustainability indicators are used to be attained to the sustainability indicators are used to be attained to the sustainability indicators are used to be attained to the sustainability indicators are used to be attained to the sustainability indicators are used to be attained to the sustainability indicators are used to be attained to the sustainability indicators are used to be attained to the sustainability indicators are used to be attained to the sustainability indicators are used to be attained t

What sustainability indicators are used to measure the attainment of the sustainable investment objective of this financial product?

The Sub-fund has the following sustainability indicators:

- 1. The Sub-fund's weighted carbon footprint score compared to the Paris Aligned Benchmark.
- 2. The Sub-fund's weighted environmental footprint score compared to the Paris Aligned Benchmark.
- 3. The % of investments in securities that are on Robeco's Exclusion list as result of the application of Robeco's Exclusion policy.
- 4. The % of holdings that are in violation of the ILO standards, UNGPs, UNGC or OECD Guidelines for Multinational Enterprises.

Sustainable investment means an investment in an economic activity that contributes to an environmental or social objective, provided that the investment does not significantly harm any environmental or social objective and that the investee companies follow good governance practices.

The EU Taxonomy is a classification system laid down in Regulation (EU) 2020/852, establishing a list of environmentally sustainable economic activities.

That Regulation does not include a list of socially sustainable economic activities. Sustainable investments with an environmental objective might be aligned with the Taxonomy or not.

Sustainability indicators measure how the sustainable objectives of this financial product are attained.

January 2023 983 / 1075

- 5. The proportion of companies that hold a high or medium negative SDG score (-3 or -2) based on the internally developed SDG Framework.
- The Sub-fund's weighted average ESG score compared to the Paris Aligned Benchmark.

How do sustainable investments not cause significant harm to any environmental or social sustainable investment objective?

The sustainable investments do no significant harm to any environmental or social sustainable investment objective by considering a principal adverse impact and aligning with the OECD Guidelines for Multinational Enterprises and the UN Guiding Principles on Business and Human Rights. In addition, sustainable investments made through the Paris Aligned Benchmark follow eligibility requirements as per Article 12 of the EU regulation EU Paris-aligned Benchmarks and sustainability-related disclosures for benchmarks and follows Robeco's Exclusion policy. In accordance with Robeco's SDG framework, any off benchmark investments are only considered by the Sub-fund when they have a positive contribution to the UN SDGs and therefore not cause significant harm to any environmental or social sustainable investment objective.

— How have the indicators for adverse impacts on sustainability factors been taken into account?

Sustainable investments can be constituents of Paris-Aligned Benchmark. The benchmark methodology directly assesses the following PAI indicators:

- Table 1, PAI 2 (Carbon Footprint)
- Table 1, PAI 4 (Exposure to companies in the fossil fuel sector)
- Table 1, PAI 10 (Violations of the UN Global Compact principles and Organisation for Economic Cooperation and Development (OECD) Guidelines for Multinational Enterprises)
- Table 1, PAI 14 (Exposure to controversial weapons)

Post-investment, the Sub-fund assesses the performance on all mandatory PAI indicators on a regular basis.

Sustainable investments that are not constituents of Paris-Aligned Benchmark, should all have a positive score on Robeco's SDG Framework. Robeco's SDG Framework assesses the contribution of companies to the Sustainable Development Goals (SDGs). Many PAI indicators are either directly or indirectly included in the SDG Framework to determine whether a company has significant impacts on the SDGs related to the PAI indicators.

How are the sustainable investments aligned with the OECD Guidelines for Multinational Enterprises and the UN Guiding Principles on Business and Human Rights?

The sustainable investments are aligned with the OECD Guidelines for Multinational Enterprises and the UN Guiding Principles on Business and Human Rights via Robeco's Exclusion Policy, Robeco's SDG Framework, and the methodology of the benchmark provider.

Does this financial product consider principal adverse impacts on sustainability factors?

×

Yes

The Sub-fund considers principal adverse impacts on sustainability factors as referred to in Annex 1 of the SFDR Delegated Act.

Pre-investment, the following principal adverse impacts on sustainability factors are considered:

- o Via the applied normative and activity-based exclusions, the following PAIs are considered:
- Exposure to companies active in the fossil fuel sector (PAI 4, Table 1)
- Violations of the UN Global Compact Principles and Organisation for Economic Cooperation and Development (OECD) Guidelines for Multinational Enterprises (PAI 10, Table 1)
- Activities negatively affecting biodiversity-sensitive areas (PAI 7, Table 1). The consideration of this PAI is currently restricted to applying exclusions to palm oil producing companies and for any breaches to the UNGC, UNGP and OECD Guidelines for Multinational Enterprises in relation to biodiversity.

Principal adverse impacts are the most significant negative impacts of investment decisions on sustainability factors relating to environmental, social and employee matters, respect for human rights, anticorruption and antibribery matters.

January 2023 984 / 1075

- Exposure to controversial weapons (anti-personnel mines, cluster munitions, chemical weapons (PAI 14, Table 1)
- o Via the environmental footprint performance targets of the Sub-Fund, the following PAIs are considered:
- Carbon footprint (PAI 2, Table 1), via the Paris-Aligned Benchmark
- Water and waste indicators (PAI 8-9, Table 1). Robeco will use on water and waste footprint until data quality and coverage of the PAIs will improve.

Post-investment, the following principal adverse impacts on sustainability factors are taken into account:

- o Via Robeco's entity engagement program, the following PAIs are considered:
- All indicators related to Climate and other environment-related indicators (PAI 1-9, Table 1)
- Violations of the UN Global Compact Principles and Organisation for Economic Cooperation and Development (OECD) Guidelines for Multinational Enterprises (PAI 10, Table 1)
- Activities negatively affecting biodiversity sensitive areas (PAI 7, Table 1). The consideration of this
 PAI is currently restricted to applying exclusions to palm oil producing companies and for any
 breaches to the UNGC, UNGP and OECD Guidelines for Multinational Enterprises in relation to
 biodiversity.
- In addition, based on a yearly review of Robeco's performance on all mandatory and selected voluntary indicators, holdings of the Sub-fund that cause adverse impact might be selected for engagement.

More information is available via Robeco's Principal Adverse Impact Statement, published on Robeco's website. The Sub-fund will periodically report how it has considered the principal adverse impacts of its investments in the Company's annual report, which will be made available each year on or before 30 April at the Sub-fund page highlighted in final section of this document.

No



What investment strategy does this financial product follow?

RobecoSAM QI Global SDG & Climate Multi-Factor Credits is an actively managed fund that invests systematically in predominantly investment grade bonds of companies that advance the United Nations Sustainable Development Goals (SDGs) and contribute to maintaining the global temperature rise below 2°C. The selection of these bonds is based on a quantitative model as described in the Investment policy strategy paragraph in Appendix I of this Prospectus. The Sub-fund focuses on offering exposure to a number of quantitative strategies in a diversified way, such as, but not limited to, a strategy focusing on bonds with (Low volatility); on bonds with an attractive valuation (Value) and a strategy focusing on bonds of companies with a medium term attractive performance trend (Momentum). The strategy integrates sustainability indicators on a continuous basis as part of the bond selection process. Amongst others, the Sub-fund applies norms-based and activity-based exclusions, Robeco's good governance policy and considers Principal Adverse Impacts in the investment process. In case of a rebalancing of the portfolio, the portfolio may temporarily, but no longer than 72 hours, deviate from its binding elements, with the exception of adherence to the exclusion policy that applies at all times.

What are the binding elements of the investment strategy used to select the investments to attain the sustainable investment objective?

The Sub-fund has the following binding elements:

- 1. The Sub-fund's weighted carbon footprint is better than that of the Paris Aligned Benchmark.
- 2. The Sub-fund's weighted water and waste footprint is better than that of the Paris Aligned Benchmark.
- 3. The Sub-fund fully complies with activity based exclusions with regards to products (including controversial weapons, tobacco, palm oil, and thermal coal, upstream oil and gas and electricity producers in line with Article 12 of the EU regulation Climate Transition Benchmarks, EU Parisaligned Benchmarks and sustainability-related disclosures for benchmarks) as applicable. In addition, the Sub-fund's portfolio complies with Robeco's Exclusion Policy (https://www.robeco.com/docm/docu-exclusion-policy.pdf), that is based on exclusion criteria

The investment strategy guides investment decisions based on factors such as investment objectives and risk tolerance.

January 2023 985 / 1075

with regards to products and business practices that Robeco believes are detrimental to society and incompatible with sustainable investment strategies. This means that the Sub-fund has 0% exposure to excluded securities, taking into account a grace period. Information with regards to the effects of the exclusions on the Sub-fund's universe can be found at https://www.robeco.com/docm/docu-exclusion-list.pdf

- 4. The Sub-fund avoids investment in companies that are in breach of the ILO standards, UNGPs, UNGC or OECD Guidelines for Multinational Enterprises. Companies that breach the international norms will be excluded from the investment universe.
- 5. The Sub-fund excludes all high or medium negative SDG scores (-3 or -2).
- 6. The Sub-fund's weighted average ESG score is better than that of the Paris Aligned Benchmark.

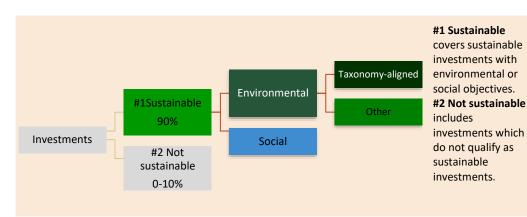
What is the policy to assess good governance practices of the investee companies?

Robeco has a Good Governance policy to assess governance practices of companies. The policy describes how Robeco determines if and when a company does not follow good governance practices and is therefore excluded from the initial investment universe for Article 8 and 9 products. Robeco's Good Governance policy applies to the Sub-fund and tests on a set of governance criteria that reflect widely recognized industry-established norms and include topics as employee relations, management structure, tax compliance and remuneration. A link to the good governance test is made available in the final section of this document.



What is the asset allocation and the minimum share of sustainable investments?

The Sub-Fund plans to make a minimum of 90% sustainable investments, measured either by holdings that are part of the Paris Aligned Benchmark or holdings that have a positive score via Robeco's SDG Framework. The Sub-fund plans to make a minimum of 0% of sustainable investments with an environmental objective by investing in constituents of the Paris Aligned Benchmark. In addition, the Sub-fund plans to make a minimum of 0% of sustainable investments with a social objective. The investments in the category non-sustainable, estimated between 0-10%, are mostly in cash and cash equivalents. The planned asset allocation is monitored continuously, and evaluated on a yearly basis.



How does the use of derivatives attain the sustainable investment objective?

The Sub-fund does not make use of derivatives to attain the sustainable objective promoted by the financial product. The Sub-fund may make use of derivatives for hedging as well as liquidity management. This includes the usage of derivatives to manage currency and duration exposures in a cost-effective manner. To that purpose exchange traded and over-the-counter derivatives linked to sovereign bonds (treasuries), interest rates, swap rates and currencies are permitted. Derivatives linked to corporate exposure are not allowed.

In case the Sub-fund uses derivatives, the underlying shall comply with the investment policy. Where relevant, minimum environmental or social safeguards are taken into account.

Asset allocation describes the share of investments in specific assets.

Taxonomy-aligned activities are expressed as a share of:

- turnover
 reflecting the
 share of revenue
 from green
 activities of
 investee
 companies
- expenditure
 (CapEx) showing the green investments made by investee companies, e.g. for a transition to a green economy.

operational expenditure (OpEx) reflecting green operational activities of investee companies.

January 2023 986 / 1075

Enabling activities directly enable other activities to make a substantial contribution to an environmental objective. **Transitional** activities are activities for which low-carbon alternatives are not yet available ad among others have greenhouse gas emission levels corresponding to the best performance.







To what minimum extent are sustainable investments with an environmental objective aligned with the EU Taxonomy?

The Sub-fund intends to contribute to the climate change mitigation objective under the EU Taxonomy. The Sub-fund commits to a minimum share of 0% of Taxonomy-aligned activities. The Sub-fund intends to increase the minimum share of Taxonomy aligned activities for the Sub-fund once data availability in relation to the EU Taxonomy improves and stabilises.

The Sub-fund will report on Taxonomy-aligned investment in the periodic disclosures. In the future, once data-availability in relation to the EU Taxonomy will improve, Robeco might consider setting a target based on turnover or CAPEX. Robeco currently relies on third-party data in relation to the EU Taxonomy, including data in relation to companies that do not disclose on the EU Taxonomy alignment of their activities. EU Taxonomy-alignment data is not yet subject to a review by third parties. The Sub-fund only makes investments in equity and therefore it does not have sovereign exposures. The expected level of alignment with and without sovereign bonds is the same.

The two graphs below show in green the minimum percentage of investments that are aligned with the EU Taxonomy. As there is no appropriate methodology to determine the taxonomy-alignment of sovereign bonds*, the first graph shows the Taxonomy alignment in relation to all the investments of the financial product including sovereign bonds, while the second graph shows the Taxonomy alignment only in relation to the investments of the financial product other than sovereign bonds.





*For the purpose of these graphs, 'sovereign bonds' consist of all sovereign exposures

What is the minimum share of investments in transitional and enabling activities?

0%.



What is the minimum share of sustainable investments with an environmental objective that are not aligned with the EU Taxonomy?

The Sub-fund makes sustainable investments with environmental objectives that do not qualify as Taxonomy-aligned. The environmental objectives of the Sub-fund are attained by investing in companies with a low carbon footprint, in line with a low carbon scenario stipulated by the benchmark methodology. However, some of these companies with a low carbon footprint may not be exposed to activities that are eligible under the EU Taxonomy.

In addition, the Sub-fund intends to make sustainable investments off-benchmark, measured as positive scores via Robeco's SDG Framework. Among those could be investments with environmental objectives that do not qualify as Taxonomy-aligned. The environmental objectives of the Sub-fund are attained by investing in companies that score positively on SDG 12 (Responsible consumption and production), SDG 13 (Climate action), SDG 14 (Life below water), and SDG 15 (Life on land) in Robeco's SDG Framework.

While the sum of sustainable investments with an environmental objective and socially sustainable investments always adds up to the Sub-fund's minimum proportion of 90% sustainable investments,

January 2023 987 / 1075

we do not commit to a minimum share of sustainable investments with an environmental objective because the Sub-fund's investment strategy does not have a sole environmental investment objective. Therefore, the minimum share of sustainable investments with an environmental objective is 0%.



What is the minimum share of sustainable investments with a social objective?

The Sub-fund intends to make sustainable investments, measured either by holdings that are part of the Paris Aligned Index or holdings that have a positive score via Robeco's SDG Framework. Among those could be investments with social objectives. The social objectives of the Sub-fund are attained by investing in companies that score positively on SDG 1 (No poverty), SDG 2 (Zero hunger), SDG 3 (Good health and well-being), SDG 4 (Quality education), SDG 5 (Gender equality), SDG 6 (Clear water and sanitation), SDG 7 (Affordable and clean energy), SDG 8 (Decent work and economic growth), SDG 9 (Industry, innovation and infrastructure), SDG 10 (Reduced inequalities), SDG 11 (Sustainable cities and communities), SDG 16 (Peace, justice and strong institutions) and SDG 17 (Partnerships for the goals), in Robeco's SDG Framework.

While the sum of socially sustainable investments and sustainable investments with an environmental objective always adds up to the Sub-fund's minimum proportion of 90% sustainable investments, we do not commit to a minimum share of socially sustainable investments because the Sub-fund's investment strategy does not have a specific socially sustainable investment objective. Therefore, the minimum share of socially sustainable investments is 0%.



What investments are included under "#2 Not sustainable", what is their purpose and are there any minimum environmental or social safeguards?

The type of instruments included under "#2 Not Sustainable" and their purpose are outlined in Annex I of this Prospectus under the header 'Financial instruments and investment restrictions'. Amongst others, the use of cash, cash equivalents and derivatives is included under "#2 Not Sustainable". The Sub-fund may make use of derivatives for hedging and liquidity management. This includes the usage of derivatives to manage currency and duration exposures in a cost-effective manner (in line with the investment policy). Where relevant, minimum environmental or social safeguards apply to the underlying securities.



Is a specific index designated as a reference benchmark to meet the sustainable investment objective?

Yes, the Sub-fund follows the Solactive Paris Aligned Global Corporate Index as a reference index to meet the carbon footprint reduction objective of the Sub-fund and thereby keeping the maximum global temperature rise well-below 2°C.

How does the reference benchmark take into account sustainability factors in a way that is continuously aligned with the sustainable investment objective?

The reference index is aligned with the carbon reduction objective of the Sub-fund by applying a methodology with clearly defined rules for evaluating securities on their carbon footprint. The methodology of the reference index is designed in accordance with the requirements of point (d) of Article 13 (1) of the Benchmark Regulation and of the Commission Delegated Regulation (EU) 2020/1817. This means that amongst others, the reference index complies with those criteria set out in Article 12 of the EU Climate Transition Benchmarks, EU Paris-aligned Benchmarks and sustainability-related disclosures for benchmarks. The Sub-fund also applies the aforementioned exclusion criteria, and the Sub-fund's weighted carbon footprint score is always better than the Solactive Paris Aligned Global Corporate Index.

How is the alignment of the investment strategy with the methodology of the index ensured on a continuous basis?

Reference benchmarks are indexes to measure whether the financial product attains the sustainable investment objective.

January 2023 988 / 1075



The methodology of the reference index follows rebalancing rules on a monthly basis which ensures alignment with the investment strategy and objective of the Sub-fund. The data used is sourced externally from Institutional Shareholder Services Inc.

How does the designated index differ from a relevant broad market index?

The benchmark differs from a broad general market index in that the latter does not take into account in its methodology any criteria for alignment with the Paris Agreement on greenhouse gas emission reduction and related exclusions.

Where can the methodology used for the calculation of the designated index be found?

The index methodology can be found on the relevant webpages by the index provider: https://www.solactive.com/indices/



Where can I find more product specific information online?

- More product-specific information can be found on the website: https://www.robeco.com/en/funds/
- Robeco's PAI Statement can be accessed via the following link: https://www.robeco.com/docm/docu-robeco-principal-adverse-impact-statement.pdf
- o Robeco's Good Governance test can be accessed via the following link: https://www.robeco.com/docm/docu-robeco-good-governance-policy.pdf

January 2023 989 / 1075

Sustainable investment means an investment in an

economic activity

social objective, provided that the investment does not significantly harm any environmental or social objective and that the investee companies

follow good governance practices.

The **EU Taxonomy** is a classification system laid down in Regulation (EU) 2020/852,

establishing a list of environmentally sustainable

economic activities. That Regulation does not lay down a list of socially sustainable economic activities.

investments with an environmental objective might be aligned with the Taxonomy or not.

Sustainable

that contributes to an environmental or

p) Robeco Sustainable Emerging Credits

Pre-contractual disclosure for the financial products referred to in Article 8, paragraphs 1, 2 and 2a, of Regulation (EU) 2019/2088 and Article 6, first paragraph, of Regulation (EU) 2020/852

Product name: Robeco Sustainable Emerging Credits Legal entity identifier: 5493008QKCFCW6Q0H681

Environmental and/or social characteristics

Does this financial product have a sustainable investment objective?					
Yes	• No				
It will make a minimum of sustainable investments with an environmental objective:% in economic activities that qualify as environmentally sustainable under the EU Taxonomy in economic activities that do not qualify as environmentally sustainable under the EU Taxonomy	 It promotes Environmental/Social (E/S) characteristics and while it does not have as its objective a sustainable investment, it will have a minimum proportion of 70% of sustainable investments with an environmental objective in economic activities that qualify as environmentally sustainable under the EU Taxonomy with an environmental objective in economic activities that do not qualify as environmentally sustainable under the EU Taxonomy with a social objective 				
It will make a minimum of sustainable investments with a social objective:%	It promotes E/S characteristics, but will not make any sustainable investments				

Sustainability indicators measure how the environmental or social characteristics promoted by the financial product are attained.

What environmental and/or social characteristics are promoted by this financial product?

The Sub-fund has the following E/S characteristics:

- 1. The Sub-fund promotes investment in a portfolio that contributes to the Sustainable Development Goals (SDGs).
- 2. The Sub-fund promotes investment in a portfolio that avoid significant harm to the Sustainable Development Goals (SDGs).
- 3. The Sub-fund promotes adherence to and conducting business activities in accordance with the United Nations Universal Declaration of Human Rights, the International Labor Organization's (ILO) labor standards, the United Nations Guiding Principles for Business and Human Rights (UNGPs), the United Nations Global Compact (UNGC) and the OECD Guidelines for Multinational Enterprises.

January 2023 990 / 1075

- 4. The Sub-fund promotes certain minimum environmental and social safeguards through applying exclusion criteria with regards to products and business practices that Robeco believes are detrimental to society and incompatible with sustainable investment strategies.
- 5. The Sub-fund limits investing in companies with an elevated sustainability risk based on ESG risk scores whereas all such investments require separate approval of a dedicated committee that oversees that all investments are substantiated and eligible based on a fundamental review on the sustainability risk.
- 6. The Sub-fund promotes investment in green, social, sustainable and/or sustainability-linked bonds used to finance environmental and social projects.

There is no reference benchmark designated for the purpose of attaining the environmental or social characteristics promoted by the Sub-fund.

What sustainability indicators are used to measure the attainment of each of the environmental or social characteristics promoted by this financial product?

The Sub-fund has the following sustainability indicators:

- 1. The proportion of companies that hold a positive or neutral SDG score and the Sub-fund's average company SDG score.
- 2. The proportion of companies that hold a high or medium negative SDG score (-3 or -2) based on the internally developed SDG Framework.
- 3. The number of companies that are in violation of the UNGPs or OECD Guidelines for Multinational Enterprises.
- 4. The % of investments in securities that are on Robeco's Exclusion list as result of the application of Robeco's Exclusion policy.
- 5. The % of holdings with an elevated sustainability risk profile.
- 6. The % of the Sub-fund invested in green, social, sustainable and/or sustainability-linked bonds.
 - What are the objectives of the sustainable investments that the financial product partially intends to make and how does the sustainable investment contribute to such objectives?

The sustainable investments aim to contribute to the UN Sustainable Development Goals, that have both social and environmental objectives. Robeco uses its proprietary SDG Framework and related SDG scores to determine which issuers constitute a sustainable investment as referred to in art 2(17) SFDR. Positive SDG scores (+1, +2, +3) are regarded as sustainable investments.

How do the sustainable investments that the financial product partially intends to make, not cause significant harm to any environmental or social sustainable investment objective?

The sustainable investments do no significant harm to any environmental or social sustainable investment objective by considering a principal adverse impact and aligning with the OECD Guidelines for Multinational Enterprises and the UN Guiding Principles on Business and Human Rights. In addition, sustainable investments score positively on Robeco's SDG Framework, and therefore do not cause significant harm.

How have the indicators for adverse impacts on sustainability factors been taken into account?

A detailed description of the incorporation of principal adverse impacts is available via Robeco's Principal Adverse Impact Statement published on the Robeco website. In this statement, Robeco sets out its approach to identifying and prioritizing principal adverse impact, and how principal adverse impacts are considered as part of Robeco's investment due diligence process and procedures relating to research and analysis, exclusions and restrictions and/or voting and engagement. For sustainable investments, the PAI indicators have been taken into account by ensuring that the investments do no significant harm to any environmental or social objective. For this purpose, many PAI indicators are either

January 2023 991 / 1075

directly or indirectly included in Robeco's SDG Framework to determine whether a company has significant impacts on the SDGs related to the PAI indicators.

How are the sustainable investments aligned with the OECD Guidelines for Multinational Enterprises and the UN Guiding Principles on Business and Human Rights? Details:

The sustainable investments are aligned with the OECD Guidelines for Multinational Enterprises and the UN Guiding Principles on Business and Human Rights via both Robeco's Exclusion Policy and Robeco's SDG Framework.

Robeco's Exclusion Policy includes an explanation of how Robeco acts in accordance with the International Labor Organization (ILO) standards, United Nations Guiding Principles (UNGPs), United Nations Global Compact (UNGC) Principles and the Organization for Economic Co-operation and Development (OECD) Guidelines for Multinational Enterprises and is guided by these international treaties to assess the behavior of companies. Robeco continuously screens its investments for breaches of these principles. In case of a breach, the company will be excluded or engaged with, and is not considered a sustainable investment. Robeco's SDG Framework screens for breaches on these principles in the final step of the framework. In this step, Robeco checks whether the company concerned has been involved in any controversies. Involvement in any controversy will result in a negative SDG score for the company, meaning it is not a sustainable investment.

The EU Taxonomy sets out a "do not significant harm" principle by which Taxonomy-aligned investments should not significantly harm EU Taxonomy objectives and is accompanied by specific EU criteria.

The "do no significant harm" principle applies only to those investments underlying the financial product that take into account the EU criteria for environmentally sustainable economic activities. The investments underlying the remaining portion of this financial product do not take into account the EU criteria for environmentally sustainable economic activities.

Any other sustainable investments must also not significantly harm any environmental or social objectives.



Does this financial product consider principal adverse impacts on sustainability factors?

The Sub-fund considers principal adverse impacts on sustainability factors as referred to in Annex I of the SFDR Delegated Act.

Pre-investment, Robeco's SDG Framework assesses companies' positive and negative contributions to the Sustainable Development Goals (SDGs). Robeco's SDG Framework directly and/or indirectly screens companies on many of the topics considered by the PAI indicators.

Post-investment, the following principal adverse impacts on sustainability factors are taken into account:

- o Via Robeco's entity engagement program, the following PAIs are considered:
- All indicators related to Climate and other environment-related indicators (PAI 1-9, Table 1)
- Violations of the UN Global Compact Principles and Organisation for Economic Cooperation and Development (OECD) Guidelines for Multinational Enterprises (PAI 10, Table 1). On an ongoing basis, the investment universe is scanned for controversial behavior in relation to the aforementioned principles and guidelines.
- In addition, based on a yearly review of Robeco's performance on all mandatory and selected voluntary indicators, holdings of the Sub-fund that cause adverse impact might be selected for engagement.

More information is available via Robeco's Principal Adverse Impact Statement, published on Robeco's website. The Sub-fund will periodically report how it has considered the principal adverse impacts of its

Principal adverse impacts are the most significant negative impacts of investment decisions on sustainability factors relating to environmental, social and employee matters, respect for human rights, anticorruption and antibribery matters.

January 2023 992 / 1075

investments in the Company's annual report, which will be made available each year on or before 30 April at the Sub-fund page highlighted in final section of this document.

No



What investment strategy does this financial product follow?

Robeco Sustainable Emerging Credits is an actively managed fund that invests in corporate bonds in emerging markets. The selection of these bonds is based on fundamental analysis as described in the Investment policy strategy paragraph in Appendix I of this Prospectus. The strategy integrates sustainability indicators on a continuous basis as part of the bond selection process. Amongst others, the Sub-fund applies norms-based, activity-based and regional exclusions, Robeco's good governance policy and considers Principal Adverse Impacts in the investment process.

What are the binding elements of the investment strategy used to select the investments to attain each of the environmental or social characteristics promoted by this financial product?

The Sub-fund has the following binding elements:

- 1. For corporate bond investments, at least 80% of the Sub-fund is invested in companies with a positive or neutral SDG score. No more than 20% can be invested in a holding with a low-negative score. The average company SDG score of the Sub-fund is greater than zero.
- 2. For corporate bond investments, the Sub-fund excludes all high or medium negative SDG scores (- 3 or -2).
- 3. The Sub-fund avoids investment in companies that are in breach of the ILO standards, UNGPs, UNGC or OECD Guidelines for Multinational Enterprises. Companies that breach these international norms will be excluded from the investment universe.
- 4. The Sub-fund's portfolio complies Robeco's Exclusion with Policy (https://www.robeco.com/docm/docu-exclusion-policy.pdf), that is based on exclusion criteria with regards to products and business practices that Robeco believes are detrimental to society and incompatible with sustainable investment strategies. This means that the Sub-fund has 0% exposure to excluded securities, taking into account a grace period. Information with regards to the effects of the exclusions on the Sub-fund's universe can be https://www.robeco.com/docm/docu-exclusion-list.pdf
- Investments with an elevated sustainability risk are defined by Robeco as companies with an ESG Risk Rating of 40 and higher. The Sub-fund is limited to a maximum exposure of 5% to investments with an elevated sustainability risk, based on the market weight in the portfolio taking into account regional differences and benchmark. Each investment with an ESG Risk rating of higher than 40 requires separate approval by a dedicated committee of SI specialists, compliance and risk management that oversees the bottom-up sustainability analysis.
- 6. The Sub-fund invests a minimum of 5% in green, social, sustainable, and/or sustainability-linked bonds.
 - What is the committed minimum rate to reduce the scope of the investments considered prior to the application of that investment strategy?

The Sub-Fund does not commit to a minimum rate to reduce the scope of investments prior to the application of the investment strategy.

What is the policy to assess good governance practices of the investee companies?

Robeco has a Good Governance policy to assess governance practices of companies. The policy describes how Robeco determines if and when a company does not follow good governance practices and is therefore excluded from the initial investment universe for Article 8 and 9 products. Robeco's Good Governance policy applies to the Sub-fund and tests on a set of governance criteria that reflect widely recognized industry- established norms and include topics as employee relations, management structure,

The investment strategy guides investment decisions based on factors such as investment objectives and risk tolerance.

Good governance practices include sound management structures, employee relations, remuneration of staff and tax compliance.

January 2023 993 / 1075

tax compliance and remuneration. A link to the good governance test is made available in the final section of this document.



Asset allocation describes the share of investments in specific assets.

Taxonomy-aligned activities are expressed as a share of:

- turnover
 reflecting the
 share of revenue
 from green
 activities of
 investee
 companies
- expenditure
 (CapEx) showing
 the green
 investments made
 by investee
 companies, e.g. for
 a transition to a
 green economy.
- operational expenditure (OpEx) reflecting green operational activities of

Enabling activities directly enable other activities to make a substantial contribution to an environmental objective.

Transitional activities are activities for which low-carbon alternatives are not yet available and among others have greenhouse gas emission levels corresponding to the best performance.

What is the asset allocation planned for this financial product?

At least 90% of the investments are aligned with the E/S characteristics of the Sub-fund. The Sub-fund plans to make a minimum of 70% sustainable investments, measured by positive scores via Robeco's SDG Framework. The investments in the category Other, estimated between 0-10%, are mostly in cash and cash equivalents. The planned asset allocation is monitored continuously, and evaluated on a yearly basis.



#1 Aligned with E/S characteristics includes the investments of the financial product used to attain the environmental or social characteristics promoted by the financial product.

#20ther includes the remaining investments of the financial product which are neither aligned with the environmental or social characteristics, nor are qualified as sustainable investments.

The category **#1 Aligned with E/S characteristics** covers:

- The sub-category **#1A Sustainable** covers sustainable investments with environmental or social objectives.
- The sub-category **#1B Other E/S characteristics** covers investments aligned with the environmental or social characteristics that do not qualify as sustainable investments.

How does the use of derivatives attain the environmental or social characteristics promoted by the financial product?

The Sub-fund does not make use of derivatives to attain the environmental or social characteristics promoted by the financial product. The Sub-fund may make use of derivatives for both hedging, liquidity and efficient portfolio management as well as investment purposes in the global fixed income, money market, interest rates and currency markets. In case the Sub-fund uses derivatives, the underlying shall comply with the investment policy of the Sub-fund. Where relevant, minimum environmental or social safeguards are taken into account.




To what minimum extent are sustainable investments with an environmental objective aligned with the EU Taxonomy?


0%. The Sub-fund intends to contribute to all 6 environmental objectives under the EU Taxonomy via the investments in green bonds. The Sub-fund commits to a minimum share of 0% of Taxonomy-aligned activities. The Sub-fund intends to increase the minimum share of Taxonomy aligned activities for the Sub-fund, based on use of proceeds, once data availability in relation to the EU Taxonomy for green bonds improves and stabilises.

The Sub-fund will report on Taxonomy-aligned investment in the periodic disclosures. For investments in corporate bonds, the Sub-fund will report on turnover. Given the lack of data on the EU Taxonomy for green bonds in the market, Robeco relies on internal analysis for the time being. EU Taxonomy-alignment data is not yet subject to a review by third parties. The expected level of alignment with and without sovereign bonds is the same.

January 2023 994 / 1075

The two graphs below show in green the minimum percentage of investments that are aligned with the EU Taxonomy. As there is no appropriate methodology to determine the Taxonomy-alignment of sovereign bonds*, the first graph shows the Taxonomy alignment in relation to all the investments of the financial product including sovereign bonds, while the second graph shows the Taxonomy alignment only in relation to the investments of the financial product other than sovereign bonds.





- * For the purpose of these graphs, 'sovereign bonds' consist of all sovereign exposures
- What is the minimum share of investments in transitional and enabling activities?
 0%



What is the minimum share of sustainable investments with an environmental objective that are not aligned with the EU Taxonomy?

Green bonds may invest (part of) their use of proceeds in economic activities that do not qualify as environmentally sustainable under the EU Taxonomy. In addition, the Sub-fund intends to make sustainable investments measured as positive scores via Robeco's SDG Framework. Among those could be investments with environmental objectives that do not qualify as Taxonomy-aligned. The environmental objectives of the Sub-fund are attained by investing in companies that score positively on SDG 12 (Responsible consumption and production), SDG 13 (Climate action), SDG 14 (Life below water), and SDG 15 (Life on land) in Robeco's SDG Framework.

While the sum of sustainable investments with an environmental objective and socially sustainable investments always adds up to the Sub-fund's minimum proportion of 50% sustainable investments, we do not commit to a minimum share of sustainable investments with an environmental objective because the Sub-fund's investment strategy does not have a specific environmental investment objective. Therefore, the minimum share of sustainable investments with an environmental objective is 0%.



What is the minimum share of socially sustainable investments?

Social, sustainable or sustainability-linked bonds may invest (part of) their use of proceeds in economic activities that contribute to a social objective.

In addition, the Sub-fund intends to make sustainable investments, measured as positive scores via Robeco's SDG Framework. Among those could be investments with social objectives. The social objectives of the Sub-fund are attained by investing in companies that score positively on SDG 1 (No poverty), SDG 2 (Zero hunger), SDG 3 (Good health and well-being), SDG 4 (Quality education), SDG 5 (Gender equality), SDG 6 (Clear water and sanitation), SDG 7 (Affordable and clean energy), SDG 8 (Decent work and economic growth), SDG 9 (Industry, innovation and infrastructure), SDG 10 (Reduced inequalities), SDG 11 (Sustainable cities and communities), SDG 16 (Peace, justice and strong institutions) and SDG 17 (Partnerships for the goals), in Robeco's SDG Framework.

While the sum of socially sustainable investments and sustainable investments with an environmental objective always adds up to the Sub-fund's minimum proportion of 50% sustainable investments, we do not commit to a minimum share of socially sustainable investments because the Sub-fund's investment strategy does not have a specific socially sustainable investment objective. Therefore, the minimum share of socially sustainable investments is 0%.

are sustainable investments with an environmental objective that do not take into account the criteria for environmentally sustainable economic activities under the EU Taxonomy.

January 2023 995 / 1075



What investments are included under "#2 Other", what is their purpose and are there any minimum environmental or social safeguards?

The type of instruments included under "#2 Other" and their purpose are outlined in Annex I of this Prospectus under the header 'Financial instruments and investment restrictions'. Amongst others, the use of cash, cash equivalents and derivatives is included under "#2 Other". The Sub-fund may make use of derivatives for hedging, liquidity and efficient portfolio management as well as investment purposes (in line with the investment policy). Where relevant, minimum environmental or social safeguards apply to the underlying securities.



Is a specific index designated as a reference benchmark to determine whether this financial product is aligned with the environmental and/or social characteristics that it promotes?

Not applicable.

How is the reference benchmark continuously aligned with each of the environmental or social characteristics promoted by the financial product?

Not applicable.

How is the alignment of the investment strategy with the methodology of the index ensured on a continuous basis?

Not applicable.

- How does the designated index differ from a relevant broad market index?
- Not applicable.
- Where can the methodology used for the calculation of the designated index be found?

Not applicable.



Where can I find more product specific information online?

- More product-specific information can be found on the website: https://www.robeco.com/en/funds/
- Robeco's PAI Statement can be accessed via the following link: https://www.robeco.com/docm/docu-robeco-principal-adverse-impact-statement.pdf
- Robeco's Good Governance test can be accessed via the following link: https://www.robeco.com/docm/docu-robeco-good-governance-policy.pdf

benchmarks are indexes to measure whether the financial product attains the environmental or social characteristics that they promote.

Reference

January 2023 996 / 1075

Sustainable investment means an investment in an

economic activity

social objective, provided that the investment does not significantly harm any environmental or social objective and that the investee companies

follow good governance practices.

The **EU Taxonomy** is a classification system laid down in Regulation (EU) 2020/852,

establishing a list of environmentally sustainable

economic activities. That Regulation does not lay down a list of socially sustainable economic activities.

investments with an environmental objective might be aligned with the Taxonomy or not.

Sustainable

that contributes to an environmental or

g) Robeco Global Inflation Linked Bonds

Pre-contractual disclosure for the financial products referred to in Article 8, paragraphs 1, 2 and 2a, of Regulation (EU) 2019/2088 and Article 6, first paragraph, of Regulation (EU) 2020/852

Product name: Robeco Global Inflation Linked Bonds

Legal entity identifier: N/A

Environmental and/or social characteristics

Does this financial product have a sustainable investment objective?						
Yes	• No					
It will make a minimum of sustainable investments with an environmental objective:% in economic activities that qualify as environmentally sustainable under the EU Taxonomy in economic activities that do not qualify as environmentally sustainable under the EU Taxonomy	It promotes Environmental/Social (E/S) characteristics and while it does not have as its objective a sustainable investment, it will have a minimum proportion of 10% of sustainable investments with an environmental objective in economic activities that qualify as environmentally sustainable under the EU Taxonomy with an environmental objective in economic activities that do not qualify as environmentally sustainable under the EU Taxonomy with a social objective					
It will make a minimum of sustainable investments with a social objective:%	It promotes E/S characteristics, but will not make any sustainable investments					



indicators measure how the environmental or social characteristics promoted by the financial product are attained.

What environmental and/or social characteristics are promoted by this financial product?

The Sub-fund has the following general E/S characteristic:

1. The Sub-fund promotes investment in green, social, sustainable and/or sustainability-linked bonds used to finance environmental and social projects.

The Sub-fund has the following E/S characteristics for investments in corporate bonds (including government owned but not guaranteed):

2. The Sub-fund promotes certain minimum environmental and social safeguards through applying exclusion criteria with regards to products and business practices that Robeco believes are detrimental to society and incompatible with sustainable investment strategies. Robeco deems investing in

January 2023 997 / 1075



government bonds (federal or local) of countries where serious violations of human rights or a collapse of the governance structure take place as unsustainable. In addition, Robeco will follow applicable sanctions of the UN, EU or US to which it is subject and follows any mandatory (investment) restrictions deriving therefrom.

- 3. The Sub-fund limits investing in companies with an elevated sustainability risk based on ESG risk scores whereas all such investments require separate approval of a dedicated committee that oversees that all investments are substantiated and eligible based on a fundamental review on the sustainability risk.
- 4. The Sub-fund promotes adherence to and conducting business activities in accordance with the United Nations Universal Declaration of Human Rights, the International Labor Organization's (ILO) labor standards, the United Nations Guiding Principles for Business and Human Rights (UNGPs), the United Nations Global Compact (UNGC) and the OECD Guidelines for Multinational Enterprises, by scrutinizing companies that violate these principles.
- 5. The Sub-fund promotes investment in a portfolio that contributes to the UN Sustainable Development Goals.

The Sub-fund has the following E/S characteristics for investments in government and government related bonds (excluding government owned but not guaranteed):

- 6. The Sub-fund promotes certain minimum environmental and social safeguards through applying exclusion criteria with regards to products and business practices that Robeco believes are detrimental to society and incompatible with sustainable investment strategies. Robeco deems investing in government bonds (federal or local) of countries where serious violations of human rights or a collapse of the governance structure take place as unsustainable. In addition, Robeco will follow applicable sanctions of the UN, EU or US to which it is subject and follows any mandatory (investment) restrictions deriving therefrom.
- 7. The Sub-fund promotes investment in countries that perform well on the RobecoSAM Country Sustainability Ranking. The RobecoSAM Country Sustainability Ranking incorporates a wide range of ESG factors such as aging, corruption, social unrest, political risks and environmental risks.
- 8. The Sub-fund promotes investment in countries with policies and institutional frameworks to prevent and combat corruption.

What sustainability indicators are used to measure the attainment of each of the environmental or social characteristics promoted by this financial product?

1. The % of the Sub-fund invested in green, social, sustainable or sustainability-linked bonds.

The Sub-fund has the following sustainability indicators to measure the attainment of the E/S characteristics of the corporate bonds (including government owned but not guaranteed):

- 2. The % of investments in securities that are on Robeco's Exclusion list as result of the application of the Exclusion policy.
- 3. The % of holdings with an elevated sustainability risk profile.
- 4. The number of companies that are in violation of the ILO standards, UNGPs, UNGC or OECD Guidelines for Multinational Enterprises and therefore part of the Enhanced Engagement program.
- 5. The proportion of companies that hold a positive SDG score.

The Sub-fund has the following sustainability indicators to measure the attainment of the E/S characteristics of the government and government-related bonds (excluding government owned but not guaranteed):

- 6. The % of investments in securities that are on Robeco's Exclusion list as result of the application of the Exclusion policy.
- 7. The weighted average score on Robeco's Country Sustainability Ranking.
- 8. The % of investments excluded from the Worldwide Governance Indicators (WGI) Control of Corruption ranking.
 - What are the objectives of the sustainable investments that the financial product partially intends to make and how does the sustainable investment contribute to such objectives?

The portion of the sustainable investments are green, social, sustainable and sustainability-linked bonds, and therefore contribute to the environmental objectives under EU Taxonomy. The Subfund does not have an explicit goal for contribution to UN SDGs. If there are corporate investments

January 2023 998 / 1075

made then Robeco will use its proprietary SDG framework to examine which issuers make a positive contribution to the UN SDGs and which can be regarded as Sustainable investments as defined under Article 2(17) of SFDR. Positive SDG scores (+1, +2, +3) are regarded as sustainable investments.

How do the sustainable investments that the financial product partially intends to make, not cause significant harm to any environmental or social sustainable investment objective?

For sustainable investments that are either green, social, sustainable or sustainability-linked bonds, significant harm is avoided by the application of the Robeco's green, social, sustainable or sustainability-linked bond eligibility frameworks.

For corporate investments, Robeco's SDG Framework is considered for the analysis of sustainable investments determined by positive scores on this framework. Robeco's SDG Framework assesses the contribution of companies to the Sustainable Development Goals (SDGs). Many PAI indicators are either directly or indirectly included in the SDG Framework to determine whether a company has significant impacts on the SDGs related to the PAI indicators. A detailed description of the incorporation of principal adverse impacts is available via Robeco's Principal Adverse Impact Statement published on the Robeco website.

—— How have the indicators for adverse impacts on sustainability factors been taken into account?

For sustainable investments that are either green, social, sustainable or sustainability-linked bonds, significant harm is avoided by the application of the Robeco's green, social, sustainable or sustainability-linked bond eligibility framework.

Robeco's SDG Framework is considered for the analysis of sustainable investments determined by positive scores on this framework. Robeco's SDG Framework assesses the contribution of companies to the Sustainable Development Goals (SDGs). Many PAI indicators are either directly or indirectly included in the SDG Framework to determine whether a company has significant impacts on the SDGs related to the PAI indicators. A detailed description of the incorporation of Principal Adverse Impact is available via Robeco's Principal Adverse Impact Statement published on the Robeco website.

How are the sustainable investments aligned with the OECD Guidelines for Multinational Enterprises and the UN Guiding Principles on Business and Human Rights? Details:

The sustainable investments are aligned with the OECD Guidelines for Multinational Enterprises and the UN Guiding Principles on Business and Human Rights via Robeco's Exclusion Policy.

January 2023 999 / 1075

The EU Taxonomy sets out a "do not significant harm" principle by which Taxonomy-aligned investments should not significantly harm EU Taxonomy objectives and is accompanied by specific EU criteria.

The "do no significant harm" principle applies only to those investments underlying the financial product that take into account the EU criteria for environmentally sustainable economic activities. The investments underlying the remaining portion of this financial product do not take into account the EU criteria for environmentally sustainable economic activities.

Any other sustainable investments must also not significantly harm any environmental or social objectives.



Does this financial product consider principal adverse impacts on sustainability factors?



Yes, _____

The Sub-fund considers principal adverse impacts on sustainability factors as referred to in Annex I of the SFDR Delegated Act.

Pre-investment, the following principal adverse impacts on sustainability factors are considered:

- Via the applied normative and activity-based exclusions, the following PAIs are considered:
 - Exposure to companies active in the fossil fuel sector (PAI 4, Table 1)
 - Violations of the UN Global Compact Principles and Organisation for Economic Cooperation and Development (OECD) Guidelines for Multinational Enterprises (PAI 10, Table 1)
 - Activities negatively affecting biodiversity-sensitive areas (PAI 7, Table 1). The consideration of this PAI is currently restricted to applying exclusions to palm oil producing companies and for any breaches to the UNGC, UNGP and OECD Guidelines for Multinational Enterprises in relation to biodiversity.
 - Exposure to controversial weapons (anti-personnel mines, cluster munitions, chemical weapons (PAI 14, Table 1)
- Via the ESG integration process, as part of the investment due diligence policies and procedures, the following PAIs are considered:
- All indicators related to GHG emissions, as part of the required Climate Risk analysis (PAI 1-6, Table 1, PAI 4, Table 2)
- Water and waste indicators (PAI 7-9, Table 1)

Post-investment, the following principal adverse impacts on sustainability factors are taken into account via Robeco's entity engagement program:

- All indicators related to Climate and other environment-related indicators (PAI 1-9, Table 1)
- Violations of the UN Global Compact Principles and Organisation for Economic Cooperation and Development (OECD) Guidelines for Multinational Enterprises (PAI 10, Table 1). On an ongoing basis, the investment universe is scanned for controversial behavior in relation to the aforementioned principles and guidelines.
- In addition, based on a yearly review of Robeco's performance on all mandatory and selected voluntary indicators, holdings of the Sub-fund that cause adverse impact might be selected for engagement.

More information is available via Robeco's Principal Adverse Impact Statement, published on Robeco's website. The Sub-fund will periodically report how it has considered the principal adverse impacts of its investments in the Company's annual report, which will be made available each year on or before 30 April at the Sub-fund page highlighted in final section of this document.

No

Principal adverse impacts are the most significant negative impacts of investment decisions on sustainability factors relating to environmental, social and employee matters, respect for human rights, anticorruption and antibribery matters.

January 2023 1000 / 1075



The investment strategy guides investment decisions based on factors such as investment objectives and risk tolerance.

What investment strategy does this financial product follow?

Robeco Global Inflation Linked Bonds is an actively managed sub-fund that invests globally in inflation-linked government bonds and other marketable inflation-linked securities and instruments of issuers from any member State of the OECD or (supranational) issuers guaranteed by one or more member States of the OECD.

The selection of these bonds is based on fundamental analysis as described in the Investment policy strategy paragraph in Appendix I of this Prospectus. The strategy integrates sustainability indicators on a continuous basis as part of the bond selection process. Amongst others, the Sub-fund applies norms-based, activity-based and regional exclusions, Robeco's good governance policy and considers Principal Adverse Impacts in the investment process.

- What are the binding elements of the investment strategy used to select the investments to attain each of the environmental or social characteristics promoted by this financial product?
- 1. The Sub-fund invests a minimum of 10% in green, social, sustainable or sustainability-linked bonds.

The Sub-fund has the following binding elements to measure the attainment of the E/S characteristics of the corporate bonds (including government owned but not guaranteed):

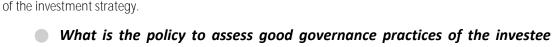
- 2. The Sub-fund's portfolio complies with Robeco's Exclusion Policy (https://www.robeco.com/docm/docu-exclusion-policy.pdf), that is based on exclusion criteria with regards to products and business practices that Robeco believes are detrimental to society and incompatible with sustainable investment strategies. This means that the Sub-fund has 0% exposure to excluded securities, taking into account a grace period. Information with regards to the effects of the exclusions on the Sub-fund's universe can be found at https://www.robeco.com/docm/docu-exclusion-list.pdf.
- 3. Investments with an elevated sustainability risk are defined by Robeco as companies with an ESG Risk Rating of 40 and higher. The Sub-fund is limited to a maximum exposure of 3% to investments with an elevated sustainability risk, based on the market weight in the portfolio taking into account regional differences and benchmark. Each investment with an ESG Risk rating of higher than 40 requires separate approval by a dedicated committee of SI specialists, compliance and risk management that oversees the bottom-up sustainability analysis.
- 4. The Sub-fund scrutinizes investment in companies that are in breach of the ILO standards, UNGPs, UNGC or OECD Guidelines for Multinational Enterprises. If a company in the portfolio breaches one of the international guidelines during the investment period, the company will become part of the Enhanced Engagement program.
- 5. The Sub-fund is solely invested in companies that hold a positive SDG score.

The Sub-fund has the following binding elements to measure the attainment of the E/S characteristics For government and government related bonds (excluding government owned but not guaranteed):

- 6. The Sub-fund's portfolio complies with Robeco's Exclusion Policy (https://www.robeco.com/docm/docu-exclusion-policy.pdf) that is based on exclusion criteria that Robeco believes are detrimental to society and incompatible with sustainable investment strategies. This means that the Sub-fund has 0% exposure to excluded securities, taking into account a grace period. Information with regards to the impact of the exclusions on the Sub-fund's universe can be found at https://www.robeco.com/docm/docu-exclusion-list.pdf.
- 7. The Sub-fund's portfolio has a minimum weighted average score of at least 7.5 on Robeco's Country Sustainability Ranking.
- 8. The Sub-fund excludes the bottom 15% of the Worldwide Governance Indicators (WGI) Control of Corruption ranking.
 - What is the committed minimum rate to reduce the scope of the investments considered prior to the application of that investment strategy?

January 2023 1001 / 1075

Good governance practices include sound management structures, employee relations, remuneration of staff and tax compliance.



The Sub-Fund does not commit to a minimum rate to reduce the scope of investments prior to the application

companies?

Robeco has a Good Governance policy to assess governance practices of companies. The policy describes how Robeco determines if and when a company does not follow good governance practices and is therefore excluded from the initial investment universe for Article 8 and 9 products. Poleco's Good Governance policy.

Robeco determines if and when a company does not follow good governance practices and is therefore excluded from the initial investment universe for Article 8 and 9 products. Robeco's Good Governance policy applies to the Sub-fund and tests on a set of governance criteria that reflect widely recognized industry-established norms and include topics as employee relations, management structure, tax compliance and remuneration. A link to the good governance test is made available in the final section of this document.



What is the asset allocation planned for this financial product?

At least 90% of the investments are aligned with the E/S characteristics of the Sub-fund. The Sub-fund plans to make a minimum of 10% sustainable investments, measured by either being positive scores via Robeco's SDG Framework or investments in green, social, sustainable or sustainability-linked bonds. The investments in the category Other, estimated between 0-10%, are mostly in cash and cash equivalents. The planned asset allocation is monitored continuously, and evaluated on a yearly basis.



#1 Aligned with E/S characteristics includes the investments of the financial product used to attain the environmental or social characteristics promoted by the financial product.

#20ther includes the remaining investments of the financial product which are neither aligned with the environmental or social characteristics, nor are qualified as sustainable investments.

The category **#1 Aligned with E/S characteristics** covers:

- The sub-category **#1A Sustainable** covers sustainable investments with environmental or social objectives.
- The sub-category **#1B Other E/S characteristics** covers investments aligned with the environmental or social characteristics that do not qualify as sustainable investments.

Asset allocation describes the

share of investments in specific assets.

Taxonomy-aligned activities are expressed as a share of:

- turnover
 reflecting the
 share of revenue
 from green
 activities of
 investee
 companies
- capital
 expenditure
 (CapEx) showing
 the green
 investments made
 by investee
 companies, e.g. for
 a transition to a
 green economy.
- operational expenditure (OpEx) reflecting green operational activities of investee companies.

How does the use of derivatives attain the environmental or social characteristics promoted by the financial product?

The Sub-fund does not make use of derivatives to attain the environmental or social characteristics promoted by the financial product. The Sub-fund may make use of derivatives for both hedging, liquidity and efficient portfolio management as well as investment purposes in the global fixed income, money market, interest rates and currency markets. In case the Sub-fund uses derivatives, the underlying shall comply with the investment policy of the Sub-fund. Where relevant, minimum environmental or social safeguards are taken into account.

January 2023 1002 / 1075

Enabling activities directly enable other activities to make a substantial contribution to an environmental objective. **Transitional** activities are activities for which low-carbon alternatives are not yet available and among others have greenhouse gas emission levels corresponding to the best performance.







To what minimum extent are sustainable investments with an environmental objective aligned with the EU Taxonomy?

0%. The Sub-fund intends to contribute to all 6 environmental objectives under the EU Taxonomy via the investments in green bonds. The Sub-fund commits to a minimum share of 0% of Taxonomy-aligned activities. The Sub-fund intends to increase the minimum share of Taxonomy aligned activities for the Sub-fund, based on use of proceeds, once data availability in relation to the EU Taxonomy for green bonds improves and stabilises.

The Sub-fund will report on Taxonomy-aligned investment in the periodic disclosures. Given the lack of data on the EU Taxonomy for green bonds in the market, Robeco relies on internal analysis for the time being. EU Taxonomy-alignment data is not yet subject to a review by third parties. The expected level of alignment with and without sovereign bonds is the same.

The two graphs below show in green the minimum percentage of investments that are aligned with the EU Taxonomy. As there is no appropriate methodology to determine the Taxonomy-alignment of sovereign bonds*, the first graph shows the Taxonomy alignment in relation to all the investments of the financial product including sovereign bonds, while the second graph shows the Taxonomy alignment only in relation to the investments of the financial product other than sovereign bonds.





- * For the purpose of these graphs, 'sovereign bonds' consist of all sovereign exposures
- What is the minimum share of investments in transitional and enabling activities?

0%.



What is the minimum share of sustainable investments with an environmental objective that are not aligned with the EU Taxonomy?

0%.

The Sub-fund intends to make sustainable investments, measured as positive scores via Robeco's SDG Framework. Among those could be investments with environmental objectives that do not qualify as Taxonomy-aligned. The environmental objectives of the Sub-fund are attained by investing in companies that score positively on SDG 12 (Responsible consumption and production), SDG 13 (Climate action), SDG 14 (Life below water), and SDG 15 (Life on land) in Robeco's SDG Framework. Although the SDG Framework aims to further incorporate the EU Taxonomy once data availability improves, it can be the case sustainable investments with an environmental objective that are aligned with the EU Taxonomy.

In addition, the Sub-fund intends to make sustainable investments as measured by being green bonds or sustainable bonds. Given the current data challenges in relation to green and sustainable bonds, it could be that the Sub-fund is invested in sustainable investments with an environmental objective that are not aligned with the EU Taxonomy.

What is the minimum share of socially sustainable investments?

Framework. Among those could be investments with a social objectives. The social objectives of the Sub-fund are attained by investing in companies that score positively on SDG 1 (No poverty), SDG 2 (Zero hunger), SDG 3 (Good health and well-being), SDG 4 (Quality education), SDG 5 (Gender equality), SDG 6 (Clear water and sanitation), SDG 7 (Affordable and clean energy), SDG 8 (Decent work and economic growth), SDG 9

January 2023 1003 / 1075

(Industry, innovation and infrastructure), SDG 10 (Reduced inequalities), SDG 11 (Sustainable cities and communities), SDG 16 (Peace, justice and strong institutions) and SDG 17 (Partnerships for the goals), in Robeco's SDG Framework.

In addition, the social, sustainable or sustainability-linked bonds may invest (part of) their use of proceeds in economic activities that contribute to a social objective, however the Sub-fund does not intend to set a minimum target.



What investments are included under "#2 Other", what is their purpose and are there any minimum environmental or social safeguards?

The type of instruments included under "#2 Other" and their purpose are outlined in Annex I of this Prospectus under the header 'Financial instruments and investment restrictions'. Amongst others, the use of cash, cash equivalents and derivatives is included under "#2 Other". The Sub-fund may make use of derivatives for hedging, liquidity and efficient portfolio management as well as investment purposes (in line with the investment policy). Where relevant, minimum environmental or social safeguards apply to the underlying securities.



Reference

the financial product attains the

social

benchmarks are indexes to

measure whether

environmental or

characteristics that they promote.

Is a specific index designated as a reference benchmark to determine whether this financial product is aligned with the environmental and/or social characteristics that it promotes?

Not applicable.

How is the reference benchmark continuously aligned with each of the environmental or social characteristics promoted by the financial product?

Not applicable.

How is the alignment of the investment strategy with the methodology of the index ensured on a continuous basis?

Not applicable.

How does the designated index differ from a relevant broad market index?

Not applicable.

Where can the methodology used for the calculation of the designated index be found?

Not applicable.





- More product-specific information can be found on the website: https://www.robeco.com/en/funds/
- Robeco's PAI Statement can be accessed via the following link: https://www.robeco.com/docm/docu-robeco-principal-adverse-impact-statement.pdf
- o Robeco's Good Governance test can be accessed via the following link: https://www.robeco.com/docm/docu-robeco-good-governance-policy.pdf

January 2023 1004 / 1075

5. REGIONAL BOND SUB-FUNDS

a) Robeco Euro Government Bonds

Sustainable
investment means
an investment in an
economic activity
that contributes to
an environmental or
social objective,
provided that the
investment does not
significantly harm
any environmental
or social objective
and that the
investee companies
follow good

governance practices.

The **EU Taxonomy** is a classification system laid down in Regulation (EU) 2020/852, establishing a list of environmentally sustainable economic activities. That Regulation does not lay down a list of socially sustainable economic activities. Sustainable investments with an environmental objective might be aligned with the

Taxonomy or not.

Pre-contractual disclosure for the financial products referred to in Article 8, paragraphs 1, 2 and 2a, of Regulation (EU) 2019/2088 and Article 6, first paragraph, of Regulation (EU) 2020/852

Product name: Robeco Euro Government Bonds Legal entity identifier: 2138004UVBQIDUAW9R66

Environmental and/or social characteristics

Does this financial product have a sustainable investment objective?							
•		Yes	• •	×	No		
	sustai	make a minimum of nable investments with an namental objective:% in economic activities that qualify as environmentally sustainable under the EU Taxonomy in economic activities that do not qualify as environmentally sustainable under the EU Taxonomy		chara its ob have	economic activities that do not qualify as environmentally sustainable under the EU Taxonomy		
	sustai	make a minimum of nable investments with a objective:%			e any sustainable investments		

Sustainability indicators measure how the environmental or social characteristics promoted by the financial product are attained.

What environmental and/or social characteristics are promoted by this financial product?

The Sub-fund has the following E/S characteristics:

1. The Sub-fund promotes certain minimum environmental and social safeguards through applying exclusion criteria with regards to products and business practices that Robeco believes are detrimental to society and incompatible with sustainable investment strategies. Robeco deems investing in government bonds (federal or local) of countries where serious violations of human rights or a collapse of the governance structure take place as unsustainable. In addition, Robeco

January 2023 1005 / 1075

- will follow applicable sanctions of the UN, EU or US to which it is subject and follows any mandatory (investment) restrictions deriving therefrom.
- 2. The Sub-fund promotes investment in countries that perform well on the RobecoSAM Country Sustainability Ranking. The RobecoSAM Country Sustainability Ranking incorporates a wide range of ESG factors such as aging, corruption, social unrest, political risks and environmental risks.
- 3. The Sub-fund promotes investment in green, social, sustainable and/or sustainability-linked bonds used to finance environmental and social projects.
- 4. The Sub-fund promotes investment in countries with policies and institutional frameworks to prevent and combat corruption.

There is no reference benchmark designated for the purpose of attaining the environmental or social characteristics promoted by the Sub-fund.

What sustainability indicators are used to measure the attainment of each of the environmental or social characteristics promoted by this financial product?

The Sub-fund has the following sustainability indicators:

- 1. The % of investments in securities that are on Robeco's Exclusion list as result of the application of the Exclusion policy.
- 2. The weighted average score on Robeco's Country Sustainability Ranking.
- 3. The % of the Sub-fund invested in green, social, sustainable and/or sustainability-linked bonds.
- 4. The % of investments excluded based on the Worldwide Governance Indicators (WGI) Control of Corruption ranking.
 - What are the objectives of the sustainable investments that the financial product partially intends to make and how does the sustainable investment contribute to such objectives?

The Sub-fund invests in Green bonds, Social bonds, Sustainable bonds and/or Sustainability-linked bonds used to finance environmental and social projects. A description of Green bonds, Social Bonds, Sustainable bonds and Sustainability-linked bonds is included in the Glossary of Defined Terms section of this Prospectus.

How do the sustainable investments that the financial product partially intends to make, not cause significant harm to any environmental or social sustainable investment objective?

The sustainable investments do no significant harm to any environmental or social sustainable investment objective by applying Robeco's ESG bond eligibility frameworks in the selection process. Robeco's ESG bond eligibility frameworks require that international norms related to social and governance issues are met. Under the frameworks, ESG bond investments are assessed on (i) social safeguards — the issuer respects international Human and Labor Rights, (ii) controversial behavior — the issuer is not in violation of the UN Global Compact, and (iii) sanctions — the issuer is not subject to international sanctions.

To identify whether an issuer is involved in a controversy, ratings and data from external providers are used to aid our in-house monitoring. If a controversy is found, the analyst determines whether this has material impacts on the ESG bond analysis and/or the SDG score. If the controversy is deemed material, the issuer receives a negative SDG Score and the investment is not sustainable.

— How have the indicators for adverse impacts on sustainability factors been taken into account?

For sustainable investments that are either Green, Social, Sustainable or Sustainability-linked bonds, significant harm is avoided by the application of Robeco's green, social, sustainable or sustainability-linked bond eligibility framework. As a result, the following adverse impacts are taken into account during the investment analysis as part of Robeco's green, social, sustainable or sustainability-linked bond eligibility frameworks:

- Table 1, PAI 15 (GHG intensity)
- Table 1, PAI 16 (Investee countries subject to social violations)

January 2023 1006 / 1075

- Table 2, PAI 17 (Share of bonds not certified as green under a future EU act setting up an EU Green Bond Standard)

As a first step, ESG bonds are assessed in their alignment with standards or principles that exist in the market, such as the International Capital Market Association (ICMA) Green bond principles, the Climate bond initiative (CBI) or international standards as the EU Green Bond Standard (Table 2, PAI 17). As a second step, amongst others, GHG intensity (Table 1, PAI 15) is assessed in the project evaluation that considers the allocation of proceeds. In addition, the ESG bonds are assessed on their compliance with international norms related to social and governance issues (in relation to Table 1, PAI 16).

How are the sustainable investments aligned with the OECD Guidelines for Multinational Enterprises and the UN Guiding Principles on Business and Human Rights? Details:

As the Sub-fund invest in sovereigns and supranationals, the OECD Guidelines for Multinational Enterprises and the UN Guiding Principles on Business and Human Rights are not applicable.

The EU Taxonomy sets out a "do not significant harm" principle by which Taxonomy-aligned investments should not significantly harm EU Taxonomy objectives and is accompanied by specific EU criteria.

The "do no significant harm" principle applies only to those investments underlying the financial product that take into account the EU criteria for environmentally sustainable economic activities. The investments underlying the remaining portion of this financial product do not take into account the EU criteria for environmentally sustainable economic activities.

Any other sustainable investments must also not significantly harm any environmental or social objectives.



Does this financial product consider principal adverse impacts on sustainability factors?

×

Yes,

The Sub-fund considers principal adverse impacts on sustainability factors as referred to in Annex 1 of the SFDR Delegated Act.

Pre-investment, the following principal adverse impacts on sustainability factors are considered: As part of Country Sustainability ranking, used for The Sub-fundamental analysis of bonds, the following PAIs are considered:

- Table 1, PAI 15 (GHG intensity)
- Table 1, PAI 16 (Investee countries subject to social violations)

In addition, the Sub-fund has E/S promoting characteristics in relation to:

- Table 2, PAI 17 (Share of bonds not certified as green under a future EU act setting up an EU Green Bond Standard)
- Table 3, PAI 21 (Control of Corruption)

Post-investment, the following principal adverse impacts on sustainability factors are taken into account:

- Table 1, PAI 15 (GHG intensity), via Robeco's engagement program

More information is available via Robeco's Principal Adverse Impact Statement, published on Robeco's website. The Sub-fund will periodically report how it has considered the principal adverse impacts of its investments in the Company's annual report, which will be made available each year on or before 30 April at the Sub-fund page highlighted in final section of this document.

Nc

Principal adverse impacts are the most significant negative impacts of investment decisions on sustainability factors relating to environmental, social and employee matters, respect for human rights, anticorruption and antibribery matters.

January 2023 1007 / 1075



The investment strategy guides investment decisions based on factors such as investment objectives and risk tolerance.

Good governance practices include sound management structures, employee relations, remuneration of staff and tax compliance.

Asset allocation describes the share of investments in specific assets.

What investment strategy does this financial product follow?

Robeco Euro Government Bonds is an actively managed fund that invests predominantly in euro government bonds. The selection of these bonds is based on fundamental analysis as described in the Investment policy strategy paragraph in Appendix I of this Prospectus. The strategy integrates sustainability indicators on a continuous basis as part of the bond selection process. Amongst others, the Sub-fund applies country-based exclusions, Robeco's good governance policy and considers Principal Adverse Impacts in the investment process.

What are the binding elements of the investment strategy used to select the investments to attain each of the environmental or social characteristics promoted by this financial product?

The Sub-fund has the following binding elements:

- 1. The Sub-fund's portfolio complies with Robeco's Exclusion Policy (https://www.robeco.com/docm/docu-exclusion-policy.pdf) that is based on exclusion criteria that Robeco believes are detrimental to society and incompatible with sustainable investment strategies. This means that the Sub-fund has 0% exposure to excluded securities, taking into account a grace period. Information with regards to the materiality of the exclusions on the Subfund's universe can be found at https://www.robeco.com/docm/docu-exclusion-list.pdf.
- 2. The Sub-fund's portfolio has a minimum weighted average score of at least 6.5 on Robeco's Country Sustainability Ranking.
- 3. The Sub-fund invests a minimum of 10% in green, social, sustainable and/or sustainability-linked honds
- 4. The Sub-fund excludes sovereign bonds issued by the bottom 15% of the Worldwide Governance Indicators (WGI) Control of Corruption ranking.
 - What is the committed minimum rate to reduce the scope of the investments considered prior to the application of that investment strategy?

The Sub-Fund does not commit to a minimum rate to reduce the scope of investments prior to the application of the investment strategy.

What is the policy to assess good governance practices of the investee companies?

Robeco has a Good Governance policy to assess governance practices of companies. The policy describes how Robeco determines if and when a company does not follow good governance practices and is therefore excluded from the initial investment universe for Article 8 and 9 products. Robeco's Good Governance policy applies to the Sub-fund and tests on a set of governance criteria that reflect widely recognized industry-established norms and include topics as employee relations, management structure, tax compliance and remuneration. A link to the good governance test is made available in the final section of this document.

What is the asset allocation planned for this financial product?

January 2023 1008 / 1075

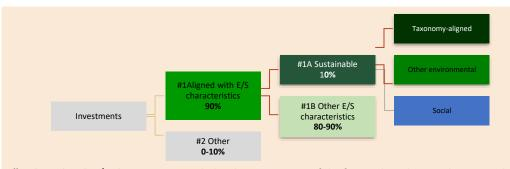
Taxonomy-aligned activities are expressed as a share of:

- turnover
 reflecting the
 share of revenue
 from green
 activities of
 investee
 companies
- capital
 expenditure
 (CapEx) showing
 the green
 investments made
 by investee
 companies, e.g. for
 a transition to a
 green economy.
- operational expenditure (OpEx) reflecting green operational activities of investee companies.

Enabling activities

directly enable other activities to make a substantial contribution to an environmental objective. **Transitional** activities are activities for which low-carbon alternatives are not yet available and among others have greenhouse gas emission levels corresponding to the best performance.

At least 90% of the investments are aligned with the E/S characteristics of the Sub-fund. The Sub-fund plans to make a minimum of 10% sustainable investments, measured by the investments in Green, Social or Sustainable Bonds. The investments in the category Other, estimated between 0-10%, are mostly in cash and cash equivalents. The planned asset allocation is monitored continuously, and evaluated on a yearly basis.



#1 Aligned with E/S characteristics includes the investments of the financial product used to attain the environmental or social characteristics promoted by the financial product.

#20ther includes the remaining investments of the financial product which are neither aligned with the environmental or social characteristics, nor are qualified as sustainable investments.

The category **#1 Aligned with E/S characteristics** covers:

- The sub-category **#1A Sustainable** covers sustainable investments with environmental or social objectives.
- The sub-category **#1B Other E/S characteristics** covers investments aligned with the environmental or social characteristics that do not qualify as sustainable investments.

How does the use of derivatives attain the environmental or social characteristics promoted by the financial product?

The Sub-fund does not make use of derivatives to attain the environmental or social characteristics promoted by the financial product. The Sub-fund may make use of derivatives for both hedging, liquidity and efficient portfolio management as well as investment purposes in the global fixed income, money market, interest rates and currency markets. In case the Sub-fund uses derivatives, the underlying shall comply with the investment policy of the Sub-fund. Where relevant, minimum environmental or social safeguards are taken into account.




To what minimum extent are sustainable investments with an environmental objective aligned with the EU Taxonomy?


The Sub-fund intends to contribute to the environmental objectives under the EU Taxonomy, given the planned investments in Green bonds. The Sub-fund commits to a minimum share of 0% of Taxonomy-aligned activities. The Sub-fund intends to increase the minimum share of Taxonomy aligned activities for the Sub-fund once data availability in relation to the EU Taxonomy for Green bonds improves and stabilizes.

The Sub-fund will report on Taxonomy-aligned investment in the periodic disclosures, based on use of proceeds. Given the lack of data on the EU Taxonomy for green bonds in the market, Robeco relies on internal analysis for the time being. EU Taxonomy-alignment data is not yet subject to a review by third parties. The expected level of alignment with and without sovereign bonds is the same.

January 2023 1009 / 1075

The two graphs below show in green the minimum percentage of investments that are aligned with the EU Taxonomy. As there is no appropriate methodology to determine the Taxonomy-alignment of sovereign bonds*, the first graph shows the Taxonomy alignment in relation to all the investments of the financial product including sovereign bonds, while the second graph shows the Taxonomy alignment only in relation to the investments of the financial product other than sovereign bonds.





- * For the purpose of these graphs, 'sovereign bonds' consist of all sovereign exposures
- What is the minimum share of investments in transitional and enabling activities?

0%



What is the minimum share of sustainable investments with an environmental objective that are not aligned with the EU Taxonomy?

Green bonds may invest (part of) their use of proceeds in economic activities that do not qualify as environmentally sustainable under the EU Taxonomy, however the Sub-fund does not intend to set a minimum target. While the sum of sustainable investments with an environmental objective and socially sustainable investments always adds up to the Sub-fund's minimum proportion of 10% sustainable investments, we do not commit to a minimum share of sustainable investments with an environmental objective because the Sub-fund's investment strategy does not have a specific environmental investment objective. Therefore, the minimum share of sustainable investments with an environmental objective is 0%.



What is the minimum share of socially sustainable investments?

Social, sustainable or sustainability-linked bonds may invest (part of) their use of proceeds in economic activities that contribute to a social objective, however the Sub-fund does not intend to set a minimum target. While the sum of socially sustainable investments and sustainable investments with an environmental objective always adds up to the Sub-fund's minimum proportion of 10% sustainable investments, we do not commit to a minimum share of socially sustainable investments because the Sub-fund's investment strategy does not have a specific socially sustainable investment objective. Therefore, the minimum share of socially sustainable investments is 0%.



What investments are included under "#2 Other", what is their purpose and are there any minimum environmental or social safeguards?

The type of instruments included under "#2 Other" and their purpose are outlined in Annex I of this Prospectus under the header 'Financial instruments and investment restrictions'. Amongst others, the use of cash, cash equivalents and derivatives is included under "#2 Other". The Sub-fund may make use of derivatives for hedging, liquidity and efficient portfolio management as well as investment purposes (in line with the investment policy). Where relevant, minimum environmental or social safeguards apply to the underlying securities.

are sustainable investments with an environmental objective that do not take into account the criteria for environmentally sustainable economic activities under the EU Taxonomy.

January 2023 1010 / 1075



Is a specific index designated as a reference benchmark to determine whether this financial product is aligned with the environmental and/or social characteristics that it promotes?

Not applicable.

How is the reference benchmark continuously aligned with each of the environmental or social characteristics promoted by the financial product?

Not applicable.

How is the alignment of the investment strategy with the methodology of the index ensured on a continuous basis?

Not applicable.

How does the designated index differ from a relevant broad market index?

Not applicable.

Where can the methodology used for the calculation of the designated index be found?

Not applicable.



Where can I find more product specific information online?

- More product-specific information can be found on the website: https://www.robeco.com/en/funds/
- Robeco's PAI Statement can be accessed via the following link: https://www.robeco.com/docm/docu-robeco-principal-adverse-impact-statement.pdf
- Robeco's Good Governance test can be accessed via the following link: https://www.robeco.com/docm/docu-robeco-good-governance-policy.pdf

they promote.

Reference

benchmarks are indexes to

measure whether

environmental or

characteristics that

the financial product attains the

social

January 2023

b) Robeco Euro Credit Bonds

Pre-contractual disclosure for the financial products referred to in Article 8, paragraphs 1, 2 and 2a, of Regulation (EU) 2019/2088 and Article 6, first paragraph, of Regulation (EU) 2020/852

Product name: Robeco Euro Credit Bonds Legal entity identifier: 213800CVNA3PA3BONW52

Environmental and/or social characteristics

Does this financial product have a sustainable investment objective?				
Yes	• No			
It will make a minimum of sustainable investments with an environmental objective:% in economic activities that qualify as environmentally sustainable under the EU Taxonomy in economic activities that do not qualify as environmentally sustainable under the EU Taxonomy	 It promotes Environmental/Social (E/S) characteristics and while it does not have as its objective a sustainable investment, it will have a minimum proportion of 50% of sustainable investments with an environmental objective in economic activities that qualify as environmentally sustainable under the EU Taxonomy with an environmental objective in economic activities that do not qualify as environmentally sustainable under the EU Taxonomy with a social objective 			
It will make a minimum of sustainable investments with a social objective:%	It promotes E/S characteristics, but will not make any sustainable investments			

not lay down a list of socially sustainable economic activities. Sustainable investments with an environmental objective might be aligned with the Taxonomy or not.

Sustainable investment means an investment in an

economic activity

social objective, provided that the investment does not significantly harm any environmental or social objective and that the investee companies

follow good governance practices.

The **EU Taxonomy** is a classification system laid down in Regulation (EU) 2020/852,

establishing a list of environmentally sustainable

economic activities. That Regulation does

that contributes to an environmental or



What environmental and/or social characteristics are promoted by this financial product?

The Sub-fund has the following E/S characteristics:

- 1. The Sub-fund promotes investment in green, social, sustainable and/or sustainability-linked bonds used to finance environmental and social projects.
- 2. The Sub-fund promotes certain minimum environmental and social safeguards through applying exclusion criteria with regards to products and business practices that Robeco believes are detrimental to society and incompatible with sustainable investment strategies. Robeco deems investing in government bonds (federal or local) of countries where serious violations of human rights or a collapse of the governance structure take place as unsustainable. In addition, Robeco will follow applicable sanctions of the UN, EU or US to which it is subject and follows any mandatory (investment) restrictions deriving therefrom.

Sustainability indicators measure how the environmental or social characteristics promoted by the financial product are attained.

January 2023 1012 / 1075



- 3. The Sub-fund limits investing in companies with an elevated sustainability risk based on ESG risk scores whereas all such investments require separate approval of a dedicated committee that oversees that all investments are substantiated and eligible based on a fundamental review on the sustainability risk.
- 4. The Sub-fund promotes adherence to and conducting business activities in accordance with the United Nations Universal Declaration of Human Rights, the International Labor Organization's (ILO) labor standards, the United Nations Guiding Principles for Business and Human Rights (UNGPs), the United Nations Global Compact (UNGC) and the OECD Guidelines for Multinational Enterprises, by scrutinizing companies that violate these principles.
 - What sustainability indicators are used to measure the attainment of each of the environmental or social characteristics promoted by this financial product?
- 1. The % of the Sub-fund invested in green, social, sustainable and/or sustainability-linked bonds.
- 2. The % of investments in securities that are on Robeco's Exclusion list as result of the application of Robeco's Exclusion policy.
- 3. The % of holdings with an elevated sustainability risk profile.
- 4. The number of companies that are in violation of the ILO standards, UNGPs, UNGC or OECD Guidelines for Multinational Enterprises and hence are a part of the Enhanced Engagement program.
 - What are the objectives of the sustainable investments that the financial product partially intends to make and how does the sustainable investment contribute to such objectives?

The sustainable investments aim to contribute to the UN Sustainable Development Goals, that have both social and environmental objectives. Robeco uses its proprietary SDG Framework and related SDG scores to determine which issuers constitute a sustainable investment as referred to in art 2(17) SFDR. Positive SDG scores (+1, +2, +3) are regarded as sustainable investments. Some of the sustainable investments are Green bonds, and therefore contribute to the environmental objectives under EU Taxonomy.

How do the sustainable investments that the financial product partially intends to make, not cause significant harm to any environmental or social sustainable investment objective?

The sustainable investments do no significant harm to any environmental or social sustainable investment objective by considering a principal adverse impact and aligning with the OECD Guidelines for Multinational Enterprises and the UN Guiding Principles on Business and Human Rights. In addition, sustainable investments score positively on Robeco's SDG Framework or are assessed by either Robeco's Green Bond Framework or Social Bond Framework, and therefore do not cause significant harm.

How have the indicators for adverse impacts on sustainability factors been taken into account?

For sustainable investments that are either green, social, sustainable or sustainability-linked bonds, significant harm is avoided by the application of the Robeco's green, social, sustainable or sustainability-linked bond eligibility framework.

Robeco's SDG Framework is considered for the analysis of sustainable investments determined by positive scores on this framework. Robeco's SDG Framework assesses the contribution of companies to the Sustainable Development Goals (SDGs). Many PAI indicators are either directly or indirectly included in the SDG Framework to determine whether a company has significant impacts on the SDGs related to the PAI indicators. A detailed description of the incorporation of principal adverse impacts is available via Robeco's Principal Adverse Impact Statement published on the Robeco website.

 How are the sustainable investments aligned with the OECD Guidelines for Multinational Enterprises and the UN Guiding Principles on Business and Human Rights? Details:

January 2023 1013 / 1075

The sustainable investments are aligned with the OECD Guidelines for Multinational Enterprises and the UN Guiding Principles on Business and Human Rights via Robeco's Exclusion Policy.

Robeco's Exclusion Policy includes an explanation of how Robeco acts in accordance with the International Labor Organization (ILO) standards, United Nations Guiding Principles (UNGPs), United Nations Global Compact (UNGC) Principles and the Organization for Economic Co-operation and Development (OECD) Guidelines for Multinational Enterprises and is guided by these international treaties to assess the behavior of companies. Robeco continuously screens its investments for breaches of these principles. In case of a breach, the company will be excluded or engaged with, and is not considered a sustainable investment. Robeco's SDG Framework screens for breaches on these principles in the final step of the framework. In this step, Robeco checks whether the company concerned has been involved in any controversies. Involvement in any controversy will result in a negative SDG score for the company, meaning it is not a sustainable investment.

The EU Taxonomy sets out a "do not significant harm" principle by which Taxonomy-aligned investments should not significantly harm EU Taxonomy objectives and is accompanied by specific EU criteria.

The "do no significant harm" principle applies only to those investments underlying the financial product that take into account the EU criteria for environmentally sustainable economic activities. The investments underlying the remaining portion of this financial product do not take into account the EU criteria for environmentally sustainable economic activities.

Any other sustainable investments must also not significantly harm any environmental or social objectives.



Does this financial product consider principal adverse impacts on sustainability factors?

Yes, ____

The Sub-fund considers principal adverse impacts on sustainability factors as referred to in Annex I of the SFDR Delegated Act.

Pre-investment, the following principal adverse impacts on sustainability factors are considered:

- Via the applied normative and activity-based exclusions, the following PAIs are considered:
 - Exposure to companies active in the fossil fuel sector (PAI 4, Table 1)
 - Violations of the UN Global Compact Principles and Organisation for Economic Cooperation and Development (OECD) Guidelines for Multinational Enterprises (PAI 10, Table 1)
 - Activities negatively affecting biodiversity-sensitive areas (PAI 7, Table 1). The consideration of this PAI is currently restricted to applying exclusions to palm oil producing companies and for any breaches to the UNGC, UNGP and OECD Guidelines for Multinational Enterprises in relation to biodiversity.
 - Exposure to controversial weapons (anti-personnel mines, cluster munitions, chemical weapons (PAI 14, Table 1)
- Via the ESG integration process, as part of the investment due diligence policies and procedures, the following PAIs are considered:
- All indicators related to GHG emissions, as part of the required Climate Risk analysis (PAI 1-6, Table 1, PAI 4, Table 2)
- Water and waste indicators (PAI 7-9, Table 1)

Post-investment, the following principal adverse impacts on sustainability factors are taken into account via Robeco's entity engagement program:

All indicators related to Climate and other environment-related indicators (PAI 1-9, Table 1)



Principal adverse impacts are the most significant negative impacts of investment decisions on sustainability factors relating to environmental, social and employee matters, respect for human rights, anticorruption and antibribery matters.

> January 2023 1014 / 1075

- Violations of the UN Global Compact Principles and Organisation for Economic Cooperation and Development (OECD) Guidelines for Multinational Enterprises (PAI 10, Table 1). On an ongoing basis, the investment universe is scanned for controversial behavior in relation to the aforementioned principles and guidelines.
- In addition, based on a yearly review of Robeco's performance on all mandatory and selected voluntary indicators, holdings of the Sub-fund that cause adverse impact might be selected for engagement.

More information is available via Robeco's Principal Adverse Impact Statement, published on Robeco's website. The Sub-fund will periodically report how it has considered the principal adverse impacts of its investments in the Company's annual report, which will be made available each year on or before 30 April at the Sub-fund page highlighted in final section of this document.



No



What investment strategy does this financial product follow?

Robeco Euro Credit Bonds is an actively managed fund that provides a diversified exposure to the euro investment grade credit market. The selection of these bonds is based on fundamental analysis as described in the Investment policy strategy paragraph in Appendix I of this Prospectus. The strategy integrates sustainability indicators on a continuous basis as part of the bond selection process. Amongst others, the Sub-fund applies norms-based, activity-based and regional exclusions, Robeco's good governance policy and considers Principal Adverse Impacts in the investment process.

What are the binding elements of the investment strategy used to select the investments to attain each of the environmental or social characteristics promoted by this financial product?

The Sub-fund has the following binding elements:

- Robeco's Exclusion Sub-fund's portfolio complies with Policy (https://www.robeco.com/docm/docu-exclusion-policy.pdf), that is based on exclusion criteria with regards to products and business practices that Robeco believes are detrimental to society and incompatible with sustainable investment strategies. This means that the Sub-fund has 0% exposure to excluded securities, taking into account a grace period. Information with regards to the the exclusions on the Sub-fund's universe can be https://www.robeco.com/docm/docu-exclusion-list.pdf.
- 2. The Sub-fund scrutinizes investment in companies that are in breach of the ILO standards, UNGPs, UNGC or OECD Guidelines for Multinational Enterprises. If a company in the portfolio breaches one of the international guidelines during the investment period, the company will become part of the Enhanced Engagement program.
- 3. Investments with an elevated sustainability risk are defined by Robeco as companies with an ESG Risk Rating of 40 and higher. The Sub-fund is limited to a maximum exposure of 3% to investments with an elevated sustainability risk, based on the market weight in the portfolio taking into account regional differences and benchmark. Each investment with an ESG Risk rating of higher than 40 requires separate approval by a dedicated committee of SI specialists, compliance and risk management that oversees the bottom-up sustainability analysis.
- 4. The Sub-fund invests a minimum of 5% in green, social, sustainable, and/or sustainability-linked bonds.
 - What is the committed minimum rate to reduce the scope of the investments considered prior to the application of that investment strategy?

The Sub-Fund does not commit to a minimum rate to reduce the scope of investments prior to the application of the investment strategy.

What is the policy to assess good governance practices of the investee companies?

The investment strategy guides investment decisions based on factors such as investment objectives and risk tolerance.

Good governance practices include sound management structures, employee relations, remuneration of staff and tax compliance.

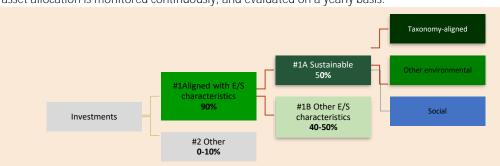
January 2023 1015 / 1075

Robeco has a Good Governance policy to assess governance practices of companies. The policy describes how Robeco determines if and when a company does not follow good governance practices and is therefore excluded from the initial investment universe for Article 8 and 9 products. Robeco's Good Governance policy applies to the Sub-fund and tests on a set of governance criteria that reflect widely recognized industry-established norms and include topics as employee relations, management structure, tax compliance and remuneration. A link to the good governance test is made available in the final section of this document.



What is the asset allocation planned for this financial product?

At least 90% of the investments are aligned with the E/S characteristics of the Sub-fund. The Sub-fund plans to make a minimum of 50% sustainable investments, measured by either being positive scores via Robeco's SDG Framework or investments in green, social, sustainable or sustainability-linked bonds. The investments in the category Other, estimated between 0-10%, are mostly in cash and cash equivalents. The planned asset allocation is monitored continuously, and evaluated on a yearly basis.



#1 Aligned with E/S characteristics includes the investments of the financial product used to attain the environmental or social characteristics promoted by the financial product.

#20ther includes the remaining investments of the financial product which are neither aligned with the environmental or social characteristics, nor are qualified as sustainable investments.

The category **#1 Aligned with E/S characteristics** covers:

- The sub-category **#1A Sustainable** covers sustainable investments with environmental or social objectives.
- The sub-category **#1B Other E/S characteristics** covers investments aligned with the environmental or social characteristics that do not qualify as sustainable investments.

Asset allocation describes the share of investments in

specific assets.

Taxonomy-aligned activities are expressed as a share of:

- turnover
 reflecting the
 share of revenue
 from green
 activities of
 investee
 companies
- capital
 expenditure
 (CapEx) showing
 the green
 investments made
 by investee
 companies, e.g. for
 a transition to a
 green economy.
- operational expenditure (OpEx) reflecting green operational activities of investee companies.

How does the use of derivatives attain the environmental or social characteristics promoted by the financial product?

The Sub-fund does not make use of derivatives to attain the environmental or social characteristics promoted by the financial product. The Sub-fund may make use of derivatives for both hedging, liquidity and efficient portfolio management as well as investment purposes in the global fixed income, money market, interest rates and currency markets. In case the Sub-fund uses derivatives, the underlying shall comply with the investment policy of the Sub-fund. Where relevant, minimum environmental or social safeguards are taken into account.



To what minimum extent are sustainable investments with an environmental objective aligned with the EU Taxonomy?


0%. The Sub-fund intends to contribute to all 6 environmental objectives under the EU Taxonomy via the investments in green bonds. The Sub-fund commits to a minimum share of 0% of Taxonomy-aligned activities. The Sub-fund intends to increase the minimum share of Taxonomy aligned activities for the Sub-fund, based on use of proceeds, once data availability in relation to the EU Taxonomy for green bonds improves and stabilises.


The Sub-fund will report on Taxonomy-aligned investment in the periodic disclosures. For investments in corporate bonds, the Sub-fund will report on turnover. Given the lack of data on the

January 2023 1016 / 1075

EU Taxonomy for green bonds in the market, Robeco relies on internal analysis for the time being. EU Taxonomy-alignment data is not yet subject to a review by third parties. The expected level of alignment with and without sovereign bonds is the same.

The two graphs below show in green the minimum percentage of investments that are aligned with the EU Taxonomy. As there is no appropriate methodology to determine the Taxonomy-alignment of sovereign bonds*, the first graph shows the Taxonomy alignment in relation to all the investments of the financial product including sovereign bonds, while the second graph shows the Taxonomy alignment only in relation to the investments of the financial product other than sovereign bonds.





- ' For the purpose of these graphs, 'sovereign bonds' consist of all sovereign exposures
- What is the minimum share of investments in transitional and enabling activities?

0%



What is the minimum share of sustainable investments with an environmental objective that are not aligned with the EU Taxonomy?

Green bonds may invest (part of) their use of proceeds in economic activities that do not qualify as environmentally sustainable under the EU Taxonomy. In addition, the Sub-fund intends to make sustainable investments measured as positive scores via Robeco's SDG Framework. Among those could be investments with environmental objectives that do not qualify as Taxonomy-aligned. The environmental objectives of the Sub-fund are attained by investing in companies that score positively on SDG 12 (Responsible consumption and production), SDG 13 (Climate action), SDG 14 (Life below water), and SDG 15 (Life on land) in Robeco's SDG Framework.

While the sum of sustainable investments with an environmental objective and socially sustainable investments always adds up to the Sub-fund's minimum proportion of 50% sustainable investments, we do not commit to a minimum share of sustainable investments with an environmental objective because the Sub-fund's investment strategy does not have a specific environmental investment objective. Therefore, the minimum share of sustainable investments with an environmental objective is 0%.



What is the minimum share of socially sustainable investments?

Social, sustainable or sustainability-linked bonds may invest (part of) their use of proceeds in economic activities that contribute to a social objective.

In addition, the Sub-fund intends to make sustainable investments, measured as positive scores via Robeco's SDG Framework. Among those could be investments with social objectives. The social objectives of the Sub-fund are attained by investing in companies that score positively on SDG 1 (No poverty), SDG 2 (Zero hunger), SDG 3 (Good health and well-being), SDG 4 (Quality education), SDG 5 (Gender equality), SDG 6 (Clear water and sanitation), SDG 7 (Affordable and clean energy), SDG 8 (Decent work and economic growth), SDG 9 (Industry, innovation and infrastructure), SDG 10 (Reduced inequalities), SDG 11 (Sustainable cities and communities), SDG 16 (Peace, justice and strong institutions) and SDG 17 (Partnerships for the goals), in Robeco's SDG Framework.

While the sum of socially sustainable investments and sustainable investments with an environmental objective always adds up to the Sub-fund's minimum proportion of 50% sustainable investments, we do not commit to a minimum share of socially sustainable investments because the Sub-fund's

Enabling activities directly enable other activities to make a substantial contribution to an environmental objective. **Transitional** activities are activities for which low-carbon alternatives are not yet available and among others have greenhouse gas emission levels corresponding to the best performance.



activities under the

EU Taxonomy.

January 2023 1017 / 1075

investment strategy does not have a specific socially sustainable investment objective. Therefore, the minimum share of socially sustainable investments is 0%.



What investments are included under "#2 Other", what is their purpose and are there any minimum environmental or social safeguards?

The type of instruments included under "#2 Other" and their purpose are outlined in Annex I of this Prospectus under the header 'Financial instruments and investment restrictions'. Amongst others, the use of cash, cash equivalents and derivatives is included under "#2 Other". The Sub-fund may make use of derivatives for hedging, liquidity and efficient portfolio management as well as investment purposes (in line with the investment policy). Where relevant, minimum environmental or social safeguards apply to the underlying securities.



Reference benchmarks are

indexes to

measure whether the financial

product attains the environmental or

characteristics that they promote.

Is a specific index designated as a reference benchmark to determine whether this financial product is aligned with the environmental and/or social characteristics that it promotes?

Not applicable.

How is the reference benchmark continuously aligned with each of the environmental or social characteristics promoted by the financial product?

Not applicable.

How is the alignment of the investment strategy with the methodology of the index ensured on a continuous basis?

Not applicable.

- How does the designated index differ from a relevant broad market index?
 Not applicable.
- Where can the methodology used for the calculation of the designated index be found?

Not applicable.



Where can I find more product specific information online?

- More product-specific information can be found on the website: https://www.robeco.com/en/funds/
- Robeco's PAI Statement can be accessed via the following link: https://www.robeco.com/docm/docu-robeco-principal-adverse-impact-statement.pdf
- Robeco's Good Governance test can be accessed via the following link: https://www.robeco.com/docm/docu-robeco-good-governance-policy.pdf

January 2023 1018 / 1075

c) Robeco All Strategy Euro Bonds

Pre-contractual disclosure for the financial products referred to in Article 8, paragraphs 1, 2 and 2a, of Regulation (EU) 2019/2088 and Article 6, first paragraph, of Regulation (EU) 2020/852

Product name: Robeco All Strategy Euro Bonds Legal entity identifier: 213800PDS63NUN165C09

Environmental and/or social characteristics

Does this financial product have a sustainable investment objective?				
Yes	• No			
It will make a minimum of sustainable investments with an environmental objective:% in economic activities that qualify as environmentally sustainable under the EU Taxonomy in economic activities that do not qualify as environmentally sustainable under the EU Taxonomy	It promotes Environmental/Social (E/S) characteristics and while it does not have as its objective a sustainable investment, it will have a minimum proportion of 5% of sustainable investments with an environmental objective in economic activities that qualify as environmentally sustainable under the EU Taxonomy with an environmental objective in economic activities that do not qualify as environmentally sustainable under the EU Taxonomy with a social objective			
It will make a minimum of sustainable investments with a social objective:%	It promotes E/S characteristics, but will not make any sustainable investments			

investment means an investment in an economic activity that contributes to an environmental or social objective, provided that the investment does not significantly harm any environmental or social objective and that the investee companies follow good governance practices.

Sustainable

a classification system laid down in Regulation (EU) 2020/852, establishing a list of environmentally sustainable economic activities. That Regulation does not lay down a list of socially sustainable economic activities. Sustainable investments with an environmental objective might be

aligned with the Taxonomy or not.

The **EU Taxonomy** is



Sustainability indicators measure how the environmental or social characteristics promoted by the financial product are attained.

What environmental and/or social characteristics are promoted by this financial product?

1. The Sub-fund promotes investment in green, social, sustainable and/or sustainability-linked bonds used to finance environmental and social projects.

The Sub-fund has the following E/S characteristics for investments in corporate bonds (including government owned but not guaranteed):

2. The Sub-fund promotes certain minimum environmental and social safeguards through applying exclusion criteria with regards to products and business practices that Robeco believes are detrimental to society and incompatible with sustainable investment strategies. Robeco deems investing in

January 2023 1019 / 1075

government bonds (federal or local) of countries where serious violations of human rights or a collapse of the governance structure take place as unsustainable. In addition, Robeco will follow applicable sanctions of the UN, EU or US to which it is subject and follows any mandatory (investment) restrictions deriving therefrom.

- 3. The Sub-fund limits investing in companies with an elevated sustainability risk based on ESG risk scores whereas all such investments require separate approval of a dedicated committee that oversees that all investments are substantiated and eligible based on a fundamental review on the sustainability risk.
- 4. The Sub-fund promotes adherence to and conducting business activities in accordance with the United Nations Universal Declaration of Human Rights, the International Labor Organization's (ILO) labor standards, the United Nations Guiding Principles for Business and Human Rights (UNGPs), the United Nations Global Compact (UNGC) and the OECD Guidelines for Multinational Enterprises, by scrutinizing companies that violate these principles.

The Sub-fund has the following E/S characteristics for investments in government and government-related bonds(excluding government owned but not guaranteed):

- 5. The Sub-fund promotes certain minimum environmental and social safeguards through applying exclusion criteria with regards to products and business practices that Robeco believes are detrimental to society and incompatible with sustainable investment strategies. Robeco deems investing in government bonds (federal or local) of countries where serious violations of human rights or a collapse of the governance structure take place as unsustainable. In addition, Robeco will follow applicable sanctions of the UN, EU or US to which it is subject and follows any mandatory (investment) restrictions deriving therefrom.
- 6. The Sub-fund promotes investment in countries that perform well on the RobecoSAM Country Sustainability Ranking. The RobecoSAM Country Sustainability Ranking incorporates a wide range of ESG factors such as aging, corruption, social unrest, political risks and environmental risks.
- 7. The Sub-fund promotes investment in countries with policies and institutional frameworks to prevent and combat corruption.
 - What sustainability indicators are used to measure the attainment of each of the environmental or social characteristics promoted by this financial product?
- 1. The % of the Sub-fund invested in green, social, sustainable and/or sustainability-linked bonds.

The Sub-fund has the following sustainability indicators to measure the attainment of the E/S characteristics of the corporate bonds (including government owned but not guaranteed):

- The % of investments in securities that are on Robeco's Exclusion list as result of the application of Robeco's Exclusion policy.
- 3. The % of corporate holdings with an elevated sustainability risk profile.
- 4. The number of companies that are in violation of the ILO standards, UNGPs, UNGC or OECD Guidelines for Multinational Enterprises and hence are a part of the Enhanced Engagement program.

The Sub-fund has the following sustainability indicators to measure the attainment of the E/S characteristics of the government and government related bonds (excluding government owned but not guaranteed):

- 5. The % of investments in securities that are on Robeco's Exclusion list as result of the application of the Exclusion policy.
- 6. The minimum weighted average score on the Country Sustainable Ranking.
- 7. The % of investments excluded from the Worldwide Governance Indicators (WGI) Control of Corruption ranking.
 - What are the objectives of the sustainable investments that the financial product partially intends to make and how does the sustainable investment contribute to such objectives?

The portion of the sustainable investments are green, social, sustainable and sustainability-linked bonds, and therefore contribute to the environmental objectives under EU Taxonomy. The Subfund does not have an explicit goal for contribution to UN SDGs. If there are corporate investments made then Robeco will use its proprietary SDG framework to examine which issuers make a positive contribution to the UN SDGs and which can be regarded as Sustainable investments as defined under Article 2(17) of SFDR. Positive SDG scores (+1, +2, +3) are regarded as sustainable investments.

January 2023 1020 / 1075

How do the sustainable investments that the financial product partially intends to make, not cause significant harm to any environmental or social sustainable investment objective?

For sustainable investments that are either green, social, sustainable or sustainability-linked bonds, significant harm is avoided by the application of the Robeco's green, social, sustainable or sustainability-linked bond eligibility frameworks.

For corporate investments, Robeco's SDG Framework is considered for the analysis of sustainable investments determined by positive scores on this framework. Robeco's SDG Framework assesses the contribution of companies to the Sustainable Development Goals (SDGs). Many PAI indicators are either directly or indirectly included in the SDG Framework to determine whether a company has significant impacts on the SDGs related to the PAI indicators. A detailed description of the incorporation of principal adverse impacts is available via Robeco's Principal Adverse Impact Statement published on the Robeco website.

—— How have the indicators for adverse impacts on sustainability factors been taken into account?

For sustainable investments that are either green, social, sustainable or sustainability-linked bonds, significant harm is avoided by the application of the Robeco's green, social, sustainable or sustainability-linked bond eligibility framework. As a result, the following adverse impacts are taken into account:

- Table 1, PAI 15 (GHG intensity)
- Table 1, PAI 16 (Investee countries subject to social violations)
- Table 2, PAI 17 (Share of bonds not certified as green under a future EU act setting up an EU Green Bond Standard)

For corporates, Robeco's SDG Framework is considered for the analysis of sustainable investments determined by positive scores on this framework. Robeco's SDG Framework assesses the contribution of companies to the Sustainable Development Goals (SDGs). Many PAI indicators are either directly or indirectly included in the SDG Framework to determine whether a company has significant impacts on the SDGs related to the PAI indicators. A detailed description of the incorporation of Principal Adverse Impact is available via Robeco's Principal Adverse Impact Statement published on the Robeco website.

How are the sustainable investments aligned with the OECD Guidelines for Multinational Enterprises and the UN Guiding Principles on Business and Human Rights? Details:

For the corporate investments, the sustainable investments are aligned with the OECD Guidelines for Multinational Enterprises and the UN Guiding Principles on Business and Human Rights via Robeco's Exclusion Policy.

Robeco's Exclusion Policy includes an explanation of how Robeco acts in accordance with the International Labor Organization (ILO) standards, United Nations Guiding Principles (UNGPs), United Nations Global Compact (UNGC) Principles and the Organization for Economic Co-operation and Development (OECD) Guidelines for Multinational Enterprises and is guided by these international treaties to assess the behavior of companies. Robeco continuously screens its investments for breaches of these principles. In case of a breach, the company will be excluded or engaged with, and is not considered a sustainable investment.

Robeco's SDG Framework screens for breaches on these principles in the final step of the framework. In this step, Robeco checks whether the company concerned has been involved in any controversies. Involvement in any controversy will result in a negative SDG score for the company, meaning it is not a sustainable investment.

In addition, the Sub-fund invest in sovereigns and supranationals, for which sustainable investments defined as green, social, sustainable and/or sustainability-linked bonds from these issuers are not aligned with the OECD Guidelines for Multinational Enterprises and the UN Guiding Principles on Business and Human Rights.

January 2023 1021 / 1075

The EU Taxonomy sets out a "do not significant harm" principle by which Taxonomy-aligned investments should not significantly harm EU Taxonomy objectives and is accompanied by specific EU criteria.

The "do no significant harm" principle applies only to those investments underlying the financial product that take into account the EU criteria for environmentally sustainable economic activities. The investments underlying the remaining portion of this financial product do not take into account the EU criteria for environmentally sustainable economic activities.

Any other sustainable investments must also not significantly harm any environmental or social objectives.



Does this financial product consider principal adverse impacts on sustainability factors?



Yes, _____

The Sub-fund considers principal adverse impacts on sustainability factors as referred to in Annex 1 of the SFDR Delegated Act.

Pre-investment, the following principal adverse impacts on sustainability factors are considered: As part of Country Sustainability ranking, used for The Sub-fundamental analysis of bonds, the following PAIs are considered:

- Table 1, PAI 15 (GHG intensity)
- Table 1, PAI 16 (Investee countries subject to social violations)

In addition, the Sub-fund has E/S promoting characteristics in relation to:

- Table 2, PAI 17 (Share of bonds not certified as green under a future EU act setting up an EU Green Bond Standard)
- Table 3, PAI 21 (Control of Corruption)

Post-investment, the following principal adverse impacts on sustainability factors are taken into account:

- Table 1, PAI 15 (GHG intensity), via Robeco's engagement program

More information is available via Robeco's Principal Adverse Impact Statement, published on Robeco's website. The Sub-fund will periodically report how it has considered the principal adverse impacts of its investments in the Company's annual report, which will be made available each year on or before 30 April at the Sub-fund page highlighted in final section of this document.



No



What investment strategy does this financial product follow?

Robeco All Strategy Euro Bonds is an actively managed fund that invests primarily in euro-denominated government and non-government bonds. The selection of these bonds is based on fundamental analysis as described in the Investment policy strategy paragraph in Appendix I of this Prospectus. The strategy integrates sustainability indicators on a continuous basis as part of the bond selection process. Amongst others, the Sub-fund applies norms-based, activity-based and country-based exclusions, Robeco's good governance policy and considers Principal Adverse Impacts in the investment process.

What are the binding elements of the investment strategy used to select the investments to attain each of the environmental or social characteristics promoted by this financial product?

The investment strategy guides investment decisions based on factors such as investment objectives and risk tolerance.

Principal adverse

impacts are the most

significant negative

investment decisions

environmental, social and employee

matters, respect for

human rights, anti-

corruption and anti-

bribery matters.

on sustainability

factors relating to

impacts of

January 2023 1022 / 1075

1. The Sub-fund invests a minimum of 5% in green, social, sustainable, and/or sustainability-linked bonds.

The Sub-fund has the following binding elements to attain the E/S characteristics for the corporate bonds (including government owned but not guaranteed):

- 2. The Sub-fund's portfolio complies with Robeco's Exclusion Policy (https://www.robeco.com/docm/docu-exclusion-policy.pdf) that is based on exclusion criteria that Robeco believes are detrimental to society and incompatible with sustainable investment strategies. This means that the Sub-fund has 0% exposure to excluded securities, taking into account a grace period. Information with regards to the effects of the exclusions on the Sub-fund's universe can be found at https://www.robeco.com/docm/docu-exclusion-list.pdf.
- 3. Investments with an elevated sustainability risk are defined by Robeco as companies with an ESG Risk Rating of 40 and higher. The Sub-fund is limited to a maximum exposure of 3% to investments with an elevated sustainability risk, based on the market weight in the portfolio taking into account regional differences and benchmark. Each investment with an ESG Risk rating of higher than 40 requires separate approval by a dedicated committee of SI specialists, compliance and risk management that oversees the bottom-up sustainability analysis.
- 4. The Sub-fund scrutinizes investment in companies that are in breach of the ILO standards, UNGPs, UNGC or OECD Guidelines for Multinational Enterprises. If a company in the portfolio breaches one of the international guidelines during the investment period, the company will become part of the Enhanced Engagement program. When engagement is deemed highly unlikely to succeed, the company might be excluded directly.

The Sub-fund has the following binding elements to attain the E/S characteristics for the government and government-related bonds (excluding government owned but not guaranteed):

- 5. The Sub-fund's portfolio complies with Robeco's Exclusion Policy (https://www.robeco.com/docm/docu-exclusion-policy.pdf) that is based on exclusion criteria that Robeco believes are detrimental to society and incompatible with sustainable investment strategies. This means that the Sub-fund has 0% exposure to excluded securities, taking into account a grace period. Information with regards to the effects of the exclusions on the Sub-fund's universe can be found at https://www.robeco.com/docm/docu-exclusion-list.pdf.
- 6. The Sub-fund's portfolio has a minimum weighted average score of at least 6 on Robeco's Country Sustainability Ranking.
- 7. The Sub-fund excludes sovereign bonds issued by the bottom 15% of the Worldwide Governance Indicators (WGI) Control of Corruption ranking.
 - What is the committed minimum rate to reduce the scope of the investments considered prior to the application of that investment strategy?

The Sub-Fund does not commit to a minimum rate to reduce the scope of investments prior to the application of the investment strategy.

What is the policy to assess good governance practices of the investee companies?

Robeco has a Good Governance policy to assess governance practices of companies. The policy describes how Robeco determines if and when a company does not follow good governance practices and is therefore excluded from the initial investment universe for Article 8 and 9 products. Robeco's Good Governance policy applies to the Sub-fund and tests on a set of governance criteria that reflect widely recognized industry-established norms and include topics as employee relations, management structure, tax compliance and remuneration. A link to the good governance test is made available in the final section of this document.

Good governance practices include sound management structures, employee relations, remuneration of staff and tax compliance.

January 2023 1023 / 1075



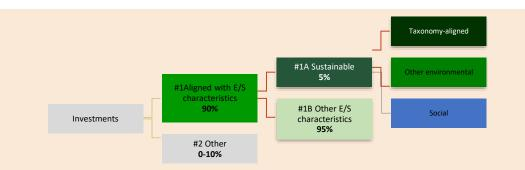
Asset allocation describes the share of investments in specific assets.

Taxonomy-aligned activities are expressed as a share of:

- reflecting the share of revenue from green activities of investee companies
- capital
 expenditure
 (CapEx) showing
 the green
 investments made
 by investee
 companies, e.g. for
 a transition to a
 green economy.
- operational expenditure (OpEx) reflecting green operational activities of investee companies.

What is the asset allocation planned for this financial product?

At least 90% of the investments are aligned with the E/S characteristics of the Sub-fund. The Sub-fund plans to make a minimum of 5% sustainable investments, measured by either being positive scores via Robeco's SDG Framework or investments in green, social, sustainable or sustainability-linked bonds. The investments in the category Other, estimated between 0-10%, are mostly in cash and cash equivalents. The planned asset allocation is monitored continuously, and evaluated on a yearly basis.



#1 Aligned with E/S characteristics includes the investments of the financial product used to attain the environmental or social characteristics promoted by the financial product.

#20ther includes the remaining investments of the financial product which are neither aligned with the environmental or social characteristics, nor are qualified as sustainable investments.

The category **#1 Aligned with E/S characteristics** covers:

- The sub-category **#1A Sustainable** covers sustainable investments with environmental or social objectives.
- The sub-category **#1B Other E/S characteristics** covers investments aligned with the environmental or social characteristics that do not qualify as sustainable investments.

How does the use of derivatives attain the environmental or social characteristics promoted by the financial product?

The Sub-fund does not make use of derivatives to attain the environmental or social characteristics promoted by the financial product. The Sub-fund may make use of derivatives for both hedging, liquidity and efficient portfolio management as well as investment purposes in the global fixed income, money market, interest rates and currency markets. As and when the Sub-fund uses derivatives, the underlying shall comply with the investment policy of the Sub-fund. Where relevant, minimum environmental or social safeguards are taken into account.



To what minimum extent are sustainable investments with an environmental objective aligned with the EU Taxonomy?

0%. The Sub-fund intends to contribute to all environmental objectives under the EU Taxonomy via the investments in Green Bonds. The Sub-fund commits to a minimum share of 0% of Taxonomy-aligned activities. The Sub-fund intends to increase the minimum share of Taxonomy aligned activities for the Sub-fund, based on use of proceeds, once data availability in relation to the EU Taxonomy for Green bonds improves and stabilises.


The Sub-fund will report on Taxonomy-aligned investment in the periodic disclosures. Given the lack of data on the EU Taxonomy for green bonds in the market, Robeco relies on internal analysis for the time being. EU Taxonomy-alignment data is not yet subject to a review by third parties. The expected level of alignment with and without sovereign bonds is the same.


January 2023 1024 / 1075

Enabling activities directly enable other activities to make a substantial contribution to an environmental objective. **Transitional** activities are activities for which low-carbon alternatives are not yet available and among others have greenhouse gas emission levels corresponding to the best performance.

are
sustainable
investments with an
environmental
objective that do
not take into
account the criteria
for environmentally
sustainable
economic activities
under the EU
Taxonomy.

The two graphs below show in green the minimum percentage of investments that are aligned with the EU Taxonomy. As there is no appropriate methodology to determine the Taxonomy-alignment of sovereign bonds*, the first graph shows the Taxonomy alignment in relation to all the investments of the financial product including sovereign bonds, while the second graph shows the Taxonomy alignment only in relation to the investments of the financial product other than sovereign bonds.





- * For the purpose of these graphs, 'sovereign bonds' consist of all sovereign exposures
- What is the minimum share of investments in transitional and enabling activities?

0%.



What is the minimum share of sustainable investments with an environmental objective that are not aligned with the EU Taxonomy?

Green bonds may invest (part of) their use of proceeds in economic activities that do not qualify as environmentally sustainable under the EU Taxonomy, however the Sub-fund does not intend to set a minimum target. While the sum of sustainable investments with an environmental objective and socially sustainable investments always adds up to the Sub-fund's minimum proportion of 5% sustainable investments, we do not commit to a minimum share of sustainable investments with an environmental objective because the Sub-fund's investment strategy does not have a specific environmental investment objective. Therefore, the minimum share of sustainable investments with an environmental objective is 0%.



What is the minimum share of socially sustainable investments?

Social, sustainable or sustainability-linked bonds may invest (part of) their use of proceeds in economic activities that contribute to a social objective, however the Sub-fund does not intend to set a minimum target. While the sum of socially sustainable investments and sustainable investments with an environmental objective always adds up to the Sub-fund's minimum proportion of 5% sustainable investments, we do not commit to a minimum share of socially sustainable investments because the Sub-fund's investment strategy does not have a specific socially sustainable investment objective. Therefore, the minimum share of socially sustainable investments is 0%.



What investments are included under "#2 Other", what is their purpose and are there any minimum environmental or social safeguards?

The type of instruments included under "#2 Other" and their purpose are outlined in Annex I of this Prospectus under the header 'Financial instruments and investment restrictions'. Amongst others, the use of cash, cash equivalents and derivatives is included under "#2 Other". The Sub-fund may make use of derivatives for hedging, liquidity and efficient portfolio management as well as investment purposes (in line with the investment policy). Where relevant, minimum environmental or social safeguards apply to the underlying securities.

January 2023 1025 / 1075



Reference benchmarks are indexes to measure whether the financial product attains the environmental or social characteristics that they promote. Is a specific index designated as a reference benchmark to determine whether this financial product is aligned with the environmental and/or social characteristics that it promotes?

Not applicable.

How is the reference benchmark continuously aligned with each of the environmental or social characteristics promoted by the financial product?

Not applicable.

How is the alignment of the investment strategy with the methodology of the index ensured on a continuous basis?

Not applicable.

- How does the designated index differ from a relevant broad market index?
- Not applicable.
- Where can the methodology used for the calculation of the designated index be found?

Not applicable.



Where can I find more product specific information online?

- More product-specific information can be found on the website: https://www.robeco.com/en/funds/
- Robeco's PAI Statement can be accessed via the following link: https://www.robeco.com/docm/docu-robeco-principal-adverse-impact-statement.pdf
- Robeco's Good Governance test can be accessed via the following link: https://www.robeco.com/docm/docu-robeco-good-governance-policy.pdf

January 2023 1026 / 1075

d) Robeco European High Yield Bonds

Pre-contractual disclosure for the financial products referred to in Article 8, paragraphs 1, 2 and 2a, of Regulation (EU) 2019/2088 and Article 6, first paragraph, of Regulation (EU) 2020/852

Product name: Robeco European High Yield Bonds Legal entity identifier: 21380033AH4QAGYE2R38

Environmental and/or social characteristics

Does this financial product have a sustainable investment objective? Yes No It will make a minimum of It promotes Environmental/Social (E/S) characteristics and while it does not have as sustainable investments with an its objective a sustainable investment, it will environmental objective: % have a minimum proportion of 50% of in economic activities that sustainable investments qualify as environmentally with an environmental objective in economic sustainable under the EU activities that qualify as environmentally Taxonomy sustainable under the EU Taxonomy in economic activities that do with an environmental objective in not qualify as environmentally economic activities that do not qualify as sustainable under the EU environmentally sustainable under the EU Taxonomy Taxonomy with a social objective It will make a minimum of It promotes E/S characteristics, but will not make any sustainable investments sustainable investments with a social objective: ___%

Sustainable investment means an investment in an economic activity that contributes to an environmental or social objective, provided that the investment does not significantly harm any environmental or social objective and that the investee companies follow good governance practices.

a classification system laid down in Regulation (EU) 2020/852, establishing a list of environmentally sustainable economic activities. That Regulation does not lay down a list of socially sustainable economic activities. Sustainable investments with an environmental objective might be aligned with the

Taxonomy or not.

The **EU Taxonomy** is



What environmental and/or social characteristics are promoted by this financial product?

The Sub-fund has the following E/S characteristics:

- 1. The Sub-fund promotes certain minimum environmental and social safeguards through applying exclusion criteria with regards to products and business practices that Robeco believes are detrimental to society and incompatible with sustainable investment strategies.
- The Sub-fund promotes adherence to and conducting business activities in accordance with the United Nations Universal Declaration of Human Rights, the International Labor Organization's (ILO) labor standards, the United Nations Guiding Principles for Business and Human Rights (UNGPs), the

Sustainability indicators measure how the environmental or social characteristics promoted by the financial product are attained.

January 2023 1027 / 1075

- United Nations Global Compact (UNGC) and the OECD Guidelines for Multinational Enterprises, by scrutinizing companies that violate these principles.
- 3. The Sub-fund limits investing in companies with an elevated sustainability risk based on ESG risk scores whereas all such investments require separate approval of a dedicated committee that oversees that all investments are substantiated and eligible based on a fundamental review on the sustainability risk.
- 4. The Sub-fund promotes investment in green, social, sustainable and/or sustainability-linked bonds used to finance environmental and social projects.
 - What sustainability indicators are used to measure the attainment of each of the environmental or social characteristics promoted by this financial product?

The Sub-fund has the following sustainability indicators:

- 1. The % of investments in securities that are on Robeco's Exclusion list as result of the application of Robeco's Exclusion policy.
- 2. The number of companies that are in violation of the ILO standards, UNGPs, UNGC or OECD Guidelines for Multinational Enterprises and hence are a part of the Enhanced Engagement program.
- 3. The % of holdings with an elevated sustainability risk profile.
- 4. The % of the Sub-fund invested in green, social, sustainable and/or sustainability-linked bonds.
 - What are the objectives of the sustainable investments that the financial product partially intends to make and how does the sustainable investment contribute to such objectives?

The sustainable investments aim to contribute to the UN Sustainable Development Goals, that have both social and environmental objectives. Robeco uses its proprietary SDG Framework and related SDG scores to determine which issuers constitute a sustainable investment as referred to in art 2(17) SFDR. Positive SDG scores (+1, +2, +3) are regarded as sustainable investments. Some of the sustainable investments are green bonds, and therefore contribute to the environmental objectives under EU Taxonomy.

How do the sustainable investments that the financial product partially intends to make, not cause significant harm to any environmental or social sustainable investment objective?

The sustainable investments do no significant harm to any environmental or social sustainable investment objective by considering a principal adverse impact and aligning with the OECD Guidelines for Multinational Enterprises and the UN Guiding Principles on Business and Human Rights. In addition, sustainable investments score positively on Robeco's SDG Framework or are assessed by either Robeco's Green Bond Framework or Social Bond Framework, and therefore do not cause significant harm.

How have the indicators for adverse impacts on sustainability factors been taken into account?

For sustainable investments that are either green, social, sustainable or sustainability-linked bonds, significant harm is avoided by the application of the Robeco's green, social, sustainable or sustainability-linked bond eligibility frameworks.

Robeco's SDG Framework is considered for the analysis of sustainable investments determined by positive scores on this framework. Robeco's SDG Framework assesses the contribution of companies to the Sustainable Development Goals (SDGs). Many PAI indicators are either directly or indirectly included in the SDG Framework to determine whether a company has significant impacts on the SDGs related to the PAI indicators. A detailed description of the incorporation of principal adverse impacts is available via Robeco's Principal Adverse Impact Statement published on the Robeco website.

January 2023 1028 / 1075

— How are the sustainable investments aligned with the OECD Guidelines for Multinational Enterprises and the UN Guiding Principles on Business and Human Rights? Details:

The sustainable investments are aligned with the OECD Guidelines for Multinational Enterprises and the UN Guiding Principles on Business and Human Rights via both Robeco's Exclusion Policy and Robeco's SDG Framework.

Robeco's Exclusion Policy includes an explanation of how Robeco acts in accordance with the International Labor Organization (ILO) standards, United Nations Guiding Principles (UNGPs), United Nations Global Compact (UNGC) Principles and the Organization for Economic Co-operation and Development (OECD) Guidelines for Multinational Enterprises and is guided by these international treaties to assess the behavior of companies. Robeco continuously screens its investments for breaches of these principles. In case of a breach, the company will be excluded or engaged with, and is not considered a sustainable investment. Robeco's SDG Framework screens for breaches on these principles in the final step of the framework. In this step, Robeco checks whether the company concerned has been involved in any controversies. Involvement in any controversy will result in a negative SDG score for the company, meaning it is not a sustainable investment.

The EU Taxonomy sets out a "do not significant harm" principle by which Taxonomy-aligned investments should not significantly harm EU Taxonomy objectives and is accompanied by specific EU criteria.

The "do no significant harm" principle applies only to those investments underlying the financial product that take into account the EU criteria for environmentally sustainable economic activities. The investments underlying the remaining portion of this financial product do not take into account the EU criteria for environmentally sustainable economic activities.

Any other sustainable investments must also not significantly harm any environmental or social objectives.



Does this financial product consider principal adverse impacts on sustainability factors?

×

Yes, _____

The Sub-fund considers principal adverse impacts on sustainability factors as referred to in Annex I of the SFDR Delegated Act.

Pre-investment, the following principal adverse impacts on sustainability factors are considered:

- o Via the applied normative and activity-based exclusions, the following PAIs are considered:
- Exposure to companies active in the fossil fuel sector (PAI 4, Table 1)
- Violations of the UN Global Compact Principles and Organisation for Economic Cooperation and Development (OECD) Guidelines for Multinational Enterprises (PAI 10, Table 1)
- Activities negatively affecting biodiversity-sensitive areas (PAI 7, Table 1). The consideration of this
 PAI is currently restricted to applying exclusions to palm oil producing companies and for any
 breaches to the UNGC, UNGP and OECD Guidelines for Multinational Enterprises in relation to
 biodiversity.
- Exposure to controversial weapons (anti-personnel mines, cluster munitions, chemical weapons (PAI 14, Table 1)

Principal adverse impacts are the most significant negative impacts of investment decisions on sustainability factors relating to environmental, social and employee matters, respect for human rights, anticorruption and antibribery matters.

January 2023 1029 / 1075

- o Via the ESG integration process, as part of the investment due diligence policies and procedures, the following PAIs are considered:
- All indicators related to GHG emissions, as part of the required Climate Risk analysis (PAI 1-6, Table 1, PAI 4, Table 2)
- Water and waste indicators (PAI 7-9, Table 1)

Post-investment, the following principal adverse impacts on sustainability factors are taken into account via Robeco's entity engagement program:

- All indicators related to Climate and other environment-related indicators (PAI 1-9, Table 1)
- Violations of the UN Global Compact Principles and Organisation for Economic Cooperation and Development (OECD) Guidelines for Multinational Enterprises (PAI 10, Table 1). On an ongoing basis, the investment universe is scanned for controversial behavior in relation to the aforementioned principles and guidelines.
- In addition, based on a yearly review of Robeco's performance on all mandatory and selected voluntary indicators, holdings of the Sub-fund that cause adverse impact might be selected for engagement.

More information is available via Robeco's Principal Adverse Impact Statement, published on Robeco's website. The Sub-fund will periodically report how it has considered the principal adverse impacts of its investments in the Company's annual report, which will be made available each year on or before 30 April at the Sub-fund page highlighted in final section of this document.





What investment strategy does this financial product follow?

Robeco European High Yield Bonds is an actively managed fund that invests in bonds with a sub-investment grade rating, issued primarily by European and US issuers. The selection of these bonds is based on fundamental analysis as described in the Investment policy strategy paragraph in Appendix I of this Prospectus. The strategy integrates sustainability indicators on a continuous basis as part of the bond selection process. Amongst others, the Sub-fund applies norms-based, activity-based and regional exclusions, Robeco's good governance policy and considers Principal Adverse Impacts in the investment process.

What are the binding elements of the investment strategy used to select the investments to attain each of the environmental or social characteristics promoted by this financial product?

The Sub-fund has the following binding elements:

- The Sub-fund's portfolio complies with Robeco's Exclusion (https://www.robeco.com/docm/docu-exclusion-policy.pdf), that is based on exclusion criteria with regards to products and business practices that Robeco believes are detrimental to society and incompatible with sustainable investment strategies. This means that the Sub-fund has 0% exposure to excluded securities, taking into account a grace period. Information with regards to the the exclusions on the Sub-fund's universe can https://www.robeco.com/docm/docu-exclusion-list.pdf.
- 2. The Sub-fund scrutinizes investment in companies that are in breach of the ILO standards, UNGPs, UNGC or OECD Guidelines for Multinational Enterprises. If a company in the portfolio breaches one of the international guidelines during the investment period, the company will become part of the Enhanced Engagement program.
- 3. Investments with an elevated sustainability risk are defined by Robeco as companies with an ESG Risk Rating of 40 and higher. The Sub-fund is limited to a maximum exposure of 10% to investments with an elevated sustainability risk, based on the market weight in the portfolio taking into account regional differences and benchmark. Each investment with an ESG Risk rating of higher than 40 requires separate approval by a dedicated committee of SI specialists, compliance and risk management that oversees the bottom-up sustainability analysis.

The investment strategy guides investment decisions based on factors such as investment objectives and risk tolerance.

January 2023 1030 / 1075

- 4. The Sub-fund invests a minimum of 2% in green, social, sustainable, and/or sustainability-linked bonds.
 - What is the committed minimum rate to reduce the scope of the investments considered prior to the application of that investment strategy?

The Sub-Fund does not commit to a minimum rate to reduce the scope of investments prior to the application of the investment strategy.

What is the policy to assess good governance practices of the investee companies?

Robeco has a Good Governance policy to assess governance practices of companies. The policy describes how Robeco determines if and when a company does not follow good governance practices and is therefore excluded from the initial investment universe for Article 8 and 9 products. Robeco's Good Governance policy applies to the Sub-fund and tests on a set of governance criteria that reflect widely recognized industry-established norms and include topics as employee relations, management structure, tax compliance and remuneration. A link to the good governance test is made available in the final section of this document.



What is the asset allocation planned for this financial product?

At least 90% of the investments are aligned with the E/S characteristics of the Sub-fund. The Sub-fund plans to make a minimum of 50% sustainable investments, measured by either being positive scores via Robeco's SDG Framework or investments in green, social, sustainable or sustainability-linked bonds. The investments in the category Other, estimated between 0-10%, are mostly in cash and cash equivalents. The planned asset allocation is monitored continuously, and evaluated on a yearly basis.



#1 Aligned with E/S characteristics includes the investments of the financial product used to attain the environmental or social characteristics promoted by the financial product.

#20ther includes the remaining investments of the financial product which are neither aligned with the environmental or social characteristics, nor are qualified as sustainable investments.

The category **#1 Aligned with E/S characteristics** covers:

- The sub-category **#1A Sustainable** covers sustainable investments with environmental or social objectives.
- The sub-category **#1B Other E/S characteristics** covers investments aligned with the environmental or social characteristics that do not qualify as sustainable investments.

How does the use of derivatives attain the environmental or social characteristics promoted by the financial product?

The Sub-fund does not make use of derivatives to attain the environmental or social characteristics promoted by the financial product. The Sub-fund may make use of derivatives for both hedging, liquidity and efficient portfolio management as well as investment purposes in the global fixed income, money market, interest

Asset allocation describes the share of investments in

specific assets.

Good governance practices include

sound management

employee relations,

remuneration of

structures,

staff and tax

compliance.

Taxonomy-aligned activities are expressed as a share of:

- turnover
 reflecting the
 share of revenue
 from green
 activities of
 investee
 companies
- capital
 expenditure
 (CapEx) showing
 the green
 investments made
 by investee
 companies, e.g. for
 a transition to a
 green economy.
- operational expenditure (OpEx) reflecting green operational activities of investee companies.

January 2023 1031 / 1075

Enabling activities directly enable other activities to make a substantial contribution to an environmental objective. **Transitional** activities are activities for which low-carbon alternatives are not vet available and among others have greenhouse gas emission levels corresponding to the best performance.

are sustainable investments with an environmental objective that do not take into account the criteria for environmentally sustainable economic activities under the EU Taxonomy.

rates and currency markets. In case the Sub-fund uses derivatives, the underlying shall comply with the investment policy of the Sub-fund. Where relevant, minimum environmental or social safeguards are taken into account.





To what minimum extent are sustainable investments with an environmental objective aligned with the EU Taxonomy?

0%. The Sub-fund intends to contribute to all 6 environmental objectives under the EU Taxonomy via the investments in green bonds. The Sub-fund commits to a minimum share of 0% of Taxonomy-aligned activities. The Sub-fund intends to increase the minimum share of Taxonomy aligned activities for the Sub-fund, based on use of proceeds, once data availability in relation to the EU Taxonomy for green bonds improves and stabilises.

The Sub-fund will report on Taxonomy-aligned investment in the periodic disclosures. For investments in corporate bonds, the Sub-fund will report on turnover. Given the lack of data on the EU Taxonomy for green bonds in the market, Robeco relies on internal analysis for the time being. EU Taxonomy-alignment data is not yet subject to a review by third parties. The expected level of alignment with and without sovereign bonds is the same.

The two graphs below show in green the minimum percentage of investments that are aligned with the EU Taxonomy. As there is no appropriate methodology to determine the Taxonomy-alignment of sovereign bonds*, the first graph shows the Taxonomy alignment in relation to all the investments of the financial product including sovereign bonds, while the second graph shows the Taxonomy alignment only in relation to the investments of the financial product other than sovereign bonds.





* For the purpose of these graphs, 'sovereign bonds' consist of all sovereign exposures



What is the minimum share of investments in transitional and enabling activities?

0%



What is the minimum share of sustainable investments with an environmental objective that are not aligned with the EU Taxonomy?

Green bonds may invest (part of) their use of proceeds in economic activities that do not qualify as environmentally sustainable under the EU Taxonomy. In addition, the Sub-fund intends to make sustainable investments measured as positive scores via Robeco's SDG Framework. Among those could be investments with environmental objectives that do not qualify as Taxonomy-aligned. The environmental objectives of the Sub-fund are attained by investing in companies that score positively on SDG 12 (Responsible consumption and production), SDG 13 (Climate action), SDG 14 (Life below water), and SDG 15 (Life on land) in Robeco's SDG Framework.

While the sum of sustainable investments with an environmental objective and socially sustainable investments always adds up to the Sub-fund's minimum proportion of 50% sustainable investments, we do not commit to a minimum share of sustainable investments with an environmental objective because the Sub-fund's investment strategy does not have a specific environmental investment objective. Therefore, the minimum share of sustainable investments with an environmental objective is 0%.

January 2023 1032 / 1075

What is the minimum share of socially sustainable investments?

Social, sustainable or sustainability-linked bonds may invest (part of) their use of proceeds in economic activities that contribute to a social objective.

In addition, the Sub-fund intends to make sustainable investments, measured as positive scores via Robeco's SDG Framework. Among those could be investments with social objectives. The social objectives of the Sub-fund are attained by investing in companies that score positively on SDG 1 (No poverty), SDG 2 (Zero hunger), SDG 3 (Good health and well-being), SDG 4 (Quality education), SDG 5 (Gender equality), SDG 6 (Clear water and sanitation), SDG 7 (Affordable and clean energy), SDG 8 (Decent work and economic growth), SDG 9 (Industry, innovation and infrastructure), SDG 10 (Reduced inequalities), SDG 11 (Sustainable cities and communities), SDG 16 (Peace, justice and strong institutions) and SDG 17 (Partnerships for the goals), in Robeco's SDG Framework. While the sum of socially sustainable investments and sustainable investments with an environmental

While the sum of socially sustainable investments and sustainable investments with an environmental objective always adds up to the Sub-fund's minimum proportion of 50% sustainable investments, we do not commit to a minimum share of socially sustainable investments because the Sub-fund's investment strategy does not have a specific socially sustainable investment objective. Therefore, the minimum share of socially sustainable investments is 0%.



What investments are included under "#2 Other", what is their purpose and are there any minimum environmental or social safeguards?

The type of instruments included under "#2 Other" and their purpose are outlined in Annex I of this Prospectus under the header 'Financial instruments and investment restrictions'. Amongst others, the use of cash, cash equivalents and derivatives is included under "#2 Other". The Sub-fund may make use of derivatives for hedging, liquidity and efficient portfolio management as well as investment purposes (in line with the investment policy). Where relevant, minimum environmental or social safeguards apply to the underlying securities.



Reference

indexes to measure whether

the financial

social

benchmarks are

product attains the environmental or

characteristics that

they promote.

Is a specific index designated as a reference benchmark to determine whether this financial product is aligned with the environmental and/or social characteristics that it promotes?

Not applicable.

How is the reference benchmark continuously aligned with each of the environmental or social characteristics promoted by the financial product?

Not applicable.

How is the alignment of the investment strategy with the methodology of the index ensured on a continuous basis?

Not applicable.

How does the designated index differ from a relevant broad market index?

Not applicable.

Where can the methodology used for the calculation of the designated index be found?

Not applicable.



Where can I find more product specific information online?

- More product-specific information can be found on the website: https://www.robeco.com/en/funds/
- Robeco's PAI Statement can be accessed via the following link: https://www.robeco.com/docm/docu-robeco-principal-adverse-impact-statement.pdf

January 2023 1033 / 1075

o Robeco's Good Governance test can be accessed via the following link: https://www.robeco.com/docm/docu-robeco-good-governance-policy.pdf

January 2023 1034 / 1075

e) Robeco Sustainable Asian Bonds

Pre-contractual disclosure for the financial products referred to in Article 8, paragraphs 1, 2 and 2a, of Regulation (EU) 2019/2088 and Article 6, first paragraph, of Regulation (EU) 2020/852

Product name: Robeco Sustainable Asian Bonds Legal entity identifier: 21380096HMIZ4YU8CM47

Environmental and/or social characteristics

Does this financial product have a sustainable investment objective?				
••	Yes	•	* No	
	in economic activities that qualify as environmental wistainable under the EU Taxonomy in economic activities that qualify as environmentally sustainable under the EU Taxonomy in economic activities that do not qualify as environmentally sustainable under the EU Taxonomy	×	It promotes Environmental/Social (E/S) characteristics and while it does not have as its objective a sustainable investment, it will have a minimum proportion of 70% of sustainable investments with an environmental objective in economic activities that qualify as environmentally sustainable under the EU Taxonomy with an environmental objective in economic activities that do not qualify as environmentally sustainable under the EU Taxonomy with a social objective	
	t will make a minimum of sustainable investments with a social objective:%		It promotes E/S characteristics, but will not make any sustainable investments	

an environmental or social objective, provided that the investment does not significantly harm any environmental or social objective and that the investee companies follow good governance practices.

The EU Taxonomy is a classification system laid down in

Sustainable investment means an investment in an

economic activity

that contributes to

Regulation (EU) 2020/852, establishing a list of environmentally sustainable economic activities. That Regulation does not lay down a list of socially sustainable economic activities. Sustainable investments with an environmental objective might be

aligned with the Taxonomy or not.



What environmental and/or social characteristics are promoted by this financial product?

The Sub-fund has the following E/S characteristics:

- 1. The Sub-fund promotes investment in a portfolio that contributes to the Sustainable Development Goals (SDGs).
- 2. The Sub-fund promotes investment in a portfolio that avoid significant harm to the Sustainable Development Goals (SDGs).
- 3. The Sub-fund promotes adherence to and conducting business activities in accordance with the United Nations Universal Declaration of Human Rights, the International Labor Organization's (ILO) labor standards, the United Nations Guiding Principles for Business and Human Rights (UNGPs), the United Nations Global Compact (UNGC) and the OECD Guidelines for Multinational Enterprises.

Sustainability indicators measure how the environmental or social characteristics promoted by the financial product are attained.

January 2023 1035 / 1075

- 4. The Sub-fund promotes certain minimum environmental and social safeguards through applying exclusion criteria with regards to products and business practices that Robeco believes are detrimental to society and incompatible with sustainable investment strategies.
- 5. The Sub-fund limits investing in companies with an elevated sustainability risk based on ESG risk scores whereas all such investments require separate approval of a dedicated committee that oversees that all investments are substantiated and eligible based on a fundamental review on the sustainability risk.
- 6. The Sub-fund promotes investment in green, social, sustainable and/or sustainability-linked bonds used to finance environmental and social projects.

There is no reference benchmark designated for the purpose of attaining the environmental or social characteristics promoted by the Sub-fund.

What sustainability indicators are used to measure the attainment of each of the environmental or social characteristics promoted by this financial product?

The Sub-fund has the following sustainability indicators:

- 1. The proportion of companies that hold a positive or neutral SDG score and the Sub-fund's average company SDG score.
- 2. The proportion of companies that hold a high or medium negative SDG score (-3 or -2) based on the internally developed SDG Framework.
- 3. The number of companies that are in violation of the UNGPs or OECD Guidelines for Multinational Enterprises.
- 4. The % of investments in securities that are on Robeco's Exclusion list as result of the application of Robeco's Exclusion policy.
- 5. The % of holdings with an elevated sustainability risk profile.
- 6. The % of the Sub-fund invested in green, social, sustainable and/or sustainability-linked bonds.
 - What are the objectives of the sustainable investments that the financial product partially intends to make and how does the sustainable investment contribute to such objectives?

The sustainable investments aim to contribute to the UN Sustainable Development Goals, that have both social and environmental objectives. Robeco uses its proprietary SDG Framework and related SDG scores to determine which issuers constitute a sustainable investment as referred to in art 2(17) SFDR. Positive SDG scores (+1, +2, +3) are regarded as sustainable investments.

How do the sustainable investments that the financial product partially intends to make, not cause significant harm to any environmental or social sustainable investment objective?

The sustainable investments do no significant harm to any environmental or social sustainable investment objective by considering a principal adverse impact and aligning with the OECD Guidelines for Multinational Enterprises and the UN Guiding Principles on Business and Human Rights. In addition, sustainable investments score positively on Robeco's SDG Framework, and therefore do not cause significant harm.

How have the indicators for adverse impacts on sustainability factors been taken into account?

A detailed description of the incorporation of principal adverse impacts is available via Robeco's Principal Adverse Impact Statement published on the Robeco website. In this statement, Robeco sets out its approach to identifying and prioritizing principal adverse impact, and how principal adverse impacts are considered as part of Robeco's investment due diligence process and procedures relating to research and analysis, exclusions and restrictions and/or voting and engagement. For sustainable investments, the PAI indicators have been taken into account by ensuring that the investments do no significant harm to any environmental or social objective. For this purpose, many PAI indicators are either directly or indirectly included in Robeco's SDG Framework to determine whether a company has significant impacts on the SDGs related to the PAI indicators.

January 2023 1036 / 1075

— How are the sustainable investments aligned with the OECD Guidelines for Multinational Enterprises and the UN Guiding Principles on Business and Human Rights? Details:

The sustainable investments are aligned with the OECD Guidelines for Multinational Enterprises and the UN Guiding Principles on Business and Human Rights via both Robeco's Exclusion Policy and Robeco's SDG Framework.

Robeco's Exclusion Policy includes an explanation of how Robeco acts in accordance with the International Labor Organization (ILO) standards, United Nations Guiding Principles (UNGPs), United Nations Global Compact (UNGC) Principles and the Organization for Economic Co-operation and Development (OECD) Guidelines for Multinational Enterprises and is guided by these international treaties to assess the behavior of companies. Robeco continuously screens its investments for breaches of these principles. In case of a breach, the company will be excluded or engaged with, and is not considered a sustainable investment. Robeco's SDG Framework screens for breaches on these principles in the final step of the framework. In this step, Robeco checks whether the company concerned has been involved in any controversies. Involvement in any controversy will result in a negative SDG score for the company, meaning it is not a sustainable investment.

The EU Taxonomy sets out a "do not significant harm" principle by which Taxonomy-aligned investments should not significantly harm EU Taxonomy objectives and is accompanied by specific EU criteria.

The "do no significant harm" principle applies only to those investments underlying the financial product that take into account the EU criteria for environmentally sustainable economic activities. The investments underlying the remaining portion of this financial product do not take into account the EU criteria for environmentally sustainable economic activities.

Any other sustainable investments must also not significantly harm any environmental or social objectives.



Does this financial product consider principal adverse impacts on sustainability factors?

×

Yes, _____

The Sub-fund considers principal adverse impacts on sustainability factors as referred to in Annex I of the SFDR Delegated Act.

Pre-investment, Robeco's SDG Framework assesses companies' positive and negative contributions to the Sustainable Development Goals (SDGs). Robeco's SDG Framework directly and/or indirectly screens companies on many of the topics considered by the PAI indicators.

Post-investment, the following principal adverse impacts on sustainability factors are taken into account:

- o Via Robeco's entity engagement program, the following PAIs are considered:
- All indicators related to Climate and other environment-related indicators (PAI 1-9, Table 1)
- Violations of the UN Global Compact Principles and Organisation for Economic Cooperation and Development (OECD) Guidelines for Multinational Enterprises (PAI 10, Table 1). On an ongoing basis, the investment universe is scanned for controversial behavior in relation to the aforementioned principles and guidelines.

Principal adverse impacts are the most significant negative impacts of investment decisions on sustainability factors relating to environmental, social and employee matters, respect for human rights, anticorruption and antibribery matters.

January 2023 1037 / 1075

Good governance practices include sound management structures, employee relations, remuneration of staff and tax compliance.

- In addition, based on a yearly review of Robeco's performance on all mandatory and selected voluntary indicators, holdings of the Sub-fund that cause adverse impact might be selected for engagement.

More information is available via Robeco's Principal Adverse Impact Statement, published on Robeco's website. The Sub-fund will periodically report how it has considered the principal adverse impacts of its investments in the Company's annual report, which will be made available each year on or before 30 April at the Sub-fund page highlighted in final section of this document.

No



What investment strategy does this financial product follow?

Robeco Sustainable Asian Bonds is an actively managed fund that invests in corporate and government bonds in Asia. The selection of these bonds is based on fundamental analysis as described in the Investment policy strategy paragraph in Appendix I of this Prospectus. The strategy integrates sustainability indicators on a continuous basis as part of the bond selection process. Amongst others, the Sub-fund applies norms-based, activity-based and regional exclusions, Robeco's good governance policy and considers Principal Adverse Impacts in the investment process.

What are the binding elements of the investment strategy used to select the investments to attain each of the environmental or social characteristics promoted by this financial product?

The Sub-fund has the following binding elements:

- 1. For corporate bond investments, at least 80% of the Sub-fund is invested in companies with a positive or neutral SDG score. No more than 20% can be invested in a holding with a low-negative score. The average company SDG score of the Sub-fund is greater than zero.
- 2. For corporate bond investments, the Sub-fund excludes all high or medium negative SDG scores (- 3 or -2).
- 3. The Sub-fund avoids investment in companies that are in breach of the ILO standards, UNGPs, UNGC or OECD Guidelines for Multinational Enterprises. Companies that breach these international norms will be excluded from the investment universe.
- Sub-fund's portfolio complies Robeco's Exclusion 4. The with Policy (https://www.robeco.com/docm/docu-exclusion-policy.pdf), that is based on exclusion criteria with regards to products and business practices that Robeco believes are detrimental to society and incompatible with sustainable investment strategies. This means that the Sub-fund has 0% exposure to excluded securities, taking into account a grace period. Information with regards to the effects of the exclusions on the Sub-fund's universe can be https://www.robeco.com/docm/docu-exclusion-list.pdf
- 5. Investments with an elevated sustainability risk are defined by Robeco as companies with an ESG Risk Rating of 40 and higher. The Sub-fund is limited to a maximum exposure of 10% to investments with an elevated sustainability risk, based on the market weight in the portfolio taking into account regional differences and benchmark. Each investment with an ESG Risk rating of higher than 40 requires separate approval by a dedicated committee of SI specialists, compliance and risk management that oversees the bottom-up sustainability analysis.
- 6. The Sub-fund invests a minimum of 5% in green, social, sustainable, and/or sustainability-linked bonds.
 - What is the committed minimum rate to reduce the scope of the investments considered prior to the application of that investment strategy?

The Sub-Fund does not commit to a minimum rate to reduce the scope of investments prior to the application of the investment strategy.

What is the policy to assess good governance practices of the investee companies?

The investment strategy guides investment decisions based on factors such as investment objectives and risk tolerance.

January 2023 1038 / 1075

Robeco has a Good Governance policy to assess governance practices of companies. The policy describes how Robeco determines if and when a company does not follow good governance practices and is therefore excluded from the initial investment universe for Article 8 and 9 products. Robeco's Good Governance policy applies to the Sub-fund and tests on a set of governance criteria that reflect widely recognized industry-established norms and include topics as employee relations, management structure, tax compliance and remuneration. A link to the good governance test is made available in the final section of this document.



What is the asset allocation planned for this financial product?

At least 90% of the investments are aligned with the E/S characteristics of the Sub-fund. The Sub-fund plans to make a minimum of 70% sustainable investments, measured by positive scores via Robeco's SDG Framework. The investments in the category Other, estimated between 0-10%, are mostly in cash and cash equivalents. The planned asset allocation is monitored continuously, and evaluated on a yearly basis.

Asset allocation describes the share of investments in specific assets.

Taxonomy-aligned activities are expressed as a share of:

- turnover
 reflecting the
 share of revenue
 from green
 activities of
 investee
 companies
- capital
 expenditure
 (CapEx) showing
 the green
 investments made
 by investee
 companies, e.g. for
 a transition to a
 green economy.
- operational expenditure (OpEx) reflecting green operational activities of investee companies.



#1 Aligned with E/S characteristics includes the investments of the financial product used to attain the environmental or social characteristics promoted by the financial product.

#20ther includes the remaining investments of the financial product which are neither aligned with the environmental or social characteristics, nor are qualified as sustainable investments.

The category #1 Aligned with E/S characteristics covers:

- The sub-category **#1A Sustainable** covers sustainable investments with environmental or social objectives.
- The sub-category **#1B Other E/S characteristics** covers investments aligned with the environmental or social characteristics that do not qualify as sustainable investments.

How does the use of derivatives attain the environmental or social characteristics promoted by the financial product?

The Sub-fund does not make use of derivatives to attain the environmental or social characteristics promoted by the financial product. The Sub-fund may make use of derivatives for both hedging, liquidity and efficient portfolio management as well as investment purposes in the global fixed income, money market, interest rates and currency markets. In case the Sub-fund uses derivatives, the underlying shall comply with the investment policy of the Sub-fund. Where relevant, minimum environmental or social safeguards are taken into account.



To what minimum extent are sustainable investments with an environmental objective aligned with the EU Taxonomy?

O%. The Sub-fund does not intend to make Taxonomy-aligned investments. It cannot be excluded that among the Sub-fund's holdings certain investments are Taxonomy aligned. The Sub-fund will report on Taxonomy-aligned investment in the periodic disclosures. In the future, once data-availability in relation to the EU Taxonomy will improve, Robeco might consider setting a target based on turnover or CAPEX. Robeco currently relies on third-party data in relation to the EU Taxonomy, including data in relation to companies that do not disclose on the EU Taxonomy alignment of their activities. EU Taxonomy-alignment data is not yet subject to a review by third


January 2023 1039 / 1075


Enabling activities directly enable other activities to make a substantial contribution to an environmental objective. **Transitional** activities are activities for which low-carbon alternatives are not yet available and among others have greenhouse gas emission levels corresponding to the best performance.

are
sustainable
investments with an
environmental
objective that do
not take into
account the criteria
for environmentally
sustainable
economic activities
under the EU
Taxonomy.

parties. At this moment, the expected level of alignment with and without sovereign bonds is the same.

The two graphs below show in green the minimum percentage of investments that are aligned with the EU Taxonomy. As there is no appropriate methodology to determine the Taxonomy-alignment of sovereign bonds*, the first graph shows the Taxonomy alignment in relation to all the investments of the financial product including sovereign bonds, while the second graph shows the Taxonomy alignment only in relation to the investments of the financial product other than sovereign bonds.





- * For the purpose of these graphs, 'sovereign bonds' consist of all sovereign exposures
- What is the minimum share of investments in transitional and enabling activities?

0%



What is the minimum share of sustainable investments with an environmental objective that are not aligned with the EU Taxonomy?

Green bonds may invest (part of) their use of proceeds in economic activities that do not qualify as environmentally sustainable under the EU Taxonomy. In addition, the Sub-fund intends to make sustainable investments measured as positive scores via Robeco's SDG Framework. Among those could be investments with environmental objectives that do not qualify as Taxonomy-aligned. The environmental objectives of the Sub-fund are attained by investing in companies that score positively on SDG 12 (Responsible consumption and production), SDG 13 (Climate action), SDG 14 (Life below water), and SDG 15 (Life on land) in Robeco's SDG Framework.

While the sum of sustainable investments with an environmental objective and socially sustainable investments always adds up to the Sub-fund's minimum proportion of 50% sustainable investments, we do not commit to a minimum share of sustainable investments with an environmental objective because the Sub-fund's investment strategy does not have a specific environmental investment objective. Therefore, the minimum share of sustainable investments with an environmental objective is 0%.



What is the minimum share of socially sustainable investments?

Social, sustainable or sustainability-linked bonds may invest (part of) their use of proceeds in economic activities that contribute to a social objective.

In addition, the Sub-fund intends to make sustainable investments, measured as positive scores via Robeco's SDG Framework. Among those could be investments with social objectives. The social objectives of the Sub-fund are attained by investing in companies that score positively on SDG 1 (No poverty), SDG 2 (Zero hunger), SDG 3 (Good health and well-being), SDG 4 (Quality education), SDG 5 (Gender equality), SDG 6 (Clear water and sanitation), SDG 7 (Affordable and clean energy), SDG 8 (Decent work and economic growth), SDG 9 (Industry, innovation and infrastructure), SDG 10 (Reduced inequalities), SDG 11 (Sustainable cities and communities), SDG 16 (Peace, justice and strong institutions) and SDG 17 (Partnerships for the goals), in Robeco's SDG Framework.

While the sum of socially sustainable investments and sustainable investments with an environmental objective always adds up to the Sub-fund's minimum proportion of 50% sustainable investments, we do not commit to a minimum share of socially sustainable investments because the Sub-fund's

January 2023 1040 / 1075

investment strategy does not have a specific socially sustainable investment objective. Therefore, the minimum share of socially sustainable investments is 0%.



What investments are included under "#2 Other", what is their purpose and are there any minimum environmental or social safeguards?

The type of instruments included under "#2 Other" and their purpose are outlined in Annex I of this Prospectus under the header 'Financial instruments and investment restrictions'. Amongst others, the use of cash, cash equivalents and derivatives is included under "#2 Other". The Sub-fund may make use of derivatives for hedging, liquidity and efficient portfolio management as well as investment purposes (in line with the investment policy). Where relevant, minimum environmental or social safeguards apply to the underlying securities.



Reference benchmarks are

indexes to

the financial product attains the

social

measure whether

environmental or

characteristics that

they promote.

Is a specific index designated as a reference benchmark to determine whether this financial product is aligned with the environmental and/or social characteristics that it promotes?

Not applicable.

How is the reference benchmark continuously aligned with each of the environmental or social characteristics promoted by the financial product?

Not applicable.

How is the alignment of the investment strategy with the methodology of the index ensured on a continuous basis?

Not applicable.

How does the designated index differ from a relevant broad market index?

Not applicable.

Where can the methodology used for the calculation of the designated index be found?

Not applicable.



Where can I find more product specific information online?

- More product-specific information can be found on the website: https://www.robeco.com/en/funds/
- Robeco's PAI Statement can be accessed via the following link: https://www.robeco.com/docm/docu-robeco-principal-adverse-impact-statement.pdf
- O Robeco's Good Governance test can be accessed via the following link: https://www.robeco.com/docm/docu-robeco-good-governance-policy.pdf

January 2023 1041 / 1075

f) RobecoSAM Euro SDG Credits

Pre-contractual disclosure for the financial products referred to in Article 8, paragraphs 1, 2 and 2a, of Regulation (EU) 2019/2088 and Article 6, first paragraph, of Regulation (EU) 2020/852

Product name: RobecoSAM Euro SDG Credits Legal entity identifier: 213800MQYJBFHGNZW597

Environmental and/or social characteristics

Does this financial product have a sustainable investment objective?				
Yes	•	No × No		
in economy qualify as sustainably Taxonomy in economy not qualify	estments with an objective:% nic activities that environmentally e under the EU nic activities that do y as environmentally e under the EU	It promotes Environmental/Social (E/S) characteristics and while it does not have as its objective a sustainable investment, it will have a minimum proportion of 70% of sustainable investments with an environmental objective in economic activities that qualify as environmentally sustainable under the EU Taxonomy with an environmental objective in economic activities that do not qualify as environmentally sustainable under the EU Taxonomy with a social objective		
It will make a m sustainable inve social objective	estments with a	It promotes E/S characteristics, but will not make any sustainable investments		

investment means an investment in an economic activity that contributes to an environmental or social objective, provided that the investment does not significantly harm any environmental or social objective and that the investee companies follow good governance practices.

Sustainable

The EU Taxonomy is a classification system laid down in Regulation (EU) 2020/852, establishing a list of environmentally sustainable economic activities. That Regulation does not lay down a list of socially sustainable economic activities.

Sustainable

investments with an environmental objective might be aligned with the Taxonomy or not.



Sustainability indicators measure how the environmental or social characteristics promoted by the financial product are attained.

What environmental and/or social characteristics are promoted by this financial product?

The Sub-fund has the following E/S characteristics:

- 1. The Sub-fund promotes investment in a portfolio that contributes to the Sustainable Development
- 2. The Sub-fund promotes certain minimum environmental and social safeguards through applying exclusion criteria with regards to products and business practices that Robeco believes are detrimental to society and incompatible with sustainable investment strategies.
- 3. The Sub-fund promotes adherence to and conducting business activities in accordance with the United Nations Universal Declaration of Human Rights, the International Labor Organization's (ILO)

January 2023 1042 / 1075

labor standards, the United Nations Guiding Principles for Business and Human Rights (UNGPs), the United Nations Global Compact (UNGC) and the OECD Guidelines for Multinational Enterprises.

4. The Sub-fund promotes investment in green, social, sustainable and/or sustainability-linked bonds used to finance environmental and social projects.

There is no reference benchmark designated for the purpose of attaining the environmental or social characteristics promoted by the Sub-fund.

What sustainability indicators are used to measure the attainment of each of the environmental or social characteristics promoted by this financial product?

The Sub-fund has the following sustainability indicators:

- 1. The number of companies that hold a positive or neutral SDG score based on the internally developed SDG Framework.
- 2. The % of investments in securities that are on Robeco's Exclusion list as result of the application of Robeco's Exclusion policy.
- 3. The number of holdings that are in violation of the ILO standards, UNGPs, UNGC or OECD Guidelines for Multinational Enterprises.
- 4. The % of the Sub-fund invested in green, social, sustainable and/or sustainability-linked bonds.
 - What are the objectives of the sustainable investments that the financial product partially intends to make and how does the sustainable investment contribute to such objectives?

The sustainable investments aim to contribute to the UN Sustainable Development Goals, that have both social and environmental objectives. Robeco uses its proprietary SDG Framework and related SDG scores to determine which issuers constitute a sustainable investment as referred to in art 2(17) SFDR. Positive SDG scores (+1, +2, +3) are regarded as sustainable investments.

How do the sustainable investments that the financial product partially intends to make, not cause significant harm to any environmental or social sustainable investment objective?

The sustainable investments do no significant harm to any environmental or social sustainable investment objective by considering a principal adverse impact and aligning with the OECD Guidelines for Multinational Enterprises and the UN Guiding Principles on Business and Human Rights. In addition, sustainable investments score positively on Robeco's SDG Framework, and therefore do not cause significant harm.

How have the indicators for adverse impacts on sustainability factors been taken into account?

A detailed description of the incorporation of principal adverse impacts is available via Robeco's Principal Adverse Impact Statement published on the Robeco website. In this statement, Robeco sets out its approach to identifying and prioritizing principal adverse impact, and how principal adverse impacts are considered as part of Robeco's investment due diligence process and procedures relating to research and analysis, exclusions and restrictions and/or voting and engagement. For sustainable investments, the PAI indicators have been taken into account by ensuring that the investments do no significant harm to any environmental or social objective. For this purpose, many PAI indicators are either directly or indirectly included in Robeco's SDG Framework to determine whether a company has significant impacts on the SDGs related to the PAI indicators.

How are the sustainable investments aligned with the OECD Guidelines for Multinational Enterprises and the UN Guiding Principles on Business and Human Rights? Details:

The sustainable investments are aligned with the OECD Guidelines for Multinational Enterprises and the UN Guiding Principles on Business and Human Rights via both Robeco's Exclusion Policy as well as Robeco's SDG Framework.

Robeco's Exclusion Policy includes an explanation of how Robeco acts in accordance with the International Labor Organization (ILO) standards, United Nations Guiding Principles

January 2023 1043 / 1075

(UNGPs), United Nations Global Compact (UNGC) Principles and the Organization for Economic Co-operation and Development (OECD) Guidelines for Multinational Enterprises and is guided by these international treaties to assess the behavior of companies. Robeco continuously screens its investments for breaches of these principles. In case of a breach, the company will be excluded or engaged with, and is not considered a sustainable investment. Robeco's SDG Framework screens for breaches on these principles in the final step of the framework. In this step, Robeco checks whether the company concerned has been involved in any controversies. Involvement in any controversy will result in a negative SDG score for the company, meaning it is not a sustainable investment.

The EU Taxonomy sets out a "do not significant harm" principle by which Taxonomy-aligned investments should not significantly harm EU Taxonomy objectives and is accompanied by specific EU criteria.

The "do no significant harm" principle applies only to those investments underlying the financial product that take into account the EU criteria for environmentally sustainable economic activities. The investments underlying the remaining portion of this financial product do not take into account the EU criteria for environmentally sustainable economic activities.

Any other sustainable investments must also not significantly harm any environmental or social objectives.



Does this financial product consider principal adverse impacts on sustainability factors?

×

Yes.

The Sub-fund considers principal adverse impacts on sustainability factors as referred to in Annex I of the SFDR Delegated Act.

Pre-investment, Robeco's SDG Framework assesses companies' positive and negative contributions to the Sustainable Development Goals (SDGs). Robeco's SDG Framework directly and/or indirectly screens companies on many of the topics considered by the PAI indicators.

Post-investment, the following principal adverse impacts on sustainability factors are taken into account:

- Via Robeco's entity engagement program, the following PAIs are considered:
- All indicators related to Climate and other environment-related indicators (PAI 1-9, Table 1)
- Violations of the UN Global Compact Principles and Organisation for Economic Cooperation and Development (OECD) Guidelines for Multinational Enterprises (PAI 10, Table 1). On an ongoing basis, the investment universe is scanned for controversial behavior in relation to the aforementioned principles and guidelines.
- In addition, based on a yearly review of Robeco's performance on all mandatory and selected voluntary indicators, holdings of the Sub-fund that cause adverse impact might be selected for engagement.

More information is available via Robeco's Principal Adverse Impact Statement, published on Robeco's website. The Sub-fund will periodically report how it has considered the principal adverse impacts of its investments in the Company's annual report, which will be made available each year on or before 30 April at the Sub-fund page highlighted in final section of this document.

Nο

Principal adverse impacts are the most significant negative impacts of investment decisions on sustainability factors relating to environmental, social and employee matters, respect for human rights, anticorruption and antibribery matters.

January 2023 1044 / 1075



The investment strategy guides investment decisions based on factors such as investment objectives and risk tolerance.

Good governance practices include sound management structures, employee relations, remuneration of staff and tax compliance.

What investment strategy does this financial product follow?

RobecoSAM Euro SDG Credits is an actively managed fund and provides a diversified exposure to the Euro investment grade credit market. The selection of these bonds is based on fundamental analysis as described in the Investment policy strategy paragraph in Appendix I of this Prospectus. The strategy integrates sustainability indicators on a continuous basis as part of the bond selection process. Amongst others, the Sub-fund applies norms-based, activity-based and regional exclusions, Robeco's good governance policy and considers Principal Adverse Impacts in the investment process.

What are the binding elements of the investment strategy used to select the investments to attain each of the environmental or social characteristics promoted by this financial product?

The Sub-fund has the following binding elements:

- The Sub-fund is solely invested in companies that hold a positive or neutral SDG score.
- 2. The Sub-fund's portfolio complies with Robeco's Exclusion Policy (https://www.robeco.com/docm/docu-exclusion-policy.pdf), that is based on exclusion criteria with regards to products and business practices that Robeco believes are detrimental to society and incompatible with sustainable investment strategies. This means that the Sub-fund has 0% exposure to excluded securities, taking into account a grace period. Information with regards to the effects of the exclusions on the Sub-fund's universe can be found at https://www.robeco.com/docm/docu-exclusion-list.pdf.
- 3. The Sub-fund avoids investment in companies that are in breach of the ILO standards, UNGPs, UNGC or OECD Guidelines for Multinational Enterprises. Companies that breach the international norms will be excluded from the investment universe.
- 4. The Sub-fund invests a minimum of 10% in green, social, sustainable, and/or sustainability-linked bonds.
 - What is the committed minimum rate to reduce the scope of the investments considered prior to the application of that investment strategy?

The Sub-Fund does not commit to a minimum rate to reduce the scope of investments prior to the application of the investment strategy.

What is the policy to assess good governance practices of the investee companies?

Robeco has a Good Governance policy to assess governance practices of companies. The policy describes how Robeco determines if and when a company does not follow good governance practices and is therefore excluded from the initial investment universe for Article 8 and 9 products. Robeco's Good Governance policy applies to the Sub-fund and tests on a set of governance criteria that reflect widely recognized industry-established norms and include topics as employee relations, management structure, tax compliance and remuneration. A link to the good governance test is made available in the final section of this document.

January 2023 1045 / 1075



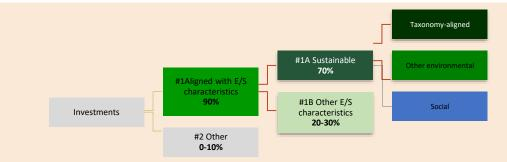
Asset allocation describes the share of investments in specific assets.

Taxonomy-aligned activities are expressed as a share of:

- turnover
 reflecting the
 share of revenue
 from green
 activities of
 investee
 companies
- capital
 expenditure
 (CapEx) showing
 the green
 investments made
 by investee
 companies, e.g. for
 a transition to a
 green economy.
- operational expenditure (OpEx) reflecting green operational activities of investee companies.

What is the asset allocation planned for this financial product?

At least 90% of the investments are aligned with the E/S characteristics of the Sub-fund. The Sub-fund plans to make a minimum of 70% sustainable investments, measured by positive scores via Robeco's SDG Framework. The investments in the category Other, estimated between 0-10%, are mostly in cash and cash equivalents. The planned asset allocation is monitored continuously, and evaluated on a yearly basis.



#1 Aligned with E/S characteristics includes the investments of the financial product used to attain the environmental or social characteristics promoted by the financial product.

#20ther includes the remaining investments of the financial product which are neither aligned with the environmental or social characteristics, nor are qualified as sustainable investments.

The category **#1 Aligned with E/S characteristics** covers:

- The sub-category **#1A Sustainable** covers sustainable investments with environmental or social objectives.
- The sub-category **#1B Other E/S characteristics** covers investments aligned with the environmental or social characteristics that do not qualify as sustainable investments.

How does the use of derivatives attain the environmental or social characteristics promoted by the financial product?

The Sub-fund does not make use of derivatives to attain the environmental or social characteristics promoted by the financial product. The Sub-fund may make use of derivatives for both hedging, liquidity and efficient portfolio management as well as investment purposes. Exchange traded and over-the-counter derivatives are permitted, including but not limited to futures, swaps, options and currency forwards. Whilst the Sub-fund may use derivatives both for investment purposes as well as for hedging and efficient portfolio management, it does not utilize derivatives for such purposes outside the intended share of investments allocated to the 'Other' category.

In case the Sub-fund uses derivatives, the underlying shall comply with the investment policy. Where relevant, minimum environmental or social safeguards are taken into account.



To what minimum extent are sustainable investments with an environmental objective aligned with the EU Taxonomy?

0%. The Sub-fund intends to contribute to all 6 environmental objectives under the EU Taxonomy via the investments in green bonds. The Sub-fund commits to a minimum share of 0% of Taxonomy-aligned activities. The Sub-fund intends to increase the minimum share of Taxonomy aligned activities for the Sub-fund, based on use of proceeds, once data availability in relation to the EU Taxonomy for green bonds improves and stabilises.

The Sub-fund will report on Taxonomy-aligned investment in the periodic disclosures. For investments in corporate bonds, the Sub-fund will report on turnover. Given the lack of data on the EU Taxonomy for green bonds in the market, Robeco relies on internal analysis for the time being. EU Taxonomy-alignment data is not yet subject to a review by third parties. The expected level of alignment with and without sovereign bonds is the same.


January 2023 1046 / 1075

Enabling activities directly enable other activities to make a substantial contribution to an environmental objective. **Transitional** activities are activities for which low-carbon alternatives are not yet available and among others have greenhouse gas emission levels corresponding to the best performance.

are sustainable investments with an environmental objective that do not take into account the criteria for environmentally sustainable economic activities under the EU Taxonomy.

The two graphs below show in green the minimum percentage of investments that are aligned with the EU Taxonomy. As there is no appropriate methodology to determine the Taxonomy-alignment of sovereign bonds*, the first graph shows the Taxonomy alignment in relation to all the investments of the financial product including sovereign bonds, while the second graph shows the Taxonomy alignment only in relation to the investments of the financial product other than sovereign bonds.





- * For the purpose of these graphs, 'sovereign bonds' consist of all sovereign exposures
- What is the minimum share of investments in transitional and enabling activities?
 0%.



What is the minimum share of sustainable investments with an environmental objective that are not aligned with the EU Taxonomy?

Green bonds may invest (part of) their use of proceeds in economic activities that do not qualify as environmentally sustainable under the EU Taxonomy. In addition, the Sub-fund intends to make sustainable investments measured as positive scores via Robeco's SDG Framework. Among those could be investments with environmental objectives that do not qualify as Taxonomy-aligned. The environmental objectives of the Sub-fund are attained by investing in companies that score positively on SDG 12 (Responsible consumption and production), SDG 13 (Climate action), SDG 14 (Life below water), and SDG 15 (Life on land) in Robeco's SDG Framework.

While the sum of sustainable investments with an environmental objective and socially sustainable investments always adds up to the Sub-fund's minimum proportion of 70% sustainable investments, we do not commit to a minimum share of sustainable investments with an environmental objective because the Sub-fund's investment strategy does not have a specific environmental investment objective. Therefore, the minimum share of sustainable investments with an environmental objective is 0%.



What is the minimum share of socially sustainable investments?

Social, sustainable or sustainability-linked bonds may invest (part of) their use of proceeds in economic activities that contribute to a social objective. In addition, the Sub-fund intends to make sustainable investments, measured as positive scores via Robeco's SDG Framework. Among those could be investments with social objectives. The social objectives of the Sub-fund are attained by investing in companies that score positively on SDG 1 (No poverty), SDG 2 (Zero hunger), SDG 3 (Good health and well-being), SDG 4 (Quality education), SDG 5 (Gender equality), SDG 6 (Clear water and sanitation), SDG 7 (Affordable and clean energy), SDG 8 (Decent work and economic growth), SDG 9 (Industry, innovation and infrastructure), SDG 10 (Reduced inequalities), SDG 11 (Sustainable cities and communities), SDG 16 (Peace, justice and strong institutions) and SDG 17 (Partnerships for the goals), in Robeco's SDG Framework.

While the sum of socially sustainable investments and sustainable investments with an environmental objective always adds up to the Sub-fund's minimum proportion of 70% sustainable investments, we do not commit to a minimum share of socially sustainable investments because the Sub-fund's investment strategy does not have a specific socially sustainable investment objective. Therefore, the minimum share of socially sustainable investments is 0%.

January 2023 1047 / 1075



What investments are included under "#2 Other", what is their purpose and are there any minimum environmental or social safeguards?

The type of instruments included under "#2 Other" and their purpose are outlined in Annex I of this Prospectus under the header 'Financial instruments and investment restrictions'. Amongst others, the use of cash, cash equivalents and derivatives is included under "#2 Other". The Sub-fund may make use of derivatives for hedging, liquidity and efficient portfolio management as well as investment purposes (in line with the investment policy). Where relevant, minimum environmental or social safeguards apply to the underlying securities.



Reference

indexes to

social

benchmarks are

measure whether the financial

product attains the

characteristics that

they promote.

environmental or

Is a specific index designated as a reference benchmark to determine whether this financial product is aligned with the environmental and/or social characteristics that it promotes?

Not applicable.

How is the reference benchmark continuously aligned with each of the environmental or social characteristics promoted by the financial product?

Not applicable.

How is the alignment of the investment strategy with the methodology of the index ensured on a continuous basis?

Not applicable.

How does the designated index differ from a relevant broad market index?

Not applicable.

Where can the methodology used for the calculation of the designated index be found?

Not applicable.



Where can I find more product specific information online?

- More product-specific information can be found on the website: https://www.robeco.com/en/funds/
- o Robeco's PAI Statement can be accessed via the following link: https://www.robeco.com/docm/docu-robeco-principal-adverse-impact-statement.pdf
- Robeco's Good Governance test can be accessed via the following link: https://www.robeco.com/docm/docu-robeco-good-governance-policy.pdf

January 2023 1048 / 1075

g) Robeco Financial Institutions Bonds

Pre-contractual disclosure for the financial products referred to in Article 8, paragraphs 1, 2 and 2a, of Regulation (EU) 2019/2088 and Article 6, first paragraph, of Regulation (EU) 2020/852

Product name: Robeco Financial Institutions Bonds Legal entity identifier: 213800M7K3R9AYOXVL19

Environmental and/or social characteristics

Does this financial product have a sust	Does this financial product have a sustainable investment objective?				
• • Yes	• No				
It will make a minimum of sustainable investments with an environmental objective:% in economic activities that qualify as environmentally sustainable under the EU Taxonomy in economic activities that do not qualify as environmentally sustainable under the EU Taxonomy	 It promotes Environmental/Social (E/S) characteristics and while it does not have as its objective a sustainable investment, it will have a minimum proportion of 70% of sustainable investments with an environmental objective in economic activities that qualify as environmentally sustainable under the EU Taxonomy with an environmental objective in economic activities that do not qualify as environmentally sustainable under the EU Taxonomy with a social objective 				
It will make a minimum of sustainable investments with a social objective:%	It promotes E/S characteristics, but will not make any sustainable investments				

establishing a list of environmentally sustainable economic activities. That Regulation does not lay down a list of socially sustainable economic activities. Sustainable investments with an environmental objective might be

aligned with the Taxonomy or not.

The **EU Taxonomy** is a classification system laid down in Regulation (EU) 2020/852,

Sustainable investment means an investment in an

economic activity

social objective, provided that the investment does not significantly harm any environmental or social objective and that the investee companies

follow good governance practices.

that contributes to an environmental or



What environmental and/or social characteristics are promoted by this financial product?

The Sub-fund has the following E/S characteristics:

- 1. The Sub-fund promotes certain minimum environmental and social safeguards through applying exclusion criteria with regards to products and business practices that Robeco believes are detrimental to society and incompatible with sustainable investment strategies.
- The Sub-fund promotes adherence to and conducting business activities in accordance with the United Nations Universal Declaration of Human Rights, the International Labor Organization's (ILO) labor standards, the United Nations Guiding Principles for Business and Human Rights (UNGPs), the United Nations Global Compact (UNGC) and the OECD Guidelines for Multinational Enterprises, by scrutinizing companies that violate these principles.

Sustainability indicators measure how the environmental or social characteristics promoted by the financial product are attained.

January 2023 1049 / 1075



- 3. The Sub-fund limits investing in companies with an elevated sustainability risk based on ESG risk scores whereas all such investments require separate approval of a dedicated committee that oversees that all investments are substantiated and eligible based on a fundamental review on the sustainability risk.
- 4. The Sub-fund promotes investment in green, social, sustainable and/or sustainability-linked bonds used to finance environmental and social projects.
 - What sustainability indicators are used to measure the attainment of each of the environmental or social characteristics promoted by this financial product?

The Sub-fund has the following sustainability indicators:

- 1. The % of investments in securities that are on Robeco's Exclusion list as result of the application of Robeco's Exclusion policy.
- 2. The number of companies that are in violation of the ILO standards, UNGPs, UNGC or OECD Guidelines for Multinational Enterprises and hence are a part of the Enhanced Engagement program.
- 3. The % of holdings with an elevated sustainability risk profile.
- 4. The % of the Sub-fund invested in green, social, sustainable and/or sustainability-linked bonds.
 - What are the objectives of the sustainable investments that the financial product partially intends to make and how does the sustainable investment contribute to such objectives?

The sustainable investments aim to contribute to the UN Sustainable Development Goals, that have both social and environmental objectives. Robeco uses its proprietary SDG Framework and related SDG scores to determine which issuers constitute a sustainable investment as referred to in art 2(17) SFDR. Positive SDG scores (+1, +2, +3) are regarded as sustainable investments. Some of the sustainable investments are green bonds, and therefore contribute to the environmental objectives under EU Taxonomy.

How do the sustainable investments that the financial product partially intends to make, not cause significant harm to any environmental or social sustainable investment objective?

The sustainable investments do no significant harm to any environmental or social sustainable investment objective by considering a principal adverse impact and aligning with the OECD Guidelines for Multinational Enterprises and the UN Guiding Principles on Business and Human Rights. In addition, sustainable investments score positively on Robeco's SDG Framework or are assessed by either Robeco's Green Bond Framework or Social Bond Framework, and therefore do not cause significant harm.

— How have the indicators for adverse impacts on sustainability factors been taken into account?

For sustainable investments that are either green, social, sustainable or sustainability-linked bonds, significant harm is avoided by the application of the Robeco's green, social, sustainable or sustainability-linked bond eligibility frameworks.

Robeco's SDG Framework is considered for the analysis of sustainable investments determined by positive scores on this framework. Robeco's SDG Framework assesses the contribution of companies to the Sustainable Development Goals (SDGs). Many PAI indicators are either directly or indirectly included in the SDG Framework to determine whether a company has significant impacts on the SDGs related to the PAI indicators. A detailed description of the incorporation of principal adverse impacts is available via Robeco's Principal Adverse Impact Statement published on the Robeco website.

How are the sustainable investments aligned with the OECD Guidelines for Multinational Enterprises and the UN Guiding Principles on Business and Human Rights? Details:

January 2023 1050 / 1075

The sustainable investments are aligned with the OECD Guidelines for Multinational Enterprises and the UN Guiding Principles on Business and Human Rights via both Robeco's Exclusion Policy and Robeco's SDG Framework.

Robeco's Exclusion Policy includes an explanation of how Robeco acts in accordance with the International Labor Organization (ILO) standards, United Nations Guiding Principles (UNGPs), United Nations Global Compact (UNGC) Principles and the Organization for Economic Co-operation and Development (OECD) Guidelines for Multinational Enterprises and is guided by these international treaties to assess the behavior of companies. Robeco continuously screens its investments for breaches of these principles. In case of a breach, the company will be excluded or engaged with, and is not considered a sustainable investment. Robeco's SDG Framework screens for breaches on these principles in the final step of the framework. In this step, Robeco checks whether the company concerned has been involved in any controversies. Involvement in any controversy will result in a negative SDG score for the company, meaning it is not a sustainable investment.

The EU Taxonomy sets out a "do not significant harm" principle by which Taxonomy-aligned investments should not significantly harm EU Taxonomy objectives and is accompanied by specific EU criteria.

The "do no significant harm" principle applies only to those investments underlying the financial product that take into account the EU criteria for environmentally sustainable economic activities. The investments underlying the remaining portion of this financial product do not take into account the EU criteria for environmentally sustainable economic activities.

Any other sustainable investments must also not significantly harm any environmental or social objectives.



Does this financial product consider principal adverse impacts on sustainability factors?

x Yes, ____

The Sub-fund considers principal adverse impacts on sustainability factors as referred to in Annex I of the SFDR Delegated Act.

Pre-investment, the following principal adverse impacts on sustainability factors are considered:

- o Via the applied normative and activity-based exclusions, the following PAIs are considered:
- Exposure to companies active in the fossil fuel sector (PAI 4, Table 1)
- Violations of the UN Global Compact Principles and Organisation for Economic Cooperation and Development (OECD) Guidelines for Multinational Enterprises (PAI 10, Table 1)
- Activities negatively affecting biodiversity-sensitive areas (PAI 7, Table 1). The consideration of this
 PAI is currently restricted to applying exclusions to palm oil producing companies and for any
 breaches to the UNGC, UNGP and OECD Guidelines for Multinational Enterprises in relation to
 biodiversity.
- Exposure to controversial weapons (anti-personnel mines, cluster munitions, chemical weapons (PAI 14, Table 1)
- Via the ESG integration process, as part of the investment due diligence policies and procedures, the following PAIs are considered:

Principal adverse impacts are the most significant negative impacts of investment decisions on sustainability factors relating to environmental, social and employee matters, respect for human rights, anticorruption and antibribery matters.

January 2023 1051 / 1075

- All indicators related to GHG emissions, as part of the required Climate Risk analysis (PAI 1-6, Table 1, PAI 4, Table 2)
- Water and waste indicators (PAI 7-9, Table 1)

Post-investment, the following principal adverse impacts on sustainability factors are taken into account via Robeco's entity engagement program:

- All indicators related to Climate and other environment-related indicators (PAI 1-9, Table 1)
- Violations of the UN Global Compact Principles and Organisation for Economic Cooperation and Development (OECD) Guidelines for Multinational Enterprises (PAI 10, Table 1). On an ongoing basis, the investment universe is scanned for controversial behavior in relation to the aforementioned principles and guidelines.
- In addition, based on a yearly review of Robeco's performance on all mandatory and selected voluntary indicators, holdings of the Sub-fund that cause adverse impact might be selected for engagement.

More information is available via Robeco's Principal Adverse Impact Statement, published on Robeco's website. The Sub-fund will periodically report how it has considered the principal adverse impacts of its investments in the Company's annual report, which will be made available each year on or before 30 April at the Sub-fund page highlighted in final section of this document.



No

What investment strategy does this financial product follow?

Robeco Financial Institutions Bonds is an actively managed fund that mainly invests in subordinated eurodenominated bonds issued by financial institutions. The selection of these bonds is based on fundamental analysis as described in the Investment policy strategy paragraph in Appendix I of this Prospectus. The strategy integrates sustainability indicators on a continuous basis as part of the bond selection process. Amongst others, the Sub-fund applies norms-based, activity-based and regional exclusions, Robeco's good governance policy and considers Principal Adverse Impacts in the investment process.

What are the binding elements of the investment strategy used to select the investments to attain each of the environmental or social characteristics promoted by this financial product?

The Sub-fund has the following binding elements:

- The Sub-fund's portfolio complies with Robeco's Exclusion Policy (https://www.robeco.com/docm/docu-exclusion-policy.pdf), that is based on exclusion criteria with regards to products and business practices that Robeco believes are detrimental to society and incompatible with sustainable investment strategies. This means that the Sub-fund has 0% exposure to excluded securities, taking into account a grace period. Information with regards to the exclusions the Sub-fund's universe on https://www.robeco.com/docm/docu-exclusion-list.pdf.
- 2. The Sub-fund scrutinizes investment in companies that are in breach of the ILO standards, UNGPs, UNGC or OECD Guidelines for Multinational Enterprises. If a company in the portfolio breaches one of the international guidelines during the investment period, the company will become part of the Enhanced Engagement program.
- 3. Investments with an elevated sustainability risk are defined by Robeco as companies with an ESG Risk Rating of 40 and higher. The Sub-fund is limited to a maximum exposure of 3% to investments with an elevated sustainability risk, based on the market weight in the portfolio taking into account regional differences and benchmark. Each investment with an ESG Risk rating of higher than 40 requires separate approval by a dedicated committee of SI specialists, compliance and risk management that oversees the bottom-up sustainability analysis.
- 4. The Sub-fund invests a minimum of 5% in green, social, sustainable, and/or sustainability-linked bonds.
 - What is the committed minimum rate to reduce the scope of the investments considered prior to the application of that investment strategy?

The investment strategy guides investment decisions based on factors such as investment objectives and risk tolerance.

January 2023 1052 / 1075

Good governance practices include sound management structures, employee relations, remuneration of staff and tax compliance.



Asset allocation describes the share of investments in specific assets.

Taxonomy-aligned activities are expressed as a share of:

- turnover
 reflecting the
 share of revenue
 from green
 activities of
 investee
 companies
- expenditure
 (CapEx) showing the green investments made by investee companies, e.g. for a transition to a green economy.
- operational expenditure (OpEx) reflecting green operational activities of investee companies.

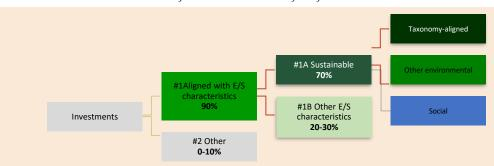
The Sub-Fund does not commit to a minimum rate to reduce the scope of investments prior to the application of the investment strategy.

What is the policy to assess good governance practices of the investee companies?

Robeco has a Good Governance policy to assess governance practices of companies. The policy describes how Robeco determines if and when a company does not follow good governance practices and is therefore excluded from the initial investment universe for Article 8 and 9 products. Robeco's Good Governance policy applies to the Sub-fund and tests on a set of governance criteria that reflect widely recognized industry-established norms and include topics as employee relations, management structure, tax compliance and remuneration. A link to the good governance test is made available in the final section of this document.

What is the asset allocation planned for this financial product?

At least 90% of the investments are aligned with the E/S characteristics of the Sub-fund. The Sub-fund plans to make a minimum of 70% sustainable investments, measured by either being positive scores via Robeco's SDG Framework or investments in green, social, sustainable or sustainability-linked bonds. The investments in the category Other, estimated between 0-10%, are mostly in cash and cash equivalents. The planned asset allocation is monitored continuously, and evaluated on a yearly basis.



#1 Aligned with E/S characteristics includes the investments of the financial product used to attain the environmental or social characteristics promoted by the financial product.

#20ther includes the remaining investments of the financial product which are neither aligned with the environmental or social characteristics, nor are qualified as sustainable investments.

The category **#1 Aligned with E/S characteristics** covers:

- The sub-category **#1A Sustainable** covers sustainable investments with environmental or social objectives.
- The sub-category **#1B Other E/S characteristics** covers investments aligned with the environmental or social characteristics that do not qualify as sustainable investments.

How does the use of derivatives attain the environmental or social characteristics promoted by the financial product?

The Sub-fund does not make use of derivatives to attain the environmental or social characteristics promoted by the financial product. The Sub-fund may make use of derivatives for both hedging, liquidity and efficient portfolio management as well as investment purposes in the global fixed income, money market, interest rates and currency markets. In case the Sub-fund uses derivatives, the underlying shall comply with the investment policy of the Sub-fund. Where relevant, minimum environmental or social safeguards are taken into account.



To what minimum extent are sustainable investments with an environmental objective aligned with the EU Taxonomy?

0%. The Sub-fund intends to contribute to all 6 environmental objectives under the EU Taxonomy via the investments in green bonds. The Sub-fund commits to a minimum share of 0% of Taxonomy-aligned activities. The Sub-fund intends to increase the minimum share of Taxonomy aligned


January 2023 1053 / 1075


Enabling activities directly enable other activities to make a substantial contribution to an environmental objective. **Transitional** activities are activities for which low-carbon alternatives are not yet available and among others have greenhouse gas emission levels corresponding to the best performance.

activities for the Sub-fund, based on use of proceeds, once data availability in relation to the EU Taxonomy for green bonds improves and stabilises.

The Sub-fund will report on Taxonomy-aligned investment in the periodic disclosures. For investments in corporate bonds, the Sub-fund will report on turnover. Given the lack of data on the EU Taxonomy for green bonds in the market, Robeco relies on internal analysis for the time being. EU Taxonomy-alignment data is not yet subject to a review by third parties. The expected level of alignment with and without sovereign bonds is the same.

The two graphs below show in green the minimum percentage of investments that are aligned with the EU Taxonomy. As there is no appropriate methodology to determine the Taxonomy-alignment of sovereign bonds*, the first graph shows the Taxonomy alignment in relation to all the investments of the financial product including sovereign bonds, while the second graph shows the Taxonomy alignment only in relation to the investments of the financial product other than sovereign bonds.





- For the purpose of these graphs, 'sovereign bonds' consist of all sovereign exposures
- What is the minimum share of investments in transitional and enabling activities?

0%.



What is the minimum share of sustainable investments with an environmental objective that are not aligned with the EU Taxonomy?

Green bonds may invest (part of) their use of proceeds in economic activities that do not qualify as environmentally sustainable under the EU Taxonomy. In addition, the Sub-fund intends to make sustainable investments measured as positive scores via Robeco's SDG Framework. Among those could be investments with environmental objectives that do not qualify as Taxonomy-aligned. The environmental objectives of the Sub-fund are attained by investing in companies that score positively on SDG 12 (Responsible consumption and production), SDG 13 (Climate action), SDG 14 (Life below water), and SDG 15 (Life on land) in Robeco's SDG Framework.

While the sum of sustainable investments with an environmental objective and socially sustainable investments always adds up to the Sub-fund's minimum proportion of 70% sustainable investments, we do not commit to a minimum share of sustainable investments with an environmental objective because the Sub-fund's investment strategy does not have a specific environmental investment objective. Therefore, the minimum share of sustainable investments with an environmental objective is 0%.



What is the minimum share of socially sustainable investments?

Social, sustainable or sustainability-linked bonds may invest (part of) their use of proceeds in economic activities that contribute to a social objective.

In addition, the Sub-fund intends to make sustainable investments, measured as positive scores via Robeco's SDG Framework. Among those could be investments with social objectives. The social objectives of the Sub-fund are attained by investing in companies that score positively on SDG 1 (No poverty), SDG 2 (Zero hunger), SDG 3 (Good health and well-being), SDG 4 (Quality education), SDG 5 (Gender equality), SDG 6 (Clear water and sanitation), SDG 7 (Affordable and clean energy), SDG 8 (Decent work and economic growth), SDG 9 (Industry, innovation and infrastructure), SDG 10 (Reduced inequalities), SDG 11 (Sustainable cities and communities), SDG 16 (Peace, justice and strong institutions) and SDG 17 (Partnerships for the goals), in Robeco's SDG Framework.

are
sustainable
investments with an
environmental
objective that do
not take into
account the criteria
for environmentally
sustainable
economic activities
under the EU
Taxonomy.

January 2023 1054 / 1075

While the sum of socially sustainable investments and sustainable investments with an environmental objective always adds up to the Sub-fund's minimum proportion of 70% sustainable investments, we do not commit to a minimum share of socially sustainable investments because the Sub-fund's investment strategy does not have a specific socially sustainable investment objective. Therefore, the minimum share of socially sustainable investments is 0%.



What investments are included under "#2 Other", what is their purpose and are there any minimum environmental or social safeguards?

The type of instruments included under "#2 Other" and their purpose are outlined in Annex I of this Prospectus under the header 'Financial instruments and investment restrictions'. Amongst others, the use of cash, cash equivalents and derivatives is included under "#2 Other". The Sub-fund may make use of derivatives for hedging, liquidity and efficient portfolio management as well as investment purposes (in line with the investment policy). Where relevant, minimum environmental or social safeguards apply to the underlying securities.



Reference

indexes to

social

benchmarks are

measure whether the financial

product attains the

characteristics that

they promote.

environmental or

Is a specific index designated as a reference benchmark to determine whether this financial product is aligned with the environmental and/or social characteristics that it promotes?

Not applicable.

How is the reference benchmark continuously aligned with each of the environmental or social characteristics promoted by the financial product?

Not applicable.

How is the alignment of the investment strategy with the methodology of the index ensured on a continuous basis?

Not applicable.

- How does the designated index differ from a relevant broad market index?
- Not applicable.
- Where can the methodology used for the calculation of the designated index be found?

Not applicable.



Where can I find more product specific information online?

- o More product-specific information can be found on the website: https://www.robeco.com/en/funds/
- Robeco's PAI Statement can be accessed via the following link: https://www.robeco.com/docm/docu-robeco-principal-adverse-impact-statement.pdf
- Robeco's Good Governance test can be accessed via the following link: https://www.robeco.com/docm/docu-robeco-good-governance-policy.pdf

January 2023 1055 / 1075

h) Robeco Investment Grade Corporate Bonds

Pre-contractual disclosure for the financial products referred to in Article 8, paragraphs 1, 2 and 2a, of Regulation (EU) 2019/2088 and Article 6, first paragraph, of Regulation (EU) 2020/852

Product name: Robeco Investment Grade Corporate Bonds

Legal entity identifier: 213800ZDFG81MWTU5M51

Environmental and/or social characteristics

Does this financial product have a sust	Does this financial product have a sustainable investment objective?				
Yes	• No				
It will make a minimum of sustainable investments with an environmental objective:% in economic activities that qualify as environmentally sustainable under the EU Taxonomy in economic activities that do not qualify as environmentally sustainable under the EU Taxonomy	 It promotes Environmental/Social (E/S) characteristics and while it does not have as its objective a sustainable investment, it will have a minimum proportion of 50% of sustainable investments with an environmental objective in economic activities that qualify as environmentally sustainable under the EU Taxonomy with an environmental objective in economic activities that do not qualify as environmentally sustainable under the EU Taxonomy with a social objective 				
It will make a minimum of sustainable investments with a social objective:%	It promotes E/S characteristics, but will not make any sustainable investments				

social objective, provided that the investment does not significantly harm any environmental or social objective and that the investee companies follow good governance practices.

The EU Taxonomy is a classification

Sustainable investment means an investment in an

economic activity

that contributes to an environmental or

a classification system laid down in Regulation (EU) 2020/852, establishing a list of environmentally sustainable economic activities. That Regulation does not lay down a list of socially sustainable economic activities. Sustainable

investments with an environmental objective might be aligned with the Taxonomy or not.



What environmental and/or social characteristics are promoted by this financial product?

The Sub-fund has the following E/S characteristics:

- 1. The Sub-fund promotes certain minimum environmental and social safeguards through applying exclusion criteria with regards to products and business practices that Robeco believes are detrimental to society and incompatible with sustainable investment strategies.
- 2. The Sub-fund promotes adherence to and conducting business activities in accordance with the United Nations Universal Declaration of Human Rights, the International Labor Organization's (ILO) labor standards, the United Nations Guiding Principles for Business and Human Rights (UNGPs), the

Sustainability indicators measure how the environmental or social characteristics promoted by the financial product are attained.

January 2023 1056 / 1075

- United Nations Global Compact (UNGC) and the OECD Guidelines for Multinational Enterprises, by scrutinizing companies that violate these principles.
- 3. The Sub-fund limits investing in companies with an elevated sustainability risk based on ESG risk scores whereas all such investments require separate approval of a dedicated committee that oversees that all investments are substantiated and eligible based on a fundamental review on the sustainability risk.
- 4. The Sub-fund promotes investment in green, social, sustainable and/or sustainability-linked bonds used to finance environmental and social projects.
 - What sustainability indicators are used to measure the attainment of each of the environmental or social characteristics promoted by this financial product?

The Sub-fund has the following sustainability indicators:

- 1. The % of investments in securities that are on Robeco's Exclusion list as result of the application of Robeco's Exclusion policy.
- 2. The number of companies that are in violation of the ILO standards, UNGPs, UNGC or OECD Guidelines for Multinational Enterprises and hence are a part of the Enhanced Engagement program.
- 3. The % of holdings with an elevated sustainability risk profile.
- 4. The % of the Sub-fund invested in green, social, sustainable and/or sustainability-linked bonds.
 - What are the objectives of the sustainable investments that the financial product partially intends to make and how does the sustainable investment contribute to such objectives?

The sustainable investments aim to contribute to the UN Sustainable Development Goals, that have both social and environmental objectives. Robeco uses its proprietary SDG Framework and related SDG scores to determine which issuers constitute a sustainable investment as referred to in art 2(17) SFDR. Positive SDG scores (+1, +2, +3) are regarded as sustainable investments. Some of the sustainable investments are green bonds, and therefore contribute to the environmental objectives under EU Taxonomy.

How do the sustainable investments that the financial product partially intends to make, not cause significant harm to any environmental or social sustainable investment objective?

The sustainable investments do no significant harm to any environmental or social sustainable investment objective by considering a principal adverse impact and aligning with the OECD Guidelines for Multinational Enterprises and the UN Guiding Principles on Business and Human Rights. In addition, sustainable investments score positively on Robeco's SDG Framework or are assessed by either Robeco's Green Bond Framework or Social Bond Framework, and therefore do not cause significant harm.

How have the indicators for adverse impacts on sustainability factors been taken into account?

For sustainable investments that are either green, social, sustainable or sustainability-linked bonds, significant harm is avoided by the application of the Robeco's green, social, sustainable or sustainability-linked bond eligibility frameworks.

Robeco's SDG Framework is considered for the analysis of sustainable investments determined by positive scores on this framework. Robeco's SDG Framework assesses the contribution of companies to the Sustainable Development Goals (SDGs). Many PAI indicators are either directly or indirectly included in the SDG Framework to determine whether a company has significant impacts on the SDGs related to the PAI indicators. A detailed description of the incorporation of principal adverse impacts is available via Robeco's Principal Adverse Impact Statement published on the Robeco website.

How are the sustainable investments aligned with the OECD Guidelines for Multinational Enterprises and the UN Guiding Principles on Business and Human Rights? Details:

January 2023 1057 / 1075

The sustainable investments are aligned with the OECD Guidelines for Multinational Enterprises and the UN Guiding Principles on Business and Human Rights via both Robeco's Exclusion Policy and Robeco's SDG Framework.

Robeco's Exclusion Policy includes an explanation of how Robeco acts in accordance with the International Labor Organization (ILO) standards, United Nations Guiding Principles (UNGPs), United Nations Global Compact (UNGC) Principles and the Organization for Economic Co-operation and Development (OECD) Guidelines for Multinational Enterprises and is guided by these international treaties to assess the behavior of companies. Robeco continuously screens its investments for breaches of these principles. In case of a breach, the company will be excluded or engaged with, and is not considered a sustainable investment. Robeco's SDG Framework screens for breaches on these principles in the final step of the framework. In this step, Robeco checks whether the company concerned has been involved in any controversies. Involvement in any controversy will result in a negative SDG score for the company, meaning it is not a sustainable investment.

The EU Taxonomy sets out a "do not significant harm" principle by which Taxonomy-aligned investments should not significantly harm EU Taxonomy objectives and is accompanied by specific EU criteria.

The "do no significant harm" principle applies only to those investments underlying the financial product that take into account the EU criteria for environmentally sustainable economic activities. The investments underlying the remaining portion of this financial product do not take into account the EU criteria for environmentally sustainable economic activities.

Any other sustainable investments must also not significantly harm any environmental or social objectives.



Does this financial product consider principal adverse impacts on sustainability factors?

×

Yes, _____

The Sub-fund considers principal adverse impacts on sustainability factors as referred to in Annex I of the SFDR Delegated Act.

Pre-investment, the following principal adverse impacts on sustainability factors are considered:

- o Via the applied normative and activity-based exclusions, the following PAIs are considered:
- Exposure to companies active in the fossil fuel sector (PAI 4, Table 1)
- Violations of the UN Global Compact Principles and Organisation for Economic Cooperation and Development (OECD) Guidelines for Multinational Enterprises (PAI 10, Table 1)
- Activities negatively affecting biodiversity-sensitive areas (PAI 7, Table 1). The consideration of this PAI is currently restricted to applying exclusions to palm oil producing companies and for any breaches to the UNGC, UNGP and OECD Guidelines for Multinational Enterprises in relation to biodiversity.
- Exposure to controversial weapons (anti-personnel mines, cluster munitions, chemical weapons (PAI 14, Table 1)
- o Via the ESG integration process, as part of the investment due diligence policies and procedures, the following PAIs are considered:
- All indicators related to GHG emissions, as part of the required Climate Risk analysis (PAI 1-6, Table 1, PAI 4, Table 2)

Principal adverse impacts are the most significant negative impacts of investment decisions on sustainability factors relating to environmental, social and employee matters, respect for human rights, anticorruption and antibribery matters.

January 2023 1058 / 1075

Good governance practices include sound management structures, employee relations, remuneration of staff and tax compliance.

Water and waste indicators (PAI 7-9, Table 1)

Post-investment, the following principal adverse impacts on sustainability factors are taken into account via Robeco's entity engagement program:

- All indicators related to Climate and other environment-related indicators (PAI 1-9, Table 1)
- Violations of the UN Global Compact Principles and Organisation for Economic Cooperation and Development (OECD) Guidelines for Multinational Enterprises (PAI 10, Table 1). On an ongoing basis, the investment universe is scanned for controversial behavior in relation to the aforementioned principles and guidelines.
- In addition, based on a yearly review of Robeco's performance on all mandatory and selected voluntary indicators, holdings of the Sub-fund that cause adverse impact might be selected for engagement.

More information is available via Robeco's Principal Adverse Impact Statement, published on Robeco's website. The Sub-fund will periodically report how it has considered the principal adverse impacts of its investments in the Company's annual report, which will be made available each year on or before 30 April at the Sub-fund page highlighted in final section of this document.



No

What investment strategy does this financial product follow?

Robeco Investment Grade Corporate Bonds is an actively managed fund that invests in euro-denominated securities. The selection of these bonds is based on fundamental analysis as described in the Investment policy strategy paragraph in Appendix I of this Prospectus. The strategy integrates sustainability indicators on a continuous basis as part of the bond selection process. Amongst others, the Sub-fund applies norms-based, activity-based and regional exclusions, Robeco's good governance policy and considers Principal Adverse Impacts in the investment process.

What are the binding elements of the investment strategy used to select the investments to attain each of the environmental or social characteristics promoted by this financial product?

The Sub-fund has the following binding elements:

- 1. The Sub-fund's portfolio complies with Robeco's Exclusion Policy (https://www.robeco.com/docm/docu-exclusion-policy.pdf), that is based on exclusion criteria with regards to products and business practices that Robeco believes are detrimental to society and incompatible with sustainable investment strategies. This means that the Sub-fund has 0% exposure to excluded securities, taking into account a grace period. Information with regards to the effects of the exclusions on the Sub-fund's universe can be https://www.robeco.com/docm/docu-exclusion-list.pdf.
- 2. The Sub-fund scrutinizes investment in companies that are in breach of the ILO standards, UNGPs, UNGC or OECD Guidelines for Multinational Enterprises. If a company in the portfolio breaches one of the international guidelines during the investment period, the company will become part of the Enhanced Engagement program.
- 3. Investments with an elevated sustainability risk are defined by Robeco as companies with an ESG Risk Rating of 40 and higher. The Sub-fund is limited to a maximum exposure of 3% to investments with an elevated sustainability risk, based on the market weight in the portfolio taking into account regional differences and benchmark. Each investment with an ESG Risk rating of higher than 40 requires separate approval by a dedicated committee of SI specialists, compliance and risk management that oversees the bottom-up sustainability analysis.
- 4. The Sub-fund invests a minimum of 5% in green, social, sustainable, and/or sustainability-linked bonds.
 - What is the committed minimum rate to reduce the scope of the investments considered prior to the application of that investment strategy?

The Sub-Fund does not commit to a minimum rate to reduce the scope of investments prior to the application of the investment strategy.

The investment strategy guides investment decisions based on factors such as investment objectives and risk tolerance.

January 2023 1059 / 1075

What is the policy to assess good governance practices of the investee companies?

Robeco has a Good Governance policy to assess governance practices of companies. The policy describes how Robeco determines if and when a company does not follow good governance practices and is therefore excluded from the initial investment universe for Article 8 and 9 products. Robeco's Good Governance policy applies to the Sub-fund and tests on a set of governance criteria that reflect widely recognized industry-established norms and include topics as employee relations, management structure, tax compliance and remuneration. A link to the good governance test is made available in the final section of this document.

Asset allocation describes the share of

share of investments in specific assets.

Taxonomy-aligned activities are expressed as a share of:

- turnover
 reflecting the
 share of revenue
 from green
 activities of
 investee
 companies
- capital
 expenditure
 (CapEx) showing
 the green
 investments made
 by investee
 companies, e.g. for
 a transition to a
 green economy.
- operational expenditure (OpEx) reflecting green operational activities of investee companies.

What is the asset allocation planned for this financial product?

At least 90% of the investments are aligned with the E/S characteristics of the Sub-fund. The Sub-fund plans to make a minimum of 50% sustainable investments, measured by either being positive scores via Robeco's SDG Framework or investments in green, social, sustainable or sustainability-linked bonds. The investments in the category Other, estimated between 0-10%, are mostly in cash and cash equivalents. The planned asset allocation is monitored continuously, and evaluated on a yearly basis.



#1 Aligned with E/S characteristics includes the investments of the financial product used to attain the environmental or social characteristics promoted by the financial product.

#20ther includes the remaining investments of the financial product which are neither aligned with the environmental or social characteristics, nor are qualified as sustainable investments.

The category **#1 Aligned with E/S characteristics** covers:

- The sub-category **#1A Sustainable** covers sustainable investments with environmental or social objectives.
- The sub-category **#1B Other E/S characteristics** covers investments aligned with the environmental or social characteristics that do not qualify as sustainable investments.

How does the use of derivatives attain the environmental or social characteristics promoted by the financial product?

The Sub-fund does not make use of derivatives to attain the environmental or social characteristics promoted by the financial product. The Sub-fund may make use of derivatives for both hedging, liquidity and efficient portfolio management as well as investment purposes in the global fixed income, money market, interest rates and currency markets. In case the Sub-fund uses derivatives, the underlying shall comply with the investment policy of the Sub-fund. Where relevant, minimum environmental or social safeguards are taken into account.



To what minimum extent are sustainable investments with an environmental objective aligned with the EU Taxonomy?

0%. The Sub-fund intends to contribute to all 6 environmental objectives under the EU Taxonomy via the investments in green bonds. The Sub-fund commits to a minimum share of 0% of Taxonomy-aligned activities. The Sub-fund intends to increase the minimum share of Taxonomy aligned activities for the Sub-fund, based on use of proceeds, once data availability in relation to the EU Taxonomy for green bonds improves and stabilises.


January 2023 1060 / 1075


Enabling activities directly enable other activities to make a substantial contribution to an environmental objective. **Transitional** activities are activities for which low-carbon alternatives are not yet available and among others have greenhouse gas emission levels corresponding to the best performance.

are sustainable investments with an environmental objective that do not take into account the criteria for environmentally sustainable economic activities under the EU Taxonomy.

The Sub-fund will report on Taxonomy-aligned investment in the periodic disclosures. For investments in corporate bonds, the Sub-fund will report on turnover. Given the lack of data on the EU Taxonomy for green bonds in the market, Robeco relies on internal analysis for the time being. EU Taxonomy-alignment data is not yet subject to a review by third parties. The expected level of alignment with and without sovereign bonds is the same.

The two graphs below show in green the minimum percentage of investments that are aligned with the EU Taxonomy. As there is no appropriate methodology to determine the Taxonomy-alignment of sovereign bonds*, the first graph shows the Taxonomy alignment in relation to all the investments of the financial product including sovereign bonds, while the second graph shows the Taxonomy alignment only in relation to the investments of the financial product other than sovereign bonds.





- * For the purpose of these graphs, 'sovereign bonds' consist of all sovereign exposures
- What is the minimum share of investments in transitional and enabling activities?

0%.



What is the minimum share of sustainable investments with an environmental objective that are not aligned with the EU Taxonomy?

Green bonds may invest (part of) their use of proceeds in economic activities that do not qualify as environmentally sustainable under the EU Taxonomy. In addition, the Sub-fund intends to make sustainable investments measured as positive scores via Robeco's SDG Framework. Among those could be investments with environmental objectives that do not qualify as Taxonomy-aligned. The environmental objectives of the Sub-fund are attained by investing in companies that score positively on SDG 12 (Responsible consumption and production), SDG 13 (Climate action), SDG 14 (Life below water), and SDG 15 (Life on land) in Robeco's SDG Framework.

While the sum of sustainable investments with an environmental objective and socially sustainable investments always adds up to the Sub-fund's minimum proportion of 50% sustainable investments, we do not commit to a minimum share of sustainable investments with an environmental objective because the Sub-fund's investment strategy does not have a specific environmental investment objective. Therefore, the minimum share of sustainable investments with an environmental objective is 0%.



What is the minimum share of socially sustainable investments?

Social, sustainable or sustainability-linked bonds may invest (part of) their use of proceeds in economic activities that contribute to a social objective.

In addition, the Sub-fund intends to make sustainable investments, measured as positive scores via Robeco's SDG Framework. Among those could be investments with social objectives. The social objectives of the Sub-fund are attained by investing in companies that score positively on SDG 1 (No poverty), SDG 2 (Zero hunger), SDG 3 (Good health and well-being), SDG 4 (Quality education), SDG 5 (Gender equality), SDG 6 (Clear water and sanitation), SDG 7 (Affordable and clean energy), SDG 8 (Decent work and economic growth), SDG 9 (Industry, innovation and infrastructure), SDG 10 (Reduced inequalities), SDG 11 (Sustainable cities and communities), SDG 16 (Peace, justice and strong institutions) and SDG 17 (Partnerships for the goals), in Robeco's SDG Framework.

January 2023 1061 / 1075

While the sum of socially sustainable investments and sustainable investments with an environmental objective always adds up to the Sub-fund's minimum proportion of 50% sustainable investments, we do not commit to a minimum share of socially sustainable investments because the Sub-fund's investment strategy does not have a specific socially sustainable investment objective. Therefore, the minimum share of socially sustainable investments is 0%.



What investments are included under "#2 Other", what is their purpose and are there any minimum environmental or social safeguards?

The type of instruments included under "#2 Other" and their purpose are outlined in Annex I of this Prospectus under the header 'Financial instruments and investment restrictions'. Amongst others, the use of cash, cash equivalents and derivatives is included under "#2 Other". The Sub-fund may make use of derivatives for hedging, liquidity and efficient portfolio management as well as investment purposes (in line with the investment policy). Where relevant, minimum environmental or social safeguards apply to the underlying securities.



Reference benchmarks are

indexes to

social

measure whether the financial

product attains the

characteristics that

they promote.

environmental or

Is a specific index designated as a reference benchmark to determine whether this financial product is aligned with the environmental and/or social characteristics that it promotes?

Not applicable.

How is the reference benchmark continuously aligned with each of the environmental or social characteristics promoted by the financial product?

Not applicable.

How is the alignment of the investment strategy with the methodology of the index ensured on a continuous basis?

Not applicable.

- How does the designated index differ from a relevant broad market index?
- Where can the methodology used for the calculation of the designated index be found?

Not applicable.



Where can I find more product specific information online?

- o More product-specific information can be found on the website: https://www.robeco.com/en/funds/
- Robeco's PAI Statement can be accessed via the following link: https://www.robeco.com/docm/docu-robeco-principal-adverse-impact-statement.pdf
- Robeco's Good Governance test can be accessed via the following link: https://www.robeco.com/docm/docu-robeco-good-governance-policy.pdf

January 2023 1062 / 1075

i) RobecSAM US Green Bonds

Pre-contractual disclosure for the financial products referred to in Article 9, paragraphs 1 to 4a, of Regulation (EU) 2019/2088 and Article 5, first paragraph, of Regulation (EU) 2020/852

Product name: RobecoSAM US Green Bonds **Legal entity identifier:** 213800N8SFP1LXXF4380

Sustainable investment objective

Does this financial product have a sustainable investment objective?					
• • X Yes	• No				
It will make a minimum of sustainable investments with an environmental objective: 70% in economic activities that qualify as environmentally sustainable under the EU Taxonomy in economic activities that do not qualify as environmentally sustainable under the EU Taxonomy	It promotes Environmental/Social (E/S) characteristics and while it does not have as its objective a sustainable investment, it will have a minimum proportion of% of sustainable investments with an environmental objective in economic activities that qualify as environmentally sustainable under the EU Taxonomy with an environmental objective in economic activities that do not qualify as environmentally sustainable under the EU Taxonomy with a social objective				
It will make a minimum of sustainable investments with a social objective: 0%	It promotes E/S characteristics, but will not make any sustainable investments				

a classification system laid down in Regulation (EU) 2020/852, establishing a list of environmentally sustainable economic activities.

The EU Taxonomy is

Sustainable investment means

an investment in an economic activity

that contributes to

provided that the investment does not significantly harm any environmental or social objective and that the investee companies follow good governance practices.

an environmental or social objective,

That Regulation does not include a list of socially sustainable economic activities. Sustainable investments with an environmental objective might be aligned with the Taxonomy or not.

ustainahility

Sustainability indicators measure how the sustainable objectives of this financial product are attained.

What is the sustainable investment objective of this financial product?

The Sub-fund invests predominantly in green bonds, as well as in social and sustainable bonds. With these investments, The Sub-fund finances investments that contribute to environmental goals like:

- Climate change mitigation and adaptation
- Sustainable use and protection of water and marine resources
- Transition to a circular economy
- Waste prevention and recycling
- Pollution prevention
- Protection of healthy ecosystems.

There is a reference benchmark designated for the purpose of attaining the sustainable objectives promoted by the Sub-fund.

January 2023 1063 / 1075

What sustainability indicators are used to measure the attainment of the sustainable investment objective of this financial product?

The Sub-fund has the following sustainability indicators:

- 1. The % of the Sub-fund invested in green bonds.
- 2. The % of investments in securities that are on Robeco's Exclusion list as result of the application of Robeco's Exclusion policy.
- 3. The % of holdings that are in violation of the ILO standards, UNGPs, UNGC or OECD Guidelines for Multinational Enterprises.

How do sustainable investments not cause significant harm to any environmental or social sustainable investment objective?

The sustainable investments do no significant harm to any environmental or social sustainable investment objective by considering a principal adverse impact and aligning with the OECD Guidelines for Multinational Enterprises and the UN Guiding Principles on Business and Human Rights.

— How have the indicators for adverse impacts on sustainability factors been taken into account?

For sustainable investments that are either Green, Social or Sustainable Bonds, significant harm is avoided by the application of Green Bonds Principles.

For a large share of Green, Social and Sustainable bonds, Robeco adds an extra assessment on sustainability factors by applying Robeco's Green Bonds Framework or Social Bond Framework.

Via these frameworks, the following adverse impacts are directly considered:

- Table 1, PAI 10 (Violations of the UN Global Compact principles and Organisation for Economic Cooperation and Development (OECD) Guidelines for Multinational Enterprises)
- Table 1, PAI 14 (Exposure to controversial weapons)

For Green bonds, there is no disclosures on GHG emissions. Yet, avoided emissions (scope 4 emissions) are considered. For Social bonds, Robeco considers board gender diversity (Table 1, PAI 13) depending on whether the use of proceeds of the social bond will tackle gender diversity issues.

Lastly, Robeco's SDG Framework is considered for the analysis of green, social or sustainable bonds. Robeco's SDG Framework assesses the contribution of companies to the Sustainable Development Goals (SDGs). Many PAI indicators are either directly or indirectly included in the SDG Framework to determine whether a company has significant impacts on the SDGs related to the PAI indicators. A detailed description of the incorporation of Principal Adverse Impact is available via Robeco's Principal Adverse Impact Statement published on the Robeco website.

How are the sustainable investments aligned with the OECD Guidelines for Multinational Enterprises and the UN Guiding Principles on Business and Human Rights?

The sustainable investments are aligned with the OECD Guidelines for Multinational Enterprises and the UN Guiding Principles on Business and Human Rights via Robeco's Exclusion Policy.



Does this financial product consider principal adverse impacts on sustainability factors?



Yes

The Sub-fund considers principal adverse impacts on sustainability factors as referred to in Annex I of the SFDR Delegated Act.

Pre-investment, green, social and sustainable bonds are assessed via Robeco's Green Bond Framework and Social Framework, as well as via Robeco's SDG Framework. These framework directly and indirectly assess PAI indicators

Robeco's SDG Framework assesses companies' positive and negative contributions to the Sustainable Development Goals (SDGs). Robeco's SDG Framework directly and/or indirectly screens companies on many of the topics considered by the PAI indicators.

Post-investment, the following principal adverse impacts on sustainability factors are taken into account via Robeco's entity engagement program:

All indicators related to Climate and other environment-related indicators (PAI 1-9, Table 1)

Principal adverse impacts are the most significant negative impacts of investment decisions on sustainability factors relating to environmental, social and employee matters, respect for human rights, anticorruption and anti-

bribery matters.

January 2023 1064 / 1075

- Violations of the UN Global Compact Principles and Organisation for Economic Cooperation and Development (OECD) Guidelines for Multinational Enterprises (PAI 10, Table 1). On an ongoing basis, the investment universe is scanned for controversial behavior in relation to the aforementioned principles and guidelines.
- In addition, based on a yearly review of Robeco's performance on all mandatory and selected voluntary indicators, holdings of the Sub-fund that cause adverse impact might be selected for engagement.

More information is available via Robeco's Principal Adverse Impact Statement, published on Robeco's website. The Sub-fund will periodically report how it has considered the principal adverse impacts of its investments in the Company's annual report, which will be made available each year on or before 30 April at the Sub-fund page highlighted in final section of this document.

No



What investment strategy does this financial product follow?

RobecoSAM US Green Bonds is an actively managed fund that invests in USD-denominated green bonds issued by governments, government-related agencies and corporates. Other bonds invested in are either social bonds, sustainable bonds, or sustainability-linked bonds. The selection of these bonds is based on fundamental analysis as described in the Investment policy strategy paragraph in Appendix I of this Prospectus. The strategy integrates sustainability indicators on a continuous basis as part of the stock selection process. Amongst others, the Sub-fund applies norms-based and activity-based exclusions, Robeco's good governance policy and considers Principal Adverse Impacts in the investment process.

What are the binding elements of the investment strategy used to select the investments to attain the sustainable investment objective?

The Sub-fund has the following binding elements:

- The Sub-fund allocates a minimum 80% of the bond exposure ex government bonds in the green bonds based on external vendor data or the internally developed framework by Robeco.
- portfolio 2. Sub-fund's complies with Robeco's Exclusion Policy (https://www.robeco.com/docm/docu-exclusion-policy.pdf), that is based on exclusion criteria with regards to products and business practices that Robeco believes are detrimental to society and incompatible with sustainable investment strategies. This means that the Sub-fund has 0% exposure to excluded securities, taking into account a grace period. Information with regards to the exclusions on the Sub-fund's universe can https://www.robeco.com/docm/docu-exclusion-list.pdf
- 3. The Sub-fund avoids investment in companies that are in breach of the ILO standards, UNGPs, UNGC or OECD Guidelines for Multinational Enterprises. Companies that breach these international norms will be excluded from the investment universe.
 - What is the policy to assess good governance practices of the investee companies?

Robeco has a Good Governance policy to assess governance practices of companies. The policy describes how Robeco determines if and when a company does not follow good governance practices and is therefore excluded from the initial investment universe for Article 8 and 9 products. Robeco's Good Governance policy applies to the Sub-fund and tests on a set of governance criteria that reflect widely recognized industry-established norms and include topics as employee relations, management structure, tax compliance and remuneration. A link to the good governance test is made available in the final section of this document.

The investment strategy guides investment decisions based on factors such as investment objectives and risk tolerance.

January 2023 1065 / 1075



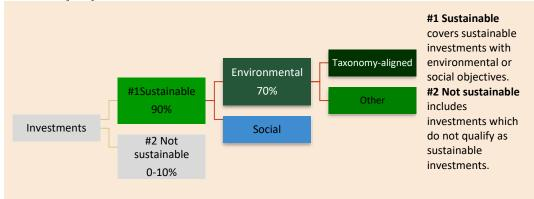
Asset allocation describes the share of investments in specific assets.

Taxonomy-aligned activities are expressed as a share of:

- reflecting the share of revenue from green activities of investee companies
- expenditure
 (CapEx) showing
 the green
 investments made
 by investee
 companies, e.g. for
 a transition to a
 green economy.
- operational expenditure (OpEx) reflecting green operational activities of investee companies.

What is the asset allocation and the minimum share of sustainable investments?

The Sub-Fund plans to make a minimum of 90% sustainable investments, defined as investments in Green, Social or Sustainable bonds. The investments in the category non-sustainable, estimated between 0-10%, are mostly in cash and cash equivalents. The planned asset allocation is monitored continuously, and evaluated on a yearly basis.



How does the use of derivatives attain the sustainable investment objective?

The Sub-fund does not make use of derivatives to attain the sustainable objective promoted by the financial product. The Sub-fund may make use of derivatives for hedging as well as liquidity management. This includes the usage of derivatives to manage currency and duration exposures in a cost-effective manner. To that purpose exchange traded and over-the-counter derivatives linked to sovereign bonds (treasuries), interest rates, swap rates and currencies are permitted. Derivatives linked to corporate exposure are not allowed.

In case the Sub-fund uses derivatives, the underlying shall comply with the investment policy. Where relevant, minimum environmental or social safeguards are taken into account.



To what minimum extent are sustainable investments with an environmental objective aligned with the EU Taxonomy?

The Sub-fund intends to contribute to all environmental objectives under the EU Taxonomy. The Sub-fund commits to a minimum share of 0% of Taxonomy-aligned activities. The Sub-fund intends to increase the minimum share of Taxonomy aligned activities for the Sub-fund, based on use of proceeds, once data availability in relation to the EU Taxonomy for Green bonds improves and stabilizes.


The Sub-fund will report on Taxonomy-aligned investment in the periodic disclosures. Given the lack of data on the EU Taxonomy for green bonds in the market, Robeco relies on internal analysis for the time being. EU Taxonomy-alignment data is not yet subject to a review by third parties. The Sub-fund only makes investments in Green, Social and Sustainable bonds and therefore it does not have sovereign exposures. The expected level of alignment with and without sovereign bonds is the same.


January 2023 1066 / 1075

Enabling activities directly enable other activities to make a substantial contribution to an environmental objective. **Transitional** activities are activities for which low-carbon alternatives are not yet available ad among others have greenhouse gas emission levels corresponding to the hest performance.

are
environmentally
sustainable
investments that
do not take into
account the
criteria for
environmentally
sustainable
economic activities
under the EU
Taxonomy.

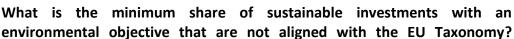
The two graphs below show in green the minimum percentage of investments that are aligned with the EU Taxonomy. As there is no appropriate methodology to determine the Taxonomy-alignment of sovereign bonds*, the first graph shows the Taxonomy alignment in relation to all the investments of the financial product including sovereign bonds, while the second graph shows the Taxonomy alignment only in relation to the investments of the financial product other than sovereign bonds.





- * For the purpose of these graphs, 'sovereign bonds' consist of all sovereign exposures
- What is the minimum share of investments in transitional and enabling activities?

0%



Green bonds may invest (part of) their use of proceeds in economic activities that do not qualify as environmentally sustainable under the EU Taxonomy. While the sum of sustainable investments with an environmental objective and socially sustainable investments always adds up to the Sub-fund's minimum proportion of 90% sustainable investments, the minimum share of sustainable investments with an environmental objective is 70%.



What is the minimum share of sustainable investments with a social objective?

Social, sustainable or sustainability-linked bonds may invest (part of) their use of proceeds in economic activities that contribute to a social objective, however the Sub-fund does not intend to set a minimum target. While the sum of socially sustainable investments and sustainable investments with an environmental objective always adds up to the Sub-fund's minimum proportion of 90% sustainable investments, we do not commit to a minimum share of socially sustainable investments because the Sub-fund's investment strategy does not have a specific socially sustainable investment objective. Therefore, the minimum share of socially sustainable investments is 0%.



What investments are included under "#2 Not sustainable", what is their purpose and are there any minimum environmental or social safeguards?

The type of instruments included under "#2 Not Sustainable" and their purpose are outlined in Annex I of this Prospectus under the header 'Financial instruments and investment restrictions'. Amongst others, the use of cash, cash equivalents, treasuries for hedging purpose and derivatives is included under "#2 Not Sustainable". The Sub-fund may make use of derivatives for hedging and liquidity management. This includes the usage of derivatives to manage currency and duration exposures in a cost-effective manner (in line with the investment policy). Where relevant, minimum environmental or social safeguards apply to the underlying securities.

Is a specific index designated as a reference benchmark to meet the sustainable investment objective?

Yes, the Sub-fund uses the Bloomberg MSCI US Green Bond Index as a reference index to meet the sustainable investment objective of the Sub-fund.

January 2023 1067 / 1075

Reference benchmarks are indexes to measure whether the financial product attains the sustainable investment objective.

How does the reference benchmark take into account sustainability factors in a way that is continuously aligned with the sustainable investment objective?

Given that sustainable investment objective of the Sub-fund is to finance investment in green bonds,

the reference index is aligned with such objective of the Sub-fund by applying clearly defined rules for evaluating green bonds composition in the index.

Bloomberg MSCI evaluates green bonds to ensure adherence to established Green Bond Principles (GBP) and to examine bonds by their environmental use of proceeds. The index provider follows an eligibility criteria along four dimensions as per the GBP for assessing eligibility to index. In this way The Sub-fund's investment objective is aligned with the reference index.

How is the alignment of the investment strategy with the methodology of the index ensured on a continuous basis?

The methodology of the reference index follows rebalancing rules which ensures alignment with the investment strategy of the Sub-fund.

The Bloomberg MSCI US Green Bond Index is rebalanced on the last business day of each month. New bond issues are not added to the Projected Universe until after the Green Bond Evaluation. On the 25th calendar day of each month, the list of green bonds that are evaluated is updated by MSCI ESG Research which are taken into consideration before rebalancing.

How does the designated index differ from a relevant broad market index?

The benchmark differs from a broad general market index in that the latter does not take into account in its methodology any criteria for eligibility and inclusion of green bonds.

Where can the methodology used for the calculation of the designated index be found?

The index methodology can be found on the relevant webpages by the index provider: https://www.msci.com

Where can I find more product specific information online?

- More product-specific information can be found on the website: https://www.robeco.com/en/funds/
- Robeco's PAI Statement can be accessed via the following link: https://www.robeco.com/docm/docu-robeco-principal-adverse-impact-statement.pdf
- o Robeco's Good Governance test can be accessed via the following link: https://www.robeco.com/docm/docu-robeco-good-governance-policy.pdf



January 2023 1068 / 1075

6. ASSET ALLOCATION SUB-FUNDS

a) Robeco QI Multi Factor Absolute Return

Sustainable
investment means
an investment in an
economic activity
that contributes to
an environmental or
social objective,
provided that the
investment does not
significantly harm
any environmental
or social objective
and that the
investee companies
follow good

governance practices.

The **EU Taxonomy** is a classification system laid down in Regulation (EU) 2020/852, establishing a list of environmentally sustainable economic activities. That Regulation does not lay down a list of socially sustainable economic activities. Sustainable investments with an environmental objective might be aligned with the Taxonomy or not.

Sustainability indicators measure how the environmental or social characteristics promoted by the financial product are attained.

Pre-contractual disclosure for the financial products referred to in Article 8, paragraphs 1, 2 and 2a, of Regulation (EU) 2019/2088 and Article 6, first paragraph, of Regulation (EU) 2020/852

Product name: Robeco QI Multi Factor Absolute Return Legal entity identifier: 213800AERXVYQM6ZR607

Environmental and/or social characteristics

Does	this financial product have a susta	inable in	vestment objective?
••	Yes	•• 🗶	No
S	in economic activities that qualify as environmentally sustainable under the EU Taxonomy in economic activities that qualify as environmentally sustainable under the EU Taxonomy in economic activities that do not qualify as environmentally sustainable under the EU Taxonomy	charits of have sust	romotes Environmental/Social (E/S) racteristics and while it does not have as objective a sustainable investment, it will a a minimum proportion of 40% of ainable investments with an environmental objective in economic activities that qualify as environmentally sustainable under the EU Taxonomy with an environmental objective in economic activities that do not qualify as environmentally sustainable under the EU Taxonomy with a social objective
SI	will make a minimum of ustainable investments with a ocial objective:%		omotes E/S characteristics, but will not ee any sustainable investments

What environmental and/or social characteristics are promoted by this financial product?

The Sub-fund has the following E/S characteristics:

- 1. The Sub-fund promotes certain minimum environmental and social safeguards through applying exclusion criteria with regards to products and business practices that Robeco believes are detrimental to society and incompatible with sustainable investment strategies.
- 2. For the different asset classes/ sub-strategies within the Sub-fund promotes having a lower environmental footprint than that of the applicable general market index.
- 3. The Sub-fund promotes adherence to and conducting business activities in accordance with the United Nations Universal Declaration of Human Rights, the International Labor Organization's (ILO) labor

January 2023 1069 / 1075

standards, the United Nations Guiding Principles for Business and Human Rights (UNGPs), the United Nations Global Compact (UNGC) and the OECD Guidelines for Multinational Enterprises, by scrutinizing companies that violate these principles.

4. For the different asset classes/ sub-strategies within the Sub-fund, it promotes having a weighted average ESG score that is better than that of the applicable general market index.

There is no reference benchmark designated for the purpose of attaining the environmental or social characteristics promoted by the Sub-fund.

What sustainability indicators are used to measure the attainment of each of the environmental or social characteristics promoted by this financial product?

The Sub-fund has the following sustainability indicators:

- 1. The % of investments in securities that are on Robeco's Exclusion list as result of the application of Robeco's Exclusion policy.
- 2. The environmental footprint score per asset class/ sub-strategy of the Sub-fund compared to the applicable general market index.
- 3. The number of companies that are in violation of the ILO standards, UNGPs, UNGC or OECD Guidelines for Multinational Enterprises and hence are a part of the Enhanced Engagement program.
- 4. The Sub-fund's weighted average ESG score per asset class/ sub strategy as compared to the applicable general market index.
 - What are the objectives of the sustainable investments that the financial product partially intends to make and how does the sustainable investment contribute to such objectives?

The sustainable investments aim to contribute to the UN Sustainable Development Goals, that have both social and environmental objectives. Robeco uses its proprietary SDG Framework and related SDG scores to determine which issuers constitute a sustainable investment as referred to in art 2(17) SFDR. Positive SDG scores (+1, +2, +3) are regarded as sustainable investments.

How do the sustainable investments that the financial product partially intends to make, not cause significant harm to any environmental or social sustainable investment objective?

The sustainable investments do no significant harm to any environmental or social sustainable investment objective by considering a principal adverse impact and aligning with the OECD Guidelines for Multinational Enterprises and the UN Guiding Principles on Business and Human Rights. In addition, sustainable investments score positively on Robeco's SDG Framework, and therefore do not cause significant harm.

How have the indicators for adverse impacts on sustainability factors been taken into account?

A detailed description of the incorporation of principal adverse impacts is available via Robeco's Principal Adverse Impact Statement published on the Robeco website. In this statement, Robeco sets out its approach to identifying and prioritizing principal adverse impact, and how principal adverse impacts are considered as part of Robeco's investment due diligence process and procedures relating to research and analysis, exclusions and restrictions and/or voting and engagement. For sustainable investments, the PAI indicators have been taken into account by ensuring that the investments do no significant harm to any environmental or social objective. For this purpose, many PAI indicators are either directly or indirectly included in Robeco's SDG Framework to determine whether a company has significant impacts on the SDGs related to the PAI indicators.

— How are the sustainable investments aligned with the OECD Guidelines for Multinational Enterprises and the UN Guiding Principles on Business and Human Rights? Details:

The sustainable investments are aligned with the OECD Guidelines for Multinational Enterprises and the UN Guiding Principles on Business and Human Rights via both Robeco's Exclusion Policy and Robeco's SDG Framework.

January 2023 1070 / 1075

Robeco's Exclusion Policy includes an explanation of how Robeco acts in accordance with the International Labor Organization (ILO) standards, United Nations Guiding Principles (UNGPs), United Nations Global Compact (UNGC) Principles and the Organization for Economic Co-operation and Development (OECD) Guidelines for Multinational Enterprises and is guided by these international treaties to assess the behavior of companies. Robeco continuously screens its investments for breaches of these principles. In case of a breach, the company will be excluded or engaged with, and is not considered a sustainable investment. Robeco's SDG Framework screens for breaches on these principles in the final step of the framework. In this step, Robeco checks whether the company concerned has been involved in any controversies. Involvement in any controversy will result in a negative SDG score for the company, meaning it is not a sustainable investment.

The EU Taxonomy sets out a "do not significant harm" principle by which Taxonomy-aligned investments should not significantly harm EU Taxonomy objectives and is accompanied by specific EU criteria.

The "do no significant harm" principle applies only to those investments underlying the financial product that take into account the EU criteria for environmentally sustainable economic activities. The investments underlying the remaining portion of this financial product do not take into account the EU criteria for environmentally sustainable economic activities.

Any other sustainable investments must also not significantly harm any environmental or social objectives.



Does this financial product consider principal adverse impacts on sustainability factors?

≭ Yes, _____

The Sub-fund considers principal adverse impacts on sustainability factors as referred to in Annex I of the SFDR Delegated Act.

Pre-investment, the following principal adverse impacts on sustainability factors are considered:

- o Via the applied normative and activity-based exclusions, the following PAIs are considered:
- Exposure to companies active in the fossil fuel sector (PAI 4, Table 1)
- Violations of the UN Global Compact Principles and Organisation for Economic Cooperation and Development (OECD) Guidelines for Multinational Enterprises (PAI 10, Table 1)
- Activities negatively affecting biodiversity-sensitive areas (PAI 7, Table 1). The consideration of this
 PAI is currently restricted to applying exclusions to palm oil producing companies and for any
 breaches to the UNGC, UNGP and OECD Guidelines for Multinational Enterprises in relation to
 biodiversity.
- Exposure to controversial weapons (anti-personnel mines, cluster munitions, chemical weapons (PAI 14, Table 1)
- Via the environmental footprint performance targets of the Sub-Fund, the following PAIs are considered:
- Carbon footprint (PAI 2, Table 1)
- Water and waste indicators (PAI 7-9, Table 1). Robeco will use on water and waste footprint until data quality and coverage of the PAIs will improve.

Principal adverse impacts are the most significant negative impacts of investment decisions on sustainability factors relating to environmental, social and employee matters, respect for human rights, anticorruption and antibribery matters.

January 2023 1071 / 1075

Post-investment, the following principal adverse impacts on sustainability factors are taken into account via Robeco's entity engagement program:

- All indicators related to Climate and other environment-related indicators (PAI 1-9, Table 1)
- Violations of the UN Global Compact Principles and Organisation for Economic Cooperation and Development (OECD) Guidelines for Multinational Enterprises (PAI 10, Table 1). On an ongoing basis, the investment universe is scanned for controversial behavior in relation to the aforementioned principles and guidelines.
- In addition, based on a yearly review of Robeco's performance on all mandatory and selected voluntary indicators, holdings of the Sub-fund that cause adverse impact might be selected for engagement.

More information is available via Robeco's Principal Adverse Impact Statement, published on Robeco's website. The Sub-fund will periodically report how it has considered the principal adverse impacts of its investments in the Company's annual report, which will be made available each year on or before 30 April at the Sub-fund page highlighted in final section of this document.



No



What investment strategy does this financial product follow?

Robeco QI Multi Factor Absolute Return is an actively managed sub-fund that invests in a mix of asset classes across the world. The portfolio selection is based on a quantitative model as described in the Investment policy strategy paragraph in Appendix I of this Prospectus. The Sub-fund applies an absolute return strategy and harvests a highly diversifying set of factor premiums across a wide set of asset classes.

The strategy integrates sustainability indicators on a continuous basis as part of the stock and bond selection process. Amongst others, the Sub-fund applies norms-based and activity-based exclusions, Robeco's good governance policy and considers Principal Adverse Impacts in the investment process. In case of a rebalancing of the portfolio, the portfolio may temporarily, but no longer than 72 hours, deviate from its binding elements, with the exception of adherence to the exclusion policy that applies at all times.

What are the binding elements of the investment strategy used to select the investments to attain each of the environmental or social characteristics promoted by this financial product?

The Sub-fund has the following binding elements:

- The Sub-fund's portfolio complies with Robeco's Exclusion Policy (https://www.robeco.com/docm/docu-exclusion-policy.pdf), that is based on exclusion criteria with regards to products and business practices that Robeco believes are detrimental to society and incompatible with sustainable investment strategies. This means that the Sub-fund has 0% exposure to excluded securities, taking into account a grace period. Information with regards to the effects of the exclusions on the Sub-fund's universe can be found at https://www.robeco.com/docm/docu-exclusion-list.pdf
- 2. The Sub-fund's carbon, water and waste footprint score per asset class/ sub-strategy is better than that of the applicable general market index.
- 3. The Sub-fund scrutinizes investment in companies that are in breach of the ILO standards, UNGPs, UNGC or OECD Guidelines for Multinational Enterprises. If a company in the portfolio breaches one of the international guidelines during the investment period, the company will become part of the Enhanced Engagement program. When engagement is deemed highly unlikely to succeed, the company might be excluded directly.
- 4. The Sub-fund's weighted average ESG score per asset class/ sub strategy is better than that of the applicable general market index.
 - What is the committed minimum rate to reduce the scope of the investments considered prior to the application of that investment strategy?

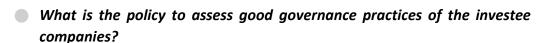
The investment strategy guides investment decisions based on factors such as investment objectives and risk tolerance.

January 2023 1072 / 1075

of the investment strategy.

Good governance practices include sound management structures, employee relations, remuneration of staff and tax

compliance.



The Sub-Fund does not commit to a minimum rate to reduce the scope of investments prior to the application

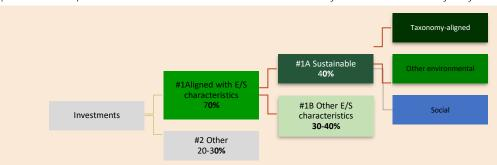
Robeco has a Good Governance policy to assess governance practices of companies. The policy describes how Robeco determines if and when a company does not follow good governance practices and is therefore excluded from the initial investment universe for Article 8 and 9 products. Robeco's Good Governance policy applies to the Sub-fund and tests on a set of governance criteria that reflect widely recognized industry-established norms and include topics as employee relations, management structure, tax compliance and remuneration. A link to the good governance test is made available in the final section of this document.

Asset allocation

describes the share of investments in specific assets.

What is the asset allocation planned for this financial product?

At least 70% of the investments are aligned with the E/S characteristics of the Sub-fund. The Sub-fund plans to make a minimum of 40% sustainable investments, measured by positive scores via Robeco's SDG Framework. The investments in the category Other, estimated between 20-30%, are mostly in cash and cash equivalents. The planned asset allocation is monitored continuously, and evaluated on a yearly basis.



#1 Aligned with E/S characteristics includes the investments of the financial product used to attain the environmental or social characteristics promoted by the financial product.

#20ther includes the remaining investments of the financial product which are neither aligned with the environmental or social characteristics, nor are qualified as sustainable investments.

The category **#1 Aligned with E/S characteristics** covers:

- The sub-category **#1A Sustainable** covers sustainable investments with environmental or social objectives.
- The sub-category **#1B Other E/S characteristics** covers investments aligned with the environmental or social characteristics that do not qualify as sustainable investments.

Taxonomy-aligned activities are expressed as a share of:

- turnover
 reflecting the
 share of revenue
 from green
 activities of
 investee
 companies
- capital
 expenditure
 (CapEx) showing
 the green
 investments made
 by investee
 companies, e.g. for
 a transition to a
 green economy.
- operational expenditure (OpEx) reflecting green operational activities of investee companies.

How does the use of derivatives attain the environmental or social characteristics promoted by the financial product?

The Sub-fund does not make use of derivatives to attain the environmental or social characteristics promoted by the financial product. The Sub-fund may make use of derivatives for both hedging, liquidity and efficient portfolio management as well as investment purposes in the global fixed income, money market, interest rates and currency markets. In case the Sub-fund uses derivatives, the underlying shall comply with the investment policy of the Sub-fund. Where relevant, minimum environmental or social safeguards are taken into account.



To what minimum extent are sustainable investments with an environmental objective aligned with the EU Taxonomy?


0%. The Sub-fund does not intend to make Taxonomy-aligned investments. It cannot be excluded that among the Sub-fund's holdings certain investments are Taxonomy aligned. The Sub-fund will report on


January 2023 1073 / 1075

Enabling activities directly enable other activities to make a substantial contribution to an environmental objective. **Transitional** activities are activities for which low-carbon alternatives are not yet available and among others have greenhouse gas emission levels corresponding to the best performance.

Taxonomy-aligned investment in the periodic disclosures. In the future, once data-availability in relation to the EU Taxonomy will improve, Robeco might consider setting a target based on turnover or CAPEX. Robeco currently relies on third-party data in relation to the EU Taxonomy, including data in relation to companies that do not disclose on the EU Taxonomy alignment of their activities. EU Taxonomy-alignment data is not yet subject to a review by third parties. The Sub-fund makes investments in equities and bonds and therefore it does not have sovereign exposures. At this moment, the expected level of alignment with and without sovereign bonds is the same.

The two graphs below show in green the minimum percentage of investments that are aligned with the EU Taxonomy. As there is no appropriate methodology to determine the Taxonomy-alignment of sovereign bonds*, the first graph shows the Taxonomy alignment in relation to all the investments of the financial product including sovereign bonds, while the second graph shows the Taxonomy alignment only in relation to the investments of the financial product other than sovereign bonds.





- * For the purpose of these graphs, 'sovereign bonds' consist of all sovereign exposures
- What is the minimum share of investments in transitional and enabling activities?

0%



What is the minimum share of sustainable investments with an environmental objective that are not aligned with the EU Taxonomy?

The Sub-fund intends to make sustainable investments, measured as positive scores via Robeco's SDG Framework. Among those could be investments with environmental objectives that do not qualify as Taxonomy-aligned. The environmental objectives of the Sub-fund are attained by investing in companies that score positively on SDG 12 (Responsible consumption and production), SDG 13 (Climate action), SDG 14 (Life below water), and SDG 15 (Life on land) in Robeco's SDG Framework. While the sum of sustainable investments with an environmental objective and socially sustainable investments always adds up to the Subfund's minimum proportion of 40% sustainable investments, we do not commit to a minimum share of sustainable investments with an environmental objective because the Sub-fund's investment strategy does not have a specific environmental investment objective. Therefore, the minimum share of sustainable investments with an environmental objective is 0%.



What is the minimum share of socially sustainable investments?

The Sub-fund intends to make sustainable investments, measured as positive scores via Robeco's SDG Framework. Among those could be investments with social objectives. The social objectives of the Sub-fund are attained by investing in companies that score positively on SDG 1 (No poverty), SDG 2 (Zero hunger), SDG 3 (Good health and well-being), SDG 4 (Quality education), SDG 5 (Gender equality), SDG 6 (Clear water and sanitation), SDG 7 (Affordable and clean energy), SDG 8 (Decent work and economic growth), SDG 9 (Industry, innovation and infrastructure), SDG 10 (Reduced inequalities), SDG 11 (Sustainable cities and communities), SDG 16 (Peace, justice and strong institutions) and SDG 17 (Partnerships for the goals), in Robeco's SDG Framework. While the sum of socially sustainable investments and sustainable investments with an environmental objective always adds up to the Sub-fund's minimum proportion of 40% sustainable investments, we do not commit to a minimum share of socially sustainable investment objective. Therefore, the minimum share of socially sustainable investment objective. Therefore, the minimum share of socially sustainable investments is 0%.

are
sustainable
investments with an
environmental
objective that do
not take into
account the criteria
for environmentally
sustainable
economic activities
under the EU
Taxonomy.

January 2023 1074 / 1075



What investments are included under "#2 Other", what is their purpose and are there any minimum environmental or social safeguards?

The type of instruments included under "#2 Other" and their purpose are outlined in Annex I of this Prospectus under the header 'Financial instruments and investment restrictions'. Amongst others, the use of cash, cash equivalents and derivatives is included under "#2 Other". The Sub-fund may make use of derivatives for hedging, liquidity and efficient portfolio management as well as investment purposes (in line with the investment policy). Where relevant, minimum environmental or social safeguards apply to the underlying securities.



Reference benchmarks are

indexes to

the financial product attains the

social

measure whether

environmental or

characteristics that

they promote.

Is a specific index designated as a reference benchmark to determine whether this financial product is aligned with the environmental and/or social characteristics that it promotes?

Not applicable.

How is the reference benchmark continuously aligned with each of the environmental or social characteristics promoted by the financial product?

Not applicable.

How is the alignment of the investment strategy with the methodology of the index ensured on a continuous basis?

Not applicable.

- How does the designated index differ from a relevant broad market index?
- Not applicable.
- Where can the methodology used for the calculation of the designated index be found?

Not applicable.



Where can I find more product specific information online?

- More product-specific information can be found on the website: https://www.robeco.com/en/funds/
- Robeco's PAI Statement can be accessed via the following link: https://www.robeco.com/docm/docu-robeco-principal-adverse-impact-statement.pdf
- Robeco's Good Governance test can be accessed via the following link: https://www.robeco.com/docm/docu-robeco-good-governance-policy.pdf

January 2023 1075 / 1075

This Addendum is only valid if accompanied by a Prospectus dated January 2023.

ADDENDUM DATED 7 FEBRUARY 2023 TO THE PROSPECTUS OF ROBECO CAPITAL GROWTH FUNDS DATED JANUARY 2023

This document is an addendum dated 7 February 2023 (the "**Addendum**") to the prospectus of Robeco Capital Growth Funds (the "**Company**") dated January 2023 (the "**Prospectus**"), and may not be distributed without the Prospectus.

Potential investors shall refer to the Prospectus in respect of any item or information not included in this Addendum. Terms not defined in this Addendum have the same meaning as in the Prospectus.

This Addendum contains information on the changes made to the Prospectus and the Sub-fund **RobecoSAM QI Emerging SDG & Climate Conservative Equities** (the "**Sub-fund**") with effect from 7 February 2023.

1) Change of Name

The Sub-fund will be renamed "Robeco QI Emerging Markets Sustainable Enhanced Index Equities II"

2) Replacement of the sub-fund specific information under Appendix I

Section 1. x) of "Appendix I – Information per Sub-fund" will be amended so as to read as follows:

x) Robeco QI Emerging Markets Sustainable Enhanced Index Equities II

Investment policy

Objective

The aim of the Sub-fund is to provide long term capital growth while at the same time aiming for a better sustainability profile compared to the Benchmark by promoting certain ESG (i.e. Environmental, Social and corporate Governance) characteristics in a multi dimensial way. Amongst others, the Sub-fund integrates sustainability risks, incorporates Robeco's UN SDG (UN Sustaibability Development Goals) scores in the investment process and targets an improved environmental footprint compared to the Benchmark.

Strategy

The Sub-fund will take exposure of at least two-thirds of its total assets to equities of companies incorporated or exercising a preponderant part of their economic activities in Emerging Countries.

The Sub-fund is actively managed. The Sub-fund uses a quantitative stock selection strategy which ranks stocks on their expected future relative performance using multiple factors: a strategy focusing on stocks with an attractive valuation (Value); a strategy focusing on stocks of companies with a medium term attractive performance trend (Momentum); a strategy focusing on positive analyst revisions; and a strategy focusing on high quality equities, e.g. companies with low investment and high profitability (Quality). Furthermore short term signals are integrated to capture market dynamics. The majority of stocks selected through this approach will be components of the Benchmark, but stocks outside the Benchmark may be selected too.

The Sub-fund promotes environmental and/or social characteristics within the meaning of Article 8 of the Regulation (EU) 2019/2088 of 27 November 2019 on sustainability-related disclosures in the financial sector. The Sub-fund strives for economic results, while at the same time taking into account environmental, social and governance characteristics which are further explained in Appendix VIII.

7 February 2023 1/12

The Sub-fund can deviate from the weightings of the Benchmark to a limited extent. Highly ranked stocks are overweighted against the Benchmark, whereas low-ranked stocks are underweighted, resulting in a well-diversified portfolio with a low tracking error relative to the Benchmark of the Sub-fund. The Sub-fund aims to outperform the Benchmark over the long run, whilst still controlling relative risk through the applications of limits (on countries and sectors) to the extent of deviation from the Benchmark. This will consequently limit the deviation of the performance relative to the Benchmark.

The Benchmark is a broad market weighted index that is not consistent with the environmental, social and governance characteristics promoted by the Sub-fund.

Financial instruments and Investment Restrictions

With due consideration given to the investment restrictions and to the extent permitted by the applicable legislation, the Sub-fund may invest in equities, convertible bonds, bonds, units of UCITS and/or other UCIs and derivatives to achieve the investment goals of the Sub-fund.

The Sub-fund may also invest in money market instruments, bank deposits (other than deposits at sight) and other eligible liquid assets for treasury purposes and in case of unfavourable market conditions.

The Sub-fund may hold up to 20% of its net assets in ancillary liquid assets (bank deposits at sight, such as cash held in current accounts). Under exceptionally unfavourable market conditions and if justified in the interest of the Shareholders, the Sub-fund may temporarily exceed the aforementioned limit for investment in ancillary liquid assets and other liquid instruments.

For the purpose of gaining exposure to shares of companies of the People's Republic of China ("PRC") listed in China, the Sub-fund may invest up to 30% of its net assets in China A-shares (via RQFII and/or QFII and/or Stock Connect programmes) and China B-shares issued by companies in the PRC and listed on PRC stock exchanges. At least one month's prior notice will be given to Investors if the Sub-fund intends to invest more than 30% of its net assets in China A-shares and China B-shares and the Prospectus will be updated accordingly.

Exchange traded and over-the-counter derivatives are permitted, including but not limited to futures, swaps, options, currency forwards and/or combinations of the above. Whilst the Sub-fund may use derivatives for investment purposes as well as for hedging and efficient portfolio management, it does not intend to utilize derivatives extensively for such purposes. The Sub-fund will use derivatives in accordance with its investment policy and for efficiently managing the investments of the Sub-fund.

Currency

The Sub-fund is exposed to the exchange rate movements of the currencies in which the assets of the Sub-fund are denominated.

Profile of the typical Investor

The Sub-fund is suitable for Investors who want ESG considerations to be integrated as binding element in the investment process, but also to make a contribution to an environmental objective e.g. environmental footprint reduction, in addition to creating returns. It is also suitable for informed and/or experienced Investors wishing to attain defined investment objectives. The Sub-fund does not provide a capital guarantee. The Investor must be able to accept volatility. This Sub-fund is suitable for Investors who can afford to set aside the capital for at least 5-7 years. It can accommodate the investment objective of capital growth, income and/or portfolio diversification.

Please note that such information is provided for reference only and Investors should consider their own circumstances, including without limitation, their own risk tolerance level, financial circumstance, investment objective etc., before making any investment decisions. If in doubt, Investors should seek professional advice.

Risk profile of the Subfund

In emerging and less developed markets the legal, judicial and regulatory infrastructure is still developing and there may be legal uncertainty both for local market participants and their overseas counterparts. Some markets may carry higher risks for Investors who should therefore ensure that, before investing, they understand the risks involved and are satisfied that despite the substantial risk of loss of investment, their investment is suitable as part of their portfolio.

7 February 2023 2 / 12

This Sub-fund might invest in China A-shares. Investments in China A-shares carry increased risks, most notably liquidity and credit risks. For further information on these risks, Investors should refer to the heading "Chinese markets risks" under "Section 4 – Risk Considerations" above.

The investments in equity of companies may involve risks (for example linked to transferable securities and stock markets), such as exchange rates and volatility risks. The Sub-fund's investments are subject to market fluctuations. No assurance can, therefore, be given that the Sub-fund's investment objective will be achieved. It cannot be guaranteed either that the value of a Share in the Sub-fund will not fall below its value at the time of acquisition.

The sustainability risk profile can be split into different sustainability risk sources and expressed using five categories, ranging from (1) very low risk till (5) very high risk. The risk classification relates to both the probability and potential negative impact of sustainability risk on the portfolio return. The classification relates to the portfolio only: there is no comparison to any benchmark.

Robeco distinguishes between sustainability risk of companies and governments. For companies, there is a total risk classification, a classification of environmental risks, a classification of social risks, and a classification of governance risk. The classifications are based on a variety of Environmental, Social, and Governance (ESG) issues provided by a third party that is specialized in the assessment of sustainability risks. The classification provides an indication of the probability and potential impact of an ESG event in the period of one year.

Company Risk	Very Low	Low	Medium	High	V
Sustainability Risk (Overall)			Χ		
Environmental Risk		Χ			
Social Risk			Χ		
Governance Risk			Χ		

Robeco makes use of a climate risk metric provided by a third party specialized in climate risk. Based on a 1.5-degrees decarbonization pathway, the potential impact of climate transition risk is estimated. This is a reflection of the potential decarbonization costs for the next 80 years, of which the heavy point is estimated to be approximately in 15 years. This impact on return is compared to the market risk profile of the Sub-fund and turned into risk classification.

Company Risk	Very Low	Low	Medium	High	V
Climate			Χ		
Transition Risk					

Climate change leads to extreme weather events that may have a negative economic impact on investments. Based on a climate risk model provided by a third party specialized in climate risk, the physical risks that the portfolio is most vulnerable to are assessed. This Sub-fund's primary physical risks are (1) Coastal Flooding, (2) Extreme Heat, and (3) Tropical Cyclone.

Climate risk models are complex and surrounded by a high degree of uncertainty as result of assumptions and availability of data. As result, a change in the methodology may lead to a change in the risk classification. The climate risk model assesses the potential costs for decarbonizing for companies. Active policies and ambitions of companies are not taken into account contrary to the 'ESG' scores that focus on policies and ambitions.

Risk consideratio ns for the Sub-fund Investors should note that, in addition to the above mentioned risks, the Sub-fund may use derivatives as part of its investment strategy and such investments are inherently volatile and the Sub-fund could potentially be exposed to additional risks and costs should the market move against it. Such market conditions could

7 February 2023 3 / 12

mean that Investors could, in certain circumstances, face minimal or no returns, or may even suffer a loss on such investments.

The investment risk will be measured using quantitative techniques. The investment risk of using derivatives is also incorporated in these quantitative techniques. For more information regarding e.g. the exposure calculation method, the maximum leverage or the expected levels of leverage as a result of the use of derivatives as well as a brief explanation as to the basis for such calculation, please consult **Error! Reference source not found.**

Base currency USD

Type of Currency Hedged Share Classes (H) Portfolio Hedge

Issue date To be determined by the Company

Share Classes	Managem ent fee	Service fee	Туре	Performance Fee portion
Regular share classe	25			
Class A	1.50%	0.20%	Accumulating	N/A
Class AH	1.50%	0.20%	Accumulating	N/A
Class A1	1.50%	0.20%	Distributing	N/A
Class A1H	1.50%	0.20%	Distributing	N/A
Class B	0.70%	0.20%	Distributing	N/A
Class Ba	0.70%	0.20%	Distributing	N/A
Class BH	0.70%	0.20%	Distributing	N/A
Class BaH	0.70%	0.20%	Distributing	N/A
Class Bx	0.70%	0.20%	Distributing	N/A
Class BxH	0.70%	0.20%	Distributing	N/A
Class D	0.70%	0.20%	Accumulating	N/A
Class DH	0.70%	0.20%	Accumulating	N/A
Class D2	1.50%	0.20%	Accumulating	N/A
Class D2H	1.50%	0.20%	Accumulating	N/A
Class D3	1.50%	0.20%	Distributing	N/A
Class D3H	1.50%	0.20%	Distributing	N/A
Class E	0.70%	0.20%	Distributing	N/A
Class EH	0.70%	0.20%	Distributing	N/A
Class M	2.00%	0.20%	Accumulating	N/A
Class MH	2.00%	0.20%	Accumulating	N/A
Class M2	2.50%	0.20%	Accumulating	N/A
Class M2H	2.50%	0.20%	Accumulating	N/A
Class M3	2.50%	0.20%	Distributing	N/A
Class M3H	2.50%	0.20%	Distributing	N/A
Privileged share clas	sses			
Class C	0.35%	0.20%	Distributing	N/A
Class CH	0.35%	0.20%	Distributing	N/A
Class Cx	0.35%	0.20%	Distributing	N/A
Class CxH	0.35%	0.20%	Distributing	N/A
Class F	0.35%	0.20%	Accumulating	N/A
Class FH	0.35%	0.20%	Accumulating	N/A
Class G	0.35%	0.20%	Distributing	N/A
Class GH	0.35%	0.20%	Distributing	N/A
Class X	0.35%	0.20%	Accumulating	N/A
Class XH	0.35%	0.20%	Accumulating	N/A
Institutional share c				
Class I	0.35%	0.16%	Accumulating	N/A
Class IH	0.35%	0.16%	Accumulating	N/A
Class IB	0.35%	0.16%	Distributing	N/A
Class IBx	0.35%	0.16%	Distributing	N/A
Class IBH	0.35%	0.16%	Distributing	N/A
Class IBxH	0.35%	0.16%	Distributing	N/A
Class IE	0.35%	0.16%	Distributing	N/A

7 February 2023 4 / 12

Class IEH	0.35%	0.16%	Distributing	N/A
Class K	0.35%	0.16%	Accumulating	N/A
Class KE	0.35%	0.16%	Distributing	N/A
Class Y	0.35%	0.16%	Accumulating	N/A
Class YH	0.35%	0.16%	Accumulating	N/A
Class Z	0.00%	0.00%	Accumulating	N/A
Class ZH	0.00%	0.00%	Accumulating	N/A
Class ZB	0.00%	0.00%	Distributing	N/A
Class ZBH	0.00%	0.00%	Distributing	N/A

See Section 3.1 for a more detailed description of all Fees and Expenses.

3) Amendment of Appendices III, IV and VI

The information contained in Appendices III, IV and VI in relation to the Sub-fund will be amended as follows:

APPENDIX III – RISK MANAGEMENT PROCESS

Global exposure method and leverage

Sub-funds Name	Method used to calculate the global exposure	Expected level of leverage	Leverage is not expected to exceed
Global Equity Sub-funds			
Robeco QI Emerging Markets Sustainable Enhanced Index Equities II	Commitment approach		

APPENDIX IV — FINANCIAL DERIVATIVE INSTRUMENTS, EFFICIENT PORTFOLIO MANAGEMENT TECHNIQUES AND INSTRUMENTS

Levels securities lending and (reverse) repurchase agreements

Sub-funds Name	Repurchase agreements		Reverse repurchase agreements		Securities lending	
	Expecte d level	Maximu m level	Expecte d level	Maximu m level	Expecte d level	Maximu m level
Global Equity Sub-funds	-	•				
Robeco QI Emerging Markets Sustainable Enhanced Index Equities II	0%	10%	0-5%	15%	5%	49%

APPENDIX VI – BENCHMARKS

Sub-fund	Benchmark used	Asset allocation	Performance fee calculation	Not in scope of the Benchmark Regulation	ESG characteristics
Global Equity Sub-funds					
Robeco QI Emerging Markets Sustainable Enhanced Index Equities II	MSCI Emerging Markets Index	Х			

4) Replacement of pre-contractual disclosures in Appendix VIII

The pre-contractual disclosures for the Sub-fund under "Appendix VIII – Sustainability Disclosures per Sub-fund" will be replaced as follows:

7 February 2023 5 / 12

Sustainable

follow good governance practices.

The **EU Taxonomy** is a classification system laid down in Regulation (EU) 2020/852,

establishing a list of environmentally sustainable

economic activities. That Regulation does not lay down a list of socially sustainable economic activities.

investments with an environmental objective might be aligned with the Taxonomy or not.

Sustainable

investment means an investment in an economic activity

that contributes to an environmental or social objective, provided that the investment does not significantly harm any environmental or social objective and that the investee companies x) Robeco QI Emerging Markets Sustainable Enhanced Index Equities II

Pre-contractual disclosure for the financial products referred to in Article 8, paragraphs 1, 2 and 2a, of Regulation (EU) 2019/2088 and Article 6, first paragraph, of Regulation (EU) 2020/852

Product name: Robeco QI Emerging Markets Sustainable Enhanced Index Equities II **Legal entity identifier:** N/A

Environmental and/or social characteristics

Does this financial product have a sust	ainable investment objective?
• • Yes	• No
It will make a minimum of sustainable investments with an environmental objective:% in economic activities that qualify as environmentally sustainable under the EU Taxonomy in economic activities that do not qualify as environmentally sustainable under the EU Taxonomy	 It promotes Environmental/Social (E/S) characteristics and while it does not have as its objective a sustainable investment, it will have a minimum proportion of 60% of sustainable investments with an environmental objective in economic activities that qualify as environmentally sustainable under the EU Taxonomy with an environmental objective in economic activities that do not qualify as environmentally sustainable under the EU Taxonomy with a social objective
It will make a minimum of sustainable investments with a social objective:%	It promotes E/S characteristics, but will not make any sustainable investments

Sustainability indicators measure how the environmental or social characteristics promoted by the financial product are attained.

What environmental and/or social characteristics are promoted by this financial product?

The Sub-fund has the following E/S characteristics:

- 1. The Sub-fund promotes good governance and sustainable corporate practices through proxy voting, which contributes to long-term shareholder value creation. This includes taking an active stance on social and environmental topics through Robeco's proxy voting policy.
- 2. The Sub-fund promotes having a substantially lower environmental footprint than the general market index.
- 3. The Sub-fund promotes certain minimum environmental and social safeguards through applying exclusion criteria with regards to products and business practices that Robeco believes are detrimental to society and incompatible with sustainable investment strategies.
- 4. The Sub-fund promotes adherence to and conducting business activities in accordance with the United Nations Universal Declaration of Human Rights, the International Labor Organization's (ILO)

7 February 2023 6 / 12

labor standards, the United Nations Guiding Principles for Business and Human Rights (UNGPs), the United Nations Global Compact (UNGC) and the OECD Guidelines for Multinational Enterprises.

- 5. The Sub-fund promotes investment in a portfolio that avoid significant harm to the Sustainable Development Goals (SDGs).
- 6. The Sub-fund has a substantially better weighted average ESG score than the general market index.

There is no reference benchmark designated for the purpose of attaining the environmental or social characteristics promoted by the Sub-fund

What sustainability indicators are used to measure the attainment of each of the environmental or social characteristics promoted by this financial product?

The Sub-fund has the following sustainability indicators:

- 1. The number of holdings and agenda items voted.
- 2. The Sub-fund's weighted carbon, water and waste footprint score compared to the general market index.
- 3. The % of investments in securities that are on Robeco's Exclusion list as result of the application of Robeco's Exclusion Policy.
- 4. The % of holdings that are in violation of the ILO standards, UNGPs, UNGC or OECD Guidelines for Multinational Enterprises.
- 5. The proportion of companies that hold a high or medium negative SDG score (-3 or -2) based on the internally developed SDG Framework.
- 6. The Sub-fund's weighted average ESG score compared to the general market index.
 - What are the objectives of the sustainable investments that the financial product partially intends to make and how does the sustainable investment contribute to such objectives?

The sustainable investments aim to contribute to the UN Sustainable Development Goals, that have both social and environmental objectives. Robeco uses its proprietary SDG Framework and related SDG scores to determine which issuers constitute a sustainable investment as referred to in art 2(17) SFDR. Positive SDG scores (+1, +2, +3) are regarded as sustainable investments.

How do the sustainable investments that the financial product partially intends to make, not cause significant harm to any environmental or social sustainable investment objective?

The sustainable investments do no significant harm to any environmental or social sustainable investment objective by considering a principal adverse impact and aligning with the OECD Guidelines for Multinational Enterprises and the UN Guiding Principles on Business and Human Rights. In addition, sustainable investments score positively on Robeco's SDG Framework, and therefore do not cause significant harm.

How have the indicators for adverse impacts on sustainability factors been taken into account?

A detailed description of the incorporation of principal adverse impacts is available via Robeco's Principal Adverse Impact Statement published on the Robeco website. In this statement, Robeco sets out its approach to identifying and prioritizing principal adverse impact, and how principal adverse impacts are considered as part of Robeco's investment due diligence process and procedures relating to research and analysis, exclusions and restrictions and/or voting and engagement. For sustainable investments, the PAI indicators have been taken into account by ensuring that the investments do no significant harm to any environmental or social objective. For this purpose, many PAI indicators are either directly or indirectly included in Robeco's SDG Framework to determine whether a company has significant impacts on the SDGs related to the PAI indicators.

 How are the sustainable investments aligned with the OECD Guidelines for Multinational Enterprises and the UN Guiding Principles on Business and Human Rights? Details:

7 February 2023 7 / 12

The sustainable investments are aligned with the OECD Guidelines for Multinational Enterprises and the UN Guiding Principles on Business and Human Rights via both Robeco's Exclusion Policy as well as Robeco's SDG Framework.

Robeco's Exclusion Policy includes an explanation of how Robeco acts in accordance with the International Labor Organization (ILO) standards, United Nations Guiding Principles (UNGPs), United Nations Global Compact (UNGC) Principles and the Organization for Economic Co-operation and Development (OECD) Guidelines for Multinational Enterprises and is guided by these international treaties to assess the behavior of companies. Robeco continuously screens its investments for breaches of these principles. In case of a breach, the company will be excluded or engaged with, and is not considered a sustainable investment. Robeco's SDG Framework screens for breaches on these principles in the final step of the framework. In this step, Robeco checks whether the company concerned has been involved in any controversies. Involvement in any controversy will result in a negative SDG score for the company, meaning it is not a sustainable investment.

The EU Taxonomy sets out a "do not significant harm" principle by which Taxonomy-aligned investments should not significantly harm EU Taxonomy objectives and is accompanied by specific EU criteria.

The "do no significant harm" principle applies only to those investments underlying the financial product that take into account the EU criteria for environmentally sustainable economic activities. The investments underlying the remaining portion of this financial product do not take into account the EU criteria for environmentally sustainable economic activities.

Any other sustainable investments must also not significantly harm any environmental or social objectives.



Does this financial product consider principal adverse impacts on sustainability factors?

≭ Yes, ____

The Sub-fund considers principal adverse impacts on sustainability factors as referred to in Annex I of the SFDR Delegated Act.

Pre-investment, the following principal adverse impacts on sustainability factors are considered:

- Via the applied normative and activity-based exclusions, the following PAIs are considered:
- Exposure to companies active in the fossil fuel sector (PAI 4, Table 1)
- Violations of the UN Global Compact Principles and Organisation for Economic Cooperation and Development (OECD) Guidelines for Multinational Enterprises (PAI 10, Table 1)
- Activities negatively affecting biodiversity-sensitive areas (PAI 7, Table 1). The consideration of this PAI is currently restricted to applying exclusions to palm oil producing companies and for any breaches to the UNGC, UNGP and OECD Guidelines for Multinational Enterprises in relation to biodiversity.
- Exposure to controversial weapons (anti-personnel mines, cluster munitions, chemical weapons (PAI 14, Table 1)
- Via the environmental footprint performance targets of the Sub-fund, the following PAIs are considered:

Principal adverse impacts are the most significant negative impacts of investment decisions on sustainability factors relating to environmental, social and employee matters, respect for human rights, anticorruption and antibribery matters.

7 February 2023 8 / 12

- Carbon footprint (PAI 2, Table 1)
- Water and waste indicators (PAI 7-9, Table 1). Robeco will use on water and waste footprint until data quality and coverage of the PAIs will improve.

Post-investment, the following principal adverse impacts on sustainability factors are taken into account:

- Via the application of the voting policy, the following PAIs are considered:
- All indicators related to GHG emissions (PAI 1-6, Table 1)
- Indicators in related to social and employee matters (PAI 10-13, Table 1; PAI 5-8, Table 3)
- Via Robeco's entity engagement program, the following PAIs are considered:
- All indicators related to Climate and other environment-related indicators (PAI 1-9, Table 1)
- Violations of the UN Global Compact Principles and Organisation for Economic Cooperation and Development (OECD) Guidelines for Multinational Enterprises (PAI 10, Table 1)
- In addition, based on a yearly review of Robeco's performance on all mandatory and selected voluntary indicators, holdings of the Sub-fund that cause adverse impact might be selected for engagement.

More information is available via Robeco's Principal Adverse Impact Statement, published on Robeco's website. The Sub-fund will periodically report how it has considered the principal adverse impacts of its investments in the Company's annual report, which will be made available each year on or before 30 April at the Sub-fund page highlighted in final section of this document.





What investment strategy does this financial product follow?

Robeco QI Emerging Markets Sustainable Enhanced Index Equities is an actively managed fund that invests in stocks of companies in emerging markets. The selection of these stocks is based on a quantitative model as described in the Investment policy strategy paragraph in Appendix I of this Prospectus. The Sub-fund uses a stock selection strategy which ranks stocks on their expected future relative performance using three factors: valuation, quality and momentum. The strategy integrates sustainability indicators on a continuous basis as part of the stock selection process. Amongst others, the Sub-fund applies norms-based and activity-based exclusions, Robeco's good governance policy and considers Principal Adverse Impacts in the investment process.

What are the binding elements of the investment strategy used to select the investments to attain each of the environmental or social characteristics promoted by this financial product?

The Sub-fund has the following binding elements:

- 1. All equity holdings have a granted right to vote and Robeco exerts that right by voting according to Robeco's Proxy Voting Policy, unless impediments occur (e.g. share blocking). Robeco's Proxy Voting Policy can be found at https://www.robeco.com/docm/docu-robeco-stewardship-policy.pdf.
- 2. The Sub-fund's weighted water and waste footprint score is at least 20% better than that of the general market index. The Sub-fund's weighted carbon footprint score is at least 30% better than that of the market index.
- 3. The Sub-fund's portfolio complies with Robeco's Exclusion Policy (https://www.robeco.com/docm/docu-exclusion-policy.pdf), that is based on exclusion criteria with regards to products and business practices that Robeco believes are detrimental to society and incompatible with sustainable investment strategies. This means that the Sub-fund has 0% exposure to excluded securities, taking into account a grace period. Information with regards to the

The investment strategy guides investment decisions based on factors such as investment objectives and risk tolerance.

7 February 2023 9 / 12

- effects of the exclusions on the Sub-fund's universe can be found at https://www.robeco.com/docm/docu-exclusion-list.pdf.
- 4. The Sub-fund avoids investment in companies that are in breach of the ILO standards, UNGPs, UNGC or OECD Guidelines for Multinational Enterprises. Companies that breach the international norms will be excluded from the investment universe.
- 5. The Sub-fund excludes all high or medium negative SDG scores (-3 or -2) based on the internally developed SDG Framework.
- 6. The Sub-fund's weighted average ESG score is at least 10% better than that of the general market index.
 - What is the committed minimum rate to reduce the scope of the investments considered prior to the application of that investment strategy?

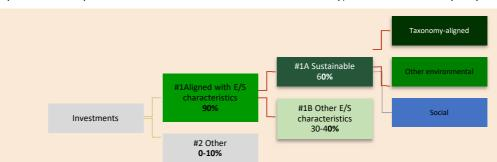
The Sub-fund does not commit to a minimum rate to reduce the scope of investments prior to the application of the investment strategy.

What is the policy to assess good governance practices of the investee companies?

Robeco has a Good Governance policy to assess governance practices of companies. The policy describes how Robeco determines if and when a company does not follow good governance practices and is therefore excluded from the initial investment universe for Article 8 and 9 products. Robeco's Good Governance policy applies to the Sub-fund and tests on a set of governance criteria that reflect widely recognized industry-established norms and include topics as employee relations, management structure, tax compliance and remuneration. A link to the good governance test is made available in the final section of this document.

What is the asset allocation planned for this financial product?

At least 90% of the investments are aligned with the E/S characteristics of the Sub-fund. The Sub-fund plans to make a minimum of 60% sustainable investments, measured by positive scores via Robeco's SDG Framework. The investments in the category Other, estimated between 0-10%, are mostly in cash and cash equivalents. The planned asset allocation is monitored continuously, and evaluated on a yearly basis.



#1 Aligned with E/S characteristics includes the investments of the financial product used to attain the environmental or social characteristics promoted by the financial product.

#20ther includes the remaining investments of the financial product which are neither aligned with the environmental or social characteristics, nor are qualified as sustainable investments.

The category #1 Aligned with E/S characteristics covers:

- The sub-category **#1A Sustainable** covers sustainable investments with environmental or social objectives.
- The sub-category **#1B Other E/S characteristics** covers investments aligned with the environmental or social characteristics that do not qualify as sustainable investments.

Good governance practices include sound management structures, employee relations, remuneration of staff and tax compliance.



Asset allocation describes the share of investments in specific assets.

7 February 2023 10 / 12

Taxonomy-aligned activities are expressed as a share of:

- turnover
 reflecting the
 share of revenue
 from green
 activities of
 investee
 companies
- capital
 expenditure
 (CapEx) showing
 the green
 investments made
 by investee
 companies, e.g. for
 a transition to a
 green economy.
- operational expenditure (OpEx) reflecting green operational activities of investee companies.

Enabling activities directly enable other activities to make a substantial contribution to an environmental objective. **Transitional** activities are activities for which low-carbon alternatives are not yet available and among others have greenhouse gas emission levels corresponding to the best

performance.

How does the use of derivatives attain the environmental or social characteristics promoted by the financial product?

The Sub-fund does not make use of derivatives to attain the environmental or social characteristics promoted by the financial product. The Sub-fund may make use of derivatives for both hedging, liquidity and efficient portfolio management as well as investment purposes. Exchange traded and over-the-counter derivatives are permitted, including but not limited to futures, swaps, options and currency forwards. Whilst the Subfund may use derivatives both for investment purposes as well as for hedging and efficient portfolio management, it does not utilize derivatives for such purposes outside the intended share of investments allocated to the 'Other' category.


In case the Sub-fund uses derivatives, the underlying shall comply with the investment policy. Where relevant, minimum environmental or social safeguards are taken into account.



To what minimum extent are sustainable investments with an environmental objective aligned with the EU Taxonomy?

0%. The Sub-fund does not intend to make Taxonomy-aligned investments. It cannot be excluded that among the Sub-fund's holdings certain investments are Taxonomy aligned. The Sub-fund will report on Taxonomy-aligned investment in the periodic disclosures. In the future, once data-availability in relation to the EU Taxonomy will improve, Robeco might consider setting a target based on turnover or CAPEX. Robeco currently relies on third-party data, including data in relation to companies that do not disclose on the EU Taxonomy alignment of their activities. EU Taxonomy-alignment data is not yet subject to a review by third parties. The Sub-fund only makes investments in equity and therefore it does not have sovereign exposures. The expected level of alignment with and without sovereign bonds is the same.

The two graphs below show in green the minimum percentage of investments that are aligned with the EU Taxonomy. As there is no appropriate methodology to determine the Taxonomy-alignment of sovereign bonds*, the first graph shows the Taxonomy alignment in relation to all the investments of the financial product including sovereign bonds, while the second graph shows the Taxonomy alignment only in relation to the investments of the financial product other than sovereign bonds.





- * For the purpose of these graphs, 'sovereign bonds' consist of all sovereign exposures
 - What is the minimum share of investments in transitional and enabling activities?
 0%



What is the minimum share of sustainable investments with an environmental objective that are not aligned with the EU Taxonomy?

The Sub-fund intends to make sustainable investments, measured as positive scores via Robeco's SDG Framework. Among those could be investments with environmental objectives that do not qualify as Taxonomy-aligned. The environmental objectives of the Sub-fund are attained by investing in companies that score positively on SDG 12 (Responsible consumption and production), SDG 13 (Climate action), SDG 14 (Life below water), and SDG 15 (Life on land) in Robeco's SDG Framework. While the sum of sustainable investments with an environmental objective and socially sustainable investments always adds up to the Subfund's minimum proportion of 60% sustainable investments, we do not commit to a minimum share of sustainable investments with an environmental objective because the Sub-fund's investment strategy does not have a specific environmental investment objective. Therefore, the minimum share of sustainable investments with an environmental objective is 0%.

7 February 2023 11 / 12



What is the minimum share of socially sustainable investments?

The Sub-fund intends to make sustainable investments, measured as positive scores via Robeco's SDG Framework. Among those could be investments with social objectives. The social objectives of the Sub-fund are attained by investing in companies that score positively on SDG 1 (No poverty), SDG 2 (Zero hunger), SDG 3 (Good health and well-being), SDG 4 (Quality education), SDG 5 (Gender equality), SDG 6 (Clear water and sanitation), SDG 7 (Affordable and clean energy), SDG 8 (Decent work and economic growth), SDG 9 (Industry, innovation and infrastructure), SDG 10 (Reduced inequalities), SDG 11 (Sustainable cities and communities), SDG 16 (Peace, justice and strong institutions) and SDG 17 (Partnerships for the goals), in Robeco's SDG Framework. While the sum of socially sustainable investments and sustainable investments with an environmental objective always adds up to the Sub-fund's minimum proportion of 60% sustainable investments, we do not commit to a minimum share of socially sustainable investment objective. Therefore, the minimum share of socially sustainable investment objective. Therefore, the minimum share of socially sustainable investments is 0%.



Reference benchmarks are

indexes to measure whether

the financial

social

product attains the environmental or

characteristics that

they promote.



What investments are included under "#2 Other", what is their purpose and are there any minimum environmental or social safeguards?

The type of instruments included under "#2 Other" and their purpose are outlined in Annex I of this Prospectus under the header 'Financial instruments and investment restrictions'. Amongst others, the use of cash, cash equivalents and derivatives is included under "#2 Other". The Sub-fund may make use of derivatives for hedging, liquidity and efficient portfolio management as well as investment purposes (in line with the investment policy). Where relevant, minimum environmental or social safeguards apply to the underlying securities.



Is a specific index designated as a reference benchmark to determine whether this financial product is aligned with the environmental and/or social characteristics that it promotes?

Not applicable

How is the reference benchmark continuously aligned with each of the environmental or social characteristics promoted by the financial product?

Not applicable

How is the alignment of the investment strategy with the methodology of the index ensured on a continuous basis?

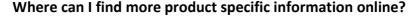
Not applicable

How does the designated index differ from a relevant broad market index?

Not applicable

Where can the methodology used for the calculation of the designated index be found?

Not applicable





- More product-specific information can be found on the website: https://www.robeco.com/en/funds/
- Robeco's PAI Statement can be accessed via the following link: https://www.robeco.com/docm/docu-robeco-principal-adverse-impact-statement.pdf
- Robeco's Good Governance test can be accessed via the following link: https://www.robeco.com/docm/docu-robeco-good-governance-policy.pdf

7 February 2023 12 / 12